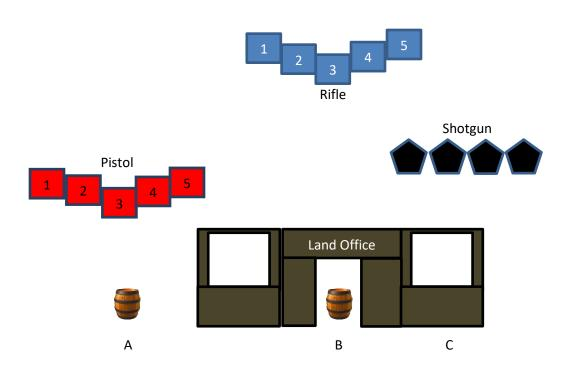
LAND OFFICE STAGE 1

Target Distance - Yards									
Pistol	7 - 8	Rifle	13 - 14	Shotgun	8	Bonus			



- 10 Pistol Holstered
- 10 Rifle Staged safely or in hand
- 4+ Shotgun Staged safely or in hand

There are three shooting positions: The left barrel (A), the doorway (B), and the right window (C). Shoot starts at (A) or (C), with hands at sides.

To start the timer, shooter says "You're on my land."

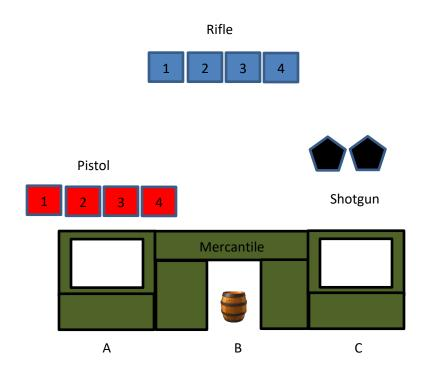
From the left barrel (A): With pistol, engage the pistol targets outside-outside, inside-inside, middle; then reverse: middle, inside-inside, outside-outside. (ie: 1-5-4-2-3-3-2-4-5-1). Start from either end.

From the doorway (B): With rifle, engage the rifle targets with the pistol instructions.

From the right window (C): With shotgun, engage the shotgun targets until down.

MERCANTILE STAGE 2

Target Distance - Yards									
Pistol	7	Rifle	13	Shotgun	8	Bonus			



10 Pistol- Holstered

10 Rifle – Staged safely

2+ Shotgun - Staged safely

There are three shooting positions: The left window (A), the doorway (B), and the right window (C). Shooter starts at (A) or (C), with hands touching gun(s).

To start the timer, shooter says "I'll buy some of that."

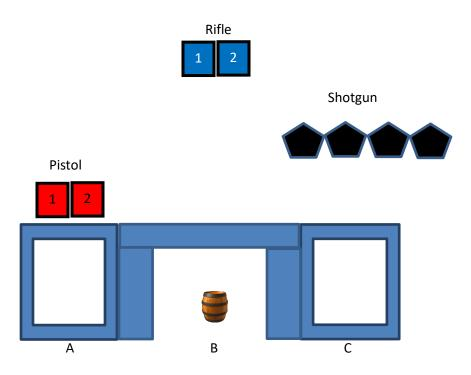
From the left window (A): With pistol, engage the pistol targets with a continuous Nevada sweep, starting from either end. (ie: 1-2-3-4-3-2-1-2-3-4).

From the doorway (B): With rifle, engage the rifle targets with the pistol instructions.

From the right window (C): With shotgun, engage the shotgun targets until down.

BANK STAGE 3

Target Distance - Yards								
Pistol	7	Rifle	18	Shotgun	8	Bonus		



10 Pistol- Holstered

10 Rifle – Staged safely

4+ Shotgun - Staged safely

There are three shooting positions: The left window (A), the doorway (B), and the right window (C). Shooter starts a the left window (A), with hands at sides.

To start the timer, shooter says "I'd like to make a withdrawal."

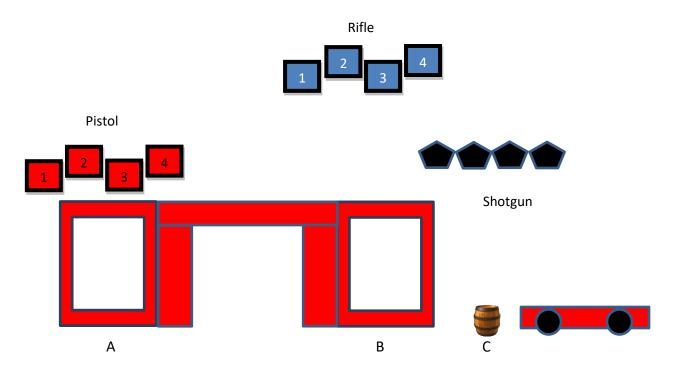
From the left window (A): With pistols, engage the pistol targets in a 3-2 sweep, then repeat. (ie: 1-1-1-2-2, 1-1-1-2-2).

From the doorway (B): With rifle, engage the rifle targets with pistol instructions.

From the right window (C): With shotgun, engage the shotgun targets until down.

SALOON STAGE 4

Target Distance - Yards									
Pistol	7 - 8	Rifle	13 - 14	Shotgun	8	Bonus			



- 10 Pistol-Holstered
- 10 Rifle Staged safely
- 4+ Shotgun Staged safely

There are three shooting positions: The left window (A), the right window (B), and the barrel (C). Shooter starts at position of choice, with hands on gun(s).

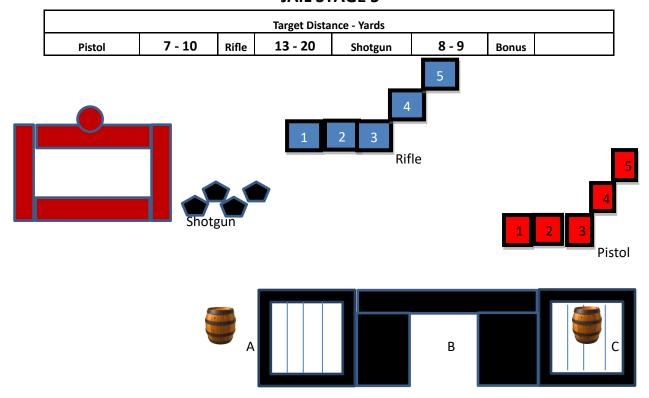
To start the timer, shooter says "This is rotgut!"

From the left window (A): With pistols, engage the pistol targets in a progressive sweep, starting from either end. (ie: 1 on 1, 2 on 2, 3 on 3, 4 on 4).

From the right window (B): With rifle, engage the rifle targets with the pistol instructions.

From the barrel (C): With shotgun, engage the shotgun targets until down.

JAIL STAGE 5



10 Pistol- Holstered 10 Rifle – Staged safely 4+ Shotgun – In hand

There are three shooting positions: The left barrel (A), the inside window (B), and the right barrel (C). Shooter starts at the left barrel (A), with rifle or shotgun in hand

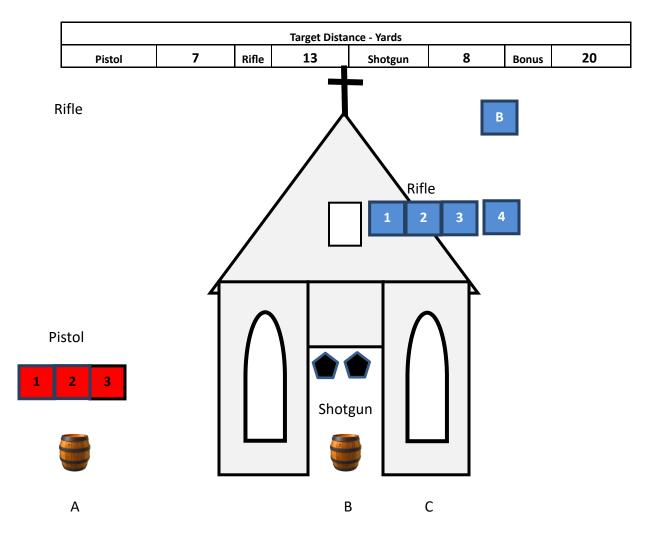
To start the timer, shooter says "This can't be right."

From the left barrel (A): With shotgun, engage the shotgun targets until down.

From the inside window (B): With rifle, sweep the five rifle targets twice, starting from either end. A dirty sweep is OK. (ie: 1-2-3-4-5-5-4-3-2-1).

From the right barrel (C); With pistol, engage the pistol targets with the rifle instructions.

CHURCH STAGE 6



10 Pistol- Holstered

11 Rifle – Staged safely

2+ Shotgun – Staged safely

There are three shooting positions: The left barrel (A), the doorway (B), and the right window (C). Start at position (A), with hands together in prayer.

To start the timer, shooter says "Praise the Lord and pass the ammo!"

From the left barrel (A): With pistols, engage the pistol targets with a double tap Nevada sweep, starting from either end. (ie: 2 on 1, 2 on 2, 2 on 3, 2 on 2, 2 on 1).

From the doorway (B): With shotgun, engage the shotgun targets until down.

From the right window (C): With rifle, engage the rifle targets with the pistol instructions for 10 rounds. With the 11th round, engage the near target (4) for no bonus or the far target (B) for a 2 second bonus. A miss is a miss.