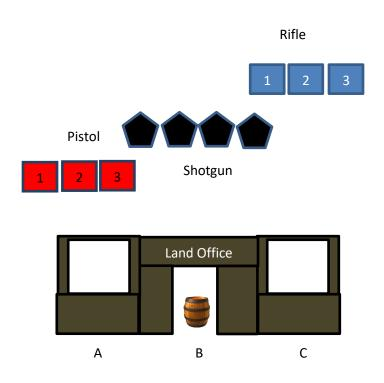
LAND OFFICE STAGE 1

Target Distance - Yards									
Pistol	7	Rifle	13	Shotgun	10	Bonus			



10 Pistol – Staged safely

10 Rifle – Staged safely

4+ Shotgun – Staged safely

There are three shooting positions: The left window (A), the doorway (B), and the right window (C). Shoot starts at position of choice, with hands touching hat.

To start the timer, shooter says "Gets pretty windy around here."

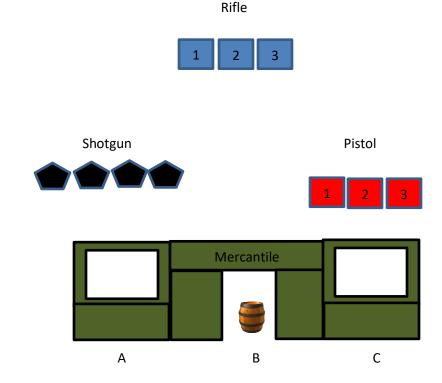
From the left window (A): With pistols, engage the pistol targets in a 4-2-4 sweep (4 on 1, 2 on 2, 4 on 3), from either end.

From the doorway (B): With shotgun, engage the shotgun targets until down.

From the right window (C): with rifle, engage the rifle targets with the pistol instructions.

MERCANTILE STAGE 2

Target Distance - Yards									
Pistol	7	Rifle	15	Shotgun	9	Bonus			



- 10 Pistol- Holstered or in hand(s)
- 10 Rifle Staged safely
- 4+ Shotgun staged safely or in hand

There are three shooting positions: The left window (A), the doorway (B), and the right window (C). Shooter starts at either of the windows (A or C) with weapon of choice in hand(s).

To start the timer say "Can I get a sack of flour?"

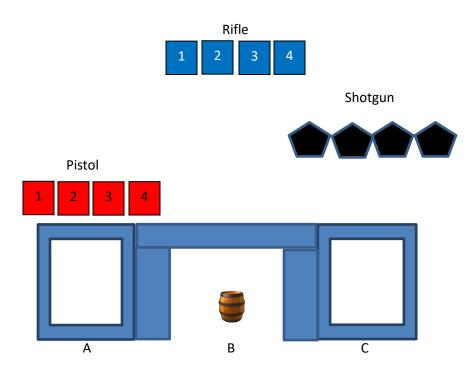
From the left window (A): With shotgun, engage the shotgun targets until down.

From the doorway (B): With rifle, engage the rifle targets in a double tap Nevada sweep (2 on 1, 2 on 2, 2 on 3, 2 on 2, 2 on 1), from either end.

From the right window (C): With pistols, engage the pistol targets with the rifle instructions.

BANK STAGE 3

Target Distance - Yards									
Pistol	7	Rifle	20	Shotgun	10	Bonus			



10 Pistol- Holstered

10 Rifle – Staged safely

4+ Shotgun - Staged safely

There are three shooting positions: The left window (A), the doorway (B), and the right window (C). Start at position of choice with hands chest high, palms up.

To start the timer say "How much is the government taking?"

From the left window (A): With pistols, engage the pistol targets in an IRS sweep (1 on 1, 2 on 2, 3 on 3, 4 on 4), from either end.

From the doorway (B): With rifle, engage the rifle targets with pistol instructions.

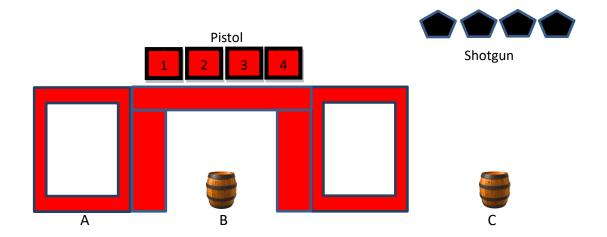
From the right window (C): With shotgun, engage the shotgun targets until down.

SALOON STAGE 4

Target Distance - Yards								
Pistol	7	Rifle	15	Shotgun	9	Bonus		

Rifle





10 Pistol-Holstered

10 Rifle – Staged safely

4+ Shotgun – Staged safely

There are three shooting positions: The left window (A), the doorway (B), and the right barrel (C). Shooter starts at position of choice, with arms folded over chest.

To start the timer, say "How about a drink while we wait for the stage?"

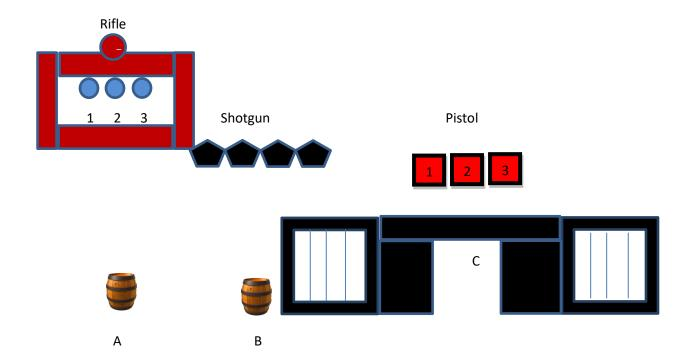
From the left window (A): With rifle, engage the rifle targets in a 4-4-1-1 sweep (4 on 1, 4 on 2, 1 on 3, 1 on 4), starting from either end.

From the doorway (B): With pistol, engage the pistol targets with the rifle instructions.

From the right barrel (C): With shotgun, engage the shotgun targets until down.

JAIL STAGE 5

Target Distance - Yards									
Pistol	7	Rifle	13	Shotgun	8	Bonus			



10 Pistol- holstered 10 Rifle – staged safely

4+ Shotgun – staged safely

There are three firing positions: The left barrel (A), the right barrel (B), and the inside window (C). Shooter starts at the left barrel (A), with hands clasped in front.

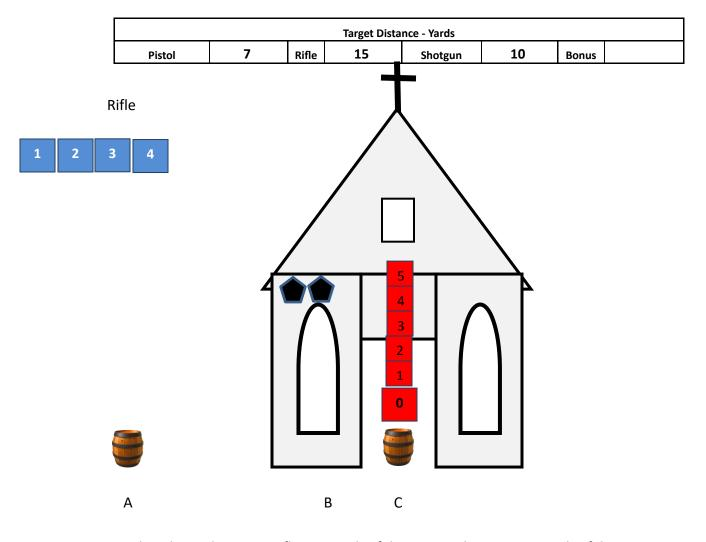
To start the timer, say "What prize will I win?"

From the left barrel (A): With rifle, engage the rifle targets in 6-2-2 sweep (6 on 1, 2 on 2, 2 on 3), from either end. Make rifle safe for downrange movement.

From the right barrel (B): With shotgun, engage the shotgun targets until down. Make shotgun safe for downrange movement.

From the inside window (C): With pistols, engage the pistol targets with the rifle instructions.

CHURCH STAGE 6



10 Pistol- Holstered

10 Rifle – Staged safely

2+ Shotgun – Staged safely

There are three shooting positions – the left barrel (A), the left window (B), and the doorway (C). Gun order is shooter's choice. Start at position of choice with hands behind shooter's back.

To start the timer, say "Not many in the pews today."

From the left barrel: With rifle, engage the rifle targets in a reverse IRS sweep (4 on 1, 3 on 2, 2 on 3, 1 on 4), from either end.

From the left window: With shotgun, engage the shotgun targets until down.

From the doorway: With pistols, engage the tombstone rack with 10 rounds to knock down five plates. Any remaining rounds go on the dump plate **(0).** Any plates left standing are a miss, any miss on the dump plate is a miss.