

EFFECTIVE MARCH 1st, 2024

NEW PRODUCTS 2024

OPUS 6434 TMU

NEW FINESTONE SOLID SURFACE BATH WITH AIR JET SYSTEM 64" x 34" x 25" (freestanding)

BainUltra Opus reaches new heights by offering all the therapeutic benefits of Hydro-thermo massage[®] with the innovation of air jets in our FineStone solid surface bathtub.

Opus FineStone[®] Solid Surface comes in 2 categories:

- TMU: Thermomasseur[®] air jet system and heated backrest
- TUB (Soaker)

A symphony of lines and curves

All details, lines, and curves drawn by our designers and craftspeople are like strokes of a pen, or notes in a symphony blending harmoniously together in the final masterpiece.

See page 46.





LAUNCH MARCH 1st, 2024

LIBRA STELLA 7038 70" x 38" x 25" (freestanding)

Stella, a name with Latin roots, gracefully translates to "star", one that shines brightly and beautifully - adding a celestial touch to its timeless charm.

While the Libra constellation reminds us of universal balance, the Stella bath integrates gently into this collection, with its curved lines, identical sides and unique character which stands out like a shining star. Magnificent and imposing with its dimensions of 70" x 38" x 25", and with perfectly symmetrical backrests, Stella will bring relaxation and comfort for 2 bathers while enjoying their thermomasseur bath.

This rising star also offers as options, Illuzio chromatherapy as well as the brand new Aromaflow essential oil diffuser that is perfectly integrated into the bath's overflow. Indulge in the divine allure of Libra Stella, turning your bath into a sanctuary of earthly bliss.

See page 98.

WHAT'S NEW FOR 2024

AROMAFLOW

DISCOVER THE NEXT EVOLUTION OF AROMATHERAPY IN THE BATH WITH AROMAFLOW.

The AromaFlow is an essential oil diffuser that combines the benefits of aromatherapy while being elegantly included into the bathtub's integrated overflow.

Easy-to-use seamless design, the AromaFlow offers a beautiful and therapeutic way to enjoy essential oils with your BainUltra bathtub*. One to two drops of essential oil are enough for a 30-45 minutes session.

*Offered as an option in all collections except BeOne, Balneo, Celestia, and Opus.



EVANESCENCE 6634 WITH AROMAFLOW

SIGNATURE PRODUCT

A BAINULTRA SIGNATURE BATH IS A PRODUCT DESERVING SPECIAL PROMOTION AND CONSIDERATION FOR SALES.

Here's why: Signature baths are a special class of products offering that bring forward elements that are exclusive to BainUltra's brand. They include designs not seen anywhere else.

These baths set themselves apart, not only in our product offering but also in the market place in general.

This is advantageous to everyone that sells BainUltra because it gives an opportunity to give your customer a product they cannot find elsewhere and allows you to upsell within the BainUltra product offering.

- · Distinctive product design
- · Distinctive product offering
- Premium marketing positioning
- Best-selling products
- · Higher profit margin

To learn more on BainUltra Signature products, contact your local sales agent or BainUltra.

To quickly recognize a Signature bath, each product page will have this logo:



SIGNATURE BATHS COLLECTIONS ARE:

- BeOne
- Esthesia
- Celestia Charism

• Essencia

- Libra Monarch

Evanescence

- Opalia • Opus

- - Scala

REMINDER NEW AND DISCONTINUED PRODUCTS IN 2024

NEW PRODUCTS


- OPUS TMU, New FineStone bathtub with air jets
- Libra Stella 7038 freestanding (TMU & TUB)

DISCONTINUED PRODUCTS

- Ellipse 6036
- Essencia Design 7438 (Drop-in)
- Nokori 5827
- Vibe Tulipa







OVERVIEW	2 - 3
COMMERCIAL TERMS & CONDITIONS	4
THE BAINULTRA® LIMITED WARRANTY	4 - 5
GENERAL INFORMATION	6 - 8
ACCESSORIES	9 - 13
PRICE LIST SUMMARY	14 - 40
Baths by collection	14 - 24
Baths by size	25 - 30
Accessories	37 - 40
FINESTONE® BATHS – SOLID SURFACE	4
CELESTIA™	42 - 45
OPUS NEW THERMOMASSEUR BATH	46 - 47
FREESTANDING THERAPEUTIC BATHS	49 - 51
AMMA®	52 - 55
BALNEO®	56 - 67
BEONE™	68 - 69
CHARISM®	70 - 75
ESSENCIA®	76 - 81
ESTHESIA®	82 - 83
EVANESCENCE®	84 - 91
LIBRA NEW BATH	92 - 97
NOKORI®	100 - 109
OPALIA®	110 - 119
SCALA™	120 - 123
VIBE®	124 - 131
DROP-IN AND ALCOVE THERAPEUTIC BATHS	133 - 135
AMMA®	136 - 151
BAIN DE VILLE™	152 - 155
CITTI®	156 - 165
ELEGANCIA®	166 - 173
ESSENCIA®	174 - 175
ESTHESIA®	176 - 177
INUA®	178 - 183
MERIDIAN®	184 - 207
MONARCH	208 - 22
ORIGAMI®	222 - 233
THALASSA	234 - 235
VIBE®	236 - 237
THERAPEUTIC CARE UNIT	
VEDANA®	238 - 240
COMPLEMENTARY PRODUCTS	
AKAŠA®	241
SKIRTS	243 - 244

INDEX

OVERVIEW

Our **product pages** present all the information you need **TO ORDER** your bath and Complementary Products.

PRODUCT NO.

The product number is the SKU required when you place an order.

SKU numbers are made from letters and numbers: **BBSUOFN0T-XX**.

- The 0 in the last 3 digits is a zero
- The last two XX should be replaced with the number of the applicable color

Pictures show features and alternative views of the bath.

FEATURES

The left column indicates the retail price of the product, the features and the options available.

OPTIONS (UPCHARGE APPLICABLE)

On the right column, are the additional options available with an upcharge. Please add any additional **SKU** required to your order.

Second	EVAN 66" x 34" x Evanescence means of luxury and wellow	28" ("state of	FREESTA	NDING	i)		34 Itation to turn your relaxation space into a san	ctuary	
	PRODUCT NO				31		7	15	
	MODEL		иu	ти					
EVANESCEN CE	Freestanding		FOOT-XX	BEVKRF			OPTIONS (UPCHARGE APPLICABLE)		
E									
IES	THERMOMASSEUR (T Hydro-thermo massaj	MU) 3e • Air jet sj	rstern	\$10	,420		COLOR p. 13		
AP	Jets				38			\$475	
EV	1 heated backrest & hea	drest			Included		Black / White 66		
	MiaPlus* Control*				Included		FINISH p.6		
	BU-Touch Control Appli	cation			Included		UltraVelour Matte Finish (white only) IVEL2	\$850	
	Geysair*				Included		UNIVERSAL ARMRESTS DEDGU-00 p. 12		
	AromaCloud*				N/A		White 01	\$750	
	AromaFlow*** BAROMA	NEW			\$950		INTEGRATED WASTE & OVERFLOW BOVERING XX p.10		
	Illuzio Chromatherapy				\$925		Matte Black 19, Satin Brass 18	\$120	
	2 nd heated backrest (WT	-1 zone) 05340			\$1,125		ISLAND TUB DRAIN ¹⁶⁺⁺ p.11		
	TUB			÷	000		Island Tub Drain ^{te} BISLDD	\$260	
	Soaker			\$7	,800		Cast Iron Island Tub Drain ³⁴ BISLDDCI	\$310	
	AromaCloud®				N/A		IF REQUIRED BY CONSTRUCTION CODE		
	AromaFlow*** BAROMA				\$950		Brass waste & overflow kit BDRCOB	\$240	
	Illuzio Chromatherapy				\$925	L	Brass waste kit BORCB	\$60	
	WarmTouchShell* EWTS				\$1,125		. Don't forget to specify the finish of the integrated waste a	averflow.	
	DOT control			Included v	with therapy		 * For TMU, control must be wall-mounted. Faucets must be or wall-mounted. 	freestanding	
	2 nd WarmTouchShell®	NT52			\$370		** An Island Tub Drain ^{te} is required when there is no acces the bath.	s under	
	FEATURES						*** When ordering an AromaFlow, an Integrated waste & or	verflow	
	Installation type			_	reestanding		is mandatory (included). Specify the finish of the waste.		
	No. of bathers	÷÷	Imp. gallore		eestanding 46	1	TO ORDER		
	US gallons	55	Raised heat		46		Complete the ORDER FORM in the bainuitra.com/interactive	price-list or	
	INTEGRATED WASTE				4		on bainuitra.com/extranet or send your PO to orderdesk@b.	ainultra.com	
	White 01, Chrome 07, Bry	ahed Nickel G				- 1	FOR THE INSTALLER		
	Polished Nickel 10, Matt UltraWelour finish 32	e White with		Installed	& Included	- 1	SCAN N		
	STANDARD COLOR p	.13					TO VIEW		
	children of the color p						VIDEO (220 MIN)		
					Included				
	White 01								
1.1	0								
86	& BainUltra			20	24 1 800 4	63-2187	👽 From 8 a.m. to 6 p.m. Monday to Thursday (EST). From 8 a.m. to 5 p.	m. on Friday (EST).	
					1.1				

INSTALLATION

The Installation section highlights the dimensions of the bath.

TECHNICAL SPECIFICATIONS

The Technical Specifications section highlights the technical details for installation of the bath.

Please refer to the Owner's manual for detailed information regarding installation.



OVERVIEW

HOW TO COMPLETE YOUR ORDER FORM

All order forms are available in an interactive PDF.

You can find the order forms • at the last section

of this Interactive Price List: bainultra.com/interactive-price-list


OR

• on our Extranet:

bainultra.com/extranet OR

 request them to our Order Desk orderdesk@bainultra.com

Then, please send by email to **orderdesk@bainultra.com** or by fax at **1-800-382-8587**



COMMERCIAL TERMS & CONDITIONS

1. MODIFICATIONS

BainUltra® reserves the right to change, without notice, the models, the colors, the specifications and the prices of its products.

2. PAYMENT TERMS

A quick payment discount of 2% can be applied if all sums due are paid by the 10th of the month following the invoice date. Interest charges of one point five percent (1.5%) per month, eighteen percent (18%) per year, will be charged on all past due accounts. Administrative fees of fifteen percent (15%) will be added to the interest charges on all overdue accounts when payment is obtained through a collection agency.

3. MERCHANDISE OWNERSHIP

BainUltra® will remain the owner of all the products sold to Dealer until full and final payment of the invoice is received by BainUltra®. Until such time that an invoice is paid in full, the Dealer must take reasonable care of the BainUltra® merchandise and will be held responsible for all losses and damages when in possession of the merchandise so long as Dealer is solvent. Upon request of BainUltra®, the Dealer must provide proof of insurance to BainUltra®. In the event that one of the parties files for bankruptcy, standard security interest priorities will apply.

4. ADVISING OBLIGATIONS

Dealer agrees to advise BainUltra®, without delay, of all seizures, losses or damages that involve any BainUltra® products in Dealer's inventory for which BainUltra® has not been paid in full.

5. INTELLECTUAL PROPERTY RIGHTS

Dealer acknowledges that all intellectual property rights regarding BainUltra®'s business, activities, products, promotional materials, and any technology pertaining thereto, are the sole property of BainUltra®. Dealer agrees to limit its use of BainUltra®'s intellectual property rights to only those uses expressly authorized by BainUltra®. Dealer agrees to promptly and fully inform BainUltra® of any infringement or alleged infringement of any BainUltra® intellectual property right by any person, including any competitor of BainUltra®, of which Dealer may become aware.

6. NON-STANDARD PRODUCT

- All modifications brought to a standard product will be considered as a non-standard product (ex: removing grab bars). Therefore no deduction of price will be applied to any option removed from a standard product. As for added features (listed as options & upgrades), the price applied will be as listed in the price list.
- Once in production, a non-standard product cannot be cancelled by Dealer and will be invoiced and shipped as ordered, no return possible (see restocking charges).

7. RESTOCKING CHARGES

Merchandise may not be returned for any reason without prior written consent from BainUltra. With the exception of TMU baths with Chromatherapy and factory installed tile flange, <u>no return</u> will be accepted on a non-standard bath and baths without system. Products returned for any reason other than BainUltra's error will be subject to a 25% restocking and handling charge on the Dealer's base net price, in addition to all applicable charges for labor, material and/or freight. BainUltra Inc. reserves the right to refuse a return on a non-standard bath.

8. COLLECTION CHARGES

In the event that any payment due to BainUltra® hereunder is collected at law or through an attorney-at-law, or under advice therefrom, or through a collection agency, Dealer agrees to pay all costs of collection, including, without limitation, all court costs, reasonable attorneys' fees and/or collection agency fees.

9. FREIGHT CHARGES

Freight charges apply to soakers as well as residential, commercial and construction site drop shipments. Add a \$50 fee for a TUB only with at least one therapy. Other shipping charges such as reconsignment, redelivery and storage charges may apply when requested by a dealer or customer. Please contact the BainUltra[®] order desk for applicable fees.

10. CURRENCY

Unless otherwise indicated, all dollar amounts referred to in these terms and conditions are in United States funds for sales in the U.S.A. and in Canadian funds for sales in Canada.

THE BAINULTRA® TRANSFERABLE LIMITED WARRANTY

This transferable limited warranty is extended to the original purchaser of the unit who possesses the receipt of purchase. It is valid when the unit is purchased through an authorized Bains Ultra Inc. ("BainUltra®") retailer and registered with BainUltra® (registration is not required for consumer purchasers domiciled in the Province of Québec).

This warranty is also transferable to subsequent home/property owners within the original warranty window, calculated from the date of purchase. As long as the unit is within the warranty period, any eligible warranty claims will be honoured, irrespective of changes in ownership. Please note that this transferability applies only to the original warranty window and does not extend the duration of the original warranty. It is advisable to contact BainUltra® directly when transferring ownership in order to update registration records and ensure a more seamless customer support experience.

When taking delivery of a new bathtub (i.e. original purchase and not transfer of ownership), please note that you are responsible for inspecting the product and all parts prior to installation. This warranty will not apply if a product with visible defects has been installed without providing notice to BainUltra® of the defect.

This revised warranty policy is effective March 1st, 2024

Your BainUltra[®] ThermoMasseur[®] or soaking bath is covered by the best warranty in the industry. BainUltra[®] guarantees the shell material (made with pure acrylic or FineStone[®]) and motor turbine of your bath for a twenty-(20) year period from the original purchase date against defects in materials and workmanship.

In the case of the electronic components of the therapeutic baths parts of the Vedana[®] and the technologies Geysair[®], the **NEW** AromaFlow, AromaCloud[®], WarmTouchShell[®] and Chromatherapy. BainUltra[®] guarantees against defects in materials and workmanship for a five-(5) year period from the original purchase date.

Armrests, grab bars and metallic feet are guaranteed for a two-(2) year period.

4

The wastes and overflows are guaranteed for a one-(1) year period from the original purchase date.

The Akaša[®] Bath Pillow and Comfort Cushion are guaranteed for a two-(2) year period.

Tile flanges are guaranteed prior to installation only.

BainUltra® products are designed for residential use only. BainUltra® products used for commercial or display applications will be limited to a two-(2) year warranty against defects in materials and workmanship regardless of the specific nature of any potential defects.

BainUltra® products sold outside of North America will be limited to a parts-only warranty through the dealer of the sale. Our service department will help diagnose any problems with your unit and will provide parts only for repairs or replacements covered by the warranty. All parts will be shipped to the dealer in North America. BainUltra® will not be responsible for cost of shipping or servicing outside of North America. Any part that must be changed during the warranty period will be covered by the original warranty or for a two-(2) year period following replacement, according to the first contingency.

EXCLUSIONS

The above-stated limited warranty applies as long as: i) the damage is not caused by an accident, abuse, misuse, fire, insects, use of abrasive products, force majeure or an act of God. The above-stated limited warranty does not apply to: Transport, handling or installation damages.

Moreover, this warranty is void if: i) your BainUltra® ThermoMasseur® bath, your Vedana®, or any other BainUltra® product is installed by anyone other than a licensed contractor; ii) your BainUltra® bath, your Vedana®, or any other BainUltra® product or part thereof has been modified or if any repairs have been attempted by anyone other than BainUltra®, an authorized BainUltra® dealer, or other representative of BainUltra®; or iii) the unit is installed outdoors, or has not been installed in accordance with BainUltra®'s instructions, or in compliance with local codes and ordinances.

Any and all components that are not provided by BainUltra®, as well as any items attached or installed on your BainUltra® ThermoMasseur®, your Vedana®, or on any other BainUltra® product after the date of manufacture are expressly excluded from this limited warranty.

This limited warranty does not cover any breakage and/or damage resulting from improper (non-factory) installation of AromaCloud[®] and the **NEW** AromaFlow technologies.

As for the Monarch collection, quartz bathtub deck surface is very strong and resilient; however it can be damaged by impact. The Monarch limited warranty will not cover any damage due to chipping or damage from impact to the surface of the material including scratching.

This would include any failure by the installer who has not followed the necessary installation techniques specified in the installation manual supplied by BainUltra. Any installation that has been found to be the result of improper installation will be the sole responsibility of the installer to repair or replace.

PROCEDURE

Any defect involving BainUltra[®]'s potential liability under this limited warranty shall be reported to BainUltra[®] within ten-(10) days of its occurrence. To assist you with your warranty, please contact BainUltra[®]'s customer service by email, telephone or fax between 8 a.m. to 6 p.m. Monday to Thursday (EST) or 8 a.m. to 5 p.m. on Friday (EST).

Email: **info@bainultra.com** Tel.: 1 800 463-2187 or 418 831-7701 Fax: 1 800 382-8587 or 418 831-6623

BainUltra 956, chemin Olivier Lévis, Québec Canada G7A 2N1

Proof of purchase and date of purchase will be required. Units claimed to be defective shall be held until inspected by an authorized representative of BainUltra®, and upon their specific instructions, units found to be defective will be repaired or replaced at BainUltra®'s exclusive choice. The liability of BainUltra® with respect to the sale of this unit shall be limited to repair or replacement by a similar product as provided above and does not include any cost of removal, reinstallation, transport and shipping of defective product, loss of time, salary or any other expenses as well as any consequential damages of any kind.

BainUltra® and its representatives shall not be liable for any injury, loss, cost or other damage, whether direct, consequential, incidental, or special, that arise from any defect covered under this limited warranty, even if BainUltra® has been advised of the possibility of such damage. Some states and provinces may not allow the exclusion or limitation of incidental or consequential damages, so the above limitation or exclusion may not apply to you, but these limitations or exclusions will be enforced to the maximum extent of the law.

An adequate access way to mechanical and electrical parts of your BainUltra® ThermoMasseur® bath, your Vedana®, or any other BainUltra® product must be anticipated and prepared before an authorized representative arrives on the premises to carry out a repair. The costs incurred to provide access to the motor turbine, the electronic module or the heating system will not be covered by this warranty.

LIMITATIONS

Except for consumer purchasers domiciled in the Province of Québec, and except to the extent prohibited by applicable law, this limited warranty replaces all other warranties, expressed or implied, in fact or at law, including implied warranties based on course of dealing, usage of trade, and merchantability and fitness for a particular purpose. (Inapplicable in Québec). The terms of this limited warranty cannot be modified or extended in any way whatsoever by any agent, dealer, distributor, service company or party other than BainUltra[®].

BainUltra® excludes any statement in any advertisement or instruction, any picture, or any guideline as an express warranty for our products. We recognize that some states and provinces may not allow limitations on implied warranties, so the above limitations and exclusions may not apply to you, but they will be enforced to the maximum extent of the law.

LEGAL RIGHTS

This limited warranty gives specific legal rights and is not applicable if it interferes with any law or regulation in any state, province or country.

TURBINE LOCATION

The turbine must be remotely installed on certain Thermomasseur bath models. Please, follow the specific installation instructions of the Owner's Manual otherwise the warranty will be void.

Failure to follow these instructions may result in serious personal injury or property damage for which BainUltra cannot be held responsible.

FINESTONE[®] BATHS



FineStone[®] is a **high quality solid surface material composed of refined minerals and pure liquid acrylic**. Baths made with FineStone are now available in two categories: **ThermoMasseur[®] (TMU) (except Celestia collection) and TUB**.

FineStone TMU bathtubs offer:

- · Hydro-thermo Massage® with air jet system
- Heated backrest

Designed with care, FineStone offers a new way to enjoy BainUltra bathing:

- · Thermal insulant; hot temperature resistant
- · Strong, resistant, and durable
- · Light/color resistant. No color bleed or wear
- Non porous, hygienic and easy to clean
- · Can be easily repaired

Bath models made with FineStone are offered in White Satin Finish.

THERAPEUTIC BATHS



Our therapeutic baths are made of 100% pure high quality acrylic and come in two categories: ThermoMasseur® and TUB.

THERMOMASSEUR®

Our air jet baths artfully combine the gentleness of water, the force of air, and the comfort of heat to provide you with the extraordinary benefits of deep massage.

All **ThermoMasseur**[®] baths prices are based on standard colors offered.

Also included

- The Geysair[®] technology
- · The standard air-heating system: heated backrest and headrest
- The Mia[®] or MiaPlus[®] electronic control and BU-Touch Control Application, depending on the model
- · Grab bars, when applicable

Optional therapies offered

- Illuzio Chromatherapy
- AromaCloud[®]
- Other options
- Optional colors
- 2nd heated backrest (WTS technology - 1 zone)
- UltraVelour matte finish
- (WTS technology 1 zone)



TURBINE (MOTOR)

Thermomasseur models must be connected to a dedicated 20 AMP, 120 V, 60 Hz supply circuit protected by a ground-fault circuit interrupter (GFCI). Thermomasseur models



equipped with two heated backrests and/or Illuzio Chromatherapy, and/or AromaCloud® require an additional 15 AMP supply circuit.

TUB


All **TUBs** prices are based on standard colors offered and include grab bars, when applicable.

Optional therapies offered (FineStone solid surface baths excluded)

- Illuzio Chromatherapy (with DOT control)
- WarmTouchShell 3 zones (with DOT control)
- AromaCloud[®]

Other options

- Optional colors
- UltraVelour matte finish



ULTRAVELOUR

UltraVelour is a matte finish, offered in White, and exclusively manufactured by BainUltra. The exceptional quality of UltraVelour finish is a testament to refinement expertise found in this handcrafted bath finish. BainUltra's UltraVelour finish is available across a number of collections*. See FINISH, p. 13.



NOKORI 7131 ULTRAVELOUR

The UltraVelour finish is offered on grab bars. It is not available for Controls, AromaCloud® and Universal Skirts SJ1 & SJ3. * Not offered for Essencia Oval 7236 Freestanding model.

🞖 BainUltra

THERAPEUTIC CARE UNIT

This care unit provides unique therapeutic experiences. It combines multiple therapies, which can be activated independently or simultaneously according to your needs at any given time, to produce a specific emotional state (harmony, balance, sense of fulfillment, etc.) by stimulating your senses.

VEDANA®

Five therapies combined. A unique system.

With Vedana, BainUltra transforms your shower area into a veritable heaven of health and well-being. Intelligently designed, cozy, and welcoming, Vedana offers the well known benefits of five therapies in a single system.

The Vedana system includes:

- One care unit combining five therapies: Aromatherapy, Light Therapy, Thermotherapy, Chromatherapy, and Sound Therapy
- Two integrated 30 minute preprogrammed sessions
- Four 15 minute preprogrammed experiences
- A discovery box (essential oils and nebulizer)
- User guide
- · Available in two colors: White and Biscuit
- MiaPlus[®] Control

AKAŜA[®]'S COMPLEMENTARY PRODUCTS

Exclusively from BainUltra, Akaša's complementary products are specifically designed and built for you to enhance the therapeutic experience provided by our other products.

BATH PILLOW

Finesse, smoothness and sturdiness come together to offer the bather more comfort and well-being. Wisely placed by bather to the desired position, the bath pillow supports the neck wonderfully to offer the upmost in comfort and a feeling of complete relaxation and increased benefits.

COMFORT CUSHION


Made in Italy, this high quality urethane cushion offers the best comfort possible and bonifies the Hydro-thermo Massage® experience benefits. Its isolating properties will keep your body feeling warm all through the bath session. It will adhere naturally to the bath. No magnets are used. The Akaša Comfort Cushion is available for several BainUltra models (see page 241 for the list of Bath Models available for the Akaša Comfort Cushion).


NORDIC SPIRIT ESSENTIAL OILS (15 ml bottle)

For the Aromacloud®, Aromaflow, and the Vedana®

Optimize the benefits of your therapeutic products with the essential oils synergy Nordic Spirit. This synergy prepared from pure and healthy ingredients and plunges your body and mind into a deep wellness.

Nordic Spirit Synergy can be used with our essential oil diffusers AromaCloud*, and AromaFlow*, and Vedana Therapeutic Unit. *Do not pour essential oils directly into your bath water.





THERAPIES SUPPORTED BY TECHNOLOGIES THAT ENSURE YOUR WELL-BEING

GEYSAIR® (HYDRO-THERMO MASSAGE)

Geysair[®] is a revolutionary system of warm air jets exclusive to BainUltra[®]. Like the hot water that spurts out of a geyser, the air jets conserve their heat until they hit your skin, thanks to Geysair technology. This eliminates the cold feeling of dry air bubbles on your body and keeps the temperature uniform. How it works is very simple: Geysair heats and humidifies the air, which is then able to conserve its warmth. Geysair can be turned on using the MiaPlus® Control or the BU-Touch Control Application.

Included on all ThermoMasseurs except FineStone baths.

AROMACLOUD® (AROMATHERAPY)

AromaCloud®: an essential oil diffuser ingeniously built into the bathtub's deck. Energizing, anti-inflammatory, and regenerating, diffused essential oils are absorbed effectively by your body.

AromaCloud® installation may vary depending on the model. It is usually incorporated into the deck. If there is insufficient space, the deck will be adapted to house the AromaCloud[®]. The AromaCloud is not offered in UltraVelour finish.

AromaCloud[®] works independently of the other technologies and is easy to turn on. Includes one 15 ml vial of essential oil.

Available as an option on ThermoMasseurs and TUBs except FineStone baths.

NEW **AROMAFLOW (AROMATHERAPY)**

Discover the next evolution of aromatherapy in the bath with AromaFlow. The AromaFlow is an essential oil diffuser that combines the benefits of aromatherapy while being elegantly included into the bathtub's integrated overflow.

Easy-to-use seamless design, the AromaFlow offers a beautiful and therapeutic way to enjoy essential oils with your BainUltra bathtub*. One to two drops of essential oil are enough for a 30-45 minutes session.

*Offered as an option in all collections except BeOne, Balneo, Celestia, and Opus.

WARMTOUCHSHELL® (THERMOTHERAPY)

WarmTouchShell® technology features heating zones built into your bath's inner shell. These heating zones transmit and circulate continuous heat to the headrest, backrests and seat. They touch and warm the body's most sensitive areas, providing a deep feeling of relaxation.

WarmTouchShell system can be turned on independently using a DOT control.

Available as an option on TUBs except FineStone baths.

Available as an option on ThermoMasseurs with 2nd heated backrest (backrest zone only).

ILLUZIO (CHROMATHERAPY)

BainUltra has developed ILLUZIO, a chromatherapy system with hidden LED lights that leaves the bath's inner shell completely intact and smooth when the system is not in operation. Activate Illuzio and see the spectrum of colors come to life. Chromatherapy, an age-old technique recently rediscovered by scientists, can enhance your health and well-being.

ILLUZIO uses various colors (red, orange, yellow, green, blue, and purple) that deliver the most effective chromatherapy with maximum benefits.

ILLUZIO Chromatherapy can be turned on independently using a DOT control, MiaPlus® Control or with the BU-Touch Control Application in a TMU.

Available as an option on ThermoMasseurs and TUBs except FineStone baths.

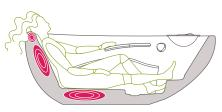


ESSENCIA DESIGN









8 BainUltra

THERMOMASSEUR® CONTROLS

(Prices on page 40)


BU-TOUCH CONTROL APPLICATION

With the purchase of a ThermoMasseur[®] with a Mia[®] or MiaPlus[®] Control, you now have the option to add the virtual control to navigate through the therapies and functions of your ThermoMasseur.

The BU-Touch is a new and simple way to control your bath session from your mobile devices. It comes with the same functional and operational features as the Mia & MiaPlus.

Activate Hydro-thermo Massage® and Geysair warm air jets

- Set heated backrest & headrest temperature
- Select colors for chromatherapy (Bath with Illuzio)



You can now start and program your session from a distance or easily change your settings while enjoying your Hydro-thermo Massage.

BU-Touch application is available on Google Play or App Store. BU-Touch works with a Home transmitter (included) that must be connected to your router.

MIA® CONTROL

Simple and understated, the Mia[®] Control lets you adjust the air jet intensity to relax the way you want.

• Increase or decrease air jet intensity



App Store

MIAPLUS® CONTROL

Its clear display is easy to read from all angles, letting you select your own customized relaxation session.

- Air jet intensity
- Activates the Geysair warm air jets
- Choice of light color (Chromatherapy option)
- Session duration

Backrest temperature

· Activate the drying cycle

- Personalized session settings
 - for up to 4 different users
- Personalized drying cycle



TUB CONTROLS

Good

e Pla

DOT CONTROLS

Our DOT controls blend perfectly with all our acrylic bath models. Simple and user-friendly. It allows you to separately enable/disable the heating zones of WarmTouchShell[®] and the chromatherapy of your TUB. Available in White & Biscuit.

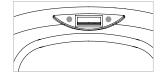
When the deck of the bath has been modified

to integrate the AromaCloud[®], the DOT control

will not be at its standard location.



Position of DOT control on modified deck.



On either side of the AromaCloud® For the following models: Balneo, all the Ellipse with rolled deck, Essencia 6838.




Side by side, beside the AromaCloud[®] Essencia Oval 7236

WASTE & OVERFLOW

(Prices on page 38)

INTEGRATED WASTE & OVERFLOW

An Integrated waste & overflow with customize molding. Chic, modern and unobtrusive.



- Installed and included on Bain de Ville, BeOne, Celestia, Charism, Citti, Esthesia, Evanescence, Libra, Monarch, Nokori, Opalia, Opus, Scala, Vibe collections and the Essencia Design model.
- Offered as an option on other models (see product pages for information).
- For UltraVelour matte finish or FineStone satin finish, the white integrated waste & overflow will be Matte White.
- · Integrated waste & overflow is mandatory when buying an AromaFlow essential oil diffuser (upcharge may apply depending on the bath model).

WASTE & OVERFLOW D14 (ELEGANCIA® COLLECTION)

Fit perfectly with Elegancia baths. Pop-up system.



WASTE & OVERFLOW 16" X 35"

The finishing touch for your bath. Cable driven.

	White	Biscuit	Chrome	Polished Nickel	Brushed Nickel	Oil-rubbed Bronze	
WASTE & OVERFLOW D13* (EXPOSED)						
Exposed* waste & overflow complete * Please note that the D13 piping is visible from the			baths.				
				ı	100		
	Chrome	Polished Nickel	Brushed Nickel	Oil-rubbed Bronze	Unplated		

Printed colors shown here may vary slightly from actual colors. Please use this chart as a reference only

ACCESSOIRES

ISLAND TUB DRAIN™ & TILE FLANGE

(Prices on pages 39 and 40)

ISLAND TUB DRAIN™

The Island Tub Drain[™] makes it easy to install a freestanding bathtub.

Here are the key benefits:

- Easy to connect plumbing
- · Installation from above the floor; no need to have access under the bath
- Ideal for installation on a concrete slab
- Allows for the bath to be installed after tiles or other floor finish

CAST IRON ISLAND TUB DRAIN™

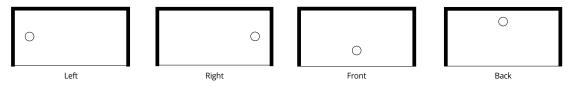
Features:

- Asymmetric design 18 Gauge Epoxy coated Metal Deck Plate
 with holes to lock to Thinset
- Snap off Test Cap (Rated to 30psi)
- Mortar/Tile Guard
- ID357 features a Cast Iron Body
- Low profile design allows for installation in 8" joist spaces or greater



TILE FLANGE

When ordering a bath with a factory-installed or molded tile flange, it is essential to specify the position of the waste. If waste is central, specify front or back. If waste is at the end, specify right or left. For a special installation, a sketch must be provided.



AromaCloud[®] position

When tiling flange is added, the AromaCloud® will automatically be installed on the opposite side of the flange.

WARNING

The AromaCloud® may interfere with shower doors.

GRAB BARS, ARMRESTS & FEET

(Prices on page 39)

GRAB BARS

1- Acrylic



White Biscuit

Note: White grab bars are also available in the UltraVelour Matte finish.

2- Clear Acrylic



Transparent with Chrome or Brushed Nickel inserts



Scala feet



Scala armrests & feet are available in the following finishes:





Chrome Polished Nickel

ARMRESTS & FEET

Scala exclusive armrests

Satin Brass

Note: Acrylic grab bars are available for most of our models. For more information, please contact BainUltra customer service.

UNIVERSAL ARMRESTS



CLAW FEET FOR CELLA MODELS (EXCLUSIVE TO BALNEO® COLLECTION)

Cella comes with claw feet to add a personalized and unique touch of class to this freestanding bath.

Universal Armrests are available in White, Glossy Finish only, for the collections: Bain de Ville, Balneo, Charism, Citti, Esthesia, Evanescence, Libra*, Nokori, Opalia, Origami*, and Vibe. * Except the Libra Oval 6635, Libra Stella 7038 & Origami 6030 models.



LIBRA WITH UNIVERSAL ARMRESTS



Chrome





Polished

Nickel

Bronze



Brushed Nickel

Note: Printed colors shown here may vary slightly from actual colors. Please use this chart as a reference only.

COLOR & FINISH

COLOR

BainUltra®'s acrylic baths are offered in a vast range of standard as well as optional colors to match perfectly to the colors widely offered by most manufacturers of bathroom fixtures today.

BATHS | STANDARD COLORS



Biscuit



Black / White

MIA® AND DOT CONTROLS | COLORS



White

Biscuit

CHARISM BATHS | STANDARD DECK COLORS



White

CHARISM BATHS | OPTIONAL DECK COLORS





Copper

BATHS MADE WITH FINESTONE® STANDARD COLOR



White

MONARCH BATHS | DECK COLORS

Monarch baths deck surfaces are made of **high quality quartz** offered in various natural and vibrant colors.







Bianco Drift

(Caesarstone)

MONARCH BATHS | OPTIONAL DECK COLORS

(Caesarstone)

Jet Black





Piatra Grey (Caesarstone)



Statuario Maximus (Caesarstone)

FINISH

Woodlands

(Caesarstone)

Quasar Light (VicoStone)

ACRYLIC





Satin

Notes: Printed colors shown here may vary slightly from actual colors. Please use this chart as a reference only.

BY COLLECTION

Models presented in this section are made with FineStone[®], an exclusive high quality solid surface material developped by BainUltra. They are available as soaking **TUBs** and **ThermoMasseurs (TMU) (OPUS)** in White, Satin Finish only. For further information on FineStone, please refer to page 6.

							THERAPIES (+)			CONTROL (+)		
Page			TUB	Thermo- Masseur TMU	Aroma- Cloud®	llluzio Chroma- therapy	Warm TouchShell WTS	Heated Backrest	2 nd WTS	MiaPlus® Control	DOT control	BU-Touch
	CELESTIA™ 🥨											
42	CELESTIA 6233 (FS) 62" x 33" x 24"	•	\$8,000	—	—	—	—	—	—	—	—	_
44	CELESTIA 6635 (FS) 66" x 35" x 25"	ŤŤ	\$8,600	_	_	_	_	_	_	_	_	_
	OPUS											
46	OPUS 6434 (FS) 64" x 34" x 25" NEW TMU	* *	\$8,900	\$11,750	_	_	_	Incl.	_	Incl.	_	Incl.

†† All contours are available at the same price. * Available with or without integrated tile flange.

BY COLLECTION

						THERA	PIES (+)				CONTROLS (+)	OPTIC	DNS (+)
Page			Thermo- Masseur TMU	Aroma- Cloud®	Aroma- Flow	llluzio Chroma- therapy	Heated Backrest	2 nd Heated Backrest	Heated Headrest	Mia®	MiaPlus®	BU- Touch App ^{‡‡}	Colors	Ultra- Velour matte finish
	AMMA®													
136	AMMA 6030 60" x 30" x 21"	¥	\$6,545	\$490†	\$950∘	\$925	Incl.	_	Incl.	_	Incl.	\$430	_	_
138	AMMA 6032 60" x 32" x 21"	¥	\$6,545	\$490†	\$950◊	\$925	Incl.	_	Incl.	_	Incl.	\$430	—	_
140	AMMA 6036 60" x 36" x 21"	¥	\$7,455	\$490†	\$950◊	\$925	Incl.	_	Incl.	_	Incl.	\$430	—	_
142	AMMA 6636 66" x 36" x 21"	¥	\$7,680	\$490†	\$950∘	\$925	Incl.	_	Incl.	_	Incl.	\$430	_	_
144	AMMA OVAL 6638 66" x 38" x 21"	¥	\$7,680	\$490	\$950◊	\$925	Incl.	_	Incl.	_	Incl.	\$430	—	_
146	AMMA 7236 72" × 36" × 21"	* *	\$7,965	\$490†	\$950 ◊	\$925	Incl.	Incl.	Incl.	_	Incl.	\$430	_	_
148	AMMA 7242 72" × 42" × 22"	* *	\$8,105	\$490†	\$950°	\$925	Incl.	Incl.	Incl.	_	Incl.	\$430	_	_
150	AMMA OVAL 7242 Raised or flat deck 72" x 42" x 22"	* *	\$7,965	\$490	\$950°	\$925	Incl.	Incl.	Incl.	_	Incl.	\$430	_	_
52	AMMA OVAL 7242 (FS) Narrow base, raised or flat deck 72" x 42" x 24"	* *	\$11,255	\$490	\$950°	\$925	Incl.	Incl.	Incl.	_	Incl.	\$430	_	_
54	AMMA OVAL 7242 (FS) Raised or flat deck 72" x 42" x 28"	* *	\$12,645	\$490	\$950°	\$925	Incl.	Incl.	Incl.	_	Incl.	\$430	_	_
	BAIN DE VILLE													
152	BAIN DE VILLE 6030** 60" x 30" x 17"	¥	\$3,595	\$490†	\$950	\$925 [‡]	Incl.	_	_	Incl.	\$285	\$430	_	\$650
154	BAIN DE VILLE 6632** 66" x 32" x 20"	Ť	\$5,085	\$490†	\$950	\$925 [‡]	Incl.	_	_	Incl.	\$285	\$430	_	\$650
	BALNEO [®] (Flat or rolled deck)		~										-	
56	CELLA 6636 (FS) 66" x 36" x 27"	* *	\$10,145	\$490	_	\$925	Incl.	\$1,125	_	_	Incl.	Incl.	_	_
58	CELLA 7240 (FS) 72" x 40" x 27"	* *	\$11,100	\$490	_	\$925	Incl.	\$1,125	_	_	Incl.	Incl.	_	_
60	NAOS 6636 (Fs) 66" x 36" x 25"	* *	\$11,240	\$490	_	\$925	Incl.	\$1,125	_	_	Incl.	Incl.	_	_
62	NAOS 7240 (FS) 72" × 40" × 25"	* *	\$12,055	\$490	_	\$925	Incl.	\$1,125	_	_	Incl.	Incl.	_	-
64	SANOS 6636 (FS) 66" x 36" x 24"	* *	\$9,880	\$490	_	\$925	Incl.	\$1,125	_	_	Incl.	Incl.	_	_
66	SANOS 7240 (FS) 72" × 40" × 24"	* *	\$10,560	\$490	_	\$925	Incl.	\$1,125	_	_	Incl.	Incl.	_	_
	BEONE™													
68	BEONE 4639 (FS) 46" × 39" × 30"	Ť	\$9,360	-	-	\$925	Incl.	-	-	-	Incl.	Incl.	\$490	\$850

 Note: Geysair® technology is included in all BainUltra ThermoMasseurs®.

 †
 When tiling flange is added, the AromaCloud® will automatically be installed on the opposite side of the flange.
 †† All contours

 ††
 Optional deck color Black, Crystal Rock, and Copper.
 # Slim deck available at same price.
 * Available wi

 **
 Integrated tile flange & skirt.
 ‡ The MiaPlus® Control is included when purchasing this option.
 *

 #
 The BU-Touch Application is available with the purchase of a ThermoMasseur bath with Mia® or MiaPlus® Control.
 \$

 When purchasing an AromaFlow on Amma and Elegancia models, the Grab Bars can not be installed.
 *

BY COLLECTION - TMU

BY COLLECTION

						THERA	PIES (+)		CONTROLS (+) OPTI			OPTIC)NS (+)	
Page			Thermo- Masseur TMU	Aroma- Cloud®	Aroma- Flow	Illuzio Chroma- therapy	Heated Backrest	2 nd Heated Backrest	Heated Headrest	Mia®	MiaPlus®	BU- Touch App ^{‡‡}	Colors	Ultra- Velour matte finish
	CHARISM®													
70	CHARISM 5736 (Fs) 57" x 36" x 23"	•	\$9,655	_	\$950	\$925	Incl.	_	_	_	Incl.	Incl.	\$250***	\$850
72	CHARISM 6434 (FS) 64" × 34" × 24"	* *	\$11,000	_	\$950	\$925	Incl.	\$1,125	_	_	Incl.	Incl.	\$250†††	\$850
74	CHARISM OVAL 6436 (FS) 64" x 36" x 24"	* *	\$11,000	_	\$950	\$925	Incl.	\$1,125	_	_	Incl.	Incl.	\$250†††	\$850
	CITTI®													,
156	CITTI 17** 60" x 32" x 17"	•	\$3,700	\$490 [†]	\$950	\$925‡	Incl.	_	_	Incl.	\$285	\$430	_	\$650
158	CITTI 6032 WITH INSERT** 60" × 32" × 20"	•	\$4,935	\$490	\$950	\$925‡	Incl.	_	_	Incl.	\$285	\$430	_	\$650
160	CITTI 6032 WITHOUT INSERT** 60" × 32" × 20"	•	\$4,670	\$490	\$950	\$925‡	Incl.	_	_	Incl.	\$285	\$430	_	\$650
162	CITTI 6032 TRIO WITH INSERT (Integrated tile flange) 60" x 32" x 20"	•	\$4,920	\$490	\$950	\$925‡	Incl.	_	_	Incl.	\$285	\$430	_	\$650
164	CITTI 6032 TRIO WITHOUT INSERT (Integrated tile flange) 60" x 32" x 20"	•	\$4,665	\$490	\$950	\$925‡	Incl.	_	_	Incl.	\$285	\$430	_	\$650
L	ELEGANCIA®													
166	ELEGANCIA 6636 ^{††} 66" x 36" x 21"	* *	\$6,330	\$490 [†]	\$950°	\$925	Incl.	\$1,125	_	_	Incl.	\$430	_	_
168	ELEGANCIA 6642 ^{††} 66" x 42" x 21"	* *	\$6,455	\$490 [†]	\$950∘	\$925	Incl.	\$1,125	—	_	Incl.	\$430	—	_
170	ELEGANCIA 7236 ^{††} 72" x 36" x 21"	* *	\$6,500	\$490 [†]	\$950∘	\$925	Incl.	\$1,125	—	_	Incl.	\$430	—	_
172	ELEGANCIA 7242 ^{††} 72" x 42" x 21"	* *	\$6,585	\$490 [†]	\$950∘	\$925	Incl.	\$1,125	_	_	Incl.	\$430	_	_
	ESSENCIA®													
76	ESSENCIA 6838 (FS) 68" x 38" x 26"	•	\$11,035	\$490	\$950	\$925	Incl.	_	Incl.	_	Incl.	Incl.	\$475	\$850
78	ESSENCIA DESIGN (FS) 72" × 36" × 24"	•	\$10,535	_	\$950	\$925	Incl.	_	_	_	Incl.	Incl.	\$475	\$850
80	ESSENCIA OVAL 7236 (FS) 72" x 36" x 27"	•	\$10,995	\$490	\$950	\$925	Incl.	_	Incl.	_	Incl.	Incl.	_	_
174	ESSENCIA OVAL 7236 72" x 36" x 25"	•	\$6,425	\$490	\$950	\$925	Incl.	_	Incl.	_	Incl.	\$430	_	\$850
	ESTHESIA®													
82	ESTHESIA 6436 (Fs) 64" x 36" x 25"	* *	\$9,510	\$490	\$950	\$925	Incl.	\$1,125	_	_	Incl.	\$430	\$835	\$1,025
176	ESTHESIA 6638 66" x 38" x 21"	ŤŤ	\$5,875	\$490	\$950	\$925	Incl.	\$1,125	_	_	Incl.	\$430	_	\$650

 Note: Geysair® technology is included in all BainUltra ThermoMasseurs®.

 †
 When tiling flange is added, the AromaCloud® will automatically be installed on the opposite side of the flange.

 †
 Optional deck color Black, Crystal Rock, and Copper.
 # Slim deck available at same price.

 **
 Integrated tile flange & skirt.
 # The MiaPlus® Control is included when price.

* All contours are available at the same price.* Available with or without integrated tile flange.

‡ The MiaPlus® Control is included when purchasing this option.

tt The BU-Touch Application is available with the purchase of a ThermoMasseur bath with Mia® or MiaPlus® Control. ٥ When purchasing an AromaFlow on Amma and Elegancia models, the Grab Bars can not be installed.

BY COLLECTION

Particity <th></th> <th></th> <th></th> <th></th> <th></th> <th></th> <th>THERA</th> <th>PIES (+)</th> <th></th> <th></th> <th></th> <th>CONTROLS (+</th> <th>-)</th> <th>OPTIC</th> <th>DNS (+)</th>							THERA	PIES (+)				CONTROLS (+	-)	OPTIC	DNS (+)
19 59.39 59	Page			Masseur			Chroma-		Heated		Mia®	MiaPlus®	Touch	Colors	Velour matte
Image: Instruction of the state of		EVANESCENCE®													
BB Since Si	84	EVANESCENCE 5936	•	\$9,325	_	\$950	\$925	Incl.	_	Incl.	_	Incl.	Incl.	\$475	\$850
θy det take xape VV 310.400 - 3500 3600 51,125 Incl. - Incl. 10.10 <	86		* *	\$10,420	_	\$950	\$925	Incl.	\$1,125	Incl.	_	Incl.	Incl.	\$475	\$850
Image:	88		* *	\$10,420	_	\$950	\$925	Incl.	\$1,125	Incl.	_	Incl.	Incl.	\$475	\$850
17.10 87.436 932 ⁴ 97.93 94.90 95.90 87.92 Ind. Ind. Ind. 94.90 94.90 17.10 17.46 932 ⁴ 97.975 94.90 95.90 92.90 Ind. 1.01 1.01 94.90 94.90 95.90 17.10 17.14 17.15 17.97 94.90 95.90 92.00 Ind. 1.12 Ind. Ind. 94.90 9	90		* *	\$10,685	_	\$950	\$925	Incl.	\$1,125	Incl.	_	Incl.	Incl.	\$475	\$850
17.10 87.436 932 ⁴ 97.93 94.90 95.90 87.92 Ind. Ind. Ind. 94.90 94.90 17.10 17.46 932 ⁴ 97.975 94.90 95.90 92.90 Ind. 1.01 1.01 94.90 94.90 95.90 17.10 17.14 17.15 17.97 94.90 95.90 92.00 Ind. 1.12 Ind. Ind. 94.90 9		INUA [®] (Slim or standard deck)		°.											
6 of x 30 x 23° V 5 x 50° 5 490 5 900	178	INUA 6036#	•	\$7,930	\$490	\$950	\$925	Incl.	_	_	_	Incl.	\$430	_	\$650
T2: $4.01' \times 23''$ V 35,00 3400 3900 3920 3922 Inc. 1,125 - - Inc. 54:30 - 36:30 LIBRA USA V 38,300 - 3950 3925 Incl. \$1,125 - - Incl. Incl. 54:30 55:50 55:50 LIBRA LIBRA ALRORA 6632 (rS) V 59,300 - 5950 5925 Incl. \$1,125 - - Incl. Incl. 54:75 55:50 LIBRA ALRORA 6632 (rS) V 59,300 - 5950 5925 Incl. \$1,125 - - Incl. Incl. 54:75 \$1,025 LIBRA ALRORA 6634 (rS) V 59,700 - 5950 5925 Incl. \$1,125 - - Incl. Incl. \$4:75 \$1,025 LIBRA ALRORA 6634 (rS) V 56,080 \$4490 \$950 \$925 Incl. \$1,125 - Incl. \$4:30 <td>180</td> <td></td> <td>•</td> <th>\$7,975</th> <td>\$490</td> <td>\$950</td> <td>\$925</td> <td>Incl.</td> <td>_</td> <td>_</td> <td>_</td> <td>Incl.</td> <td>\$430</td> <td>_</td> <td>\$650</td>	180		•	\$7,975	\$490	\$950	\$925	Incl.	_	_	_	Incl.	\$430	_	\$650
10 LIBRA 6632 (rS) (* x 22* 23* *** 58,850 \$950 \$925 Ind. \$1,125 Ind. Ind. Ind. Ind. \$475 \$5850 IBRA 6632 (rS) (** x 2** 2** *** \$9,330 \$950 \$925 Ind. \$1,125 Ind. Ind. \$475 \$5850 IBRA 6022 (rS) (** x 2** 2** *** \$9,750 \$950 \$925 Ind. \$1,125 Ind. Ind. \$475 \$1,025 IBRA 57ELLA 7038 (rS) (** x 3** 2** *** \$9,910 \$950 \$925 Ind. \$1,125 Ind. Ind. \$475 \$1,025 IBRA 57ELLA 7038 (rS) (** x 3** 2** *** \$9,910 \$950 \$925 Ind. \$1,125 Ind. \$430 FullPSE 66336 (rS) (** x 3** 2** *** \$6,420 \$490 \$950 \$925 Ind. \$1,125 Ind.	182		* *	\$8,500	\$490	\$950	\$925	Incl.	\$1,125	_	_	Incl.	\$430	_	\$650
66* 32* 22* V 38,80 - 390 392 1nd. 51,12 - - Ind. Ind. S1,42 S300 9 LIBRA AURORA 6634 (rs) V 93,330 - 9950 \$925 Ind. \$1,125 - - Ind. Ind. S475 \$550 96 LIBRA AURORA 6634 (rs) V 99,390 - \$950 \$925 Ind. \$1,125 - - Ind. Ind. S475 \$1,025 96 LIBRA OVAL 6635 (rs) V 99,910 - \$950 \$925 Ind. \$1,125 - - Ind. Ind. S475 \$1,025 WERDIAN V 9500 \$950 \$925 Ind. \$1,125 - - Ind. \$430 - - 184 DELIPSE 6636 VV \$6,420 \$950 \$925 Ind. \$1,125 - - Ind. \$430 - - - -		LIBRA													
66* x34* x24* 1 1 350 352 110. 51,125 - - 110. 110. 110. 517.3 535.3 1 1 1 1 1 595.3 592.5 1nd. 51,125 - - 1nd. 1nd. 1nd. 547.5 51,025 1	92		* *	\$8,850	_	\$950	\$925	Incl.	\$1,125	_	_	Incl.	Incl.	\$475	\$850
66' x 35' x 27' V 39,730 - 3530 3523 Ind. 31,125 - - Ind. Ind. 31,325 31,025 100 LIBRA STELLA 7038 (rs) IV S9,910 - S950 S925 Ind. \$1,125 - - Ind. Ind. Ind. \$475 \$1,025 V0 x 38' x 25' VXX S6,080 \$490 \$950 \$925 Ind. \$1,125 - - Ind. \$430 - - 186 ELLIPSE 6636 (6' x 36' x 21' IV S6,420 \$490 \$950 \$925 Ind. \$1,125 - - Ind. \$430 - - - -	94		* *	\$9,330	_	\$950	\$925	Incl.	\$1,125	_	—	Incl.	Incl.	\$475	\$850
TO: X38: X25: Text Y 39,70 Z 39,20 39,22 Ind. 31,123 Z Z Ind. Ind. <thind.< th=""> <t< td=""><td>96</td><td></td><td>**</td><th>\$9,750</th><td>_</td><td>\$950</td><td>\$925</td><td>Incl.</td><td>\$1,125</td><td>_</td><td>_</td><td>Incl.</td><td>Incl.</td><td>\$475</td><td>\$1,025</td></t<></thind.<>	96		* *	\$9,750	_	\$950	\$925	Incl.	\$1,125	_	_	Incl.	Incl.	\$475	\$1,025
Image: Index and the second	98		* *	\$9,910	_	\$950	\$925	Incl.	\$1,125	_	_	Incl.	Incl.	\$475	\$1,025
Bat or rolled deck (* x 36* x 21* *** \$6,080 \$490 \$950 \$925 Ind. \$1,125 Ind. \$430 166 Falt or rolled deck 72 x 40* x 21* *** \$6,420 \$490 \$950 \$925 Ind. \$1,125 Ind. \$430 178 Falt or rolled deck 72 x 40* x 21* ** \$6,420 \$490* \$950 \$925* Ind. Ind. \$285 \$430 179 MERIDIAN DUO** * \$4,265 \$490* \$950 \$925* Ind. Ind. \$285 \$430 170 MERIDIAN DUO** * \$4,265 \$490* \$950 \$925 Ind. Ind. \$430 171 MERIDIAN 6032* * \$44265 \$490* \$950 \$925 Ind. Ind. \$		MERIDIAN®													
Patrorrolled deck ** \$6,420 \$490 \$950 \$925 Ind. \$1,125 Ind. \$430 188 MERIDIAN UNO** * \$4,265 \$4901 \$950 \$925* Ind. Ind. \$285 \$430 190 MERIDIAN DUO** * \$4,265 \$4901 \$950 \$925* Ind. Ind. \$285 \$430 190 MERIDIAN DUO** * \$4,265 \$4901 \$950 \$925* Ind. Ind. \$285 \$430 192 MERIDIAN 6032* * \$4,265 \$4901 \$950 \$925 Ind. Ind. \$430 194 MERIDIAN 6032* * \$4,805 \$4901 \$950 \$925 Ind. Ind. \$430	184	Flat or rolled deck	* *	\$6,080	\$490	\$950	\$925	Incl.	\$1,125	_	_	Incl.	\$430	_	_
60° x 31° x 21° 94,203 94,907 9950 9925° Ind. Ind. 92285 9430° 190 MERIDIAN DUO** • 94,265 9490° 9950 \$925° Ind. Ind. \$285 \$430° 192 MERIDIAN DUO** • \$4,265 \$490° \$950 \$925 Ind. Ind. \$285 \$430° 192 MERIDIAN 6030* • \$4,265 \$490° \$950 \$925 Ind. Ind. \$285 \$430° 194 MERIDIAN 6032* • \$4,885 \$490° \$950 \$925 Ind. Ind. \$430° 196 MERIDIAN 50 • \$4,885 \$490° \$950 \$925 Ind. Ind. \$430° 196 MERIDIAN 50 • \$55,045 \$490° \$950 \$925 Ind. 51,125	186	Flat or rolled deck	* *	\$6,420	\$490	\$950	\$925	Incl.	\$1,125		_	Incl.	\$430		
60" × 31" × 21" ×	188		•	\$4,265	\$490 [†]	\$950	\$925‡	Incl.	_	_	Incl.	\$285	\$430	_	_
60" x 30" x 21" x 4,265 x 490" x 950 x 950 x 925 Incl. -<	190		•	\$4,265	\$490 [†]	\$950	\$925 [‡]	Incl.	_	_	Incl.	\$285	\$430	_	_
60" x 32" x 21" x 4,885 \$490 ⁺ \$950 \$925 Incl. Incl. \$430	192		•	\$4,265	\$490 [†]	\$950	\$925	Incl.	_	_	_	Incl.	\$430	_	_
60" x 36" x 20" x 50,045 \$490 ⁺ \$950 \$925 Incl. Incl. \$430	194		•	\$4,885	\$490 [†]	\$950	\$925	Incl.	_	_	_	Incl.	\$430	_	_
60" x 42" x 21" x 55,440 \$4901 \$950 \$925 Incl. - - Incl. \$430 - - - 200 MERIDIAN 55 66" x 36" x 20" \$\$5,490 \$4901 \$950 \$925 Incl. \$1,125 - - Incl. \$430 - - - 202 MERIDIAN 60 72" x 36" x 21" \$\$5,600 \$4901 \$950 \$925 Incl. \$1,125 - - Incl. \$430 - - - 204 PRO-MERIDIAN 55 66" x 34" x 20" \$\$5,405 \$4901 \$950 \$925 Incl. \$1,125 - - Incl. \$430 - <t< td=""><td>196</td><td></td><td>•</td><th>\$5,045</th><td>\$490[†]</td><td>\$950</td><td>\$925</td><td>Incl.</td><td>_</td><td>_</td><td>_</td><td>Incl.</td><td>\$430</td><td>_</td><td>_</td></t<>	196		•	\$5,045	\$490 [†]	\$950	\$925	Incl.	_	_	_	Incl.	\$430	_	_
^{66"} x 36" x 20" vv s5,490 s 490 ⁺ s 950 s 925 incl. s 1,125 - - incl. s 1,125 - -	198		•	\$5,440	\$490 [†]	\$950	\$925	Incl.	_	_	_	Incl.	\$430	_	_
72" × 36" × 21" V 55,600 \$490" \$950 \$925 Incl. \$1,125 - - Incl. \$430 - - - 204 PRO-MERIDIAN 55 66" × 34" × 20" V \$5,405 \$490" \$950 \$925 Incl. - - - Incl. \$430 - - - 206 PRO-MERIDIAN 60 \$5770 \$490t \$950 \$925 Incl. - - Incl. \$430 - - -	200		* *	\$5,490	\$490 [†]	\$950	\$925	Incl.	\$1,125	_	_	Incl.	\$430	_	_
206 PRO-MERIDIAN 60 \$55,700 \$490 [†] \$950 \$925 Incl. - <td>202</td> <td></td> <td>**</td> <th>\$5,600</th> <td>\$490[†]</td> <td>\$950</td> <td>\$925</td> <td>Incl.</td> <td>\$1,125</td> <td>_</td> <td>_</td> <td>Incl.</td> <td>\$430</td> <td>_</td> <td>_</td>	202		* *	\$5,600	\$490 [†]	\$950	\$925	Incl.	\$1,125	_	_	Incl.	\$430	_	_
	204		•	\$5,405	\$490 [†]	\$950	\$925	Incl.	_	_	_	Incl.	\$430	_	_
	206		•	\$5,770	\$490†	\$950	\$925	Incl.	-	_	-	Incl.	\$430	-	_

Note: Geysair® technology is included in all BainUltra ThermoMasseurs®.

† When tiling flange is added, the AromaCloud® will automatically be installed on the opposite side of the flange.
 †† All contours are available at the same price.
 †† All contours are available at the same price.
 ** Integrated tile flange & skirt.
 ‡ The MiaPlus® Control is included when purchasing this option.
 ‡ The BU-Touch Application is available with the purchase of a ThermoMasseur bath with Mia® or MiaPlus® Control.
 ♦ When purchasing an AromaFlow on Amma and Elegancia models, the Grab Bars can not be installed.

- 17

BY COLLECTION

					THERA	PIES (+)				CONTROLS (+	·)	OPTIC)NS (+)
		Thermo- Masseur TMU	Aroma- Cloud®	Aroma- Flow	Illuzio Chroma- therapy	Heated Backrest	2 nd Heated Backrest	Heated Headrest	Mia®	MiaPlus®	BU- Touch App ^{‡‡}	Colors	Ultra- Velour matte finish
MONARCH													
MONARCH 6032 Standard or Grand Luxury 60" x 32" x 20"	•	s \$5,805 GL \$9,440	_	\$950	\$925	Incl.		_	_	Incl.	\$430	_	\$650
MONARCH 6036 Standard or Grand Luxury 60" x 36" x 20"	•	S \$5,990 GL \$9,715	_	\$950	\$925	Incl.	_	_	-	Incl.	\$430	_	\$650
MONARCH 6636 Standard or Grand Luxury 66" x 36" x 20"	* *	s \$6,050 GL \$10,140	_	\$950	\$925	Incl.	\$1,125	_	_	Incl.	\$430	_	\$650
MONARCH 6638F Standard or Grand Luxury 66" x 38" x 20"	* *	s \$6,100 GL \$10,255	_	\$950	\$925	Incl.	\$1,125	_	_	Incl.	\$430	_	\$650
MONARCH 7236 Standard or Grand Luxury 72" x 36" x 21"	* *	s \$6,285 GL \$10,600	_	\$950	\$925	Incl.	\$1,125	_	_	Incl.	\$430	_	\$650
MONARCH 7238F Standard or Grand Luxury 72" x 38" x 21"	* *	s \$6,340 GL \$10,705	_	\$950	\$925	Incl.	\$1,125	_	-	Incl.	\$430	_	\$650
MONARCH 7240 Standard or Grand Luxury 72" x 40" x 21"	* *	s \$6,470 GL \$10,955	_	\$950	\$925	Incl.	\$1,125	_	_	Incl.	\$430	_	\$650
NOKORI®													
NOKORI 6331 (FS) 63" x 31" x 24"	•	\$10,160	_	\$950	\$925	Incl.	_	_	_	Incl.	\$430	_	\$850
NOKORI 6429 (FS) 64" x 29" x 23"	•	\$9,790	_	\$950	\$925	Incl.	_	_	_	Incl.	\$430	_	\$850
NOKORI OVAL 6737 (FS) 67" x 37" x 24"	* *	\$10,380	_	\$950	\$925	Incl.	\$1,125	_	_	Incl.	\$430	\$475	\$850
NOKORI 6935 (FS) 69" x 35" x 24"	* *	\$10,620	_	\$950	\$925	Incl.	\$1,125	_	_	Incl.	\$430	_	\$850
NOKORI 7131 (FS) 71" x 31" x 24"	* *	\$10,485	_	\$950	\$925	Incl.	\$1,125	_	_	Incl.	\$430	—	\$850
OPALIA [®]													
OPALIA 6839 CENTERED ELLIPSE (FS) 68" × 39" × 25"	* *	\$8,815	\$490	\$950	\$925	Incl.	\$1,125	_	_	Incl.	\$430	\$475	\$850
OPALIA 6839 OFF-CENTERED ELLIPSE - LEFT (FS) 68" × 39" × 25"	* *	\$8,815	\$490	\$950	\$925	Incl.	\$1,125	_	_	Incl.	\$430	\$475	\$850
OPALIA 6839 OFF-CENTERED ELLIPSE - RIGHT (FS) 68" x 39" x 25"	* *	\$8,815	\$490	\$950	\$925	Incl.	\$1,125	_	_	Incl.	\$430	\$475	\$850
OPALIA 6839 OBLIQUE ELLIPSE - LEFT (FS) 68" x 39" x 25"	* *	\$8,815	\$490	\$950	\$925	Incl.	\$1,125	_	_	Incl.	\$430	\$475	\$850
OPALIA 6839 OBLIQUE ELLIPSE - RIGHT (FS) 68" x 39" x 25"	* *	\$8,815	\$490	\$950	\$925	Incl.	\$1,125	_	_	Incl.	\$430	\$475	\$850
	MONARCH 6032 Standard or Grand Luxury 60° x 32° x 20° MONARCH 6036 Standard or Grand Luxury 60° x 36° x 20° MONARCH 6638 Standard or Grand Luxury 66° x 38° x 20° MONARCH 7236 Standard or Grand Luxury 72° x 36° x 21° MONARCH 7238F Standard or Grand Luxury 72° x 36° x 21° MONARCH 7240 Standard or Grand Luxury 72° x 40° x 21° MONARCH 7240 Standard or Grand Luxury Standard or Grand Luxury S	MONARCH 6032 Standard or Grand Luxury 60" x 32" x 20"Image: Constraint of the constrain	MONARCH MONARCH 6032 Standard or Grand Luxury i MONARCH 6036 Standard or Grand Luxury ii MONARCH 6636 Standard or Grand Luxury iii MONARCH 6638 Standard or Grand Luxury iii MONARCH 6638 Standard or Grand Luxury iii MONARCH 7236 iiii Standard or Grand Luxury iiiiiiiiiiiiiiiiiiiiiiiiiiiiiiiiiiii	Masseur Aromation MONARCH	Masseur Arbma MONARCH 555,805 \$950 Standard or Grand Luxury \$ \$55,805 \$950 MONARCH 6032 \$ \$55,990 \$950 MONARCH 6036 \$ \$\$5,990 \$950 MONARCH 6636 \$ \$\$6,950 \$950 MONARCH 6638 \$ \$\$6,050 \$950 MONARCH 7236 \$\$ \$\$6,100 \$950 Standard or Grand Luxury \$\$ \$\$6,285 \$950 MONARCH 7236 \$\$ \$\$6,340 \$950 Standard or Grand Luxury \$\$ \$\$6,470 \$950 MONARCH 7238 \$\$ \$\$10,600 \$950 MONARCH 7240 \$\$ \$\$10,160 \$950 MONARCH 6431 (r5) \$\$ \$10,800 \$950 NOKORI 6331 (r5) \$\$ \$10,800 \$950 NOKORI 6331 (r5)	Thermoon Aromatic Aromatic Uluzion MONARCH 555,805 5925 MONARCH 6032 \$ 55,805 \$ 9950 \$9251 MONARCH 6036 \$ 55,990 \$950 \$9252 MONARCH 6036 \$ 55,990 \$950 \$9253 MONARCH 6638 \$ \$56,050 \$ \$950 \$9253 MONARCH 6638 \$ \$56,100 \$ \$950 \$9253 MONARCH 7236 \$ \$56,100 \$ \$950 \$9253 MONARCH 7236 \$ \$56,200 \$ \$950 \$9253 MONARCH 7236 \$ \$56,340 \$ \$950 \$9253 MONARCH 7236 \$ \$56,470 \$ \$950 \$9253 MONARCH 7240 \$ \$56,470 \$ \$950 \$9253 MONARCH 7240 \$ \$56,470 \$ \$950 \$9253 MONARCH 7240 \$ \$10,160 \$ \$950 \$9253 NOKORI 6331 (FS) \$ \$10,160 \$ \$950 \$9254 NOKORI 6429 (FS)	Masseur Prome From Prome Prove texasp Prome Prove texasp Prome Prove texasp Prove Prove texasp Prove Prove Prove Prove Prove Prove Prove Prove Prove Prove Prove Prove Prove Prove Prove Prove Prove Prove Prove Prove Prove Prove Prove Prove Prove Prove Prove Prove Prove Prove Prove Prove Prove Prove Prove Prove Prove Prove Prove Prove Prove Prove Prove Prove Prove Prove Prove Prove Prove Prove Prove Prove Prove<	Thermores Aroma: Aroma: Iluzio Beated 2 ²⁴ Beaterest MONARCH S <td< td=""><td>Thermino Aromatical Courtering Normatical Courtering Normatic</td><td>Thermo- Masseur Accomp- Flow Hutrio Flow Heated Ebscreet 2²⁴ Heated Bockreet Heated Heat</td><td>Thermor- TMU Aroma- clause Aroma- picov Aroma- thermory Beard of thermory Beard of thermory Reader thermory Index Milar Milar Milar MONARCH MONARCH 6032 Sandard or Grand Luxury GY 32 × 207 \$ 55,805 (a \$9,904) \$950 \$925 Ind. Ind. MONARCH 6032 Sandard or Grand Luxury GY 32 × 207 \$ 55,805 (a \$90,100 + 20 × 207</td><td>Thermony Aroma- Words Ream- tower Reacted builded Reacted builded Reacted builded Reacted builded Maine builded Maine builded builded MONARCH GO 322 Samplad or Gand Go 324 area \$ 55,805 Go 3925 Ind. -</td><td>Intermotive Atoma: Number of Series <t< td=""></t<></td></td<>	Thermino Aromatical Courtering Normatical Courtering Normatic	Thermo- Masseur Accomp- Flow Hutrio Flow Heated Ebscreet 2 ²⁴ Heated Bockreet Heated Heat	Thermor- TMU Aroma- clause Aroma- picov Aroma- thermory Beard of thermory Beard of thermory Reader thermory Index Milar Milar Milar MONARCH MONARCH 6032 Sandard or Grand Luxury GY 32 × 207 \$ 55,805 (a \$9,904) \$950 \$925 Ind. Ind. MONARCH 6032 Sandard or Grand Luxury GY 32 × 207 \$ 55,805 (a \$90,100 + 20 × 207	Thermony Aroma- Words Ream- tower Reacted builded Reacted builded Reacted builded Reacted builded Maine builded Maine builded builded MONARCH GO 322 Samplad or Gand Go 324 area \$ 55,805 Go 3925 Ind. -	Intermotive Atoma: Number of Series Number of Series <t< td=""></t<>

* All contours are available at the same price.* Available with or without integrated tile flange.

 Note: Geysair® technology is included in all BainUltra ThermoMasseurs®.

 †
 When tiling flange is added, the AromaCloud® will automatically be installed on the opposite side of the flange.

 †
 Optional deck color Black, Crystal Rock, and Copper.

 **
 Integrated tile flange & skirt.

 **
 The MiaPlus® Control is included when purchasing this option.

 tt The BU-Touch Application is available with the purchase of a ThermoMasseur bath with Mia® or MiaPlus® Control.

٥ When purchasing an AromaFlow on Amma and Elegancia models, the Grab Bars can not be installed.

tt All contours are available at the same price.

BY COLLECTION

				THERAPIES (+)				CONTROLS (+)			OPTIONS (+)			
Page			Thermo- Masseur TMU	Aroma- Cloud®	Aroma- Flow	Illuzio Chroma- therapy	Heated Backrest	2 nd Heated Backrest	Heated Headrest	Mia®	MiaPlus®	BU- Touch App ^{‡‡}	Colors	Ultra- Velour matte finish
	ORIGAMI ®													
222	ORIGAMI 6030 (2" deck height only) Original Series 60" x 30" x 21"	•	\$5,725	\$490†	\$950	\$925	Incl.	_	_	_	Incl.	\$430	_	\$650
224	ORIGAMI 6032# Original Series 60" x 32" x 21"	•	\$5,820	\$490†	\$950	\$925	Incl.	_	_	_	Incl.	\$430	_	\$650
226	ORIGAMI 6632# Original Series 66" x 32" x 21"	•	\$6,180	\$490†	\$950	\$925	Incl.	—	_	_	Incl.	\$430	_	\$650
228	ORIGAMI 6636 [#] Original Series 66" x 36" x 22"	•	\$6,425	\$490†	\$950	\$925	Incl.	_	_	_	Incl.	\$430	_	\$650
230	ORIGAMI 7236 [#] Original Series 72" x 36" x 22"	* *	\$6,700	\$490†	\$950	\$925	Incl.	\$1,125	_	_	Incl.	\$430	_	\$650
232	ORIGAMI 7242# Original Series 72" × 42" × 22"	* *	\$7,105	\$490†	\$950	\$925	Incl.	\$1,125	_	_	Incl.	\$430	_	\$650
	SCALA													
120	SCALA 6638 (FS) 66" x 38" x 25"	* *	\$10,875	_	\$950	\$925	Incl.	\$1,125	Incl.	_	Incl.	Incl.	_	\$850
122	SCALA 7242 (FS) 72" × 42" × 25"	* *	\$11,750	_	\$950	\$925	Incl.	\$1,125	Incl.	_	Incl.	Incl.	_	\$850
	THALASSA													
234	SENSATION 54" × 54" × 20"	* *	\$5,100	\$490	\$950	\$925‡	Incl.	\$1,125	Incl.	Incl.	\$285	\$430	_	_
	VIBE®													
124	VIBE 5828 (FS) 58" x 28" x 21"	•	\$8,655	_	\$950	\$925	Incl.	_	_	_	Incl.	\$430	\$475	\$850
126	VIBE BACK TO WALL 5828 (FS) 58" x 28" x 21"	•	\$9,155	_	\$950	\$925	Incl.	—	—	_	Incl.	\$430	\$475	\$850
128	VIBE OVAL 5830 (FS) 58" x 30" x 21"	•	\$8,655	_	\$950	\$925	Incl.	_	_	_	Incl.	\$430	\$475	\$850
236	VIBE 6030 (Integrated tile flange) 60" × 30" × 19"	•	\$4,895	_	\$950	\$925	Incl.	_	_	_	Incl.	\$430	_	\$650
130	VIBE DESIGN 6033 (FS) 60" x 33" x 21"	•	\$8,655	_	\$950	\$925	Incl.	_	_	_	Incl.	\$430	\$475	\$850

 Note: Geysair® technology is included in all BainUltra ThermoMasseurs®.

 †
 When tiling flange is added, the AromaCloud® will automatically be installed on the opposite side of the flange.

 tit
 Optional deck color Black, Crystal Rock, and Copper.
 # Slim deck available at same price.

* Available with or without integrated tile flange. ‡ The MiaPlus® Control is included when purchasing this option.

** Integrated tile flange & skirt. The BU-Touch Application is available with the purchase of a ThermoMasseur bath with Mia[®] or MiaPlus[®] Control.

When purchasing an AromaFlow on Amma and Elegancia models, the Grab Bars can not be installed.

BY COLLECTION

						THERAPIES (+)			CONTROL (+)	OPTIC	DNS (+)
Page			TUB	Aroma- Cloud®	AromaFlow	llluzio Chroma- therapy	Warm TouchShell WTS	2 nd WTS	DOT control	Colors	UltraVelour matte finish
	AMMA®										
136	AMMA 6030 60" × 30" × 21"	•	\$4,055	\$490†	\$950°	\$925	\$1,125	_	Incl.	_	_
138	AMMA 6032 60" x 32" x 21"	•	\$4,055	\$490†	\$950°	\$925	\$1,125	_	Incl.	_	_
140	AMMA 6036 60" x 36" x 21"	•	\$4,685	\$490†	\$950°	\$925	\$1,125	_	Incl.	_	_
142	AMMA 6636 66" x 36" x 21"	•	\$4,790	\$490 [†]	\$950°	\$925	\$1,125	—	Incl.	—	_
144	AMMA OVAL 6638 66" x 38" x 21"	•	\$4,930	\$490	\$950°	\$925	\$1,125	_	Incl.	_	_
146	AMMA 7236 72" x 36" x 21"	* *	\$4,930	\$490 [†]	\$950°	\$925	\$1,125	\$370	Incl.	_	_
148	AMMA 7242 72" x 42" x 22"	* *	\$5,060	\$490 [†]	\$950°	\$925	\$1,125	\$370	Incl.	_	_
150	AMMA OVAL 7242 Raised or flat deck 72" x 42" x 22"	* *	\$5,060	\$490	\$950°	\$925	\$1,125	\$370	Incl.	—	_
52	AMMA OVAL 7242 (FS) Narrow base, raised or flat deck 72" x 42" x 24"	* *	\$8,780	\$490	\$950°	\$925	\$1,125	\$370	Incl.	_	—
54	AMMA OVAL 7242 (FS) Raised or flat deck 72" x 42" x 28"	* *	\$9,725	\$490	\$950°	\$925	\$1,125	\$370	Incl.	_	_
	BAIN DE VILLE										
152	BAIN DE VILLE 6030** 60" × 30" × 17"	•	\$1,930	\$490 [†]	\$950	\$925	\$1,125	_	Incl.	_	\$650
154	BAIN DE VILLE 6632** 66" x 32" x 20"	•	\$2,760	\$490 [†]	\$950	\$925	\$1,125	_	Incl.	—	\$650
	BALNEO [®] (Flat or rolled deck)										
56	CELLA 6636 (FS) 66" x 36" x 27"	* *	\$7,260	\$490	_	\$925	\$1,125	\$370	Incl.	_	_
58	CELLA 7240 (FS) 72" x 40" x 27"	* *	\$8,485	\$490	_	\$925	\$1,125	\$370	Incl.	_	_
60	NAOS 6636 (FS) 66" x 36" x 25"	* *	\$8,195	\$490	_	\$925	\$1,125	\$370	Incl.	_	_
62	NAOS 7240 (FS) 72" × 40" × 25"	* *	\$9,040	\$490	_	\$925	\$1,125	\$370	Incl.	_	_
64	SANOS 6636 (FS) 66" x 36" x 24"	* *	\$7,230	\$490	_	\$925	\$1,125	\$370	Incl.	_	_
66	SANOS 7240 (FS) 72" × 40" × 24"	* *	\$7,925	\$490	_	\$925	\$1,125	\$370	Incl.	_	_
	BEONE™				1		1				
68	BEONE 4639 (FS) 46" x 39" x 30"	•	\$7,280	_	_	\$925	\$1,125	_	Incl.	\$475	\$850
	CHARISM®				1		1				
70	CHARISM 5736 (FS) 57" x 36" x 23"	•	\$7,050	_	\$950	\$925	\$1,125	_	Incl.	\$250***	\$850
72	CHARISM 6434 (FS) 64" x 34" x 24"	* *	\$8,525	_	\$950	\$925	\$1,125	\$370	Incl.	\$250†††	\$850
74	CHARISM OVAL 6436 (FS) 64" × 36" × 24"	ŤŤ	\$8,525	-	\$950	\$925	\$1,125	\$370	Incl.	\$250†††	\$850

 Note: Geysair® technology is included in all BainUltra ThermoMasseurs®.

 †
 When tiling flange is added, the AromaCloud® will automatically be installed on the opposite side of the flange.

 ††
 Optional deck color Black, Crystal Rock, and Copper.
 # Slim deck available at same price.

** Integrated tile flange & skirt.

‡ The MiaPlus® Control is included when purchasing this option.

When purchasing an AromaFlow on Amma and Elegancia models, the Grab Bars can not be installed.

* All contours are available at the same price.* Available with or without integrated tile flange.

BY COLLECTION

				THERAPIES (+)				CONTROL (+) OPTIONS (+)		ONS (+)	
Page			TUB	Aroma- Cloud®	AromaFlow	llluzio Chroma- therapy	Warm TouchShell WTS	2 nd WTS	DOT control	Colors	UltraVelour matte finish
	CITTI®										
156	CITTI 17** 60" × 32" × 17"	¥	\$2,015	\$490†	\$950	\$925	\$1,125	_	Incl.	_	\$650
158	CITTI 6032 WITH INSERT** 60" × 32" × 20"	¥	\$2,590	\$490	\$950	\$925	\$1,125	_	Incl.	_	\$650
160	CITTI 6032 WITHOUT INSERT** 60" × 32" × 20"	¥	\$2,315	\$490	\$950	\$925	\$1,125	_	Incl.	_	\$650
162	CITTI 6032 TRIO WITH INSERT (Integrated tile flange) 60" x 32" x 20"	•	\$2,560	\$490	\$950	\$925	\$1,125	_	Incl.	_	\$650
164	CITTI 6032 TRIO WITHOUT INSERT (Integrated tile flange) $60" \times 32" \times 20"$	•	\$2,315	\$490	\$950	\$925	\$1,125	_	Incl.	_	\$650
	ELEGANCIA®										
166	ELEGANCIA 6636 ^{††} 66" x 36" x 21"	* *	\$3,135	\$490 [†]	\$950°	\$925	\$1,125	\$370	Incl.	_	-
168	ELEGANCIA 6642 ^{††} 66" x 42" x 21"	* *	\$3,205	\$490†	\$950°	\$925	\$1,125	\$370	Incl.	_	_
170	ELEGANCIA 7236 ^{††} 72" × 36" × 21"	* *	\$3,270	\$490 [†]	\$950°	\$925	\$1,125	\$370	Incl.	—	-
172	ELEGANCIA 7242 ^{††} 72" x 42" x 21"	* *	\$3,420	\$490 [†]	\$950°	\$925	\$1,125	\$370	Incl.	_	_
	ESSENCIA®										
76	ESSENCIA 6838 (FS) 68" x 38" x 26"	•	\$7,985	\$490	\$950	\$925	\$1,125	_	Incl.	\$475	\$850
78	ESSENCIA DESIGN (FS) 72" × 36" × 24"	•	\$7,660	_	\$950	\$925	\$1,125	_	Incl.	\$475	\$850
80	ESSENCIA OVAL 7236 (FS) 72" × 36" × 27"	•	\$7,960	\$490	\$950	\$925	\$1,125	_	Incl.	_	-
174	ESSENCIA OVAL 7236 72" x 36" x 25"	•	\$4,525	\$490	\$950	\$925	\$1,125	—	Incl.	_	\$850
	ESTHESIA®										1
82	ESTHESIA 6436 (FS) 64" x 36" x 25"	* *	\$6,900	\$490	\$950	\$925	\$1,125	\$370	Incl.	\$835	\$1,025
176	ESTHESIA 6638 66" x 38" x 21"	* *	\$2,975	\$490	\$950	\$925	\$1,125	\$370	Incl.	_	\$650
	EVANESCENCE ®										
84	EVANESCENCE 5936 (FS) 59" × 36" × 28"	•	\$6,735	_	\$950	\$925	\$1,125	_	Incl.	\$475	\$850
86	EVANESCENCE 6634 (FS) 66" x 34" x 28"	* *	\$7,800	_	\$950	\$925	\$1,125	\$370	Incl.	\$475	\$850
88	EVANESCENCE OVAL 6636 (FS) 66" × 36" × 28"	* *	\$7,800	_	\$950	\$925	\$1,125	\$370	Incl.	\$475	\$850
90	EVANESCENCE OVAL 7440 (FS) 74" x 40" x 28"	* *	\$8,205	_	\$950	\$925	\$1,125	\$370	Incl.	\$475	\$850

 Note: Geysair® technology is included in all BainUltra ThermoMasseurs®.

 †
 When tiling flange is added, the AromaCloud® will automatically be installed on the opposite side of the flange.

 †
 Optional deck color Black, Crystal Rock, and Copper.
 # Slim deck available at same price.
 ** Available with or without integrated tile flange & skirt.

 **
 Integrated tile flange & skirt.
 ‡ The MiaPlus® Control is included when purchasing this option.

 \$
 When purchasing an AromaFlow on Amma and Elegancia models, the Grab Bars can not be installed.

BY COLLECTION

				THERAPIES (+)				CONTROL (+)	OPTIC)NS (+)	
Page			тив	Aroma- Cloud®	AromaFlow	llluzio Chroma- therapy	Warm TouchShell WTS	2 nd WTS	DOT control	Colors	UltraVelour matte finish
	INUA [®] (Slim or standard deck)										
178	INUA 6036 [#] 60" × 36" × 23"	•	\$4,930	\$490	\$950	\$925	\$1,125	—	Incl.	—	\$650
180	INUA 6636 [#] 66" x 36" x 23"	•	\$4,955	\$490	\$950	\$925	\$1,125	_	Incl.	_	\$650
182	INUA 7240# 72" × 40" × 23"	* *	\$5,470	\$490	\$950	\$925	\$1,125	\$370	Incl.	—	\$650
	LIBRA										
92	LIBRA 6632 (FS) 66" x 32" x 23"	† †	\$6,500	_	\$950	\$925	\$1,125	\$370	Incl.	\$475	\$850
94	LIBRA AURORA 6634 (FS) 66" x 34" x 24" new	* *	\$6,980	_	\$950	\$925	\$1,125	\$370	Incl.	\$475	\$850
96	LIBRA OVAL 6635 (FS) 66" x 35" x 27"	* *	\$7,340	_	\$950	\$925	\$1,125	\$370	Incl.	\$475	\$1,025
98	LIBRA STELLA 7038 (FS) 70" x 38" x 25" NEW	* *	\$7,440	_	\$950	\$925	\$1,125	\$370	Incl.	\$475	\$1,025
	MERIDIAN®										
184	ELLIPSE 6636 Flat or rolled deck 66" x 36" x 21"	**	\$2,690	\$490	\$950	\$925	\$1,125	\$370	Incl.	_	_
186	ELLIPSE 7240 Flat or rolled deck 72" x 40" x 21"	* *	\$2,970	\$490	\$950	\$925	\$1,125	\$370	Incl.	_	_
188	MERIDIAN UNO** 60" x 31" x 21"	•	\$2,260	\$490†	\$950	\$925	\$1,125	_	Incl.	_	_
190	MERIDIAN DUO** 60" x 31" x 21"	•	\$2,260	\$490†	\$950	\$925	\$1,125	_	Incl.	_	_
192	MERIDIAN 6030* 60" x 30" x 21"	•	\$1,875	\$490†	\$950	\$925	\$1,125	_	Incl.	—	_
194	MERIDIAN 6032* 60" x 32" x 21"	•	\$1,900	\$490†	\$950	\$925	\$1,125		Incl.	_	_
196	MERIDIAN 50 60" x 36" x 20"	•	\$2,190	\$490†	\$950	\$925	\$1,125	_	Incl.	_	_
198	MERIDIAN 6042 60" × 42" × 21"	•	\$2,680	\$490†	\$950	\$925	\$1,125	_	Incl.	_	_
200	MERIDIAN 55 66" x 36" x 20"	* *	\$2,775	\$490†	\$950	\$925	\$1,125	\$370	Incl.	_	_
202	MERIDIAN 60 72" x 36" x 21"	* *	\$2,990	\$490†	\$950	\$925	\$1,125	\$370	Incl.	_	_
204	PRO-MERIDIAN 55 66" x 34" x 20"	•	\$2,780	\$490†	\$950	\$925	\$1,125	_	Incl.	_	_
206	PRO-MERIDIAN 60 72" × 36" × 20"	•	\$3,000	\$490†	\$950	\$925	\$1,125	_	Incl.	_	_

 Note: Geysair® technology is included in all BainUltra ThermoMasseurs®.

 †
 When tiling flange is added, the AromaCloud® will automatically be installed on the opposite side of the flange.
 # All contours

 †
 Optional deck color Black, Crystal Rock, and Copper.
 # Slim deck available at same price.
 * Available will automatically be installed on the opposite side of the flange.

 Integrated tile flange & skirt.
 * The MiaPlus® Control is included when purchasing this option.

* All contours are available at the same price.* Available with or without integrated tile flange.

When purchasing an AromaFlow on Amma and Elegancia models, the Grab Bars can not be installed.

BY COLLECTION

						THERAPIES (+)			CONTROL (+)	OPTI	ONS (+)
Page			TUB	Aroma- Cloud®	AromaFlow	llluzio Chroma- therapy	Warm TouchShell WTS	2 nd WTS	DOT control	Colors	UltraVelour matte finish
	MONARCH										
208	MONARCH 6032 Standard or Grand Luxury 60" x 32" x 20"	•	s \$3,595 GL \$7,185	_	\$950	\$925	\$1,125	_	Incl.	_	\$650
210	MONARCH 6036 Standard or Grand Luxury 60" x 36" x 20"	•	s \$3,740 GL \$7,470	_	\$950	\$925	\$1,125	_	Incl.	_	\$650
212	MONARCH 6636 Standard or Grand Luxury 66" x 36" x 20"	* *	s \$3,840 GL \$7,960	_	\$950	\$925	\$1,125	\$370	Incl.	_	\$650
214	MONARCH 6638F Standard or Grand Luxury 66" x 38" x 20"	* *	s \$3,940 GL \$7,890	_	\$950	\$925	\$1,125	\$370	Incl.	_	\$650
216	MONARCH 7236 Standard or Grand Luxury 72" x 36" x 21"	* *	s \$4,100 GL \$8,385	_	\$950	\$925	\$1,125	\$370	Incl.	_	\$650
218	MONARCH 7238F Standard or Grand Luxury 72" x 38" x 21"	* *	s \$4,165 GL \$8,480	_	\$950	\$925	\$1,125	\$370	Incl.	_	\$650
220	MONARCH 7240 Standard or Grand Luxury 72" x 40" x 21"	* *	s \$4,230 GL \$8,745	_	\$950	\$925	\$1,125	\$370	Incl.	_	\$650
	NOKORI®						1				
100	NOKORI 6331 (FS) 63" x 31" x 24"	•	\$7,840	_	\$950	\$925	\$1,125	_	Incl.	_	\$850
102	NOKORI 6429 (FS) 64" x 29" x 23"	•	\$7,445	_	\$950	\$925	\$1,125	_	Incl.	_	\$850
104	NOKORI OVAL 6737 (FS) 67" x 37" x 24"	* *	\$7,445	_	\$950	\$925	\$1,125	\$370	Incl.	\$475	\$850
106	NOKORI 6935 (FS) 69" x 35" x 24"	* *	\$8,255	_	\$950	\$925	\$1,125	\$370	Incl.	_	\$850
108	NOKORI 7131 (FS) 71" x 31" x 24"	* *	\$8,015	_	\$950	\$925	\$1,125	\$370	Incl.	_	\$850
	OPALIA [®]						1				
110	OPALIA 6839 CENTERED ELLIPSE (FS) 68" × 39" × 25"	* *	\$6,220	\$490	\$950	\$925	\$1,125	\$370	Incl.	\$475	\$850
112	OPALIA 6839 OFF-CENTERED ELLIPSE - LEFT (FS) 68" x 39" x 25"	* *	\$6,220	\$490	\$950	\$925	\$1,125	\$370	Incl.	\$475	\$850
114	OPALIA 6839 OFF-CENTERED ELLIPSE - RIGHT (FS) 68" x 39" x 25"	* *	\$6,220	\$490	\$950	\$925	\$1,125	\$370	Incl.	\$475	\$850
116	OPALIA 6839 OBLIQUE ELLIPSE - LEFT (FS) 68" x 39" x 25"	* *	\$6,220	\$490	\$950	\$925	\$1,125	\$370	Incl.	\$475	\$850
118	OPALIA 6839 OBLIQUE ELLIPSE - RIGHT (FS) 68" x 39" x 25"	* *	\$6,220	\$490	\$950	\$925	\$1,125	\$370	Incl.	\$475	\$850

 Note:
 Geysair® technology is included in all BainUltra ThermoMasseurs®.

 †
 When tiling flange is added, the AromaCloud® will automatically be installed on the opposite side of the flange.
 th All contours

 till
 Optional deck color Black, Crystal Rock, and Copper.
 # Slim deck available at same price.
 th All contours

 Integrated tile flange & skirt.
 the MiaPlus® Control is included when purchasing this option.
 * All contours are available at the same price.* Available with or without integrated tile flange.

When purchasing an AromaFlow on Amma and Elegancia models, the Grab Bars can not be installed.

BY COLLECTION

						THERAPIES (+)			CONTROL (+)	OPTIC	DNS (+)
Page			тив	Aroma- Cloud®	AromaFlow	llluzio Chroma- therapy	Warm TouchShell WTS	2 nd WTS	DOT control	Colors	UltraVelour matte finish
	ORIGAMI®				'						•
222	ORIGAMI 6030 (2" deck height only) Original Series 60" x 30" x 21"	•	\$3,025	\$490†	\$950	\$925	\$1,125	_	Incl.	_	\$650
224	ORIGAMI 6032# Original Series 60" x 32" x 21"	•	\$3,090	\$490 [†]	\$950	\$925	\$1,125	_	Incl.	_	\$650
226	ORIGAMI 6632# Original Series 66" x 32" x 21"	•	\$3,340	\$490†	\$950	\$925	\$1,125	_	Incl.	_	\$650
228	ORIGAMI 6636 [#] Original Series 66" x 36" x 22"	•	\$3,370	\$490†	\$950	\$925	\$1,125	_	Incl.	_	\$650
230	ORIGAMI 7236 [#] Original Series 72" x 36" x 22"	* *	\$3,635	\$490†	\$950	\$925	\$1,125	\$370	Incl.	_	\$650
232	ORIGAMI 7242# Original Series 72" x 42" x 22"	* *	\$3,890	\$490†	\$950	\$925	\$1,125	\$370	Incl.	_	\$650
	SCALA										
120	SCALA 6638 (FS) 66" x 38" x 25"	* *	\$8,750	_	\$950	\$925	\$1,125	\$370	Incl.	_	\$850
122	SCALA 7242 (FS) 72" × 42" × 25"	* *	\$9,050	_	\$950	\$925	\$1,125	\$370	Incl.	_	\$850
	THALASSA										
234	SENSATION 54" x 54" x 20"	* *	\$2,380	\$490	\$950	\$925	\$1,125	\$370	Incl.	_	_
	VIBE [®]										
124	VIBE 5828 (FS) 58" x 28" x 21"	•	\$6,430	_	\$950	\$925	\$1,125	—	Incl.	\$475	\$850
126	VIBE BACK TO WALL 5828 (FS) 58" x 28" x 21"	•	\$6,705	_	\$950	\$925	\$1,125	_	Incl.	\$475	\$850
128	VIBE OVAL 5830 (FS) 58" x 30" x 21"	•	\$6,430	_	\$950	\$925	\$1,125	_	Incl.	\$475	\$850
236	VIBE 6030 (Integrated tile flange) 60" × 30" × 19"	•	\$2,435	_	\$950	\$925	\$1,125	_	Incl.	_	\$650
130	VIBE DESIGN 6033 (FS) 60" x 33" x 21"	•	\$6,430	-	\$950	\$925	\$1,125	-	Incl.	\$475	\$850

Note: Geysair® technology is included in all BainUltra ThermoMasseurs®.

 **
 Integrated tile flange & skirt.
 *
 Slim deck available at same price.
 **
 Available with or without integrated tile flange.

 Integrated tile flange & skirt.
 *
 The MiaPlus® Control is included when purchasing this option.
 **

 Vene purchasing an AromaFlow on Amma and Elegancia models, the Grab Bars can not be installed.
 **
 **
 **

BY SIZE

4639 FREESTANDING 68 BEONE 4639 (rs) 46"x 39" x 30" \$ \$9,360 - - \$ \$925 Incl. - - Incl. Incl. Incl. \$ \$475 \$ \$850 5736 FREESTANDING 736 FREESTANDING 55" x 30" x 23" \$ \$9,655 - \$ \$950 \$ \$925 Incl. - - Incl. Incl. \$ \$10.1. \$ \$25" \$ \$10.1. - - - - Incl. \$ \$10.1. \$ \$25" \$ \$10.1. - - - - - - - - - - - - - - 53" \$ \$350 \$ \$950 \$ \$925 Incl. - - - - - Incl. \$ \$430 \$ \$475 \$ \$850 S82 FREESTANDING S83 FREESTANDING 128 S6" x 20" x 21" \$ \$8,655 - \$ \$950 \$ \$925 Incl. - - Incl. \$ \$430 \$ \$475 \$ \$850 \$ \$30" x 21" \$ \$ \$ \$ \$ \$ \$ \$ \$ \$ \$ \$ \$ \$ \$							THERA	PIES (+)				CONTROLS (+)	OPTIC)NS (+)
68 BC0-B74-603 (PS) P 993,800 - - 9422 Ind. - Ind. Ind. Ind. 1nd.	Page			Masseur			Chroma-		Heated		Mia®	MiaPlus®	Touch	Colors	Velour matte
Arrow Servers V Payson P <		4639 FREESTANDING													
10 10 100	68		•	\$9,360	_	_	\$925	Incl.	_	_	_	Incl.	Incl.	\$475	\$850
57% 36% 2.3° V 39.38 - 99.0 9.2.2 Ind. - - - Ind. Ind. 2.2.0 ^m 38.30 SEE FREESTANDING VIEE S28 PRESTANDING VIEE S28 PRESTANDING Sign PRESTANDING VIEE S28 PRESTANDING		5736 FREESTANDING													
124 Sign x x x x x x x x x x x x x x x x x x x	70		•	\$9,655	_	\$950	\$925	Incl.	_	_	_	Incl.	Incl.	\$250†††	\$850
Issee 28 × 21 × 1 × 1 V 9500 × 39 × 21 110. - - - 110. 9430 × 340 9437 × 380 VIBE BACK TOWALL 5828 (%)		5828 FREESTANDING				1									
Bit X28*X21* Y Bit X39 Z Bit X3 L <thl< th=""> L L L<td>124</td><td></td><td>•</td><td>\$8,655</td><td>_</td><td>\$950</td><td>\$925</td><td>Incl.</td><td>_</td><td>_</td><td>—</td><td>Incl.</td><td>\$430</td><td>\$475</td><td>\$850</td></thl<>	124		•	\$8,655	_	\$950	\$925	Incl.	_	_	—	Incl.	\$430	\$475	\$850
VIDE OVAL 5830 (F5) i S8.655 - \$950 \$925 Ind. - - Ind. \$440 \$475 \$850 S936 FREESTANDING BYAGY & 21° is 39,325 - \$950 \$925 Ind. - Ind. - Ind. ind. 1nd. \$440 \$475 \$850 S936 FREESTANDING UBE DESIGN 6033 (F5) i \$9,325 - \$950 \$925 Ind. - Ind. Ind. \$440 \$475 \$850 S33 FREESTANDING UBE DESIGN 6033 (F5) i \$9,50 \$925 Ind. - - Ind. \$440 \$475 \$850 G447 (F5) i \$8,655 - \$950 \$925 Ind. - - Ind. \$440 \$430 \$475 \$850 G4420 (F5) i \$10,160 - \$950 \$925 Ind. 51,125 - <th< td=""><td>126</td><td></td><td>•</td><td>\$9,155</td><td>_</td><td>\$950</td><td>\$925</td><td>Incl.</td><td>_</td><td>_</td><td>—</td><td>Incl.</td><td>\$430</td><td>\$475</td><td>\$850</td></th<>	126		•	\$9,155	_	\$950	\$925	Incl.	_	_	—	Incl.	\$430	\$475	\$850
S97 x 307 x 211 V 95,033 - 9530 9523 1RL - - - IRL 9430 9473 9530 9530 S936 FREESTANDING BEVANESCENCE 5936 (fs) \$ 959,325 - 950 9525 Ind. - Ind. - Ind. 1nd. 1nd. \$475 \$850 6033 FREESTANDING UPE DESIGN 6033 (fs) \$ 85,655 - \$950 \$925 Ind. - - Ind. \$440 \$475 \$850 6033 FREESTANDING 100 FREESTANDING - - - - Ind. \$440 - \$850 622 FREESTANDING OKORI 6429 (fs) \$ \$91,000 - \$950 \$925 Ind. - - Ind. Ind. \$430 - \$850 OKORI 6429 (fs) \$11,000 - \$950 \$925 Ind. <th< td=""><td>r</td><td>5830 FREESTANDING</td><td></td><td></td><td></td><td>1</td><td>1</td><td>1</td><td>1</td><td></td><td></td><td></td><td>1</td><td>1</td><td>1</td></th<>	r	5830 FREESTANDING				1	1	1	1				1	1	1
84 EVANESCENCE 5936 (FS) i 99,325 - 9950 9925 Incl. - Incl. - Incl. Incl. Incl. 9475 \$8850 0033 FREESTANDING VIEE DESIGN 6033 (FS) i \$8655 - \$950 \$925 Incl. - - Incl. \$4430 \$4475 \$850 OBJECTION 60331 (FS) i \$8655 - \$950 \$925 Incl. - - - Incl. \$4430 \$4475 \$850 OBJECTION 60 (67 × 33" × 24" i \$10,160 - \$950 \$925 Incl. - - - Incl. \$430 - \$850 OBJECTION 60 (647 × 34" × 24" ii \$91,000 - \$950 \$925 Incl. 51,125 - - Incl. Incl. \$420" \$450 \$450 \$450 OBJECTION 6434 (FS) 647 × 34" × 24" iii \$11,000 - \$950 \$925 </td <td>128</td> <td></td> <td>•</td> <td>\$8,655</td> <td>_</td> <td>\$950</td> <td>\$925</td> <td>Incl.</td> <td></td> <td>_</td> <td>_</td> <td>Incl.</td> <td>\$430</td> <td>\$475</td> <td>\$850</td>	128		•	\$8,655	_	\$950	\$925	Incl.		_	_	Incl.	\$430	\$475	\$850
59°x 36°x 28° 11 1 100 101 1101 <		5936 FREESTANDING				1	1						1	1	
130 VIBE DESIGN 6033 (FS) i 58,655 - \$950 \$925 Ind. - - Ind. \$430 \$475 \$850 60'' x 33' x 21'' i \$10,160 - \$950 \$925 Ind. - - Ind. \$430 \$475 \$850 OKORORI 6331 (rS) i \$10,160 - \$950 \$925 Ind. - - Ind. \$430 \$430 - \$850 6429 FREESTANDING OKORORI 6429 (rS) \$10,100 - \$950 \$925 Ind. - - Ind. \$430 - \$850 644 FREESTANDING GHARISM 6434 (rS) \$11,000 - \$950 \$925 Ind. \$11,25 - - Ind. Ind. Ind. \$250''' \$850 OPUS 6434 (rS) \$11,750 - - - Ind. 1.1 Ind. 5250''' \$850 64'' x34'' x24'' \$11,750 - - Ind. Ind.	84		•	\$9,325	_	\$950	\$925	Incl.	_	Incl.	—	Incl.	Incl.	\$475	\$850
60° × 33° × 21° 11° 1 34.0 34.75 3550 60° × 33° × 21° 11°	r	6033 FREESTANDING					1								
NOKORI 6331 (r5) \$ \$10,160 - \$ \$950 \$ 925 Incl. - - Incl. \$ \$430 - \$ \$850 6429 FREESTANDING 102 NOKORI 6429 (r5) \$ \$9,790 - \$ \$950 \$ 925 Incl. - - - Incl. \$ \$430 - \$ \$850 64/4 29 restanding \$ \$9,790 - \$ \$950 \$ \$925 Incl. - - - Incl. \$ \$430 - \$ \$850 64/4 29 restanding 64/4 29 restanding 10.00	130		•	\$8,655	—	\$950	\$925	Incl.		_	—	Incl.	\$430	\$475	\$850
63" x 31" x 24" V 310, 100 - 3950 3923 11 cl. - - - 1 11 cl. 3430 - 3630 6429 FREESTANDING 102 NOKORI 6429 (r5) 64" x 29" x 23" i 59,790 - \$950 \$925 Incl. - - - Incl. \$430 - \$850 6429 FREESTANDING 59,790 - \$950 \$925 Incl. - - - Incl. \$430 - \$850 6434 FREESTANDING 511,000 - \$950 \$925 Incl. \$11,125 - - Incl. Incl. \$430 - \$850 64" x 34" x 24" ** \$11,750 - - Incl. \$1,125 - - Incl. Incl. Incl. Incl. \$250*** \$850 64" x 34" x 25" ** \$11,750 - - Incl. \$11,125 - - Incl. Incl. \$250**** \$850 \$64" x 36" x 25" \$11,000 - \$9950 \$925 Incl.		6331 FREESTANDING				1							1	1	
102 NOKORI 6429 (r5) 64* x 29* x 23* i 59,790 - \$950 \$925 Incl. - - Incl. \$430 - \$850 6434 FREESTANDING 72 CHARISM 6434 (r5) 64* x 34* x 24* ii \$11,000 - \$950 \$925 Incl. \$1,125 - - Incl. Incl. \$250*** \$850 64 OPUS 6434 (r5) 64* x 34* x 25* iiiiiiiiiiiiiiiiiiiiiiiiiiiiiiiiiiii	100		¥	\$10,160	_	\$950	\$925	Incl.	_	_	_	Incl.	\$430	-	\$850
64" x 29" x 23" 111 1 111 1 1 1 111 3430 1 3530 6434 FREESTANDING 6434 (FS) 11 511,000 - \$950 \$925 Incl. \$11,125 - - Incl. Incl. Incl. \$250 ⁺⁺⁺ \$850 64" 24" x 34" x 24" 11 511,000 - \$950 \$925 Incl. \$11,125 - - Incl. Incl. Incl. Incl. \$250 ⁺⁺⁺ \$850 64" x 34" x 25" 1100 - - - - Incl. \$11,125 - - Incl. Incl. Incl. Incl. 1ncl. - <t< td=""><td></td><td>6429 FREESTANDING</td><td></td><td></td><td></td><td>1</td><td>1</td><td></td><td></td><td></td><td></td><td></td><td>1</td><td></td><td></td></t<>		6429 FREESTANDING				1	1						1		
72 CHARISM 6434 (rS) 64" x 34" x 24" iv \$11,000 - \$950 \$925 Incl. \$1,125 - - Incl. Incl. \$250ttt \$850 46 OPUS 6434 (rS) 64" x 34" x 25" NEWTRU ivi \$11,750 - - - Incl. - - Incl. Incl. Incl. Incl. incl. incl. incl. incl. - 5 5 5 5 5 5 5 5 5 5 5 5 5 5 5 5 5 5 5	102		¥	\$9,790	_	\$950	\$925	Incl.	_	_	_	Incl.	\$430	_	\$850
$64^{*} \times 34^{*} \times 24^{*}$ $11,000$ $ 3950$ 3923 $1111.$ $31,123$ $ -$		6434 FREESTANDING				1	1						1	1	
64* x 34* x 25* NEW TMU NML Incl. Incl. <td>72</td> <td></td> <td>**</td> <td>\$11,000</td> <td>_</td> <td>\$950</td> <td>\$925</td> <td>Incl.</td> <td>\$1,125</td> <td>-</td> <td>—</td> <td>Incl.</td> <td>Incl.</td> <td>\$250†††</td> <td>\$850</td>	72		* *	\$11,000	_	\$950	\$925	Incl.	\$1,125	-	—	Incl.	Incl.	\$250†††	\$850
74 CHARISM OVAL 6436 (FS) $64^{*} \times 36^{*} \times 24^{*}$ iii $iiii$ $iiiii$ $iiiiii$ $iiiiiii$ $iiiiiiiiiiiiiiiiiiiiiiiiiiiiiiiiiiii$	46	OPUS 6434 (FS) 64" x 34" x 25" NEW TMU	* *	\$11,750	_	_	_	Incl.	_	-	—	Incl.	Incl.	-	_
64" x 36" x 24" VV VV </td <td></td> <td></td> <td></td> <td></td> <td></td> <td>1</td> <td>1</td> <td>1</td> <td></td> <td></td> <td></td> <td></td> <td>1</td> <td></td> <td></td>						1	1	1					1		
$\begin{array}{c ccccccccccccccccccccccccccccccccccc$	74	CHARISM OVAL 6436 (FS) 64" x 36" x 24"	* *	\$11,000	_	\$950	\$925	Incl.	\$1,125	-	_	Incl.	Incl.	\$250†††	\$850
92 LIBRA 6632 (FS) $6^{6'' \times 32'' \times 23''}$ ** \$\$8,850 - \$\$950 \$\$925 Incl. \$\$1,125 - - Incl. Incl. \$\$475 \$\$850 6634 FREESTANDING EVANESCENCE 6634 (FS) ** \$\$10,420 - \$\$950 \$\$925 Incl. \$\$1,125 Incl. - Incl. Incl. \$\$475 \$\$850 94 LIBRA AURORA 6634 (FS) ** \$\$10,420 - \$\$950 \$\$925 Incl. \$\$1,125 Incl. - Incl. Incl. \$\$475 \$\$850 94 LIBRA AURORA 6634 (FS) ** \$\$9330 - \$\$950 \$\$925 Incl. \$\$1125 Incl. - Incl. \$\$475 \$\$850	82		* *	\$9,510	\$490	\$950	\$925	Incl.	\$1,125	_	_	Incl.	\$430	\$835	\$1,025
66" × 32" × 23" V 30,050 - \$950 \$925 Incl. \$1,125 - - Incl. Incl. \$475 \$850 6634 FREESTANDING 86 EVANESCENCE 6634 (F5) V \$10,420 - \$950 \$925 Incl. \$1,125 Incl. - Incl. \$475 \$850 94 LIBRA AURORA 6634 (F5) V \$930 - \$950 \$925 Incl. \$1,125 Incl. - Incl. \$475 \$850		6632 FREESTANDING													
86 EVANESCENCE 6634 (FS) ** \$10,420 - \$950 \$925 Incl. \$1,125 Incl. - Incl. \$475 \$850 94 LIBRA AURORA 6634 (FS) ** \$9330 - \$950 \$925 Incl. \$1125 Incl. - Incl. \$475 \$850	92		* *	\$8,850	_	\$950	\$925	Incl.	\$1,125	_	—	Incl.	Incl.	\$475	\$850
66" × 34" × 28" ••••••••••••••••••••••••••••••••••••		6634 FREESTANDING				1	1						1	1	
94 LIBRA AURORA 6634 (FS) 😯 \$9,330 - \$950 \$925 Incl. \$1,125 Incl Incl. Incl. \$475 \$850	86		* *	\$10,420	_	\$950	\$925	Incl.	\$1,125	Incl.	_	Incl.	Incl.	\$475	\$850
	94		* *	\$9,330	_	\$950	\$925	Incl.	\$1,125	Incl.	_	Incl.	Incl.	\$475	\$850

 Note: Geysair® technology is included in all BainUltra ThermoMasseurs®.

 †
 When tiling flange is added, the AromaCloud® will automatically be installed on the opposite side of the flange.

 †
 Optional deck color Black, Crystal Rock, and Copper.
 # Slim deck available at same price.
 ** Available with or without integrated tile flange.

 **
 Integrated tile flange & skirt.
 ‡ The MiaPlus® Control is included when purchasing this option.

 **
 The BU-Touch Application is available with the purchase of a ThermoMasseur bath with Mia® or MiaPlus® Control.

 **
 The BU-Touch Application is available with the purchase of a ThermoMasseur bath with Mia® or MiaPlus® Control.

٥ When purchasing an AromaFlow on Amma and Elegancia models, the Grab Bars can not be installed.

Made with FineStone®

BY SIZE

						THERA	PIES (+)				CONTROLS (+)	OPTIC	NS (+)
Page			Thermo- Masseur TMU	Aroma- Cloud®	Aroma- Flow	llluzio Chroma- therapy	Heated Backrest	2 nd Heated Backrest	Heated Headrest	Mia®	MiaPlus®	BU- Touch App ^{‡‡}	Colors	Ultra- Velour matte finish
- uge	6635 FREESTANDING													minish
96	LIBRA OVAL 6635 (FS) 66" x 35" x 27"	* *	\$9,750	_	\$950	\$925	Incl.	\$1,125	_	_	Incl.	Incl.	\$475	\$1,025
	6636 FREESTANDING													
56	CELLA 6636 (FS) 66" x 36" x 27"	* *	\$10,145	\$490	_	\$925	Incl.	\$1,125	_	_	Incl.	Incl.	_	_
60	NAOS 6636 (FS) 66" x 36" x 25"	* *	\$11,240	\$490	_	\$925	Incl.	\$1,125	_	_	Incl.	Incl.	_	_
64	SANOS 6636 (FS) 66" x 36" x 24"	* *	\$9,880	\$490	_	\$925	Incl.	\$1,125	_	_	Incl.	Incl.	_	_
88	EVANESCENCE OVAL 6636 (FS) 66" x 36" x 28"	* *	\$10,420	_	\$950	\$925	Incl.	\$1,125	Incl.	_	Incl.	Incl.	\$475	\$850
	6638 FREESTANDING													
120	SCALA 6638 (FS) 66" x 38" x 25"	* *	\$10,875	_	\$950	\$925	Incl.	\$1,125	Incl.	_	Incl.	Incl.	_	\$850
	6737 FREESTANDING													
104	NOKORI OVAL 6737 (FS) 67" × 37" × 24"	††	\$10,380	_	\$950	\$925	Incl.	\$1,125	_	_	Incl.	\$430	\$475	\$850
r	6838 FREESTANDING												1	
76	ESSENCIA 6838 (FS) 68" × 38" × 26"	¥	\$11,035	\$490	\$950	\$925	Incl.	—	Incl.	_	Incl.	Incl.	\$475	\$850
ſ	6839 FREESTANDING										1			
110	OPALIA 6839 CENTERED ELLIPSE (FS) 68" x 39" x 25"	††	\$8,815	\$490	\$950	\$925	Incl.	\$1,125	_	_	Incl.	\$430	\$475	\$850
112	OPALIA 6839 OFF-CENTERED ELLIPSE - LEFT (FS) 68" x 39" x 25"	* *	\$8,815	\$490	\$950	\$925	Incl.	\$1,125	_	_	Incl.	\$430	\$475	\$850
114	OPALIA 6839 OFF-CENTERED ELLIPSE - RIGHT (FS) 68" x 39" x 25"	* *	\$8,815	\$490	\$950	\$925	Incl.	\$1,125	_	_	Incl.	\$430	\$475	\$850
116	OPALIA 6839 OBLIQUE ELLIPSE - LEFT (FS) 68" x 39" x 25"	* *	\$8,815	\$490	\$950	\$925	Incl.	\$1,125	_	_	Incl.	\$430	\$475	\$850
118	OPALIA 6839 OBLIQUE ELLIPSE - RIGHT (FS) 68" x 39" x 25"	* *	\$8,815	\$490	\$950	\$925	Incl.	\$1,125	_	_	Incl.	\$430	\$475	\$850
	6935 FREESTANDING													
106	NOKORI 6935 (FS) 69" x 35" x 24"	††	\$10,620	_	\$950	\$925	Incl.	\$1,125	_	_	Incl.	\$430	_	\$850
r	7038 FREESTANDING													
98	LIBRA STELLA 7038 (FS) 70" x 38" x 25" NEW	ŤŤ	\$9,910	-	\$950	\$925	Incl.	\$1,125	Incl.	-	Incl.	Incl.	\$475	\$1,025

 Note: Geysair® technology is included in all BainUltra ThermoMasseurs®.

 †
 When tiling flange is added, the AromaCloud® will automatically be installed on the opposite side of the flange.

 †
 Optional deck color Black, Crystal Rock, and Copper.
 # Slim deck available at same price.

 **
 Integrated tile flange & skirt.
 # The MiaPlus® Control is included when price.

 # Slim deck available at same price.
 * Available w
 * The MiaPlus[®] Control is included when purchasing this option.

The BU-Touch Application is available with the purchase of a ThermoMasseur bath with Mia® or MiaPlus® Control.

When purchasing an AromaFlow on Amma and Elegancia models, the Grab Bars can not be installed.

†† All contours are available at the same price.

* Available with or without integrated tile flange.

BY SIZE

Page Masseur Aronaz therapy Preader therapy Header therapy Mass Mass Topo 7131 FREESTANDING 108 NOKORI 7131 (rs) IV \$10,485 - \$950 \$925 Incl. \$1,125 - - Incl. \$433 723 FREESTANDING 72 \$56 x 22" \$10,533 - \$950 \$925 Incl. - - Incl.	h Colors Velou matt finisi 0 — \$850 \$475 \$850 — — —	BU- Touch App** \$430				Heated			Aroma-	Aroma	Thermo			
INCORI 7131 (#5) III S10,485 - S950 S925 Ind. S1,125 - - Ind. S430 728 FREESTANDING IIII S10,535 - S950 S925 Ind. - - Ind.	\$475 \$850	Incl.	Incl.	_				therapy			Masseur			Page
$\gamma_1 + \chi_1 + \chi_2 + \chi_1 + \chi_1$	\$475 \$850	Incl.	Incl.	_									7131 FREESTANDING	
78 ESSENCIA DESIGN (F5) ↓ \$10,535 - \$950 \$925 Incl. - - Incl. In					_	\$1,125	Incl.	\$925	\$950	-	\$10,485	* *		108
T2 × 36° × 24° TA Y 30,333 T 3920 3922 Ind. T T T T T Ind. T Ind. T Ind. T Ind.													7236 FREESTANDING	,
T2* x36* x27* TV \$10,999 \$490 \$950 \$3923 Ind. T Ind. T Ind.		Incl	Incl.	_	_	_	Incl.	\$925	\$950	_	\$10,535	•		78
58 CELLA 7240 (rS) ♥♥ \$11,100 \$490 - \$925 Incl. \$11,125 - - Incl. Incl		inter.	Incl.	_	Incl.	—	Incl.	\$925	\$950	\$490	\$10,995	Ť		80
$\begin{array}{c c c c c c c c c c c c c c c c c c c $													7240 FREESTANDING	
$72^{\circ} \times 40^{\circ} \times 25^{\circ}$ V \$12,055 \$3490 - \$925 Incl. \$1,125 - - - Incl.		Incl.	Incl.	_	_	\$1,125	Incl.	\$925	_	\$490	\$11,100	* *		58
T2" x 40" x 24" T0,560 \$490 - \$925 Incl. \$1,125 - - Incl. \$430 54 AMMA OVAL 7242 (rs) \$\$11,255 \$\$490 \$\$950 \$\$925 Incl. \$\$1,125 Incl. - Incl. Incl. \$\$430 122 SCALA 7242 (rs) \$\$11,750 - \$\$950 \$\$925 Incl. </td <td></td> <td>Incl.</td> <td>Incl.</td> <td>_</td> <td>—</td> <td>\$1,125</td> <td>Incl.</td> <td>\$925</td> <td>_</td> <td>\$490</td> <td>\$12,055</td> <td>**</td> <td></td> <td>62</td>		Incl.	Incl.	_	—	\$1,125	Incl.	\$925	_	\$490	\$12,055	* *		62
52 AMMA OVAL 7242 (FS) Narrow base, raised or flat deck ♥ \$11,255 \$490 \$950° \$925 Incl. Incl. Incl. - Incl. \$430 54 AMMA OVAL 7242 (FS) Raised or flat deck 72" x 42" x 28" ♥ \$12,645 \$490 \$950° \$925 Incl. Incl. Incl. - Incl. \$430 122 SCALA 7242 (FS) 72" x 42" x 25" ♥ \$11,750 - \$950 \$925 Incl. \$1,125 Incl. - Incl. . . 90 EVANESCENCE OVAL 7440 ♥ \$10,685 - \$950 \$925 Incl. \$1,125 Incl. - Incl. . Incl. Incl. . . 90 EVANESCENCE OVAL 7440 ♥ \$10,685 - \$950 \$925 Incl. \$1,125 Incl. - Incl. Incl. Incl. . 90 EVANESCENCE OVAL 7440 ♥ \$10,685 - \$950 \$925 Incl. \$1,125 Incl. - Incl. \$430 5454 SENSATION 54" x 54" x 20" <td></td> <td>Incl.</td> <td>Incl.</td> <td>_</td> <td>—</td> <td>\$1,125</td> <td>Incl.</td> <td>\$925</td> <td>_</td> <td>\$490</td> <td>\$10,560</td> <td>**</td> <td></td> <td>66</td>		Incl.	Incl.	_	—	\$1,125	Incl.	\$925	_	\$490	\$10,560	* *		66
52 AMMA OVAL 7242 (FS) Narrow base, raised or flat deck ♥ \$11,255 \$490 \$950° \$925 Incl. Incl. Incl. - Incl. \$430 54 AMMA OVAL 7242 (FS) Raised or flat deck 72" x 42" x 28" ♥ \$12,645 \$490 \$950° \$925 Incl. Incl. Incl. - Incl. \$430 122 SCALA 7242 (FS) 72" x 42" x 25" ♥ \$11,750 - \$950 \$925 Incl. \$1,125 Incl. - Incl. . . 90 EVANESCENCE OVAL 7440 ♥ \$10,685 - \$950 \$925 Incl. \$1,125 Incl. - Incl. . Incl. Incl. . . 90 EVANESCENCE OVAL 7440 ♥ \$10,685 - \$950 \$925 Incl. \$1,125 Incl. - Incl. Incl. Incl. . 90 EVANESCENCE OVAL 7440 ♥ \$10,685 - \$950 \$925 Incl. \$1,125 Incl. - Incl. \$430 5454 SENSATION 54" x 54" x 20" <td>U</td> <td></td> <td>7242 FREESTANDING</td> <td>L</td>	U												7242 FREESTANDING	L
Raised or flat deck Image: Constraint of the flat deck in the)	\$430	Incl.	_	Incl.	Incl.	Incl.	\$925	\$950°	\$490	\$11,255	* *	Narrow base, raised or flat deck	52
72 × 42 × 23 11 <td>)</td> <td>\$430</td> <td>Incl.</td> <td>_</td> <td>Incl.</td> <td>Incl.</td> <td>Incl.</td> <td>\$925</td> <td>\$950°</td> <td>\$490</td> <td>\$12,645</td> <td>**</td> <td>Raised or flat deck</td> <td>54</td>)	\$430	Incl.	_	Incl.	Incl.	Incl.	\$925	\$950°	\$490	\$12,645	* *	Raised or flat deck	54
90 EVANESCENCE OVAL 7440 ↓ \$10,685 - \$950 \$925 Incl. \$1,125 Incl. - Incl. Incl. Incl. 5454 234 SENSATION 54" × 54" × 20" ↓ \$5,100 \$490 \$950 \$925‡ Incl. \$1,125 Incl. Incl. \$285 \$430 6030 - - - - - Incl. \$1,125 Incl. Incl. \$430 136 AMMA 6030 (Integrated tile flange) ↓ \$6,545 \$490† \$950 \$925‡ Incl. - Incl. - Incl. \$430	— \$850	Incl.	Incl.	_	Incl.	\$1,125	Incl.	\$925	\$950	_	\$11,750	* *		122
Image: 100 (FS) 74 x 40 x 28 Image: 100 (FS) 74 x 40 x													7440 FREESTANDING	
234 SENSATION 54" × 54" × 20" \$\$5,100 \$\$490 \$950 \$925 [‡] Incl. \$1,125 Incl. Incl. \$285 \$430 6030 136 AMMA 6030 (Integrated tile flange) \$\$6,545 \$490 [†] \$950 \$925 Incl. — Incl. — Incl. \$430	\$475 \$850	Incl.	Incl.	_	Incl.	\$1,125	Incl.	\$925	\$950	-	\$10,685)		90
6030 8430 8490† \$950 \$925 Incl. — Incl. — Incl. \$430													5454	
136 AMMA 6030 (Integrated tile flange) \$6,545 \$490 [↑] \$950 \$925 Incl. — Incl. — Incl. \$430)	\$430	\$285	Incl.	Incl.	\$1,125	Incl.	\$925 [‡]	\$950	\$490	\$5,100	* *		234
(Integrated tile flange) \$6,545 \$490 [†] \$950 \$925 Incl. — Incl. — Incl. \$430													6030	
)	\$430	Incl.	_	Incl.	_	Incl.	\$925	\$950	\$490†	\$6,545	•		136
152 BAIN DE VILLE 6030** 🔮 \$3,595 \$490† \$950 \$925‡ Incl Incl. \$285 \$430	\$650	\$430	\$285	Incl.	_	_	Incl.	\$925‡	\$950	\$490†	\$3,595	•		152
192 MERIDIAN 6030* • \$4,265 \$490 ⁺ \$950 \$925 Incl Incl. \$430)	\$430	Incl.	_	_	_	Incl.	\$925	\$950	\$490†	\$4,265	•		192
222 ORIGAMI 6030 (2" deck height only) Original Series 60" x 30" x 21" \$\$5,725 \$490 [†] \$950 \$925 Incl Incl. \$430) — \$650	\$430	Incl.	_	_	_	Incl.	\$925	\$950	\$490†	\$5,725	•	(2" deck height only) Original Series	222
236 VIBE 6030 (Integrated tile flange) 60" x 30" x 19" \$4,895 - \$950 \$925 Incl Incl. \$430) — \$650	\$430	Incl.	_	_	_	Incl.	\$925	\$950	_	\$4,895	•	(Integrated tile flange)	236
6031													6031	,
MERIDIAN UNO** \$4,265 \$490† \$950 \$925‡ Incl. - - Incl. \$285 \$430)	\$430	\$285	Incl.	_	_	Incl.	\$925‡	\$950	\$490 [†]	\$4,265	Ť		188
190 MERIDIAN DUO** \$ \$4,265 \$490 ⁺ \$950 \$925 [‡] Incl. Incl. \$285 \$430 [±])	\$430	\$285	Incl.	_	_	Incl.	\$925‡	\$950	\$490†	\$4,265	•		190

 Note: Geysair® technology is included in all BainUltra ThermoMasseurs®.

 †
 When tiling flange is added, the AromaCloud® will automatically be installed on the opposite side of the flange.
 # All contours

 Optional deck color Black, Crystal Rock, and Copper.
 # Slim deck available at same price.
 * Available will be installed on the opposite side of the flange.

 Integrated tile flange & skirt.
 # The MiaPlus® Control is included when purchasing this option.

†† All contours are available at the same price.* Available with or without integrated tile flange.

the BU-Touch Application is available with the purchase of a ThermoMasseur bath with Mia® or MiaPlus® Control. ٥ When purchasing an AromaFlow on Amma and Elegancia models, the Grab Bars can not be installed.

BY SIZE - TMU

BY SIZE

						THERA	PIES (+)				CONTROLS (+)	OPTIC	DNS (+)
Page			Thermo- Masseur TMU	Aroma- Cloud®	Aroma- Flow	Illuzio Chroma- therapy	Heated Backrest	2 nd Heated Backrest	Heated Headrest	Mia®	MiaPlus®	BU- Touch App‡‡	Colors	Ultra- Velour matte finish
	6032													
138	AMMA 6032 60" × 32" × 21"	•	\$6,545	\$490 [†]	\$950◊	\$925	Incl.	_	Incl.	_	Incl.	\$430	_	_
156	CITTI 17** 60" x 32" x 17"	•	\$3,700	\$490 [†]	\$950	\$925‡	Incl.	_	_	Incl.	\$285	\$430	_	\$650
158	CITTI 6032 WITH INSERT** 60" x 32" x 20"	¥	\$4,935	\$490	\$950	\$925‡	Incl.	—	_	Incl.	\$285	\$430	_	\$650
160	CITTI 6032 WITHOUT INSERT** 60" x 32" x 20"	•	\$4,670	\$490	\$950	\$925 [‡]	Incl.	_	_	Incl.	\$285	\$430	_	\$650
162	CITTI 6032 TRIO WITH INSERT (Integrated tile flange) 60" x 32" x 20"	•	\$4,920	\$490	\$950	\$925‡	Incl.	_	_	Incl.	\$285	\$430	_	\$650
164	CITTI 6032 TRIO WITHOUT INSERT (Integrated tile flange) 60" × 32" × 20"	•	\$4,665	\$490	\$950	\$925‡	Incl.	_	_	Incl.	\$285	\$430	_	\$650
194	MERIDIAN 6032* 60" × 32" × 21"	•	\$4,885	\$490†	\$950	\$925	Incl.	_	_	_	Incl.	\$430	_	_
208	MONARCH 6032 Standard or Grand Luxury 60" x 32" x 20"	•	s \$5,805 GL \$9,440	_	\$950	\$925	Incl.	_	_	_	Incl.	\$430	_	\$650
224	ORIGAMI 6032# Original Series 60" x 32" x 21"	•	\$5,820	\$490†	\$950	\$925	Incl.	_	_	_	Incl.	\$430	_	\$650
	6036													
140	AMMA 6036 60" x 36" x 21"	•	\$7,455	\$490†	\$ 950°	\$925	Incl.	_	Incl.	_	Incl.	\$430	_	_
178	INUA 6036# 60" x 36" x 23"	•	\$7,930	\$490	\$950	\$925	Incl.	_	_	_	Incl.	\$430	_	\$650
196	MERIDIAN 50 60" x 36" x 20"	•	\$5,045	\$490†	\$950	\$925	Incl.	_	_	_	Incl.	\$430	_	_
210	MONARCH 6036 Standard or Grand Luxury 60" x 36" x 20"	•	s \$5,990 GL \$9,715	_	\$950	\$925	Incl.	_	_	_	Incl.	\$430	_	\$650
	6042													
198	MERIDIAN 6042 60" x 42" x 21"	•	\$5,440	\$490†	\$950	\$925	Incl.	_	_	_	Incl.	\$430	_	_
	6632													
154	BAIN DE VILLE 6632** 66" x 32" x 20"	•	\$5,085	\$490†	\$950	\$925‡	Incl.	_	_	Incl.	\$285	\$430	_	\$650
226	ORIGAMI 6632# Original Series 66" x 32" x 21"	•	\$6,180	\$490†	\$950	\$925	Incl.	_	_	_	Incl.	\$430	_	\$650
	6634													
204	PRO-MERIDIAN 55 66" x 34" x 20"	•	\$5,405	\$490†	\$950	\$925	Incl.	_	_		Incl.	\$430	_	_
	Note: Gevsair® technology is inclu	ded ir	all BainUltra	ThermoM	asseurs®									

* All contours are available at the same price.* Available with or without integrated tile flange.

- Note: Geysair® technology is included in all BainUltra ThermoMasseurs®.

 †
 When tiling flange is added, the AromaCloud® will automatically be installed on the opposite side of the flange.
 th All contours

 til
 Optional deck color Black, Crystal Rock, and Copper.
 # Slim deck available at same price.
 * Available will automatically be installed on the opposite side of the flange.

 till
 Integrated tile flange & skirt.
 ‡ The MiaPlus® Control is included when purchasing this option.

 till
 The BU-Touch Application is available with the purchase of a ThermoMasseur bath with Mia® or MiaPlus® Control.

٥ When purchasing an AromaFlow on Amma and Elegancia models, the Grab Bars can not be installed.

BY SIZE

						THERA	PIES (+)				CONTROLS (+)	OPTIC	DNS (+)
Page			Thermo- Masseur TMU	Aroma- Cloud®	Aroma- Flow	Illuzio Chroma- therapy	Heated Backrest	2 nd Heated Backrest	Heated Headrest	Mia®	MiaPlus®	BU- Touch App ^{‡‡}	Colors	Ultra- Velour matte finish
	6636													
142	AMMA 6636 66" x 36" x 21"	•	\$7,680	\$490†	\$950°	\$925	Incl.	_	Incl.	_	Incl.	\$430	_	_
166	ELEGANCIA 6636 ^{††} 66" x 36" x 21"	* *	\$6,330	\$490 [†]	\$950°	\$925	Incl.	\$1,125	_	_	Incl.	\$430	_	_
180	INUA 6636# 66" x 36" x 23"	•	\$7,975	\$490	\$950	\$925	Incl.	_	_	_	Incl.	\$430	_	\$650
184	ELLIPSE 6636 Flat or rolled deck 66" x 36" x 21"	* *	\$6,080	\$490	\$950	\$925	Incl.	\$1,125	_	_	Incl.	\$430	_	_
200	MERIDIAN 55 66" x 36" x 20"	* *	\$5,490	\$490 [†]	\$950	\$925	Incl.	\$1,125	_	_	Incl.	\$430	_	—
212	MONARCH 6636 Standard or Grand Luxury 66" x 36" x 20"	* *	s \$6,050 GL \$10,140	_	\$950	\$925	Incl.	\$1,125	_	_	Incl.	\$430	_	\$650
228	ORIGAMI 6636 [#] Original Series 66" x 36" x 22"	•	\$6,425	\$490†	\$950	\$925	Incl.	_	_	_	Incl.	\$430	_	\$650
	6638													
144	AMMA OVAL 6638 66" x 38" x 21"	•	\$7,680	\$490	\$950°	\$925	Incl.	_	Incl.	_	Incl.	\$430	_	_
176	ESTHESIA 6638 66" x 38" x 21"	* *	\$5,875	\$490	\$950	\$925	Incl.	\$1,125	_	_	Incl.	\$430	_	\$650
214	MONARCH 6638F Standard or Grand Luxury 66" x 38" x 20"	* *	s \$6,100 GL \$10,255	—	\$950	\$925	Incl.	\$1,125	_	_	Incl.	\$430	_	\$650
	6642													
168	ELEGANCIA 6642 ^{††} 66" x 42" x 21"	* *	\$6,455	\$490†	\$ 950°	\$925	Incl.	\$1,125	_	_	Incl.	\$430	_	_
	7236													
146	AMMA 7236 72" x 36" x 21"	* *	\$7,965	\$490 [†]	\$950°	\$925	Incl.	Incl.	Incl.	_	Incl.	\$430	_	_
170	ELEGANCIA 7236 ^{††} 72" x 36" x 21"	* *	\$6,500	\$490 [†]	\$950°	\$925	Incl.	\$1,125	_	_	Incl.	\$430	_	_
174	ESSENCIA OVAL 7236 72" x 36" x 25"	•	\$6,425	\$490	\$950	\$925	Incl.	_	Incl.	_	Incl.	\$430	_	\$850
202	MERIDIAN 60 72" x 36" x 21"	* *	\$5,600	\$490 [†]	\$950	\$925	Incl.	\$1,125	_	_	Incl.	\$430	_	_
206	PRO-MERIDIAN 60 72" x 36" x 20"	•	\$5,770	\$490 [†]	\$950	\$925	Incl.	—	_	_	Incl.	\$430	_	_
216	MONARCH 7236 Standard or Grand Luxury 72" x 36" x 21"	* *	S \$6,285 GL \$10,600	_	\$950	\$925	Incl.	\$1,125	_	_	Incl.	\$430	_	\$650
230	ORIGAMI 7236# Original Series 72" x 36" x 22"	* *	\$6,700	\$490†	\$950	\$925	Incl.	\$1,125	_	_	Incl.	\$430	_	\$650
	7238													
218	MONARCH 7238F Standard or Grand Luxury 72" x 38" x 21"	* *	s \$6,340 GL \$10,705	_	\$950	\$925	Incl.	\$1,125	_	_	Incl.	\$430	_	\$650

Note: Geysair® technology is included in all BainUltra ThermoMasseurs®.

n t When tiling flange is added, the AromaCloud® will automatically be installed on the opposite side of the flange.

** Integrated tile flange & skirt.
 ** The MiaPlus® Control is included when purchasing this option.
 ** The BU-Touch Application is available with the purchase of a ThermoMasseur bath with Mia® or MiaPlus® Control.
 * When purchasing an AromaFlow on Amma and Elegancia models, the Grab Bars can not be installed.

^{††} All contours are available at the same price.

BY SIZE

						THERAPIES (+)					CONTROLS (+	-)	OPTIC	ONS (+)
Page			Thermo- Masseur TMU	Aroma- Cloud®	Aroma- Flow	Illuzio Chroma- therapy	Heated Backrest	2 nd Heated Backrest	Heated Headrest	Mia®	MiaPlus®	BU- Touch App‡‡	Colors	Ultra- Velour matte finish
	7240													
186	ELLIPSE 7240 Flat or rolled deck 72" x 40" x 21"	* *	\$6,420	\$490	\$950	\$925	Incl.	\$1,125	_	_	Incl.	\$430	_	_
182	INUA 7240 # 72" × 40" × 23"	* *	\$8,500	\$490	\$950	\$925	Incl.	\$1,125	_	_	Incl.	\$430	_	\$650
220	MONARCH 7240 Standard or Grand Luxury 72" x 40" x 21"	* *	s \$6,470 GL \$10,955	_	\$950	\$925	Incl.	\$1,125	_	_	Incl.	\$430	_	\$650
	7242													
148	AMMA 7242 72" x 42" x 22"	* *	\$8,105	\$490 [†]	\$950°	\$925	Incl.	Incl.	Incl.	_	Incl.	\$430	_	_
150	AMMA OVAL 7242 Raised or flat deck 72" x 42" x 22"	* *	\$7,965	\$490	\$950°	\$925	Incl.	Incl.	Incl.	_	Incl.	\$430	_	_
172	ELEGANCIA 7242 ^{††} 72" x 42" x 21"	* *	\$6,585	\$490†	\$950°	\$925	Incl.	\$1,125	_	_	Incl.	\$430	_	_
232	ORIGAMI 7242# Original Series 72" x 42" x 22"	* *	\$7,105	\$490†	\$950	\$925	Incl.	\$1,125	_	_	Incl.	\$430	_	\$650

* All contours are available at the same price.* Available with or without integrated tile flange.

 Note: Geysair® technology is included in all BainUltra ThermoMasseurs®.

 †
 When tiling flange is added, the AromaCloud® will automatically be installed on the opposite side of the flange.
 th All contours

 til
 Optional deck color Black, Crystal Rock, and Copper.
 # Slim deck available at same price.
 th All contours

 **
 Integrated tile flange & skirt.
 the MiaPlus® Control is included when purchasing this option.
 the BU-Touch Application is available with the purchase of a ThermoMasseur bath with Mia® or MiaPlus® Control.

When purchasing an AromaFlow on Amma and Elegancia models, the Grab Bars can not be installed.

BY SIZE

						THERAPIES (+)			CONTROL (+)	OPTIC	DNS (+)
Page			TUB	Aroma- Cloud®	AromaFlow	llluzio Chroma- therapy	Warm TouchShell WTS	2 nd WTS	DOT control	Colors	UltraVelour matte finish
	4639 FREESTANDING			-							
68	BEONE 4639 (FS) 46" x 39" x 30"	•	\$7,280	_	_	\$925	\$1,125	_	Incl.	\$475	\$850
	5736 FREESTANDING										
70	CHARISM 5736 (FS) 57" x 36" x 23"	•	\$7,050	_	\$950	\$925	\$1,125	_	Incl.	\$250†††	\$850
	5828 FREESTANDING										
124	VIBE 5828 (FS) 58" x 28" x 21"	•	\$6,430	_	\$950	\$925	\$1,125	_	Incl.	\$475	\$850
126	VIBE BACK TO WALL 5828 (FS) 58" x 28" x 21"	•	\$6,705	_	\$950	\$925	\$1,125	_	Incl.	\$475	\$850
	5830 FREESTANDING										
128	VIBE OVAL 5830 (FS) 58" x 30" x 21"	•	\$6,430	_	\$950	\$925	\$1,125	_	Incl.	\$475	\$850
	5936 FREESTANDING										
84	EVANESCENCE 5936 (FS) 59" x 36" x 28"	•	\$6,735	_	\$950	\$925	\$1,125	_	Incl.	\$475	\$850
	6033 FREESTANDING										
130	VIBE DESIGN 6033 (FS) 60" x 33" x 21"	•	\$6,430	_	\$950	\$925	\$1,125	_	Incl.	\$475	\$850
	6233 FREESTANDING										
42	CELESTIA 6233 (FS) 62" x 33" x 24"	•	\$8,000	_	_	_	_	_	_	_	_
	6331 FREESTANDING										
100	NOKORI 6331 (FS) 63" x 31" x 24"	•	\$7,840	_	\$950	\$925	\$1,125	_	Incl.	_	\$850
	6429 FREESTANDING										
102	NOKORI 6429 (FS) 64" x 29" x 23"	•	\$7,445	_	\$950	\$925	\$1,125	_	Incl.	_	\$850
	6434 FREESTANDING										
72	CHARISM 6434 (FS) 64" x 34" x 24"	* *	\$8,525	_	\$950	\$925	\$1,125	\$370	Incl.	\$250†††	\$850
46	OPUS 6434 (FS) 64" x 34" x 25" NEW TMU	* *	\$8,900	_	_	_	_	_	_	_	_
	6436 FREESTANDING										
74	CHARISM OVAL 6436 (FS) 64" x 36" x 24"	* *	\$8,525	_	\$950	\$925	\$1,125	\$370	Incl.	\$250†††	\$850
82	ESTHESIA 6436 (FS) 64" x 36" x 25"	* *	\$6,900	\$490	\$950	\$925	\$1,125	\$370	Incl.	\$695	\$1,025
L	6632 FREESTANDING										
92	LIBRA 6632 (FS) 66" x 32" x 23"	* *	\$6,500	_	\$950	\$925	\$1,125	\$370	Incl.	\$475	\$850
	6634 FREESTANDING										
86	EVANESCENCE 6634 (FS) 66" × 34" × 28"	* *	\$7,800	_	\$950	\$925	\$1,125	\$370	Incl.	\$475	\$850
94	LIBRA AURORA 6634 (FS) 66" x 34" x 24" new	* *	\$6,980	_	\$950	\$925	\$1,125	\$360	Incl.	\$475	\$850
				1					(

 Note: Geysair® technology is included in all BainUltra ThermoMasseurs®.

 †
 When tiling flange is added, the AromaCloud® will automatically be installed on the opposite side of the flange.

 †
 Optional deck color Black, Crystal Rock, and Copper.
 # Slim deck available at same price.
 ** Available with or without integrated tile flange & skirt.

 *
 Integrated tile flange & skirt.
 ‡ The MiaPlus® Control is included when purchasing this option.

 \$
 When purchasing an AromaFlow on Amma and Elegancia models, the Grab Bars can not be installed.

Made with FineStone®

BY SIZE

						THERAPIES (+)			CONTROL (+)	OPTI	ONS (+)
Page			TUB	Aroma- Cloud®	AromaFlow	Illuzio Chroma- therapy	Warm TouchShell WTS	2 nd WTS	DOT control	Colors	UltraVelour matte finish
	6635 FREESTANDING										
44	CELESTIA 6635 (FS) 66" x 35" x 25"	* *	\$8,600	—	_	_	_	_	-	_	_
96	LIBRA OVAL 6635 (FS) 66" x 35" x 27"	* *	\$7,340	_	\$950	\$925	\$1,125	\$370	Incl.	\$475	\$1,025
L	6636 FREESTANDING										
56	CELLA 6636 (FS) 66" x 36" x 27"	* *	\$7,260	\$490	_	\$925	\$1,125	\$370	Incl.	_	_
60	NAOS 6636 (FS) 66" x 36" x 25"	* *	\$8,195	\$490	_	\$925	\$1,125	\$370	Incl.	_	_
64	SANOS 6636 (FS) 66" x 36" x 24"	* *	\$7,230	\$490	_	\$925	\$1,125	\$370	Incl.	_	_
88	EVANESCENCE OVAL 6636 (FS) 66" × 36" × 28"	* *	\$7,800	—	\$950	\$925	\$1,125	\$370	Incl.	\$475	\$850
	6638 FREESTANDING										
120	SCALA 6638 (FS) 66" x 38" x 25"	* *	\$8,750	—	\$950	\$925	\$1,125	\$370	Incl.	_	\$850
	6737 FREESTANDING										
104	NOKORI OVAL 6737 (FS) 67" x 37" x 24"	* *	\$7,445	_	\$950	\$925	\$1,125	\$370	Incl.	\$475	\$850
	6838 FREESTANDING										
76	ESSENCIA 6838 (FS) 68" × 38" × 26"	•	\$7,985	\$490	\$950	\$925	\$1,125	_	Incl.	\$475	\$850
	6839 FREESTANDING										
110	OPALIA 6839 CENTERED ELLIPSE (FS) 68" x 39" x 25"	* *	\$6,220	\$490	\$950	\$925	\$1,125	\$370	Incl.	\$475	\$850
112	OPALIA 6839 OFF-CENTERED ELLIPSE - LEFT (FS) 68" x 39" x 25"	* *	\$6,220	\$490	\$950	\$925	\$1,125	\$370	Incl.	\$475	\$850
114	OPALIA 6839 OFF-CENTERED ELLIPSE - RIGHT (FS) 68" x 39" x 25"	* *	\$6,220	\$490	\$950	\$925	\$1,125	\$370	Incl.	\$475	\$850
116	OPALIA 6839 OBLIQUE ELLIPSE - LEFT (FS) 68" x 39" x 25"	* *	\$6,220	\$490	\$950	\$925	\$1,125	\$370	Incl.	\$475	\$850
118	OPALIA 6839 OBLIQUE ELLIPSE - RIGHT (FS) 68" x 39" x 25"	* *	\$6,220	\$490	\$950	\$925	\$1,125	\$370	Incl.	\$475	\$850
L	6935 FREESTANDING										
106	NOKORI 6935 (FS) 69" x 35" x 24"	* *	\$8,255	_	\$950	\$925	\$1,125	\$370	Incl.	_	\$850
L	7038 FREESTANDING										
98	LIBRA STELLA 7038 (FS) 70" x 38" x 25" NEW	* *	\$7,440	_	\$950	\$925	\$1,125	\$370	Incl.	_	\$1,025
L	7131 FREESTANDING										
108	NOKORI 7131 (FS) 71" x 31" x 24"	* *	\$8,015	_	\$950	\$925	\$1,125	\$370	Incl.	_	\$850

 Note: Geysair® technology is included in all BainUltra ThermoMasseurs®.

 †
 When tiling flange is added, the AromaCloud® will automatically be installed on the opposite side of the flange.

 †
 Optional deck color Black, Crystal Rock, and Copper.
 # Slim deck available at same price.

 **
 Integrated tile flange & skirt.
 # The MiaPlus® Control is included when price.
 †† All contours are available at the same price. # Slim deck available at same price. * Available w ‡ The MiaPlus® Control is included when purchasing this option. * Available with or without integrated tile flange.

When purchasing an AromaFlow on Amma and Elegancia models, the Grab Bars can not be installed.

Made with FineStone®

& BainUltra 32

BY SIZE

BY SIZE - TUB

						THERAPIES (+)			CONTROL (+)	OPTI	ONS (+)
Page			TUB	Aroma- Cloud®	AromaFlow	llluzio Chroma- therapy	Warm TouchShell WTS	2 nd WTS	DOT control	Colors	UltraVelour matte finish
	7236 FREESTANDING										
78	ESSENCIA DESIGN (FS) 72" × 36" × 24"	•	\$7,660	—	\$950	\$925	\$1,125	_	Incl.	\$475	\$850
80	ESSENCIA OVAL 7236 (FS) 72" x 36" x 27"	•	\$7,960	\$490	\$950	\$925	\$1,125	—	Incl.	—	_
	7240 FREESTANDING										
58	CELLA 7240 (FS) 72" × 40" × 27"	* *	\$8,485	\$490	_	\$925	\$1,125	\$370	Incl.	—	_
62	NAOS 7240 (FS) 72" × 40" × 25"	* *	\$9,040	\$490	_	\$925	\$1,125	\$370	Incl.	—	_
66	SANOS 7240 (FS) 72" × 40" × 24"	* *	\$7,925	\$490	_	\$925	\$1,125	\$370	Incl.	—	_
	7242 FREESTANDING										
52	AMMA OVAL 7242 (FS) Narrow base, raised or flat deck 72" x 42" x 24"	* *	\$8,780	\$490	\$950°	\$925	\$1,125	\$370	Incl.	_	_
54	AMMA OVAL 7242 (FS) Raised or flat deck 72" x 42" x 28"	* *	\$9,725	\$490	\$950°	\$925	\$1,125	\$370	Incl.		_
122	SCALA 7242 (FS) 72" × 42" × 25"	* *	\$9,050	_	\$950	\$925	\$1,125	\$370	Incl.	_	\$850
	7440 FREESTANDING										
90	EVANESCENCE OVAL 7440 (FS) 74" x 40" x 28"	* *	\$8,205	_	\$950	\$925	\$1,125	\$370	Incl.	\$475	\$850
	5454										
234	SENSATION 54" × 54" × 20"	* *	\$2,380	\$490	\$950	\$925	\$1,125	\$370	Incl.	—	_
	6030										
136	AMMA 6030 (Integrated tile flange) 60" × 30" × 21"	•	\$4,055	\$490†	\$950°	\$925	\$1,125	_	Incl.	_	_
152	BAIN DE VILLE 6030** 60" × 30" × 17"	•	\$1,930	\$490 [†]	\$950	\$925	\$1,125	_	Incl.	—	\$650
192	MERIDIAN 6030* 60" x 30" x 21"	•	\$1,875	\$490 [†]	\$950	\$925	\$1,125	—	Incl.	—	_
222	ORIGAMI 6030 (2" deck height only) Original Series 60" x 30" x 21"	•	\$3,025	\$490†	\$950	\$925	\$1,125	_	Incl.	_	\$650
236	VIBE 6030 (Integrated tile flange) 60" x 30" x 19"	•	\$2,435	_	\$950	\$925	\$1,125	_	Incl.	_	\$650
	6031										
188	MERIDIAN UNO** 60" x 31" x 21"	•	\$2,260	\$490†	\$950	\$925	\$1,125	_	Incl.	_	_
190	MERIDIAN DUO** 60" × 31" × 21"	•	\$2,260	\$490†	\$950	\$925	\$1,125	_	Incl.	_	_

 Note: Geysair® technology is included in all BainUltra ThermoMasseurs®.

 †
 When tiling flange is added, the AromaCloud® will automatically be installed on the opposite side of the flange.

 ††
 Optional deck color Black, Crystal Rock, and Copper.
 # Slim deck available at same price.

* Available with or without integrated tile flange.

‡ The MiaPlus® Control is included when purchasing this option. ** Integrated tile flange & skirt.

When purchasing an AromaFlow on Amma and Elegancia models, the Grab Bars can not be installed.

33

^{††} All contours are available at the same price.

BY SIZE

						THERAPIES (+)			CONTROL (+)	OPTI	ONS (+)
Page			TUB	Aroma- Cloud®	AromaFlow	llluzio Chroma- therapy	Warm TouchShell WTS	2 nd WTS	DOT control	Colors	UltraVelour matte finish
	6032										
138	AMMA 6032 60" x 32" x 21"	•	\$4,055	\$490 ⁺	\$950°	\$925	\$1,125	—	Incl.	—	_
156	CITTI 17** 60" x 32" x 17"	•	\$2,015	\$490 ⁺	\$950	\$925	\$1,125	—	Incl.	—	\$650
158	CITTI 6032 WITH INSERT** 60" × 32" × 20"	•	\$2,590	\$490	\$950	\$925	\$1,125	_	Incl.	_	\$650
160	CITTI 6032 WITHOUT INSERT** 60" x 32" x 20"	•	\$2,315	\$490	\$950	\$925	\$1,125	—	Incl.	—	\$650
162	CITTI 6032 TRIO WITH INSERT (Integrated tile flange) $60^{\circ} \times 32^{\circ} \times 20^{\circ}$	•	\$2,560	\$490	\$950	\$925	\$1,125	_	Incl.	_	\$650
164	CITTI 6032 TRIO WITHOUT INSERT (Integrated tile flange) 60" x 32" x 20"	•	\$2,315	\$490	\$950	\$925	\$1,125	_	Incl.	_	\$650
194	MERIDIAN 6032* 60" x 32" x 21"	•	\$1,900	\$490†	\$950	\$925	\$1,125	_	Incl.	—	_
208	MONARCH 6032 Standard or Grand Luxury 60" x 32" x 20"	•	s \$3,595 GL \$7,185	_	\$950	\$925	\$1,125	_	Incl.	—	\$650
224	ORIGAMI 6032# Original Series 60" x 32" x 21"	•	\$3,090	\$490†	\$950	\$925	\$1,125	_	Incl.	_	\$650
	6036										
140	AMMA 6036 60" x 36" x 21"	•	\$4,685	\$490 [†]	\$950°	\$925	\$1,125	_	Incl.	_	_
178	INUA 6036# 60" x 36" x 23"	•	\$4,930	\$490	\$950	\$925	\$1,125	_	Incl.	_	\$650
196	MERIDIAN 50 60" × 36" × 20"	•	\$2,190	\$490 [†]	\$950	\$925	\$1,125	_	Incl.	—	_
210	MONARCH 6036 Standard or Grand Luxury 60" x 36" x 20"	•	s \$3,740 GL \$7,470	_	\$950	\$925	\$1,125	_	Incl.	_	\$650
	6042										
198	MERIDIAN 6042 60" × 42" × 21"	•	\$2,680	\$490 [†]	\$950	\$925	\$1,125	_	Incl.	—	_
	6632										
154	BAIN DE VILLE 6632** 66" × 32" × 20"	•	\$2,760	\$490 [†]	\$950	\$925	\$1,125	_	Incl.	_	\$650
226	ORIGAMI 6632# Original Series 66" x 32" x 21"	•	\$3,340	\$490 [†]	\$950	\$925	\$1,125	_	Incl.	_	\$650
	6634										
204	PRO-MERIDIAN 55 66" x 34" x 20"	•	\$2,780	\$490 [†]	\$950	\$925	\$1,125	_	Incl.	_	_

 Note: Geysair® technology is included in all BainUltra ThermoMasseurs®.

 †
 When tiling flange is added, the AromaCloud® will automatically be installed on the opposite side of the flange.

 †
 Optional deck color Black, Crystal Rock, and Copper.
 # Slim deck available at same price.

 **
 Integrated tile flange & skirt.
 ‡ The MiaPlus® Control is included when price.

†† All contours are available at the same price.* Available with or without integrated tile flange. ‡ The MiaPlus® Control is included when purchasing this option.

When purchasing an AromaFlow on Amma and Elegancia models, the Grab Bars can not be installed.

BY SIZE - TUB

BY SIZE

						THERAPIES (+)			CONTROL (+)	OPTIC	DNS (+)
Page			тив	Aroma- Cloud®	AromaFlow	Illuzio Chroma- therapy	Warm TouchShell WTS	2 nd WTS	DOT control	Colors	UltraVelour matte finish
	6636										
142	AMMA 6636 66" x 36" x 21"	•	\$4,790	\$490†	\$950°	\$925	\$1,125	_	Incl.	_	-
166	ELEGANCIA 6636 ^{††} 66" x 36" x 21"	* *	\$3,135	\$490†	\$950°	\$925	\$1,125	\$370	Incl.	_	_
180	INUA 6636 [#] 66" x 36" x 23"	Ť	\$4,955	\$490	\$950	\$925	\$1,125	_	Incl.	_	\$650
184	ELLIPSE 6636 Flat or rolled deck 66" x 36" x 21"	* *	\$2,690	\$490	\$950	\$925	\$1,125	\$370	Incl.	_	_
200	MERIDIAN 55 66" x 36" x 20"	* *	\$2,775	\$490†	\$950	\$925	\$1,125	\$370	Incl.	_	_
212	MONARCH 6636 Standard or Grand Luxury 66" x 36" x 20"	* *	s \$3,840 GL \$7,960	_	\$950	\$925	\$1,125	\$370	Incl.	_	\$650
228	ORIGAMI 6636# Original Series 66" x 36" x 22"	•	\$3,370	\$490†	\$950	\$925	\$1,125	_	Incl.	_	\$650
	6638										
144	AMMA OVAL 6638 66" x 38" x 21"	•	\$4,930	\$490	\$950°	\$925	\$1,125	_	Incl.	_	_
176	ESTHESIA 6638 66" × 38" × 21"	* *	\$2,975	\$490	\$950	\$925	\$1,125	\$370	Incl.	_	\$650
214	MONARCH 6638F Standard or Grand Luxury 66" x 38" x 20"	* *	s \$3,940 GL \$7,890	_	\$950	\$925	\$1,125	\$370	Incl.	_	\$650
	6642										
168	ELEGANCIA 6642 ^{††} 66" x 42" x 21"	* *	\$3,205	\$490†	\$950°	\$925	\$1,125	\$370	Incl.	_	_
	7236										
146	AMMA 7236 72" x 36" x 21"	* *	\$4,930	\$490†	\$950°	\$925	\$1,125	\$370	Incl.	_	_
170	ELEGANCIA 7236 ^{††} 72" x 36" x 21"	* *	\$3,270	\$490 [†]	\$950°	\$925	\$1,125	\$370	Incl.	_	-
174	ESSENCIA OVAL 7236 72" x 36" x 25"	•	\$4,525	\$490	\$950	\$925	\$1,125	_	Incl.	_	\$850
202	MERIDIAN 60 72" x 36" x 21"	* *	\$2,990	\$490†	\$950	\$925	\$1,125	\$370	Incl.	_	-
206	PRO-MERIDIAN 60 72" × 36" × 20"	* *	\$3,000	\$490†	\$950	\$925	\$1,125	_	Incl.	_	_
216	MONARCH 7236 Standard or Grand Luxury 72" x 36" x 21"	•	s \$4,100 GL \$8,385	_	\$950	\$925	\$1,125	\$370	Incl.	_	\$650
230	ORIGAMI 7236# Original Series 72" x 36" x 22"	* *	\$3,635	\$490†	\$950	\$925	\$1,125	\$370	Incl.	_	\$650
	7238										
218	MONARCH 7238F Standard or Grand Luxury 72" x 38" x 21"	* *	s \$4,165 GL \$8,480	_	\$950	\$925	\$1,125	\$370	Incl.	_	\$650
- I											

 Note: Geysair® technology is included in all BainUltra ThermoMasseurs®.

 †
 When tiling flange is added, the AromaCloud® will automatically be installed on the opposite side of the flange.

 †
 Optional deck color Black, Crystal Rock, and Copper.
 # Slim deck available at same price.
 ** Available with or without integrated tile flange & skirt.

 **
 Integrated tile flange & skirt.
 ‡ The MiaPlus® Control is included when purchasing this option.

 \$
 When purchasing an AromaFlow on Amma and Elegancia models, the Grab Bars can not be installed.

BY SIZE

					THERAPIES (+)			CONTROL (+)	OPTIC	DNS (+)
		TUB	Aroma- Cloud®	AromaFlow	llluzio Chroma- therapy	Warm TouchShell WTS	2 nd WTS	DOT control	Colors	UltraVelour matte finish
7240										
ELLIPSE 7240 Flat or rolled deck 72" x 40" x 21"	* *	\$2,970	\$490	\$950	\$925	\$1,125	\$370	Incl.	_	_
INUA 7240# 72" × 40" × 23"	* *	\$5,470	\$490	\$950	\$925	\$1,125	\$370	Incl.	_	\$650
MONARCH 7240 Standard or Grand Luxury 72" x 40" x 21"	••	s \$4,230 GL \$8,745	_	\$950	\$925	\$1,125	\$370	Incl.	_	\$650
7242										
AMMA 7242 72" x 42" x 22"	* *	\$5,060	\$490†	\$950°	\$925	\$1,125	\$370	Incl.	_	-
AMMA OVAL 7242 Raised or flat deck 72" x 42" x 22"	* *	\$5,060	\$490	\$950°	\$925	\$1,125	\$370	Incl.	_	_
ELEGANCIA 7242 ^{††} 72" x 42" x 21"	* *	\$3,420	\$490 [†]	\$950°	\$925	\$1,125	\$370	Incl.	_	-
ORIGAMI 7242# Original Series 72" x 42" x 22"	* *	\$3,890	\$490†	\$950	\$925	\$1,125	\$370	Incl.	_	\$650
	ELLIPSE 7240 Flat or rolled deck 72" x 40" x 21" INUA 7240# 72" x 40" x 23" MONARCH 7240 Standard or Grand Luxury 72* x 40" x 21" 7242 AMMA 7242 72" x 42" x 22" AMMA OVAL 7242 Raised or flat deck 72" x 42" x 22" ELEGANCIA 7242 ^{††} 72" x 42" x 21"	ELLIPSE 7240 Flat or rolled deck 72" x 40" x 21" INUA 7240# 72" x 40" x 23" MONARCH 7240 Standard or Grand Luxury 72" x 40" x 21" 7242 AMMA 7242 72" x 42" x 22" AMMA OVAL 7242 Raised or flat deck 72" x 42" x 22" ELEGANCIA 7242 ^{t†} 72" x 42" x 21" ORIGAMI 7242# Original Series	7240 ELLIPSE 7240 Flat or rolled deck 72" x 40" x 21" INUA 7240# 72" x 40" x 23" MONARCH 7240 standard or Grand Luxury 72" x 40" x 21" MONARCH 7240 standard or Grand Luxury 72" x 40" x 21" AMMA 7242 72" x 42" x 22" AMMA 7242 72" x 42" x 22" AMMA OVAL 7242 Raised or flat deck 72" x 42" x 22" ELEGANCIA 7242 ^{+†} 72" x 42" x 21" ORIGAMI 7242# original Series	IOB Cloud* 7240 ELLIPSE 7240 IV Flat or rolled deck IV 72" x 40" x 21" IV INUA 7240# IV 72" x 40" x 23" IV MONARCH 7240 IV Standard or Grand Luxury IV 72" x 40" x 21" IV Standard or Grand Luxury IV 72" x 40" x 21" IV Standard or Grand Luxury IV AMMA 7242 IV Stansed or flat deck IV Stansed or flat deck IV Stansed or flat deck IV Stansator Stanse IV	TOB Cloud® Aroma Plow 7240 <	TUB Aroma- Cloud* AromaFlow Illuzio Chroma- therapy F240 ELLIPSE 7240 Flat or rolled deck 72" × 40" × 21" \$\$2,970 \$490 \$950 \$925 INUA 7240# 72" × 40" × 23" \$\$ \$5,470 \$490 \$950 \$925 MONARCH 7240 Standard or Grand Luxury 72" × 40" × 21" \$\$ \$4,230 GL \$8,745 - \$950 \$925 MMA 7242 72" × 40" × 21" \$\$ \$4,230 GL \$8,745 - \$950 \$925 AMMA 7242 72" × 40" × 21" \$\$ \$\$ \$4,90t \$950° \$925 AMMA OVAL 7242 72" × 42" × 22" \$\$ \$5,060 \$490t \$950° \$925 AMMA OVAL 7242 Raised or flat deck 72" × 42" × 22" \$\$ \$5,060 \$490t \$950° \$925 ELEGANCIA 7242 ^{+t} 72" × 42" × 21" \$\$ \$3,420 \$490t \$950° \$925 Original Series \$\$ \$3,890 \$490t \$950 \$925	TUB Aroma- Cloud ⁹ AromaFlow Illuzio Chroma- therapy TWarm TouchShell WTS 7240 ELLIPSE 7240 Flat or rolled deck 72" × 40" × 21" IV \$2,970 \$490 \$950 \$925 \$1,125 INUA 7240 [#] 72" × 40" × 23" IV \$5,470 \$490 \$950 \$925 \$1,125 MONARCH 7240 52" × 40" × 23" IV \$5,470 \$490 \$950 \$925 \$1,125 MONARCH 7240 52" × 40" × 23" IV \$5,470 \$490 \$950 \$925 \$1,125 MONARCH 7240 52" × 40" × 21" IV \$5,560 \$490t \$950 \$925 \$1,125 AMMA 7242 72" × 42" × 22" IV \$5,060 \$490t \$950° \$925 \$1,125 AMMA OVAL 7242 Raised or flat deck 72" × 42" × 22" IV \$5,060 \$490t \$950° \$925 \$1,125 ELEGANCIA 7242 th 72" × 42" × 21" IV \$3,420 \$490t \$950° \$925 \$1,125 Original Series IV \$3,890 \$490t \$950° \$925 \$1,125	TUB Aromatic Cloud* AromaFlow Illuzio therapy Warm TouchShell WTS 2rd WTS 7240 ELLIPSE 7240 Flat or rolled deck 72" x 40" x 21" III \$2,970 \$490 \$950 \$925 \$1,125 \$370 INUA 72400# 72" x 40" x 23" III \$5,470 \$490 \$950 \$925 \$1,125 \$370 MONARCH 7240 72" x 40" x 23" III \$5,470 \$490 \$950 \$925 \$1,125 \$370 MONARCH 7240 72" x 40" x 21" III \$5,470 \$490 \$950 \$925 \$1,125 \$370 MONARCH 7240 72" x 40" x 21" III \$5,470 \$490 \$950 \$925 \$1,125 \$370 MAMA 7242 72" x 42" x 22" III III \$5,060 \$490† \$950° \$925 \$1,125 \$370 AMMA OVAL 7242 Raised or flat deck 72" x 42" x 22" IIII \$5,060 \$490† \$950° \$925 \$1,125 \$370 ELEGANCIA 7242 ^{H†} 72" x 42" x 22" IIII IIIIIIIIIIIIIIIIIIIIIIIIIIIIIIIIIIII	TUB Aroma- Cloud* AromaFlow Illuzio Chroma- therapy Warm Tub WTS 2rd WTS DOT control 7240 ELLIPSE 7240 Flat or rolled deck *** \$2,970 \$490 \$950 \$925 \$1,125 \$370 Incl. NUA 7240# 72" x 40" x 23" *** \$5,470 \$490 \$950 \$925 \$1,125 \$370 Incl. NUA 7240# 72" x 40" x 23" *** \$5,470 \$490 \$950 \$925 \$1,125 \$370 Incl. MONARCH 7240 Standard or Grand Luxury 72" x 40" x 23" \$ \$5,470 \$490 \$950 \$925 \$1,125 \$370 Incl. AMMA 7242 72" x 42" x 22" \$ \$5,660 \$490t \$950° \$925 \$1,125 \$370 Incl. AMMA 0VAL 7242 72" x 42" x 22" \$ \$5,060 \$490t \$950° \$925 \$1,125 \$370 Incl. AMMA 0VAL 7242 72" x 42" x 22" \$ \$5,060 \$490t \$950° \$925 \$1,125 \$370 Incl. ELEGANCIA 7242 th 72" x 42" x 22" \$ \$3,420 \$490t	TUB AromaFlow Illuzio chroma- therapy Warm TouchShell WTS 2nd WTS Dot Control Colors 7240 ELLIPSE 7240 Flat or rolled deck 72" x 40" x 21" \$\$2,970 \$490 \$950 \$925 \$\$1,125 \$370 Incl. INUA 7240* 72" x 40" x 23" \$\$ \$\$5,470 \$490 \$950 \$925 \$\$1,125 \$370 Incl. MONARCH 7240 72" x 40" x 23" \$\$ \$\$5,470 \$490 \$950 \$925 \$\$1,125 \$370 Incl. MONARCH 7240 72" x 40" x 21" \$\$ \$\$4,230 6L \$8,745 \$950 \$925 \$\$1,125 \$370 Incl. MONARCH 7240 72" x 42" x 22" \$\$ \$\$4,900 \$950" \$925 \$\$1,125 \$370 Incl. AMMA 7242 72" x 42" x 22" \$\$ \$\$1,00 \$\$1,125 \$370 Incl. AMMA OVAL 7242 Raised or flat deck 72" x 42" x 22" \$\$3,420 \$4900 \$950" \$925 \$1,125 \$370 Incl.

 Note: Geysair® technology is included in all BainUltra ThermoMasseurs®.

 †
 When tiling flange is added, the AromaCloud® will automatically be installed on the opposite side of the flange.

 †
 Optional deck color Black, Crystal Rock, and Copper.
 # Slim deck available at same price.

 #
 The Nicol Control is included whom a state of the flange.
 * All contours are available at the same price.* Available with or without integrated tile flange.

** Integrated tile flange & skirt.

‡ The MiaPlus® Control is included when purchasing this option. When purchasing an AromaFlow on Amma and Elegancia models, the Grab Bars can not be installed.

THERAPEUTIC CARE UNIT

VEDANA®

Model	Dimensions	MiaPlus [®] Control	Price
Vedana (White 01, Biscuit 02) BVEDANA	21" x 80" x 9 ^{1/2} "	Incl.	\$11,200

COMPLEMENTARY PRODUCTS

AKAŜA®

Model	Price
Bath Pillow BPILLOW	\$240
Comfort Cushion (Grey 05, Black 06) BCUSHION-XX	\$540
Nordic Spirit Essential Oils (15 ml bottle) Essential oils blend for the AromaCloud [®] and AromaFlow essential oil diffusers, and the Vedana [®] .	\$25

ACCESSORIES

QUARTZ SKIRTS

Quartz skirts are available in the same colors as the Monarch deck. When ordering a Quartz skirt, it is essential to specify the model and color. Quartz skirts are optional.

Model	SKIRT 6018 60" x 18 7/8" BSM6018-XX	SKIRT 6618 66" x 18 5/8" BSM6618-XX	SKIRT 7220 72" x 20" BSM7220-XX
Grey Expo 21	\$1,195	\$1,315	\$1,500
Jet Black 23, Lagos Blue 24	\$1,315	\$1,380	\$1,620
Quasar Light 25	\$1,860	\$1,980	\$2,275
Piatra Grey 26, Bianco Drift 31, Woodlands 30	\$1,915	\$2,100	\$2,395
Statuario Maximus 29	\$2,700	\$2,940	\$3,350

SKIRTS (OPTION)

Model	Sold wi	th bath	Sold separately	
MultiFit (Adjustable, 2 pieces, skirt panel and toe kick) Fits most rectangular bath models with standard 1 $^{1/2^{n}}$ deck (White 01, Biscuit 02)	BSMUL-XX	\$600	BSSMUL60-XX BSSMUL66-XX BSSMUL72-XX	\$670
SJ-1 (1 piece) Fits most rectangular bath models (White 01, Biscuit 02)	BSJ1-XX	\$715	BSSJ160-XX BSSJ166-XX BSSJ172-XX	\$785
Sensation (White 01, Biscuit 02)	BSJ3SE-XX	\$1,310	BSSJ3SE-XX	\$1,385

WASTE & OVERFLOW

Finish	Integrated wast	e and overflow*	16" X 35"	D13 (Balneo®)	D14 (Elegancia®)
	BOVERIN-XX	BOVERINI-XX	BOVER16-XX	BOVERD13-XX	BOVERD14-XX
White 01, Biscuit 02	\$235	\$0	\$290	N/A	\$265
Chrome 07	\$235	\$0	\$260	\$490	\$250
Brushed Nickel 09, Polished Nickel 10	\$235	\$0	\$400	\$500	\$270
Oil-rubbed Bronze 11	N/A	\$0	\$400	\$500	N/A
Matte Black 19, Satin Brass 18	\$355	\$120	N/A	N/A	N/A
Unplated oo	N/A	N/A	N/A	\$500	N/A
If required by construction code:	Brass waste and ove Brass waste kit BDRCB Cable driven brass w		BOVERBR		\$240 \$60 \$240

* Factory installed only and available as an option on collections Inua, Amma, Origami, and the Essencia 6838 model.

ACCESSORIES (Cont'd)

ULTRAVELOUR FINISH (OPTION)

Description	Price
UltraVelour Finish Drop-in and Alcove baths BVEL1	\$650
UltraVelour Finish Freestanding baths* BVEL2	\$850
UltraVelour Finish Freestanding Baths: Esthesia 6436, Libra Oval 6635 and Libra Stella 7038 BVEL3	\$1,025
* And Escencia Oval 7236 (Dron-in)	

* And Essencia Oval 7236 (Drop-in)

OTHER ACCESSORIES

Model	Price
Island Tub Drain [™] BISLDD	\$260
Air Intake* BAIRINT	\$120
Air Intake and Island Tub Drain [™] BAIRISLD	\$350
Cast Iron Island Tub Drain™ віз∟орсі	\$310
Air Intake installation	\$285 net
* For Nekeri restangular bath medals only	

* For Nokori rectangular bath models only

GRAB BARS	OPTIONAL COLOR (upcharge applicable)		
			Clear Acrylic BGBG10-XX
Model	Single	Pair	Chrome 07 or Brushed Nickel 09 inserts
Amma 6036, 6636 & 6638	N/A	\$190	\$60
Amma 7236, 7242, Oval 7242 & Oval 7242 (FS)	N/A	\$355	\$60
Elegancia 7242, 7236, 6636 & 6642	N/A	\$355	\$60
Essencia Oval 7236	N/A	\$355	\$60
Essencia 6838 & Inua 6036, 6636 & 7240	N/A	\$355	\$60
Sensation	\$170	N/A	\$60

ARMRESTS & FEET	COLOR (upcharge applicable)			
Model	White 01 Chrome 07, Brushed Nickel 09, Polished Nickel 10		Satin Brass 18, Matte Black 19	
Scala armrests (2) BGBSG-XX	N/A	\$1,950	\$1,300	
Scala feet BFEETSC-XX	N/A	\$1,100	Incl.	
Universal Armrests* BGBGU-XX	\$750	N/A	N/A	

* Available for Bain de Ville, Balneo, Charism, Citti, Esthesia, Evanescence, Libra, Nokori, Opalia, Origami, & Vibe Collections except the Libra Oval 6635, and Origami 6030 bath models.

ACCESSORIES (Cont'd)

OTHER - BALNEO® COLLECTION ONLY For exposed air pipe. (For air supply)

Model	Price
Decorative pipe (1 1/2" x 6") BPIPE6-XX	\$55
Decorative pipe (1 1/2" x 24") BPIPE24-XX	\$200
Pipe concealer (3" x 5 1/4") for Cella only BPIPEC-XX	\$105
Elbow (45°) BELB45-XX	\$80
Elbow (90°) BELB90-XX	\$105

TILE FLANGE

Model	Price
Ordered with bath OR Sold separately for Nokori bath (not installed) BTILEN	\$79
Sold separately BTILEA	\$95
Factory-installed. Front BTILEF, Back BTILEB, Right BTILER, Left BTILEL, Special installation BTILEO	\$155

REPLACEMENT PARTS

Model	Price

DOT CONTROL

Dot only - For TUB [soaker] only (sold separately) BSDOT \$130
--

MIA® CONTROL & TURBINE

Mia [®] . Standard color: White 01, Biscuit 02 (sold separately) BSMIA-XX	\$165
MiaPlus [®] . Standard color: White 01, Biscuit 02 (sold separately) BSMIAP-XX	\$410
Turbine for Mia [®] and MiaPlus [®] (with Geysair) TUR4STD-JETS	\$665
Turbine for MiaPlus [®] – 1 heated backrest (without Geysair) TUR4STD	\$665
Turbine for 2 heated backrests (without Geysair) TUR4DDC	\$910

OTHER COMPONENTS

15' extension cord for MiaPlus® & Vedana® #15303015	\$90
15' replacement cord for MiaPlus® & Vedana® #15201520	\$75
15' Geysair® extension cord #22000131	\$45



FINESTONE® SOLID SURFACE THERAPEUTIC BATHS



REFINEMENT BEYOND COMPARE

CELESTIA 6233

62" x 33" x 24" (FREESTANDING)

Celestia™ is feminine, ethereal and strong. As a beautiful work of art in a museum, Celestia is the center piece of any bathroom, a jewel that captures attention and pleases the eye.



PRODUCT NO.	
MODEL	TUB
Freestanding	BCE5OF00F
TUB Soaker	\$8,000

FEATURES				
Installation type			Freestanding	
No. of bathers	•	Imp. gallo	ns	47
US gallons	57	Armrests		2
INTEGRATED WASTE 8	OVERFLO		<mark>(X</mark> p.10	
Matte White** 32, Chrome 07, Brushed Nickel 09, Polished Nickel 10		Installed & Included		
STANDARD COLOR p.	13			
White 01			Included	
FINISH				
Satin Finish				Included

OPTIONS (UPCHARGE APPLICABLE)			
INTEGRATED WASTE & OVERFLOW BOVERINI-XX p. 10			
Matte Black 19, Satin Brass 18	\$120		
ISLAND TUB DRAIN™* p.11			
Island Tub Drain [™] BISLDD	\$260		
Cast Iron Island Tub Drain™ BISLDDCI	\$310		
IF REQUIRED BY CONSTRUCTION CODE OR INSTALLED WITH ITD*			
Brass waste kit BDRCBF Matte White** 32, Chrome 07, Brushed Nickel 09, Polished Nickel 10, Matte Black 19, Satin Brass 18	\$60		
 Don't forget to indicate the finish for the Integrated waste & overflow and, if needed, for the Brass waste kit. * An Island Tub Drain[™] and the Brass waste kit are required when there is no access under the bath. ** On a FineStone bath, the white Integrated waste & overflow has a Matte Finish. 			

TO ORDER

Complete the ORDER FORM in the bainultra.com/interactive-price-list or on bainultra.com/extranet or send your PO to orderdesk@bainultra.com

Made with FineStone®

FineStone® is a high quality solid surface material composed of refined minerals and pure acrylic. Designed with care, this material is non porous, hygienic, and thermal insulant. Its satin finish is easy to clean and will maintain its properties through time.

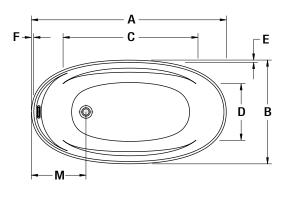




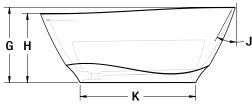


CELESTIA 6233 (FREESTANDING)

INSTALLATION



LETTER	DESCRIPTION	MEASURE
Α	Total length	62"
В	Total width	33"
с	Bathing well length	42 7/8"
D	Bathing well width	22 3/16"
E	Deck width	3/4"
F	Deck width	3/4"
G	Total maximal height	24"
н	Total minimal height	22"
I	Maximum water level	16 1/2"
J	Slope of backrest	28°
к	Base length	36 3/4"
L	Base width	20"
м	Outer edge to center of drain	17 5/16"





TECHNICAL SI	PECIFICATIONS			
Other	Faucet must be freestanding or wall-mounted.		Cutting template	# 90000084
Our products must be installed by certified professionals only and according to our Installation Instructions as well as federal, provincial/state and local building codes and regulations (www.bainultra.com/dealers/dealer-documentation-and-catalog).			Approx. shipping weight	300 lb
			WARRANTY	
			Bath*	20 years
		*	Some restrictions apply www.bainultra.	om/warranty

CELESTIA 6635

66" x 35" x 25" (FREESTANDING)

Celestia[™] is feminine, ethereal and strong. As a beautiful work of art in a museum, Celestia is the center piece of any bathroom, a jewel that captures attention and pleases the eye.



PRODUCT NO.				
MODEL			TUB	
Freestanding	5		BCEHOF00F	
TUB Soaker			\$8	8,600
FEATURES				
Installation type			Freestandir	
No. of bathers	* *	Imp. gallo	ns	61
US gallons	74	Armrests		2
INTEGRATED WASTE 8	VERFLO		<mark>(X</mark> p.10	
Matte White** 32, Chrom Polished Nickel 10	e <mark>07</mark> , Brusheo	d Nickel <mark>09</mark> ,	Installe	d & Included
STANDARD COLOR p.	13			
White 01			Included	
FINISH				
Satin Finish				Included

• OPTIONS (UPCHARGE APPLICABLE)	
INTEGRATED WASTE & OVERFLOW BOVERINI-XX p. 10	
Matte Black 19, Satin Brass 18	\$120
ISLAND TUB DRAIN™* p.11	
Island Tub Drain [™] BISLDD	\$260
Cast Iron Island Tub Drain [™] BISLDDCI	\$310
IF REQUIRED BY CONSTRUCTION CODE OR INSTALLED	WITH ITD*
Brass waste kit BDRCBF Matte White** 32, Chrome 07, Brushed Nickel 09, Polished Nickel 10, Matte Black 19, Satin Brass 18	\$60
 Don't forget to indicate the finish for the Integrated waste & and, if needed, for the Brass waste kit. An Island Tub Drain™ and the Brass waste kit are required when there is no access under the bath. ** On a FineStone bath, the white Integrated waste & overfloc has a Matte Finish. 	

TO ORDER


Complete the ORDER FORM in the bainultra.com/interactive-price-list or on bainultra.com/extranet or send your PO to orderdesk@bainultra.com

Made with FineStone®

FineStone® is a high quality solid surface material composed of refined minerals and pure acrylic. Designed with care, this material is non porous, hygienic, and thermal insulant. Its satin finish is easy to clean and will maintain its properties through time.

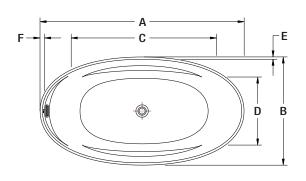




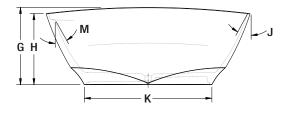


CELESTIA 6635 (FREESTANDING)

INSTALLATION



LETTER	DESCRIPTION	MEASURE
Α	Total length	66"
В	Total width	35"
с	Bathing well length	47"
D	Bathing well width	25 1/2"
E	Deck width	3/4"
F	Deck width	3/4"
G	Total maximal height	25"
н	Total minimal height	23"
I	Maximum water level	17 1/2"
J	Slope of backrest	28 1/2°
к	Base length	41 1/4"
L	Base width	22 1/2"
М	Slope of backrest (overflow side)	29 1/2°





TECHNICAL	SPECIFICATIONS			
Other	Faucet must be freestanding or wall-mounted.	Cutting	g template	# 90000085
	ust be installed by certified professionals only and according to our Installation Instructions as well as federal,	Approx. shipping weight	330 lb	
provincial/state	and local building codes and regulations (www.bainultra.com/dealers/dealer-documentation-and-catalog).	WARR	ANTY	
		Bath*		20 years
		* Some rest	trictions apply www.bainultr	a.com/warranty

OPUS 6434

64" x 34" x 25" (FREESTANDING)

A symphony of lines and curves inspired by the creative genius of the artist.

NEW



PRODUCT NO.

MODEL	тми	тив
Freestanding	BOS2RF00S	BOS2RF00F
THERMOMASSEUR (TM Hydro-thermo massage •		\$11,750
Jets		42
1 heated backrest		Included
MiaPlus [®] Control (not insta	alled)	Included
BU-Touch Control Applic	ation BUTOUCH	Included

TUB Soaker

\$8,900

FEATURES						
Installation type					Free	estanding
No. of bathers		♥ ♥	Imp. gallo	ns	тми 62	тив 68
US gallons	тми 74	тив 81	Armrests			2
INTEGRATED WA	STE & O	VERFLO		<mark>(X</mark> p. 10)	
Matte White** 32, Chrome 07, Brushed Nickel 09, Polished Nickel 10		Installed & Included		Included		
STANDARD COL	OR p.13					
White 01				Included		
FINISH						
Satin Finish						Included

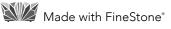
OPTIONS (UPCHARGE APPLICABLE)	
INTEGRATED WASTE & OVERFLOW BOVERINI-XX p. 10	
Matte Black 19, Satin Brass 18	\$120
ISLAND TUB DRAIN™* p.11	
Island Tub Drain [™] BISLDD	\$260
Cast Iron Island Tub Drain [™] BISLDDCI	\$310
IF REQUIRED BY CONSTRUCTION CODE OR INSTALLED	WITH ITD*
Brass waste kit BDRCBF Matte White** 32, Chrome 07, Brushed Nickel 09, Polished Nickel 10, Matte Black 19, Satin Brass 18	\$60

Don't forget to indicate the finish for the Integrated waste & overflow and, if needed, for the Brass waste kit.
 * An Island Tub Drain[™] and the Brass waste kit are required when there is no access under the bath.

** On a FineStone bath, the white Integrated waste & overflow has a Matte Finish.

TO ORDER

Complete the ORDER FORM in the bainultra.com/interactive-price-list or on bainultra.com/extranet or send your PO to orderdesk@bainultra.com



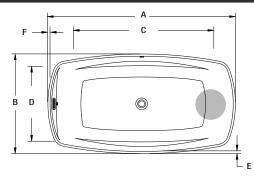
FineStone[®] is a high quality solid surface material composed of refined minerals and pure acrylic. Designed with care, this material is non porous, hygienic, and thermal insulant. Its satin finish is easy to clean and will maintain its properties through time.

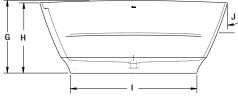




OPUS 6434 (FREESTANDING)

INSTALLATION







		MEAS	URE
LETTER	DESCRIPTION	тми	TUB
Α	Total length	64"	64"
в	Total width	34"	34"
c	Bathing well length	48 15/16"	47 15/16"
D	Bathing well width	22 1/16"	23 1/8"
E	Deck width	1 5/8"	3/4"
F	Deck width	3/4"	3/4"
G	Total maximal height	24 3/4"	24 3/4"
н	Total minimal height	24"	24"
I	Base length	45 5/16"	43 1/16"
J	Slope of backrest	19°	23°
к	Maximum water level	18"	18 1/4"
L	Base width	23"	20 1/16"

Indicates heated backrest (TMU)

TECHNICAL SP	ECIFICATIONS		TMU	TUB
Hot water supply required	The hot water supply should be 70% or more of the bath's total water capacity.	Cutting template	# 90000089	# 90000088
	Access to the pump must be at least 18" x 22". Standard connection is a 15A, 120 V, 60 Hz,	Approx. bathtub weight	380 lb	285 lb
Turbine	dedicated lines with a GFCI. Air vent necessary: 2" x 4" minimum.	Turbine power		550 W
Out and	- The turbine must be remotely installed .	Air Heater		600 W
Others	 Faucet must be freestanding or wall-mounted. Controls cannot be installed on the deck of the bath. 	WARRANTY		
Our products must	Dur products must be installed by certified professionals only and according to our Installation Instructions as well as federal,			5 years
provincial/state an	d local building codes and regulations (www.bainultra.com/dealers/dealer-documentation-and-catalog).	Bath & turbine*		20 years

* Some restrictions apply | www.bainultra.com/warranty



FREESTANDING THERAPEUTIC BATHS



A SOPHISTICATED LINE OF PRODUCTS











AMMA OVAL 7242 NARROW BASE 72" x 42" x 27" (FREESTANDING)

Amma takes its origin in the word "massage" as represented by two Chinese characters, AN and MO, meaning "calm through touch."



PRODUCT NO.

MODEL	TA			10
MODEL	TN		TL	
Flat deck		FSOT-XX		FSON-XX
Raised deck	BAMVO	FR0T-XX	BAMVO	FRON-XX
THERMOMASSEUR (TH Hydro-thermo massag		stem	\$1 ′	1,255
Jets				58
2 heated backrests & hea	adrests*			Included
MiaPlus [®] Control				Included
BU-Touch Control Applic	ation BUTOU	сн		\$430
Geysair®				Included
AromaCloud®** BAROMA	۱C			\$490
AromaFlow***** BAROM	AF NEW			\$950
Illuzio Chromatherapy Bo	CHRO6			\$925
TUB Soaker			\$8	8,780
AromaCloud [®] ** BAROMA	C			\$490
AromaFlow***** BAROM	AF NEW		\$950	
Illuzio Chromatherapy Bo	CHRO6		\$925	
WarmTouchShell® BWTS				\$1,125
DOT control			Included	with therapy
2 nd WarmTouchShell [®] BW	/TS2			\$370
FEATURES				
Installation type			F	reestanding
No. of bathers	* *	Inverted V		2
US gallons	65	Armrests		4
Imp. gallons	54	Grab bars	(color match)	2
Raised seats	2			
WASTE & OVERFLOW	16" x 35" BC	OVER16I-XX p.	10	
White 01, Biscuit 02, Chror Polished Nickel 10, Oil-rub			Installe	d & Included
STANDARD COLOR p.	13			
White 01 Biscuit 02				Included
STANDARD BASE COL	OR BAMBASE	-XX		

With flat deck

OPTIONS (UPCHARGE APPLICABLE)	
CLEAR ACRYLIC GRAB BARS BGBG10-XX p.12	
With Chrome 07 or Brushed Nickel 09 inserts	\$60
INTEGRATED WASTE & OVERFLOW (installed) BOVERIN-XX	p.10
White 01, Biscuit 02, Chrome 07, Brushed Nickel 09, Polished Nickel 10	\$235
Matte Black 19, Satin Brass 18	\$355
ISLAND TUB DRAIN [™] *** p.11	
Island Tub Drain™ BISLDD	\$260
Cast Iron Island Tub Drain™ BISLDDCI	\$310
IF REQUIRED BY CONSTRUCTION CODE	
Brass waste & overflow kit**** BDRCOB	\$240
Brass waste kit**** BDRCB	\$60
16" x 35" Cable driven brass waste & overflow kit BOVERBR	\$240

Don't forget to indicate raised or flat deck. Specify the finish for the waste & overflow. The turbine must be remotely installed. * Independently controlled.

- ** The AromaCloud® is built into the deck (factory installed). *** An Island Tub Drain™ is required when there is **no access under the bath**. ITD is available only with the 16" x 35" Cable driven brass waste & overflow kit.

**** When ordered with integrated waste & overflow.

***** When ordering an AromaFlow, an Integrated waste & overflow is mandatory (Upcharge). Specify the finish of the waste. With the AromaFlow, the included Grab Bars can not be installed.

TO ORDER

Included

Complete the ORDER FORM in the bainultra.com/interactive-price-list or on bainultra.com/extranet or send your PO to orderdesk@bainultra.com

FOR THE INSTALLER



Same as bath color XX

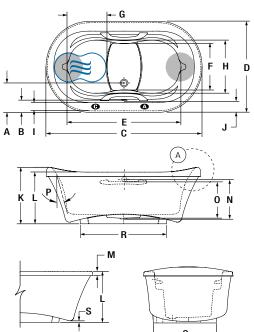




AMMA OVAL 7242 NARROW BASE (FREESTANDING)

INSTALLATION

Available with raised or flat deck.



Detail A - Flat deck



Raised deck



Flat deck

LETTER	DESCRIPTION	MEASURE
А	Outside edge to center drain	13 1/2
В	Outside edge to overflow	5 3/8
с	Total length	72'
D	Total width	42'
E	Bathing well length	52 1/4
F	Bathing well width at center zone	21 3/8
G	Raised seat length	18 5/8
н	Raised seat width	24
I	Flat surface width	3 7/8
J	Deck width	5 1/4
к	Height from bottom of bath to top deck	26 3/8
L	Height from bottom of bath to top deck	24 1/8
м	Height from bottom of lip to top deck	2
N	Height from bottom of drain to center of overflow	18 1/8
0	Maximum water level (Waste & overflow 16" x 35") Maximum water level (Integrated waste & overflow) Maximum water level with AromaFlow	16 3/8 17 3/8 16 3/4
P	Slope of backrests	18
Q	Base Width	28 1/2
R	Base Length	40 1/8
s	Height from bottom of bath to floor	3/4

Control position when

factory-installed (Mia® or DOT)

Indicates WarmTouchShell® position (TUB)

90000059

290 lb

550 W

600 W

5 years

20 years

TECHNICAL SPECIFICATIONS Hot water supply required **Cutting template** The hot water supply should be 70% or more of the bath's total water capacity. Approx. shipping weight Access to the pump must be at least 18" x 22". Standard connection is two (2) dedicated breakers: One is 20A, 120 V, 60 Hz, and the other 15A, 120 V, 60 Hz, dedicated lines with a GFCI. Air vent necessary: 2" x 4" minimum. Turbine **Turbine power** Air heater - The Geysair® is located on the same side as the heated backrest. It must NOT be relocated. WARRANTY It must be **connected to the hot water supply** and be accessible (provide access). - There is a height difference for the flat deck (see drawing Detail A). - Faucets may be installed on deck of bath on the drain & overflow side. Others Controls-LED-Geysair* Overflow preinstalled for easier in-home fitting. The turbine must be **remotely installed**. Bath & turbine* - The water level will vary when an AromaFlow is installed. * Some restrictions apply | www.bainultra.com/warranty

Our products must be installed by certified professionals only and according to our Owner's Manual as well as federal, provincial/state and local building codes and regulations (www.bainultra.com/dealers/dealer-documentation-and-catalog).

AMMA OVAL 7242

72" x 42" x 28" (FREESTANDING)

Amma takes its origin in the word "massage" as represented by two Chinese characters, AN and MO, meaning "calm through touch."

PRODUCT NO.

MODEL	τN	1U	τι	IB
Flat deck	BAMVO	N0T-XX	BAMVOR	NON-XX
Raised deck	BAMVO	FP0T-XX	BAMVO	PON-XX
THERMOMASSEUR (TM Hydro-thermo massag		stem	\$12	2,645
Jets				58
2 heated backrests & hea	adrests*			Included
MiaPlus [®] Control				Included
BU-Touch Control Applic	ation BUTOU	сн		\$430
Geysair®				Included
AromaCloud®** BAROMA	C			\$490
AromaFlow***** BAROM	AF NEW			\$950
Illuzio Chromatherapy BC	CHRO6		\$925	
TUB Soaker			\$9	9,725
AromaCloud®** BAROMAC				\$490
AromaFlow***** BAROMAF NEW				\$950
Illuzio Chromatherapy BCHRO6				\$925
WarmTouchShell [®] BWTS				\$1,125
DOT control			Included	with therapy
2 nd WarmTouchShell® BWTS2				\$370
FEATURES				
Installation type			F	reestanding
No. of bathers	₹ ₹	Inverted V		2
US gallons	65	Armrests		4
Imp. gallons	54	Grab bars	(color match)	2
Raised seats	2			
WASTE & OVERFLOW 16" x 35" BOVER16I-XX p.10				

White 01, Biscuit 02, Chrome 07, Brushed Nickel 09,

 White 01, Biscuit 02, Chrome 07, Brushed Nickel 09,
 Installed & Included

 Polished Nickel 10, Oil-rubbed Bronze 11
 Installed & Included

 White 01
 Biscuit 02
 Included

 Same as bath color XX
 Included

With flat deck

OPTIONS (UPCHARGE APPLICABLE)		
CLEAR ACRYLIC GRAB BARS BGBG10-XX p.12		
With Chrome 07 or Brushed Nickel 09 inserts	\$60	
INTEGRATED WASTE & OVERFLOW (installed) BOVERIN-XX	p.10	
White 01, Biscuit 02, Chrome 07, Brushed Nickel 09, Polished Nickel 10	\$235	
Matte Black 19, Satin Brass 18	\$355	
ISLAND TUB DRAIN™*** p.11		
Island Tub Drain [™] BISLDD	\$260	
Cast Iron Island Tub Drain™ BISLDDCI	\$310	
IF REQUIRED BY CONSTRUCTION CODE		
Brass waste & overflow kit**** BDRCOB	\$240	
Brass waste kit**** BDRCB	\$60	
16" x 35" Cable driven brass waste & overflow kit BOVERBR	\$240	

Don't forget to indicate raised or flat deck. Specify the finish for the waste & overflow.

* Independently controlled.

** The AromaCloud[®] is built into the deck (factory installed). *** An Island Tub Drain[™] is required when there is **no access under the bath**.

**** When ordered with integrated waste & overflow. ***** When ordering an AromaFlow, an Integrated waste & overflow is mandatory (Upcharge). Specify the finish of the waste. With the AromaFlow, the included Grab Bars can not be installed.

TO ORDER

Complete the ORDER FORM in the bainultra.com/interactive-price-list or on bainultra.com/extranet or send your PO to orderdesk@bainultra.com

FOR THE INSTALLER







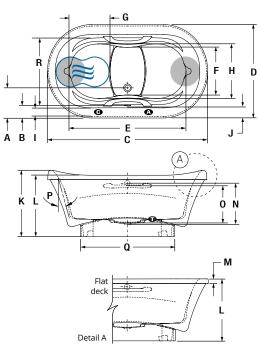




AMMA OVAL 7242 (FREESTANDING)

INSTALLATION

Available with raised or flat deck.



LETTER	DESCRIPTION	MEASURE
Α	Outside edge to center drain	13 1/2"
в	Outside edge to overflow	5 3/8"
c	Total length	72"
D	Total width	42"
E	Bathing well length	52 1/4"
F	Bathing well width at foot area	21 3/8"
G	Raised seat length	18 5/8"
н	Raised seat width	24"
I	Flat surface width	3 7/8"
J	Deck width	5 1/4"
к	Total height to headrest	29 7/8"
L	Height from bottom of bath to top deck	27 5/8"
м	Height from bottom of lip to top deck	2"
N	Height from bottom of drain to center of overflow	18 1/8"
0	Maximum water level (Waste & overflow 16" x 35") Maximum water level (Integrated waste & overflow) Maximum water level with AromaFlow	16 3/8" 17 3/8" 16 3/4"
Р	Slope of backrests	18°
Q	Base length	42 5/8"
R	Base width	28 5/8"

Control position when factory-installed (Mia® or DOT)

Indicates heated backrest (TMU)

90000036 290 lb 550 W 600 W

> 5 years 20 years

Indicates WarmTouchShell® position (TUB)

TECHNICAL SPECIFICATIONS

TECHNICAL SP	CLIFICATIONS		
Hot water supply required	The hot water supply should be 70% or more of the bath's total water capacity.	Cutting template	# 9000003
supply required	Access to the pump must be at least 18" x 22". Standard connection is two (2) dedicated breakers: One is 20A, 120 V, 60 Hz, and the other 15A, 120 V, 60 Hz, dedicated lines with a GFCI. Air vent necessary: 2" x 4" minimum.	Approx. shipping weight	290
Turbine		Turbine power	550 \
		Air heater	600 \
• The Geysair [®] is located on the same side as the heated backrest. It must NOT be relocated. It must be connected to the hot water supply and be accessible (provide access). • There is a height difference for the flat deck (see drawing Detail A). • Turbine located under bath and accessible by a removable base cover. • Faucets may be installed on deck of bath. Overflow preinstalled for easier in-home fitting. • Specify flat or raised deck. • The water level will vary when an AromaFlow is installed.	It must be connected to the hot water supply and be accessible (provide access).	WARRANTY	
		Controls-LED-Geysair*	5 year
		Bath & turbine*	20 year
	t be installed by certified professionals only and according to our Owner's Manual as well as federal, d local building codes and regulations (www.bajaultra.com/doalers/	* Some restrictions apply www.bainult	ra.com/warranty

provincial/state and local building codes and regulations (www.bainultra.com/dealers/dealer-documentation-and-catalog).

CELLA 6636 66" x 36" x 27" (FREESTANDING)

The name Balneo evokes the art of bathing. For BainUltra, a bath is an important ritual, part of a lifestyle that encourages you to slow down and take time for yourself.



With flat deck

PRODUCT NO.

MODEL TMU		TUB
Flat deck	BBCLOFN0T-XX	BBCLOFN0N-XX
Rolled deck	BBCLOFP0T-XX	BBCLOFP0N-XX
THERMOMASSEUR (TI Hydro-thermo massag	\$10,145	
Jets		38
1 heated backrest		Included
MiaPlus [®] Control*	Included	
BU-Touch Control Application		Included
Geysair®		Included
AromaCloud®** BAROMAC		\$490
Illuzio Chromatherapy BCHRO6		\$925
2 nd heated backrest (WTS-1 zone) BSHB		\$1,125

TUB Soaker	\$7,260
AromaCloud [®] ** BAROMAC	\$490
Illuzio Chromatherapy BCHRO6	\$925
WarmTouchShell® BWTS	\$1,125
DOT control	Included with therapy
2 nd WarmTouchShell® BWTS2	\$370

FEATURES				
Installation type			F	reestanding
No. of bathers	* *	Imp. gallo	ns	40
US gallons	48			
STANDARD COLOR p.13				
White 01 Biscuit 02			Included	
CLAW FEET (specify finish) BFEET-XX p. 12				
Chrome 07, Brushed Nickel 09, Polished Nickel 10, Oil-rubbed Bronze 11, Unplated 00 Include			Included	

OPTIONS (UPCHARGE APPLICABLE)	
UNIVERSAL ARMRESTS BGBGU-XX p.12	
White 01	\$750
FOR AIR SUPPLY ONLY	
Decorative pipe (1 1/2" x 6")	\$55
Decorative pipe (1 1/2" x 24")	\$200
Pipe concealer (3" x 5 1/4")	\$105
Elbow (45°)	\$80
Elbow (90°)	\$105
WASTE & OVERFLOW D13 (exposed) BOVERD13-XX p.10	
Chrome 07	\$490
Brushed Nickel 09, Polished Nickel 10, Oil-rubbed Bronze 11 Unplated 00	\$500

C Don't forget to indicate **flat or rolled deck**, as well as the selected **finish** ÿ for the claw feet. * For TMU, control must be wall-mounted. Faucets must be freestanding

or wall-mounted. ** The AromaCloud® is built into the deck (factory installed).

TO ORDER

Complete the ORDER FORM in the bainultra.com/interactive-price-list or on bainultra.com/extranet or send your PO to orderdesk@bainultra.com

FOR THE INSTALLER



BALNEO[®]



CELLA 6636 (FREESTANDING)

INSTALLATION

Available with flat or rolled deck. Air intake 0 AromaCloud®: modified deck Ò R F D T B Е À G _ Ĥ С (A)Flat deck 0 Ň Ń S Waste Rolled deck Detail A Т Air intake

Flat deck



LETTER	DESCRIPTION	MEASURE
А	Outside edge to center drain	11 1/2"
в	Outside edge to overflow	4 5/8"
c	Total length	66"
D	Total width	36"
E	Bathing well length	42 3/8"
F	Bathing well width	22 1/4"
G	Deck width	4 1/4"
н	Flat surface width	3"
I	Rolled deck width	4 3/4"
J	Height from bottom of lip to top deck	2 1/2"
к	Height from clawfoot to top of lip	27 3/4"
L	Height from clawfoot to top of lip	26 3/4"
м	Height from bottom of drain to center of overflow	16 5/8"
N	Maximum water level	14 7/8"
0	Slope of backrests	25°
Р	Length between clawfeet	34 5/8"
Q	Width between clawfeet	23 1/2"
R	Center drain to center air intake	3 1/4"
s	Clearance from floor to bottom of bath	4 1/2"

AromaCloud[®] position Indicates heated backrest (TMU)

Indicates WarmTouchShell® position (TUB)

> # 90000055 285 lb 550 W 600 W

> > 5 years 20 years

TECHNICAL SPECIFICATIONS

Hot water supply required	The hot water supply should be 70% or more of the bath's total water capacity.	Cutting template	# 9000005
supply required	Access to the pump must be at least 18" x 22". Standard connection is 20 A. 120 V, 60 Hz, dedicated	Approx. shipping weight	285
Turbine	urbine line with a Ground-Fault Circuit Interrupter (GFCI). For any additional option, a second line is needed 15 A. 120 V, 60 Hz, dedicated line with a GFCI. Air vent necessary: 2" x 4" minimum.	Turbine power	550
		Air heater	600
- The Geysair® is located on the same side as the heated backrest. It must NOT be relocated. It must be connected to the hot water supply and be accessible (provide access). - There is a height difference for the rolled deck (see drawing Detail A). Others - Faucets must be freestanding or wall-mounted. - The turbine must be remotely installed. - TMU: Control must be wall-mounted.	It must be connected to the hot water supply and be accessible (provide access).	WARRANTY	
		Controls-LED-Geysair*	5 year
	Bath & turbine*	20 yea	
	- TUB: Dot controls are located on either sides of the AromaCloud® (see page 9, position of DOT control).	* Some restrictions apply www.bainultr	a.com/warranty

Our products must be installed by certified professionals only and according to our Owner's Manual as well as federal, provincial/state and local building codes and regulations (www.bainultra.com/dealers/dealer-documentation-and-catalog).

CELLA 7240 72" x 40" x 27" (FREESTANDING)

The name Balneo evokes the art of bathing. For BainUltra, a bath is an important ritual, part of a lifestyle that encourages you to slow down and take time for yourself.



PRODUCT NO.

MODEL	тми	TUB
Flat deck	BBCUOFN0T-XX	BBCUOFN0N-XX
Rolled deck	BBCUOFP0T-XX	BBCUOFP0N-XX
THERMOMASSEUR (TM Hydro-thermo massag	\$11,100	
Jets		40
1 heated backrest		Included
MiaPlus [®] Control*	Included	
BU-Touch Control Application		Included
Geysair®		Included
AromaCloud [®] ** BAROMAC		\$490
Illuzio Chromatherapy BCHRO6		\$925
2 nd heated backrest (WTS-1 zone) BSHB		\$1,125

TUB Soaker	\$8,485
AromaCloud [®] ** BAROMAC	\$490
Illuzio Chromatherapy BCHRO6	\$925
WarmTouchShell [®] BWTS	\$1,125
DOT control	Included with therapy
2 nd WarmTouchShell [®] BWTS2	\$370

FEATURES				
Installation type			F	reestanding
No. of bathers	* *	Imp. gallo	ns	49
US gallons	59			
STANDARD COLOR p.13				
White 01 Biscuit 02				Included
CLAW FEET (specify finish) BFEET-XX p. 12				
Chrome 07, Brushed Nickel 09, Polished Nickel 10, Oil-rubbed Bronze 11, Unplated 00 Included			Included	

OPTIONS (UPCHARGE APPLICABLE)	
UNIVERSAL ARMRESTS BGBGU-XX p.12	
White 01	\$750
FOR AIR SUPPLY ONLY	
Decorative pipe (1 1/2" x 6")	\$55
Decorative pipe (1 1/2" x 24")	\$200
Pipe concealer (3" x 5 1/4")	\$105
Elbow (45°)	\$80
Elbow (90°)	\$105
WASTE & OVERFLOW D13 (exposed) BOVERD13-XX p.10	
Chrome 07	\$490
Brushed Nickel 09, Polished Nickel 10, Oil-rubbed Bronze 11 Unplated 00	\$500

Don't forget to indicate **flat or rolled deck**, as well as the selected **finish** for the claw feet. * For TMU, control must be wall-mounted. Faucets must be freestanding

or wall-mounted. ** The AromaCloud® is built into the deck (factory installed).

TO ORDER

Complete the ORDER FORM in the bainultra.com/interactive-price-list or on bainultra.com/extranet or send your PO to orderdesk@bainultra.com

FOR THE INSTALLER

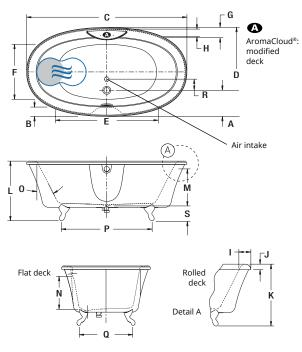




CELLA 7240 (FREESTANDING)

INSTALLATION

Available with flat or rolled deck.



Flat deck		



LETTER	DESCRIPTION	MEASURE
Α	Outside edge to center drain	11 3/4"
в	Outside edge to overflow	4 3/8"
c	Total length	72"
D	Total width	40"
E	Bathing well length	46 1/8"
F	Bathing well width	24 3/4"
G	Deck width	4 5/8"
н	Flat surface width	3 3/8"
I	Rolled deck width	5 3/8"
J	Height from bottom of lip to top deck	2 1/2"
к	Height from clawfoot to top of lip	27 3/4"
L	Height from clawfoot to top of lip	26 3/4"
м	Height from bottom of drain to center of overflow	16 5/8"
N	Maximum water level	14 7/8"
0	Slope of backrests	27°
Р	Length between clawfeet	40 3/4"
Q	Width between clawfeet	24"
R	Center drain to center air intake	5"
s	Clearance from floor to bottom of bath	4 1/2"

AromaCloud[®] position Indicates heated backrest (TMU) Indicates WarmTouchShell® position (TUB)

90000001

297 lb

550 W

600 W

5 years

20 years

TECHNICAL SPECIFICATIONS

TECHNICAL SP	CIFICATIONS		
Hot water supply required	The hot water supply should be 70% or more of the bath's total water capacity.	Cutting template	# 9000000
Supply required	Access to the pump must be at least 18" x 22". Standard connection is 20 A. 120 V, 60 Hz, dedicated	Approx. shipping weight	297 I
Turbine	line with a Ground-Fault Circuit Interrupter (GFCI). For any additional option, a second line is	Turbine power	550 V
	needed 15 A. 120 V, 60 Hz, dedicated line with a GFCI. Air vent necessary: 2" x 4" minimum.	Air heater	600 V
It must be connected t - There is a height differe Others - Faucets must be freesta - The turbine must be re	 The Geysair[®] is located on the same side as the heated backrest. It must NOT be relocated. It must be connected to the hot water supply and be accessible (provide access). There is a height difference for the rolled deck (see drawing Detail A). Faucets must be freestanding or wall-mounted. 	WARRANTY	
		Controls-LED-Geysair*	5 year
	The turbine must be remotely installed . TMU: Control must be wall-mounted.	Bath & turbine*	20 year
	- TUB: Dot controls are located on either sides of the AromaCloud® (see page 9, position of DOT control).	* Some restrictions apply www.bainulti	a.com/warranty
Our products prus	the installed by certified professionals only and according to our Owner's Manual as well as federal		

Our products must be installed by certified professionals only and according to our Owner's Manual as well as federal, provincial/state and local building codes and regulations (www.bainultra.com/dealers/dealer-documentation-and-catalog).

NAOS 6636 66" x 36" x 25" (FREESTANDING)

The name Balneo evokes the art of bathing. For BainUltra, a bath is an important ritual, part of a lifestyle that encourages you to slow down and take time for yourself.

PRODUCT NO.

MODEL	тми	TUB	
Flat deck	BBNLOFN0T-XX	BBNLOFN0N-XX	
Rolled deck BBNLOFP0T-XX		BBNLOFP0N-XX	
THERMOMASSEUR (TI Hydro-thermo massag	\$11,240		
Jets	38		
1 heated backrest	Included		
MiaPlus [®] Control*	Included		
BU-Touch Control Applic	Included		
Geysair®	Included		
AromaCloud®** BAROMA	\$490		
Illuzio Chromatherapy Bo	\$925		
2 nd heated backrest (WTS-1 zone) BSHB		\$1,125	

TUB Soaker	\$8,195
AromaCloud®** BAROMAC	\$490
Illuzio Chromatherapy BCHRO6	\$925
WarmTouchShell® BWTS	\$1,125
DOT control	Included with therapy
2 nd WarmTouchShell [®] BWTS2	\$370

With rolled deck

OPTIONS (UPCHARGE APPLICABLE) UNIVERSAL ARMRESTS BGBGU-XX p.12 White 01 \$750 FOR AIR SUPPLY ONLY Decorative pipe (1 1/2" x 6") \$55 Decorative pipe (1 1/2" x 24") \$200 Pipe concealer (3" x 5 1/4") \$105 Elbow (45°) \$80 Elbow (90°) \$105 WASTE & OVERFLOW D13 (exposed) BOVERD13-XX p.10 Chrome 07 \$490 Brushed Nickel 09, Polished Nickel 10, Oil-rubbed Bronze 11 \$500 Unplated 00

Don't forget to indicate flat or rolled deck.

 * For TMU, control must be wall-mounted. Faucets must be freestanding or wall-mounted.

** The AromaCloud® is built into the deck (factory installed).

TO ORDER

Complete the ORDER FORM in the bainultra.com/interactive-price-list or on bainultra.com/extranet or send your PO to orderdesk@bainultra.com

FOR THE INSTALLER

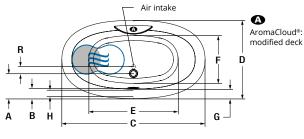


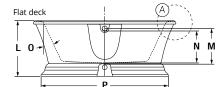


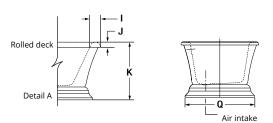
NAOS 6636 (FREESTANDING)

INSTALLATION

Available with flat or rolled deck.









LETTER	DESCRIPTION	MEASURE
А	Outside edge to center drain	11 1/2"
В	Outside edge to overflow	4 5/8"
c	Total length	66"
D	Total width	36"
E	Bathing well length	42 3/8"
F	Bathing well width	22 1/4"
G	Deck width	4 1/4"
н	Flat surface width	3"
I	Rolled deck width	4 3/4"
J	Height from bottom of lip to top deck	2 1/2"
к	Height from bottom of bath to top deck	26 3/4"
L	Height from bottom of bath to top deck	25 3/4"
м	Height from bottom of drain to center of overflow	16 5/8"
N	Maximum water level	14 7/8"
ο	Slope of backrests	25°
Р	Base length	59 1/8"
Q	Base width	32 1/4"
R	Center drain to center air intake	3 1/4"

AromaCloud[®] position Indicates heated backrest (TMU) Indicates WarmTouchShell® position (TUB)

> # 90000055 265 lb 550 W 600 W

> > 5 years 20 years

TECHNICAL SPECIFICATIONS

Hot water supply required	The hot water supply should be 70% or more of the bath's total water capacity.	Cutting template	# 9000005
supply required	Access to the pump must be at least 18" x 22". Standard connection is 20 A. 120 V, 60 Hz, dedicated	Approx. shipping weight	265 I
Turbine	line with a Ground-Fault Circuit Interrupter (GFCI). For any additional option, a second line is	Turbine power	550 \
	needed 15 A. 120 V, 60 Hz, dedicated line with a GFCI. Air vent necessary: 2" x 4" minimum.	Air heater	600 \
It must be connected to the hot wate - There is a height difference for the rolle Others Others The turbine must be remotely installe - Thut: Control must be wall-mounted.	 The Geysair® is located on the same side as the heated backrest. It must NOT be relocated. It must be connected to the hot water supply and be accessible (provide access). 	WARRANTY	
	 There is a height difference for the rolled deck (see drawing Detail A). Faucets must be freestanding or wall-mounted. 	Controls-LED-Geysair*	5 year
	The turbine must be remotely installed . TMU: Control must be wall-mounted.	Bath & turbine*	20 year
	- TUB: Dot controls are located on either sides of the AromaCloud® (see page 9, position of DOT control).	* Some restrictions apply www.bainultr	a.com/warranty
Our products mus	t be installed by certified professionals only and according to our Owner's Manual as well as federal.		

provincial/state and local building codes and regulations (www.bainultra.com/dealers/dealer-documentation-and-catalog).

NAOS 7240 72" x 40" x 25" (FREESTANDING)

The name Balneo evokes the art of bathing. For BainUltra, a bath is an important ritual, part of a lifestyle that encourages you to slow down and take time for yourself.

-

PRODUCT NO.

MODEL	ТМU	TUB
Flat deck	BBNUOFN0T-XX	BBNUOFN0N-XX
Rolled deck BBNUOFP0T-XX		BBNUOFP0N-XX
THERMOMASSEUR (TM Hydro-thermo massag	\$12,055	
Jets	40	
1 heated backrest		Included
MiaPlus [®] Control*	Included	
BU-Touch Control Applic	Included	
Geysair®	Included	
AromaCloud®** BAROMA	\$490	
Illuzio Chromatherapy Bo	\$925	
2 nd heated backrest (WTS-1 zone) BSHB		\$1,125

TUB Soaker	\$9,040
AromaCloud®** BAROMAC	\$490
Illuzio Chromatherapy BCHRO6	\$925
WarmTouchShell® BWTS	\$1,125
DOT control	Included with therapy
2 nd WarmTouchShell® BWTS2	\$370

OPTIONS (UPCHARGE APPLICABLE) UNIVERSAL ARMRESTS BGBGU-XX p.12 White 01 \$750 FOR AIR SUPPLY ONLY Decorative pipe (1 1/2" x 6") \$55 Decorative pipe (1 1/2" x 24") \$200 Pipe concealer (3" x 5 1/4") \$105 Elbow (45°) \$80 Elbow (90°) \$105 WASTE & OVERFLOW D13 (exposed) BOVERD13-XX p.10 Chrome 07 \$490 Brushed Nickel 09, Polished Nickel 10, Oil-rubbed Bronze 11 \$500 Unplated 00

Don't forget to indicate flat or rolled deck.

 * For TMU, control must be wall-mounted. Faucets must be freestanding or wall-mounted.

** The AromaCloud® is built into the deck (factory installed).

TO ORDER

With rolled deck

Complete the ORDER FORM in the bainultra.com/interactive-price-list or on bainultra.com/extranet or send your PO to orderdesk@bainultra.com

FOR THE INSTALLER

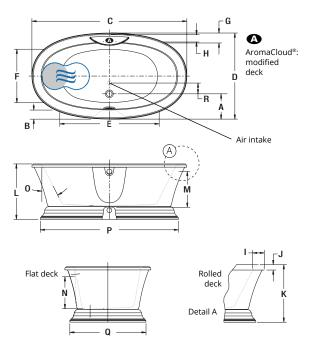




NAOS 7240 (FREESTANDING)

INSTALLATION

Available with flat or rolled deck.



Flat deck		



LETTER	DESCRIPTION	MEASURE
А	Outside edge to center drain	11 3/4"
в	Outside edge to overflow	4 3/8"
с	Total length	72"
D	Total width	40"
E	Bathing well length	46 1/8"
F	Bathing well width	24 7/8"
G	Deck width	4 5/8"
н	Flat surface width	3 3/8"
I	Rolled deck width	5 5/8"
J	Height from bottom of lip to top deck	2 1/2"
к	Height from bottom of bath to top deck	26 3/4"
L	Height from bottom of bath to top deck	25 3/4"
м	Height from bottom of drain to center of overflow	16 5/8"
N	Maximum water level	14 7/8"
0	Slope of backrests	27°
Р	Base length	64 1/4"
Q	Base width	35 3/8"
R	Center drain to center air intake	5"

AromaCloud[®] position Indicates heated backrest (TMU) Indicates WarmTouchShell® position (TUB)

90000001

285 lb 550 W 600 W

5 years 20 years

TECHNICAL SPECIFICATIONS


TECHNICAL SI			
Hot water supply required	The hot water supply should be 70% or more of the bath's total water capacity.	Cutting template	# 900000
supply required	Access to the pump must be at least 18" x 22". Standard connection is 20 A. 120 V, 60 Hz, dedicated	Approx. shipping weight	285
Turbine	line with a Ground-Fault Circuit Interrupter (GFCI). For any additional option, a second line is	Turbine power	550
needed 15 A. 120 V, 60 Hz, dedicated line with a GFCI. Air vent necessary: 2" x 4" minir The Geysair® is located on the same side as the heated backrest. It must NOT be reloc It must be connected to the hot water supply and be accessible (provide access). There is a height difference for the rolled deck (see drawing Detail A). Faucets must be freestanding or wall-mounted.		Air heater	600
	It must be connected to the hot water supply and be accessible (provide access). WA - There is a height difference for the rolled deck (see drawing Detail A).	WARRANTY	
		Controls-LED-Geysair*	5 yea
	The turbine must be remotely installed . TMU: Control must be wall-mounted.	Bath & turbine*	20 yea
	- TUB: Dot controls are located on either sides of the AromaCloud® (see page 9, position of DOT control).	* Some restrictions apply www.bainult	ra.com/warranty
Our products mus	t he installed by certified professionals only and according to our Owner's Manual as well as federal		

Our products must be installed by certified professionals only and according to our Owner's Manual as well as federal, provincial/state and local building codes and regulations (www.bainultra.com/dealers/dealer-documentation-and-catalog).

SANOS 6636

66" x 36" x 24" (FREESTANDING)

The name Balneo evokes the art of bathing. For BainUltra, a bath is an important ritual, part of a lifestyle that encourages you to slow down and take time for yourself.



MODEL	ТМU	TUB
Flat deck	BBSLOFN0T-XX	BBSLOFN0N-XX
Rolled deck	BBSLOFP0T-XX	BBSLOFP0N-XX
THERMOMASSEUR (TI Hydro-thermo massag		\$9,880
Jets		38
1 heated backrest		Included
MiaPlus® Control*		Included
BU-Touch Control Application		Included
Geysair®		Included
AromaCloud [®] ** BAROMAC		\$490
Illuzio Chromatherapy BCHRO6		\$925
2 nd heated backrest (WTS-1 zone) BSHB		\$1,125

TUB Soaker	\$7,230
AromaCloud®** BAROMAC	\$490
Illuzio Chromatherapy BCHRO6	\$925
WarmTouchShell® BWTS	\$1,125
DOT control	Included with therapy
2 nd WarmTouchShell [®] BWTS2	\$370

OPTIONS (UPCHARGE APPLICABLE)	
UNIVERSAL ARMRESTS BGBGU-XX p.12	
White 01	\$750
FOR AIR SUPPLY ONLY	
Decorative pipe (1 1/2" x 6")	\$55
Decorative pipe (1 1/2" x 24")	\$200
Elbow (45°)	\$80
Elbow (90°)	\$105
WASTE & OVERFLOW D13 (exposed) BOVERD13-XX p.10	
Chrome 07	\$490
Brushed Nickel 09, Polished Nickel 10, Oil-rubbed Bronze 11 Unplated 00	\$500

Don't forget to indicate flat or rolled deck.

 * For TMU, control must be wall-mounted. Faucets must be freestanding or wall-mounted.
 ** The AromaCloud® is built into the deck (factory installed).

TO ORDER

Complete the ORDER FORM in the bainultra.com/interactive-price-list or on bainultra.com/extranet or send your PO to orderdesk@bainultra.com

FOR THE INSTALLER

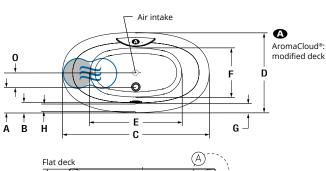


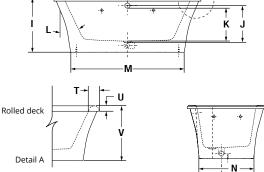


SANOS 6636 (FREESTANDING)

INSTALLATION

Available with flat or rolled deck.









LETTER	DESCRIPTION	MEASURE
A	Outside edge to center drain	11 1/2"
в	Outside edge to overflow	4 5/8"
с	Total length	66"
D	Total width	36"
E	Bathing well length	42 3/8"
F	Bathing well width	22 1/4"
G	Deck width	4 1/4"
н	Flat surface width	3"
I	Height from bottom of bath to top deck	24 1/2'
J	Height from bottom of drain to center of overflow	16 5/8'
к	Maximum water level	14 7/8"
L	Slope of backrests	25°
М	Base length	50 7/8"
N	Base width	24 7/8"
0	Center drain to center air intake	3 1/4"
т	Rolled deck width	4 3/4'
U	Height from bottom of lip to top deck	2 1/2"
v	Height from bottom of bath to top deck	25 1/2"

Indicates heated backrest (TMU)

Indicates WarmTouchShell® position (TUB)

90000055

240 lb

550 W 600 W

5 years 20 years

TECHNICAL SPECIFICATIONS

Hot water	The hot water supply should be 70% or more of the bath's total water capacity.	Cutting template	# 9000005
supply required		Approx. shipping weight	240
Turbine	Access to the pump must be at least 18" x 22". Standard connection is 20 A. 120 V, 60 Hz, dedicated line with a Ground-Fault Circuit Interrupter (GFCI). For any additional option, a second line is	Turbine power	550 \
	needed 15 A. 120 V, 60 Hz, dedicated line with a GFCI. Air vent necessary: 2" x 4" minimum.	Air heater	600 \
	 The Geysair® is located on the same side as the heated backrest. It must NOT be relocated. It must be connected to the hot water supply and be accessible (provide access). 	WARRANTY	
Others	 Faucets must be freestanding or wall-mounted. The turbine must be remotely installed. 	Controls-LED-Geysair*	5 yea
	 There is a height difference for the rolled deck (see Detail A). TMU: Control must be wall-mounted. 	Bath & turbine*	20 yea
	- TUB: Dot controls are located on either sides of the AromaCloud® (see page 9, position of DOT control).	* Some restrictions apply www.bainult	ra.com/warranty
Our products mus	t be installed by certified professionals only and according to our Owner's Manual as well as federal.		


L Air intake

provincial/state and local building codes and regulations (www.bainultra.com/dealers/dealer-documentation-and-catalog).

SANOS 7240

72" x 40" x 24" (FREESTANDING)

The name Balneo evokes the art of bathing. For BainUltra, a bath is an important ritual, part of a lifestyle that encourages you to slow down and take time for yourself.



MODEL	тми	TUB	
Flat deck	BBSUOFN0T-XX	BBSUOFN0N-XX	
Rolled deck	BBSUOFP0T-XX	BBSUOFP0N-XX	
THERMOMASSEUR (TM Hydro-thermo massag		\$10,560	
Jets		40	
1 heated backrest		Included	
MiaPlus® Control*		Included	
BU-Touch Control Applic	Included		
Geysair®		Included	
AromaCloud [®] ** BAROMAC		\$490	
Illuzio Chromatherapy BCHRO6		\$925	
2 nd heated backrest (WTS-1 zone) BSHB		\$1,125	

TUB Soaker	\$7,925
AromaCloud [®] ** BAROMAC	\$490
Illuzio Chromatherapy BCHRO6	\$925
WarmTouchShell [®] BWTS	\$1,125
DOT control	Included with therapy
2 nd WarmTouchShell [®] BWTS2	\$370

OPTIONS (UPCHARGE APPLICABLE)	
UNIVERSAL ARMRESTS BGBGU-XX p.12	
White 01	\$750
FOR AIR SUPPLY ONLY	
Decorative pipe (1 1/2" x 6")	\$55
Decorative pipe (1 1/2" x 24")	\$200
Elbow (45°)	\$80
Elbow (90°)	\$105
WASTE & OVERFLOW D13 (exposed) BOVERD13-XX p.10	
Chrome 07	\$490
Brushed Nickel 09, Polished Nickel 10, Oil-rubbed Bronze 11 Unplated 00	\$500

Don't forget to indicate **flat or rolled deck**.

* The AromaCloud® is built into the deck (factory installed). ** For TMU, control must be wall-mounted. Faucets must be freestanding or wall-mounted.

TO ORDER

Complete the ORDER FORM in the bainultra.com/interactive-price-list or on bainultra.com/extranet or send your PO to orderdesk@bainultra.com

FOR THE INSTALLER





SANOS 7240 (FREESTANDING)

INSTALLATION

Available with flat or rolled deck. С G A 0 AromaCloud[®]: ГΗ modified deck Ó -R А в Air intake (A 0 Flat deck Rolled deck Ň Detail A Q

Flat deck



LETTER	DESCRIPTION	MEASURE
А	Outside edge to center drain	11 3/4"
в	Outside edge to overflow	4 3/8"
c	Total length	72"
D	Total width	40"
E	Bathing well length	46 1/8"
F	Bathing well width	24 3/4"
G	Deck width	4 5/8"
н	Flat surface width	3 3/8"
I	Rolled deck width	5 3/8"
J	Height from bottom of lip to top deck	2 1/2"
к	Height from bottom of bath to top deck	25 1/2"
L	Height from bottom of bath to top deck	24 1/2"
м	Height from bottom of drain to center of overflow	16 5/8"
N	Maximum water level	14 7/8"
0	Slope of backrests	27°
Р	Base length	55 7/8"
Q	Base width	27 7/8"
R	Center drain to center air intake	5"

AromaCloud[®] position Indicates heated backrest (TMU) Indicates WarmTouchShell® position (TUB)

90000001

260 lb

550 W 600 W

5 years 20 years

TECHNICAL SPECIFICATIONS

Hot water supply required	The hot water supply should be 70% or more of the bath's total water capacity.	Cutting template	# 900000
supply required	Access to the pump must be at least 18" x 22". Standard connection is 20 A. 120 V, 60 Hz, dedicated line with a Ground-Fault Circuit Interrupter (GFCI). For any additional option, a second line is needed 15 A. 120 V, 60 Hz, dedicated line with a GFCI. Air vent necessary: 2" x 4" minimum. The Geysair® is located on the same side as the heated backrest. It must NOT be relocated. It must be connected to the hot water supply and be accessible (provide access). There is a height difference for the rolled deck (see drawing Detail A). Faucets must be freestanding or wall-mounted. Thu: To hor must be remotely installed. Thu: Control must be wall-mounted.	Approx. shipping weight	260
Turbine Others		Turbine power	550 \
		Air heater	600 \
		WARRANTY	
		Controls-LED-Geysair*	5 year
		Bath & turbine*	20 year
	- TUB: Dot controls are located on either sides of the AromaCloud® (see page 9, position of DOT control).	* Some restrictions apply www.bainultra.com/warranty	
Our products must	the installed by certified professionals only and according to our Owner's Manual as well as federal		

Our products must be installed by certified professionals only and according to our Owner's Manual as well as federal, provincial/state and local building codes and regulations (www.bainultra.com/dealers/dealer-documentation-and-catalog).

BEONE 4639

46" x 39" x 30" (FREESTANDING)

The first of its kind, a Japanese style bathtub, BeOne provides an extraordinarily unique bathing experience. The air jets coupled with its circular design create a powerful massage that is unlike any other offered by traditional Air System.



PRODUCT NO.

MODEL	TN	ΛU	τι	JB
Freestanding	BBODO	F00T-XX	BBODO	F00N-XX
THERMOMASSEUR (TI Hydro-thermo massag	\$9,360			
Jets				40
1 heated backrest	Included			
MiaPlus [®] Control* (not in:	Included			
BU-Touch Control Applic	Included			
Geysair®	Included			
AromaCloud®	N/A			
Illuzio Chromatherapy B	\$925			
TUB Soaker			\$7	7,280
Illuzio Chromatherapy BCHRO6			\$925	
WarmTouchShell® BWTS	\$1,125			
DOT control			Included with therapy	
FEATURES				
Installation type			F	reestanding
No. of bathers	•	Imp. gallo	ns	44
US gallons	53	Raised sea	it	1

INTEGRATED WASTE & OVERFLOW BOVERINI-XX p. 10

Polished Nickel 10, Matte White with Installed UltraVelour finish 32	d & Included

STANDARD COLOR p. 13

Included

OPTIONS (UPCHARGE APPLICABLE)

COLOR p.13				
Black / White 66	\$475			
FINISH p.6				
UltraVelour Matte Finish (white only) BVEL2	\$850			
INTEGRATED WASTE & OVERFLOW BOVERINI-XX p. 10				
Matte Black 19, Satin Brass 18	\$120			
ISLAND TUB DRAIN™** p.11				
Island Tub Drain™ BISLDD	\$260			
Cast Iron Island Tub Drain [™] BISLDDCI	\$310			
IF REQUIRED BY CONSTRUCTION CODE				
Brass waste & overflow kit BDRCOB	\$240			
Brass waste kit BDRCB	\$60			

 Don't forget to specify the finish of the integrated waste & overflow.
 * Control must be wall-mounted. Faucets must be freestanding or wall-mounted.

** An Island Tub Drain™ is required when there is **no access under the bath**, and turbine is installed under the bath.

TO ORDER

Complete the ORDER FORM in the bainultra.com/interactive-price-list or on bainultra.com/extranet or send your PO to orderdesk@bainultra.com

FOR THE INSTALLER

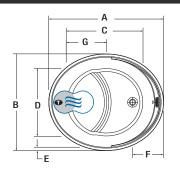


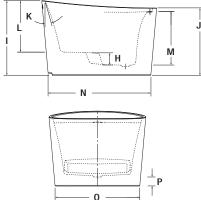
White 01



BEONE 4639 (FREESTANDING)

INSTALLATION







LETTER	DESCRIPTION	MEASURE
Α	Total length	46"
в	Total width	38 3/4"
c	Bathing well length	30 3/4"
D	Bathing well width	27 1/4"
E	Deck width	1 3/8"
F	Outer edge to center of waste	12 3/8"
G	Depth of seat	16 1/4"
н	Height of seat	5 3/16"
I	Total height at headrest	30"
J	Total height at overflow	27"
к	Slope of backrest	16°
L	Top to seat height	20 5/8"
м	Maximum water level	21 1/2"
N	Base length	41 1/8"
0	Base width	33 7/8"
Р	Height from drain to floor	3 5/8"

Indicates heated backrest (TMU)

Indicates WarmTouchShell® position (TUB)

Turbine position (TMU)

TECHNICAL SPECIFICATIONS

Hot water supply required	The hot water supply should be 70% or more of the bath's total water capacity.	Cutting template	# 9000008
supply required	Turbine is factory installed, so access to the pump must be at least 18" x 22". Standard connection	Approx. shipping weight	240 I
Turbine	is 20 A. 120 V, 60 Hz, dedicated line with a Ground-Fault Circuit Interrupter (GFCI). For any additional option, a second line is needed 15 A. 120 V, 60 Hz, dedicated line with a GFCI. Air vent necessary: 2" x 4" minimum.	Turbine power	550 V
C		Air heater	600 V
Others	- The Geysair® is located on the same side as the heated backrest. It must NOT be relocated.	WARRANTY	
	It must be connected to the hot water supply and be accessible (provide access). - Faucet must be freestanding or wall-mounted.	Controls-LED-Geysair*	5 year
	 The turbine can be remotely installed. Controls cannot be installed on the deck of the bath. 	Bath & turbine*	20 year
	the installed by certified projectionals only and according to our Owner's Manual as well as federal, discale building code and provide and according to our Owner's Manual as well as federal,	* Some restrictions apply www.bainultr	a.com/warranty

provincial/state and local building codes and regulations (www.bainultra.com/dealers/dealer-documentation-and-catalog).

The specifications shown indicate the outer edge dimension and the inside bathing capacity dimension measured at air jets' height. The manufacturer accepts a 1/4" [0.64 cm] variance. There are variations on each product and specifications are subject to change as we improve upon our product as required. The dimensions needed for site preparation and structure building will differ. BainUltra* assumes no responsibility for preparatory work done prior to the product being on site.

90000083 240 lb 550 W 600 W

> 5 years 20 years

CHARISM 5736

57" x 36" x 23" (FREESTANDING)

Charism has broken the mold, transcending conventional approaches to therapeutic baths.

PRODUCT NO.

MODEL	тми	TUB
Freestanding BCH4OF00T-2		BCH4OF00N-XX
THERMOMASSEUR (TM Hydro-thermo massage		\$9,655
Jets		35
1 heated backrest		Included
MiaPlus [®] Control*	Included	
BU-Touch Control Applica	Included	
Geysair®	Included	
AromaCloud®	N/A	
AromaFlow*** BAROMAF	\$950	
Illuzio Chromatherapy BC	\$925	

TUB Soaker	\$7,050
AromaCloud®	N/A
AromaFlow*** BAROMAF NEW	\$950
Illuzio Chromatherapy BCHRO6	\$925
WarmTouchShell® BWTS	\$1,125
DOT control	Included with therapy

FEATURES					
Installation type			F	reestanding	
No. of bathers	•	Imp. gallo	ns	41	
US gallons	49				
INTEGRATED WASTE 8	OVERFLO		xx p. 10		
White 01, Chrome 07, Brushed Nickel 09, Polished Nickel 10, Matte White with UltraVelour finish 32		Installe	d & Included		
STANDARD COLOR p.13					
White 01				Included	
STANDARD DECK COLOR BDECKCO-XX p.13					
White 01				Included	

OPTIONS (UPCHARGE APPLICABLE)			
FINISH p.6			
UltraVelour Matte Finish (white only) BVEL2	\$850		
DECK COLOR BDECKCO-XX p.13			
Black 06 Copper 13 Crystal Rock 17	\$250		
UNIVERSAL ARMRESTS BGBGU-XX p.12			
White 01	\$750		
INTEGRATED WASTE & OVERFLOW BOVERINI-XX p.10			
Matte Black 19, Satin Brass 18	\$120		
ISLAND TUB DRAIN™** p.11			
Island Tub Drain [™] BISLDD	\$260		
Cast Iron Island Tub Drain [™] BISLDDCI	\$310		
IF REQUIRED BY CONSTRUCTION CODE			
Brass waste & overflow kit BDRCOB	\$240		
Brass waste kit BDRCB	\$60		

Don't forget that this model is available in White only with choice of deck color. Don't forget to specify the finish of the integrated waste & overflow.

* For TMU, control and faucets cannot be installed on deck of the bath. ** An Island Tub Drain™ is required when there is **no access under** the bath.

*** When ordering an AromaFlow, an Integrated waste & overflow is mandatory (Included). Specify the finish of the waste.

TO ORDER

Complete the ORDER FORM in the bainultra.com/interactive-price-list or on bainultra.com/extranet or send your PO to orderdesk@bainultra.com

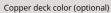




BainUltra

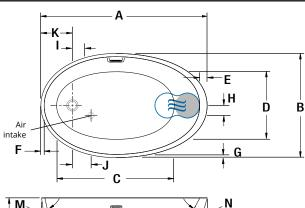
70

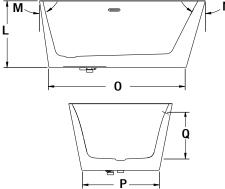




CHARISM 5736 (FREESTANDING)

INSTALLATION





LETTER	DESCRIPTION	MEASURE
А	Total length	57 1/4"
в	Total width	35 7/8"
с	Bathing well length	41 1/2"
D	Bathing well width	23 7/8"
E	Deck width at headrest	2 5/8"
F	Deck width (drain end)	1 1/8"
G	Deck width	1 1/8"
н	Center bath drain to air intake	3 1/2"
I	Center bath drain to drain hole	4 1/4"
J	Center bath drain to air intake	6 1/2"
к	Outside edge to center bath drain	10 3/4"
L	Total height	23 1/4"
м	Slope at drain end	12°
N	Slope of backrest	31°
0	Base length	47 3/8"
P	Base width	26 7/8"
Q	Maximum water level Maximum water level with AromaFlow	15 7/8" 14 7/8"

Indicates heated backrest (TMU)

Indicates WarmTouchShell® position (TUB)

TECHNICAL SPECIFICATIONS

Hot water supply required	The hot water supply should be 70% or more of the bath's total water capacity.		Cutting template	# 9000007
supply required	Access to the pump must be at least 18" x 22". Standard connection is 20 A. 120 V, 60 Hz, dedicated		Approx. shipping weight	210 l
Turbine	line with a Ground-Fault Circuit Interrupter (GFCI). For any additional option, a second line is		Turbine power	550 V
	needed 15 A. 120 V, 60 Hz, dedicated line with a GFCI. Air vent necessary: 2" x 4" minimum.	Air heater	Air heater	600 V
Others	 The Geysair® is located on the same side as the heated backrest. It must NOT be relocated. It must be connected to the hot water supply and be accessible (provide access). 		WARRANTY	
	 Faucet must be freestanding or wall-mounted. The turbine must be remotely installed. 		Controls-LED-Geysair*	5 year
	 Controls cannot be installed on the bath. The water level will be lower when an AromaFlow is installed. 	Bath & tu	Bath & turbine*	20 year
Our products must	t be installed by certified professionals only and according to our Owner's Manual as well as federal,	1	* Some restrictions apply www.bainulti	a.com/warranty

provincial/state and local building codes and regulations (www.bainultra.com/dealers/dealer-documentation-and-catalog).

The specifications shown indicate the outer edge dimension and the inside bathing capacity dimension measured at air jets' height. The manufacturer accepts a 1/4" [0.64 cm] variance. There are variations on each product and specifications are subject to change as we improve upon our product as required. The dimensions needed for site preparation and structure building will differ. BainUltra* assumes no responsibility for preparatory work done prior to the product being on site.

90000070

210 lb 550 W 600 W

5 years 20 years

CHARISM 6434

64" x 34" x 24" (FREESTANDING)

Charism has broken the mold, transcending conventional approaches to therapeutic baths.

PRODUCT NO.

MODEL	тми	тив	
Freestanding	BCH2RF00T-XX	BCH2RF00N-XX	
THERMOMASSEUR (TM Hydro-thermo massag	\$11,000		
Jets		38	
1 heated backrest		Included	
MiaPlus [®] Control*	Included		
BU-Touch Control Applic	Included		
Geysair®		Included	
AromaCloud®		N/A	
AromaFlow*** BAROMAF	\$950		
Illuzio Chromatherapy Bo	CHRO6	\$925	
2 nd heated backrest (WTS-	1 zone) BSHB	\$1,125	

TUB Soaker	\$8,525
AromaCloud®	N/A
AromaFlow*** BAROMAF NEW	\$950
Illuzio Chromatherapy BCHRO6	\$925
WarmTouchShell [®] BWTS	\$1,125
DOT control	Included with therapy
2 nd WarmTouchShell [®] BWTS2	\$370

FEATURES					
Installation type			F	reestanding	
No. of bathers	* *	Imp. gallo	ns	46	
US gallons	55				
INTEGRATED WASTE 8	« OVERFLO\		xx p. 10		
White 01, Chrome 07, Brushed Nickel 09, Polished Nickel 10, Matte White with UltraVelour finish 32			Installe	d & Included	
STANDARD COLOR p.13					
White 01			Included		
STANDARD DECK COLOR BDECKCO-XX p.13					
White 01				Included	

OPTIONS (UPCHARGE APPLICABLE)				
FINISH p.6				
UltraVelour Matte Finish (white only) BVEL2	\$850			
DECK COLOR BDECKCO-XX p.13				
Black 06 Copper 13 Crystal Rock 17	\$250			
UNIVERSAL ARMRESTS BGBGU-XX p.12				
White 01	\$750			
INTEGRATED WASTE & OVERFLOW BOVERINI-XX p.10				
Matte Black 19, Satin Brass 18	\$120			
ISLAND TUB DRAIN™** p.11				
Island Tub Drain™ BISLDD	\$260			
Cast Iron Island Tub Drain [™] BISLDDCI	\$310			
IF REQUIRED BY CONSTRUCTION CODE				
Brass waste & overflow kit BDRCOB	\$240			
Brass waste kit BDRCB	\$60			

Don't forget that this model is available in White only with choice of deck color. Don't forget to specify the finish of the integrated waste & overflow.

* For TMU, control and faucets cannot be installed on deck of the bath.
 ** An Island Tub Drain[™] is required when there is no access under the bath.

*** When ordering an AromaFlow, an Integrated waste & overflow is mandatory (Included). Specify the finish of the waste.

TO ORDER


Complete the ORDER FORM in the bainultra.com/interactive-price-list or on bainultra.com/extranet or send your PO to orderdesk@bainultra.com



lature

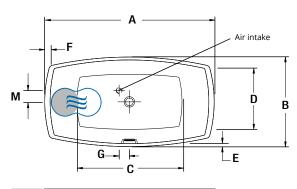
Sign

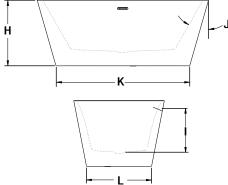




CHARISM 6434 (FREESTANDING)

INSTALLATION





LETTER	DESCRIPTION	MEASURE
Α	Total length	64 1/8"
в	Total width	33 7/8"
с	Bathing well length	41 7/8"
D	Bathing well width	21 1/2"
E	Deck width	1 1/8"
F	Deck width at headrest	1 7/8"
G	Center drain to center air intake	3 7/8"
н	Total height	24 3/4"
I	Maximum water level Maximum water level with AromaFlow	15 7/8" 14 7/8"
J	Slope of backrest	31°
к	Base length	50"
L	Base width	24 1/4"
м	Center drain to center air intake	4 1/4"

Indicates heated backrest (TMU)

(indicates WarmTouchShell® position (TUB)

TECHNICAL SPECIFICATIONS

Hot water supply required	The hot water supply should be 70% or more of the bath's total water capacity.	(utting template	# 9000006
supply required	Access to the pump must be at least 18" x 22". Standard connection is 20 A. 120 V, 60 Hz, dedicated	4	pprox. shipping weight	230 I
Turbine line with a Ground-Fault Circuit Interrupter (GFCI). For any additional option,	line with a Ground-Fault Circuit Interrupter (GFCI). For any additional option, a second line is	1	urbine power	550 V
	needed 15 A. 120 V, 60 Hz, dedicated line with a GFCI. Air vent necessary: 2" x 4" minimum.	4	\ir heater	600 V
Others	 The Geysair[®] is located on the same side as the heated backrest. It must NOT be relocated. It must be connected to the hot water supply and be accessible (provide access). Faucet must be freestanding or wall-mounted. The turbine must be remotely installed. Controls cannot be installed on the deck of the bath. The water level will be lower when an AromaFlow is installed. 	١	VARRANTY	
		0	Controls–LED–Geysair*	5 year
		E	Bath & turbine*	20 year
	t be installed by certified professionals only and according to our Owner's Manual as well as federal,	* Si	ome restrictions apply www.bainultr	a.com/warranty

provincial/state and local building codes and regulations (www.bainultra.com/dealers/dealer-documentation-and-catalog).

The specifications shown indicate the outer edge dimension and the inside bathing capacity dimension measured at air jets' height. The manufacturer accepts a 1/4" [0.64 cm] variance. There are variations on each product and specifications are subject to change as we improve upon our product as required. The dimensions needed for site preparation and structure building will differ. BainUltra* assumes no responsibility for preparatory work done prior to the product being on site.

90000068 230 lb 550 W 600 W

> 5 years 20 years

CHARISM OVAL 6436

64" x 36" x 24" (FREESTANDING)

Charism has broken the mold, transcending conventional approaches to therapeutic baths.



MODEL	TMU	TUB
Freestanding	BCH3OF00T-XX	BCH3OF00N-XX
THERMOMASSEUR (TM Hydro-thermo massage	\$11,000	
Jets		35
1 heated backrest		Included
MiaPlus [®] Control*	Included	
BU-Touch Control Applic	Included	
Geysair®	Included	
AromaCloud®		N/A
AromaFlow*** BAROMAF	\$950	
Illuzio Chromatherapy BCHRO6		\$925
2 nd heated backrest (WTS-	1 zone) BSHB	\$1,125

TUB Soaker	\$8,525
AromaCloud®	N/A
AromaFlow*** BAROMAF NEW	\$950
Illuzio Chromatherapy BCHRO6	\$925
WarmTouchShell [®] BWTS	\$1,125
DOT control	Included with therapy
2 nd WarmTouchShell® BWTS2	\$370

FEATURES				
Installation type			F	Freestanding
No. of bathers	* *	Imp. gallo	ns	42
US gallons	51			
INTEGRATED WASTE 8			<mark>x p.10</mark>	
	White 01, Chrome 07, Brushed Nickel 09, Polished Nickel 10, Matte White with UltraVelour finish 32			d & Included
STANDARD COLOR p. 13				
White 01			Included	
STANDARD DECK COLOR BDECKCO-XX p. 13				
White 01				Included

OPTIONS (UPCHARGE APPLICABLE)			
FINISH p.6			
UltraVelour Matte Finish (white only) BVEL2	\$850		
DECK COLOR BDECKCO-XX p.13			
Black 06 Copper 13 Crystal Rock 17	\$250		
UNIVERSAL ARMRESTS BGBGU-XX p.12			
White 01	\$750		
INTEGRATED WASTE & OVERFLOW BOVERINI-XX p.10			
Matte Black 19, Satin Brass 18	\$120		
ISLAND TUB DRAIN™** p.11			
Island Tub Drain [™] BISLDD	\$260		
Cast Iron Island Tub Drain [™] BISLDDCI	\$310		
IF REQUIRED BY CONSTRUCTION CODE			
Brass waste & overflow kit BDRCOB	\$240		
Brass waste kit BDRCB	\$60		

Don't forget that this model is available in White only with choice of deck color. Don't forget to specify the finish of the integrated * For TMU, control and faucets cannot be installed on deck of the bath.

** An Island Tub Drain[™] is required when there is **no access under** the bath. *** When ordering an AromaFlow, an Integrated waste & overflow

is mandatory (Included). Specify the finish of the waste.

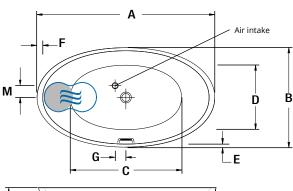
TO ORDER

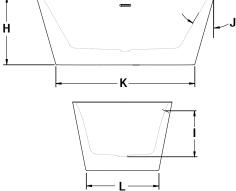




CHARISM OVAL 6436 (FREESTANDING)

INSTALLATION





White deck color		CHARIS

LETTER	DESCRIPTION	MEASURE
Α	Total length	64 1/8"
В	Total width	35 7/8"
с	Bathing well length	41 3/4"
D	Bathing well width	23 5/8"
E	Deck width	1 1/8"
F	Deck width at headrest	2"
G	Center drain to center air intake	3 7/8"
н	Total height	24 3/4"
I	Maximum water level Maximum water level with AromaFlow	15 7/8" 14 7/8"
J	Slope of backrest	31°
к	Base length	50"
L	Base width	26 1/4"
м	Center drain to center air intake	4 1/4"

Indicates heated backrest (TMU)

(indicates WarmTouchShell® position (TUB)

TECHNICAL SPECIFICATIONS

Hot water supply required	The hot water supply should be 70% or more of the bath's total water capacity.	Cutting template	# 9000006
supply required	Access to the pump must be at least 18" x 22". Standard connection is 20 A. 120 V, 60 Hz, dedicated rbine line with a Ground-Fault Circuit Interrupter (GFCI). For any additional option, a second line is	Approx. shipping weight	230 I
Turbine		Turbine power	550 V
Others	needed 15 A. 120 V, 60 Hz, dedicated line with a GFCI. Air vent necessary: 2" x 4" minimum. The Geysair [®] is located on the same side as the heated backrest. It must NOT be relocated. It must be connected to the hot water supply and be accessible (provide access). Faucet must be freestanding or wall-mounted. The turbine must be remotely installed.	Air heater	600 V
		WARRANTY	
		Controls-LED-Geysair*	5 year
	 Controls cannot be installed on the deck of the bath. The water level will be lower when an AromaFlow is installed. 	Bath & turbine*	20 year
	be installed by certified professionals only and according to our Owner's Manual as well as federal,	* Some restrictions apply www.bainultr	a.com/warranty

provincial/state and local building codes and regulations (www.bainultra.com/dealers/dealer-documentation-and-catalog).

The specifications shown indicate the outer edge dimension and the inside bathing capacity dimension measured at air jets' height. The manufacturer accepts a 1/4" [0.64 cm] variance. There are variations on each product and specifications are subject to change as we improve upon our product as required. The dimensions needed for site preparation and structure building will differ. BainUltra* assumes no responsibility for preparatory work done prior to the product being on site.

90000067 230 lb 550 W 600 W

> 5 years 20 years

ESSENCIA 6838

Essencia evokes essence—the elemental aspects of the inner being.

PRODUCT NO.

WarmTouchShell® BWTS

DOT control

MODEL	тми	TUB
Freestanding	BESPRF00T-XX	BESPRF00N-XX
THERMOMASSEUR (TM Hydro-thermo massag	\$11,035	
Jets		59
1 heated backrest & head	drest	Included
MiaPlus [®] Control*		Included
BU-Touch Control Applic	ation	Included
Geysair®	Included	
AromaCloud®** BAROMA	\$490	
AromaFlow***** BAROM	AF NEW	\$950
Illuzio Chromatherapy BCHRO6		\$925
TUB Soaker		\$7,985
AromaCloud [®] ** BAROMAC		\$490
AromaFlow***** BAROMAF NEW		\$950
Illuzio Chromatherapy BCHRO6		\$925

FEATURES				
Installation type			F	reestanding
No. of bathers	•	Inverted V		1
US gallons	67	Armrests		2
Imp. gallons	56	Grab bars (color match)		2
Raised seats	1	Footrest		1
WASTE & OVERFLOW 16" x 35" BOVER16I-XX p.10				
White 01, Chrome 07, Brushed Nickel 09, Polished Nickel 10, Oil-rubbed Bronze 11		Installe	d & Included	
STANDARD COLOR p. 13	3			
White 01				Included

OPTIONS (UPCHARGE APPLICABLE)


COLOR p.13		
Black / White 66	\$475	
FINISH p.6		
UltraVelour Matte Finish (white only) BVEL2	\$850	
CLEAR ACRYLIC GRAB BARS BGBG10-XX p.12		
With Chrome 07 or Brushed Nickel 09 inserts	\$60	
INTEGRATED WASTE & OVERFLOW BOVERIN-XX p. 10		
White 01, Chrome 07, Brushed Nickel 09, Polished Nickel 10, Matte White with UltraVelour finish 32	\$235	
Matte Black 19, Satin Brass 18	\$355	
ISLAND TUB DRAIN™*** p.11		
Island Tub Drain [™] BISLDD	\$260	
Cast Iron Island Tub Drain [™] BISLDDCI	\$310	
IF REQUIRED BY CONSTRUCTION CODE OR INSTALLED WITH ITD		
Brass waste & overflow kit**** BDRCOB	\$240	
Brass waste kit**** BDRCB	\$60	
16" x 35" Cable driven brass waste & overflow kit BOVERBR	\$240	

- Don't forget to specify the finish of the integrated waste & overflow.
 * For TMU, control must be wall-mounted. Faucets must be freestanding or wall-mounted.
 - ** The AromaCloud[®] is built into the deck (factory installed).
 - *** An Island Tub Drain™ is required when there is no access under the bath. ITD requires the Brass waste kit (BDRCB) if ordered with the Integrated waste & overflow. ITD requires the 16 x 35 Cable driven brass waste & overflow kit (BOVERBR) if ordered with the 16 x 35 waste & overflow.
 **** When ordered with integrated waste & overflow.
 - ***** When ordering an AromaFlow, an Integrated waste & overflow is mandatory (Upcharge). Specify the finish of the waste. With the AromaFlow, the included Grab Bars can not be installed.

TO ORDER

\$1,125

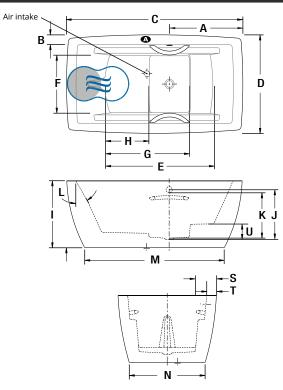
Included with therapy





ESSENCIA 6838 (FREESTANDING)

INSTALLATION



LETTER	DESCRIPTION	MEASURE
Α	Outside edge to center drain	28 1/4"
в	Deck width	3 3/4"
c	Total length	68"
D	Total width	38"
E	Bathing well length	42"
F	Bathing well width	22 3/8"
G	Bottom bathing well length	32 3/8"
н	Raised seat length	16 5/8"
I	Height from bottom of bath to top deck	26"
J	Height from bottom of drain to center of overflow	19 3/8"
к	Maximum water level (Waste & overflow 16" x 35") Maximum water level (Integrated waste & overflow) Maximum water level with AromaFlow	17 5/8" 18 9/16" 17 9/16"
L	Slope of backrest	30°
м	Base length	54 1/8"
N	Base width	29 1/4"
S	Minimum spout reach	7 3/4"
т	Outside edge to overflow	4"
U	Height of footrest	5 1/2"

AromaCloud® position
 Indicates heated backrest (TMU)
 Indicates WarmTouchShell®

position (TUB)



TECHNICAL SPECIFICATIONS

Hot water supply required	The hot water supply should be 70% or more of the bath's total water capacity.	Cutting template	# 90000057
Supply required	Access to the pump must be at least 18" x 22". Standard connection is 20 A. 120 V, 60 Hz, dedicated	Approx. shipping weight	290 lb
Turbine	line with a Ground-Fault Circuit Interrupter (GFCI). For any additional option, a second line is	Turbine power	550 W
	needed 15 A. 120 V, 60 Hz, dedicated line with a GFCI. Air vent necessary: 2" x 4" minimum.	Air heater	600 W
Others	 The Geysair® is located on the same side as the heated backrest. It must NOT be relocated. It must be connected to the hot water supply and be accessible (provide access). Faucet must be freestanding or wall-mounted The turbine must be remotely installed. TMU: Control must be wall-mounted The water level will be lower when an AromaFlow is installed. 	WARRANTY	
		Controls-LED-Geysair*	5 years
	- TUB: Dot controls are located on either sides of the AromaCloud®.	Bath & turbine*	20 years
	t be installed by certified professionals only and according to our Owner's Manual as well as federal,	* Some restrictions apply www.bainultra	a.com/warranty

Our products must be installed by certified professionals only and according to our Owner's Manual as well as federal, provincial/state and local building codes and regulations (www.bainultra.com/dealers/dealer-documentation-and-catalog).

The specifications shown indicate the outer edge dimension and the inside bathing capacity dimension measured at air jets' height. The manufacturer accepts a 1/4" [0.64 cm] variance. There are variations on each product and specifications are subject to change as we improve upon our product as required. The dimensions needed for site preparation and structure building will differ. BainUltra* assumes no responsibility for preparatory work done prior to the product being on site.

ESSENCIA DESIGN

72" x 36" x 24" (FREESTANDING)

Essencia evokes essence-the elemental aspects of the inner being.

PRODUCT NO.

MODEL	тми	TUB
Freestanding	BESSOFN0T-XX	BESSOFN0N-XX
THERMOMASSEUR (TM Hydro-thermo massag	\$10,535	
Jets		46
1 heated backrest	Included	
MiaPlus [®] Control* (not ins	Included	
BU-Touch Control Applic	Included	
Geysair®	Included	
AromaCloud®	N/A	
AromaFlow*** BAROMAF	\$950	
Illuzio Chromatherapy BCHRO6		\$925

TUB Soaker	\$7,660
AromaCloud®	N/A
AromaFlow*** BAROMAF NEW	\$950
Illuzio Chromatherapy BCHRO6	\$925
WarmTouchShell [®] BWTS	\$1,125
DOT control	Included with therapy

FEATURES				
Installation type			Freestanding	
No. of bathers	•	Imp. gallo	ns	46
US gallons	55			
INTEGRATED WASTE & OVERFLOW BOVERINI-XX p. 10				
White 01, Chrome 07, Brushed Nickel 09, Polished Nickel 10, Matte White with UltraVelour finish 32		Installe	d & Included	
STANDARD COLOR p.13				
White 01			Included	

Essencia Design 7236 with Illuzio Chromatherapy

OPTIONS (UPCHARGE APPLICABLE)

COLOR p. 15	
Black / White 66	\$475
FINISH p.6	
UltraVelour Matte Finish (white only) BVEL2	\$850
INTEGRATED WASTE & OVERFLOW BOVERINI-XX p. 10	
Matte Black 19, Satin Brass 18	\$120
ISLAND TUB DRAIN™** p.11	
Island Tub Drain™ BISLDD	\$260
Cast Iron Island Tub Drain [™] BISLDDCI	\$310
IF REQUIRED BY CONSTRUCTION CODE	
Brass waste & overflow kit BDRCOB	\$240
Brass waste kit BDRCB	\$60

Cont forget to specify the finish of the integrated waste & overflow.
* For TMU, control must be wall-mounted. Faucets must be freestanding . or wall-mounted.

** An Island Tub Drain[™] is required when there is **no access under**

the bath. *** When ordering an AromaFlow, an Integrated waste & overflow is mandatory (Included). Specify the finish of the waste.

TO ORDER

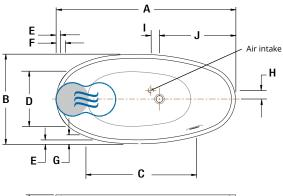


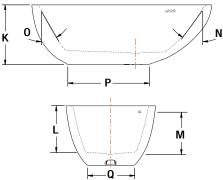




ESSENCIA DESIGN (FREESTANDING)

INSTALLATION





LETTER	DESCRIPTION	MEASURE
Α	Total length	72"
в	Total width	36"
с	Bathing well length (at jets height)	44 7/8"
D	Bathing well width (at jets height)	22 5/8"
E	Deck width (top)	1 5/8"
F	Deck width (backrest round edge)	3 1/2"
G	Deck width (side round edge)	3 1/8"
н	Center drain to center air intake (long axis)	3 1/2"
I	Center drain to center air intake (trans axis)	3 1/2"
J	Center drain to deck edge	30 1/2"
к	Bath height	24"
L	Height from bottom of drain to top of deck	19 1/4"
м	Maximum water level Maximum water level with AromaFlow	16 3/4" 13 3/4"
N	Slope	40°
0	Slope of backrest	29°
P	Base length	32 3/8"
Q	Base width	19"

Indicates heated backrest (TMU)

Indicates WarmTouchShell® position (TUB)

TECHNICAL SPECIFICATIONS

Hot water supply required	The hot water supply should be 70% or more of the bath's total water capacity.	Cutting template	# 9000007
supply required	Access to the pump must be at least 18" x 22". Standard connection is 20 A. 120 V, 60 Hz, dedicated	Approx. shipping weight	305 I
Turbine	urbine line with a Ground-Fault Circuit Interrupter (GFCI). For any additional option, a second line is	Turbine power	550 V
	needed 15 A. 120 V, 60 Hz, dedicated line with a GFCI. Air vent necessary: 2" x 4" minimum.	Air heater	600 V
Others	 The Geysair[®] is located on the same side as the heated backrest. It must NOT be relocated. It must be connected to the hot water supply and be accessible (provide access). Faucet must be freestanding or wall-mounted. The turbine must be remotely installed. TMU: Control must be wall-mounted. The water level will be lower when an AromaFlow is installed. 	WARRANTY	
		Controls-LED-Geysair*	5 year
		Bath & turbine*	20 year
Our products must	be installed by certified professionals only and according to our Owner's Manual as well as federal,	* Some restrictions apply www.bainultr	a.com/warranty

provincial/state and local building codes and regulations (www.bainultra.com/dealers/dealer-documentation-and-catalog).

The specifications shown indicate the outer edge dimension and the inside bathing capacity dimension measured at air jets' height. The manufacturer accepts a 1/4" [0.64 cm] variance. There are variations on each product and specifications are subject to change as we improve upon our product as required. The dimensions needed for site preparation and structure building will differ. BainUltra* assumes no responsibility for preparatory work done prior to the product being on site.

90000071 305 lb 550 W 600 W

> 5 years 20 years

ESSENCIA OVAL 7236

72" x 36" x 27" (FREESTANDING)

Essencia evokes essence-the elemental aspects of the inner being.



Sign

PRODUCT NO.

MODEL	тми	TUB	
Freestanding BESSOF00T-XX		BESSOF00N-XX	
THERMOMASSEUR (TM Hydro-thermo massag		\$10,995	
Jets		46	
1 heated backrest & head	Included		
MiaPlus [®] Control*	Included		
BU-Touch Control Applic	Included		
Geysair®		Included	
AromaCloud [®] ** BAROMA	\$490		
AromaFlow**** BAROMAF NEW		\$950	
Illuzio Chromatherapy BCHRO6		\$925	

TUB Soaker	\$7,960
AromaCloud [®] ** BAROMAC	\$490
AromaFlow**** BAROMAF NEW	\$950
Illuzio Chromatherapy BCHRO6	\$925
WarmTouchShell [®] BWTS	\$1,125
DOT control	Included with therapy

FEATURES				
Installation type			Freestanding	
No. of bathers	•	Inverted V		1
US gallons	61	Armrests		2
Imp. gallons	51	Grab bars (color match)		2
Raised seat	1	Footrest		Included
WASTE & OVERFLOW 16" x 35" BOVER16I-XX p.10				
White 01, Chrome 07, Brushed Nickel 09, Polished Nickel 10, Oil-rubbed Bronze 11		Installe	d & Included	
STANDARD COLOR p.13				
White 01				Included

OPTIONS (UPCHARGE APPLICABLE)	
CLEAR ACRYLIC GRAB BARS BGBG10-XX p.12	
With Chrome 07 or Brushed Nickel 09 inserts	\$60
INTEGRATED WASTE & OVERFLOW**** BOVERIN-XX p. 10	
White 01, Chrome 07, Brushed Nickel 09, Polished Nickel 10	\$235
Matte Black 19, Satin Brass 18	\$355
ISLAND TUB DRAIN™*** p.11	
Island Tub Drain™ BISLDD	\$260
Cast Iron Island Tub Drain [™] BISLDDCI	\$310
IF REQUIRED BY CONSTRUCTION CODE OR INSTALLED	VITH ITD
16" x 35" Cable driven brass waste & overflow kit ${\ensuremath{BOVERBR}}$	\$240

Don't forget that this model is available in White only. Don't forget to specify the finish of the waste & overflow.

- * For TMU, control must be wall-mounted. Faucets must be freestanding or wall-mounted.
- ** The AromaCloud® is built into the deck (factory installed). *** An Island Tub Drain™ is required when there is **no access under the bath**. ITD is compatible only with the 16" x 35" Cable driven brass waste & overflow kit.
- **** Only when ordering an AromaFlow; an Integrated waste & overflow is mandatory (Upcharge). Specify the finish of the waste.

TO ORDER

Complete the ORDER FORM in the bainultra.com/interactive-price-list or on bainultra.com/extranet or send your PO to orderdesk@bainultra.com

FOR THE INSTALLER

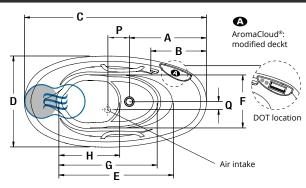


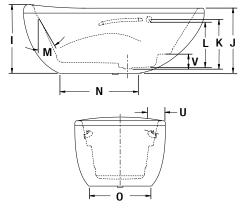




ESSENCIA OVAL 7236 (FREESTANDING)

INSTALLATION





LETTER	DESCRIPTION	MEASURE
A	Outside edge to center drain	30 1/2"
в	Outside edge to overflow	20 1/2"
с	Total length	72"
D	Total width	36"
E	Bathing well length	45 1/4"
F	Bathing well width	21"
G	Bottom bathing well length	38"
н	Raised seat length	22 5/8"
I	Total height to headrest	27 3/8"
J	Height from bottom of bath to top deck	26"
к	Height from bottom of drain to center of overflow	18 3/8"
L	Maximum water level (Waste & overflow 16" x 35") Maximum water level with AromaFlow	16 5/8" 16 9/16"
м	Slope of backrest	30°
N	Base length	32 3/8"
0	Base width	19"
P	Center drain to center air intake	7 7/16"
Q	Center drain to center air intake	2 1/2"
U	Minimum spout reach	6 3/8"
v	Height of footrest	5 1/2"

AromaCloud[®] position Indicates heated backrest (TMU) Indicates WarmTouchShell[®] position (TUB)

TECHNICAL SPECIFICATIONS # 90000056 Hot water **Cutting template** The hot water supply should be 70% or more of the bath's total water capacity. supply required 305 lb Approx. shipping weight Access to the pump must be at least 18" x 22". Standard connection is 20 A. 120 V, 60 Hz, dedicated Ine with a Ground-Fault Circuit Interrupter (GFCI). For any additional option, a second line is needed 15 A. 120 V, 60 Hz, dedicated line with a GFCI. Air vent necessary: 2" x 4" minimum. Turbine Turbine power 550 W Air heater 600 W - The Geysair® is located on the same side as the heated backrest. It must NOT be relocated. It must be connected to the hot water supply and be accessible (provide access). - Faucet must be freestanding or wall-mounted. - The turbine must be **remotely installed**. - TMU: Control must be wall-mounted. - The water level will be lower when an AromaFlow is installed. WARRANTY Others Controls-LED-Geysair* 5 years TUB: Dot controls are located on the side of the AromaCloud[®]. Bath & turbine* 20 years * Some restrictions apply | www.bainultra.com/warranty

Our products must be installed by certified professionals only and according to our Owner's Manual as well as federal, provincial/state and local building codes and regulations (www.bainultra.com/dealers/dealer-documentation-and-catalog).

The specifications shown indicate the outer edge dimension and the inside bathing capacity dimension measured at air jets' height. The manufacturer accepts a 1/4" [0.64 cm] variance. There are variations on each product and specifications are subject to change as we improve upon our product as required. The dimensions needed for site preparation and structure building will differ. BainUltra* assumes no responsibility for preparatory work done prior to the product being on site.

ESTHESIA 6436

64" x 36" x 25" (FREESTANDING)

Esthesia, the new expression of beauty in the world of therapeutic baths. Neoclassically inspired Esthesia baths boast clean, purely geometric designs. Their elegant, luxurious pedigree means they're right at home in almost any cultural or architectural setting.



MODEL	тми	TUB	
Freestanding	BEA3RF00T-XX	BEA3RF00N-XX	
THERMOMASSEUR (TMU) Hydro-thermo massage • Air jet system		\$9,510	
Jets		38	
1 heated backrest		Included	
MiaPlus [®] Control		Included	
BU-Touch Control Application BUTOUCH		\$430	
Geysair®		Included	
AromaCloud [®] * BAROMAC		\$490	
AromaFlow*** BAROMAF NEW		\$950	
Illuzio Chromatherapy BCHRO6		\$925	
2 nd heated backrest (WTS-1 zone) BSHB		\$1,125	

TUB Soaker	\$6,900
AromaCloud®* BAROMAC	\$490
AromaFlow*** BAROMAF NEW	\$950
Illuzio Chromatherapy BCHRO6	\$925
WarmTouchShell [®] BWTS	\$1,125
DOT control	Included with therapy
2 nd WarmTouchShell® BWTS2	\$370

FEATURES Installation type Freestanding **†** Imp. gallons No. of bathers 49 US gallons 59 **INTEGRATED WASTE & OVERFLOW BOVERINI-XX** p. 10 White 01, Chrome 07, Brushed Nickel 09, Polished Nickel 10, Matte White with Installed & Included UltraVelour finish 32 STANDARD COLOR p.13 Included White 01

OPTIONS (UPCHARGE APPLICABLE)

COLOR p.13	
Black / White 66	\$835
FINISH p.6	
UltraVelour Matte Finish (white only) BVEL3	\$1,025
UNIVERSAL ARMRESTS BGBGU-XX p.12	
White 01	\$750
INTEGRATED WASTE & OVERFLOW BOVERINI-XX p.10	
Matte Black 19, Satin Brass 18	\$120
ISLAND TUB DRAIN™** p.11	
Island Tub Drain™ BISLDD	\$260
Cast Iron Island Tub Drain [™] BISLDDCI	\$310
IF REQUIRED BY CONSTRUCTION CODE	
Brass waste & overflow kit BDRCOB	\$240
Brass waste kit BDRCB	\$60

Don't forget to specify the finish of the integrated waste & overflow. * The AromaCloud® is built into the deck (factory installed). ** An Island Tub Drain™ is required when there is no access under

the bath. *** When ordering an AromaFlow, an Integrated waste & overflow

is mandatory (Included). Specify the finish of the waste.

TO ORDER



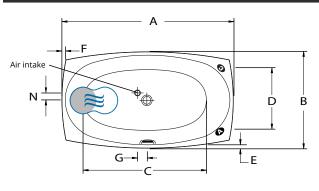


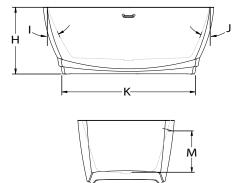




ESTHESIA 6436 (FREESTANDING)

INSTALLATION





LETTER	DESCRIPTION	MEASURE
А	Total length	64"
в	Total width	36"
с	Bathing well length	47 3/8"
D	Bathing well width	23"
E	Deck width	1 5/8"
F	Deck width at headrest	1 5/8"
G	Center drain to center air intake	3 1/2"
н	Total height	25"
I	Slope of backrest	26°
J	Slope of backrest	21°
к	Base length	49 5/8"
L	Base width	23 7/8"
М	Maximum water level Maximum water level with AromaFlow	15 7/8" 15 1/8"
N	Center drain to center air intake	2 3/4"

AromaCloud® position

Control position when factory-installed (Mia® or DOT)

Indicates heated backrest (TMU)

Indicates WarmTouchShell® position (TUB)

TECHNICAL	CDECIE	ICATION
TECHNICAL	- SPECIF	ICATION


Hot water supply required	The hot water supply should be 70% or more of the bath's total water capacity.	Cutting template	# 90000066
supply required	Access to the summary south to at least 10% of 20% Standard sourcesting in 20.4, 400 M, CO.Ha. do disctored	Approx. shipping weight	240 lb
Turbine	Access to the pump must be at least 18" x 22". Standard connection is 20 A. 120 V, 60 Hz , dedicated line with a Ground-Fault Circuit Interrupter (GFCI). For any additional option, a second line is	Turbine power	550 W
	needed 15 A. 120 V, 60 Hz, dedicated line with a GFCI. Air vent necessary: 2" x 4" minimum.	Air heater	600 W
 The Geysair® is located on the same side as the heated backrest. It must NOT be relocated. It must be connected to the hot water supply and be accessible (provide access). 		WARRANTY	
Others	 Faucet must be freestanding or wall-mounted. The turbine must be remotely installed. 	Controls-LED-Geysair*	5 years
	- The water level will be lower when an AromaFlow is installed.	Bath & turbine*	20 years
	be installed by certified professionals only and according to our Owner's Manual as well as federal, d local building codes and regulations (www.bainultra.com/dealers/dealer-documentation-and-catalog).	* Some restrictions apply www.bainult	ra.com/warranty

The specifications shown indicate the outer edge dimension and the inside bathing capacity dimension measured at air jets' height. The manufacturer accepts a 1/4" [0.64 cm] variance. There are variations on each product and specifications are subject to change as we improve upon our product as required. The dimensions needed for site preparation and structure building will differ. BainUltra* assumes no responsibility for preparatory work done prior to the product being on site.

EVANESCENCE 5936

59" x 36" x 28" (FREESTANDING)

Evanescence means "state of transformation." The collection is an invitation to turn your relaxation space into a sanctuary of luxury and wellness.



MODEL	тми	TUB
Freestanding	BEVFOF00T-XX	BEVFOF00N-XX
THERMOMASSEUR (TMU) Hydro-thermo massage • Air jet system		\$9,325
Jets		35
1 heated backrest & headrest		Included
MiaPlus [®] Control*		Included
BU-Touch Control Application		Included
Geysair®		Included
AromaCloud®		N/A
AromaFlow*** BAROMAF NEW		\$950
Illuzio Chromatherapy BCHRO6		\$925
TUD		

TUB Soaker	\$6,735
AromaCloud®	N/A
AromaFlow*** BAROMAF NEW	\$950
Illuzio Chromatherapy BCHRO6	\$925
WarmTouchShell® BWTS	\$1,125
DOT control	Included with therapy

FEATURES				
Installation type	Installation type		F	reestanding
No. of bathers	•	Imp. gallo	ns	41
US gallons	49	Raised headrest		1
INTEGRATED WASTE & OVERFLOW BOVERINI-XX p. 10				
White 01, Chrome 07, Brushed Nickel 09, Polished Nickel 10, Matte White with UltraVelour finish 32		Installe	d & Included	
STANDARD COLOR p.13				
White 01				Included

OPTIONS (UPCHARGE APPLICABLE)	
COLOR p.13	
Black / White 66	\$475
FINISH p.6	
UltraVelour Matte Finish (white only) BVEL2	\$850
UNIVERSAL ARMRESTS BGBGU-XX p.12	
White 01	\$750
INTEGRATED WASTE & OVERFLOW BOVERINI-XX p.10	
Matte Black 19, Satin Brass 18	\$120
ISLAND TUB DRAIN™** p.11	
Island Tub Drain™ BISLDD	\$260
Cast Iron Island Tub Drain [™] BISLDDCI	\$310
IF REQUIRED BY CONSTRUCTION CODE	
Brass waste & overflow kit BDRCOB	\$240
Brass waste kit BDRCB	\$60

Don't forget to specify the **finish of the integrated waste & overflow**. * For TMU, control must be wall-mounted. Faucets must be freestanding or wall-mounted.

- ** An Island Tub Drain[™] is required when there is **no access under**
- the bath. *** When ordering an AromaFlow, an Integrated waste & overflow is mandatory (Included). Specify the finish of the waste.

TO ORDER



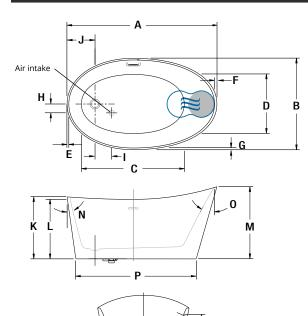






EVANESCENCE 5936 (FREESTANDING)

INSTALLATION



Q

LETTER	DESCRIPTION	MEASURE
Α	Total length	59"
в	Total width	36"
с	Bathing well length	41 1/2"
D	Bathing well width	23 7/8"
E	Deck width at drain end	1"
F	Deck width at headrest	1 1/8"
G	Deck width	1 1/8"
н	Center bath drain to air intake	3 1/2"
I	Center bath drain to air intake	6 1/2"
J	Outside edge to center bath drain	11"
к	Total height	24 1/2"
L	Minimum height of bath	23 1/2"
м	Total height to headrest	28 1/2"
N	Slope at drain end	12°
0	Slope of backrest	31°
Р	Base length	47 3/8"
Q	Base width	26 7/8"
R	Maximum water level Maximum water level with AromaFlow	15 7/8" 15 5/16"

Indicates heated backrest (TMU)

 $\mathop{\gtrless}$ Indicates WarmTouchShell® position (TUB)

TEC	CHNICA	L SPEC	IFICATI	ONS

Hot water supply required	The hot water supply should be 70% or more of the bath's total water capacity.	Cutting template	# 90000069
	Access to the pump must be at least 18" x 22". Standard connection is 20 A. 120 V, 60 Hz, dedicated	Approx. shipping weight	220 lb
Turbine	line with a Ground-Fault Circuit Interrupter (GFCI). For any additional option, a second line is	Turbine power	550 W
	needed 15 A. 120 V, 60 Hz, dedicated line with a GFCI. Air vent necessary: 2" x 4" minimum.	Air heater	600 W
Others	 The Geysair[®] is located on the same side as the heated backrest. It must NOT be relocated. It must be connected to the hot water supply and be accessible (provide access). Faucet must be freestanding or wall-mounted. The turbine must be remotely installed. Controls cannot be installed on the bath. The water level will vary when an AromaFlow is installed. 	WARRANTY	
		Controls-LED-Geysair*	5 years
		Bath & turbine*	20 years
Our products must	be installed by certified professionals only and according to our Owner's Manual as well as federal,	* Some restrictions apply www.bainultr	a.com/warranty

provincial/state and local building codes and regulations (www.bainultra.com/dealers/dealer-documentation-and-catalog).

R

The specifications shown indicate the outer edge dimension and the inside bathing capacity dimension measured at air jets' height. The manufacturer accepts a 1/4" [0.64 cm] variance. There are variations on each product and specifications are subject to change as we improve upon our product as required. The dimensions needed for site preparation and structure building will differ. BainUltra* assumes no responsibility for preparatory work done prior to the product being on site.

EVANESCENCE 6634

66" x 34" x 28" (FREESTANDING)

Evanescence means "state of transformation." The collection is an invitation to turn your relaxation space into a sanctuary of luxury and wellness.



MODEL	тми	тив
Freestanding	BEVKRF00T-XX	BEVKRF00N-XX
THERMOMASSEUR (TM Hydro-thermo massag	\$10,420	
Jets		38
1 heated backrest & head	drest	Included
MiaPlus [®] Control*	Included	
BU-Touch Control Applic	Included	
Geysair®	Included	
AromaCloud®		N/A
AromaFlow*** BAROMAF	\$950	
Illuzio Chromatherapy BCHRO6		\$925
2 nd heated backrest (WTS-	\$1,125	

TUB Soaker	\$7,800
AromaCloud®	N/A
AromaFlow*** BAROMAF NEW	\$950
Illuzio Chromatherapy BCHRO6	\$925
WarmTouchShell [®] BWTS	\$1,125
DOT control	Included with therapy
2 nd WarmTouchShell [®] BWTS2	\$370

FEATURES				
Installation type			Freestanding	
No. of bathers	* *	Imp. gallo	ns	46
US gallons	55	Raised hea	adrests	2
INTEGRATED WASTE & OVERFLOW BOVERINI-XX p. 10				
White 01, Chrome 07, Brushed Nickel 09, Polished Nickel 10, Matte White with UltraVelour finish 32			Installe	d & Included
STANDARD COLOR p.13				
White 01				Included

OPTIONS (UPCHARGE APPLICABLE)

COLOR p.13		
Black / White 66	\$475	
FINISH p.6		
UltraVelour Matte Finish (white only) BVEL2	\$850	
UNIVERSAL ARMRESTS BGBGU-XX p.12		
White 01	\$750	
INTEGRATED WASTE & OVERFLOW BOVERINI-XX p. 10		
Matte Black 19, Satin Brass 18	\$120	
ISLAND TUB DRAIN™** p.11		
Island Tub Drain [™] BISLDD	\$260	
Cast Iron Island Tub Drain [™] BISLDDCI	\$310	
IF REQUIRED BY CONSTRUCTION CODE		
Brass waste & overflow kit BDRCOB	\$240	
Brass waste kit BDRCB	\$60	

Don't forget to specify the finish of the integrated waste & overflow. * For TMU, control must be wall-mounted. Faucets must be freestanding or wall-mounted.

- ** An Island Tub Drain[™] is required when there is **no access under**
- the bath. *** When ordering an AromaFlow, an Integrated waste & overflow in Integrated waste.

TO ORDER

Complete the ORDER FORM in the bainultra.com/interactive-price-list or on bainultra.com/extranet or send your PO to orderdesk@bainultra.com



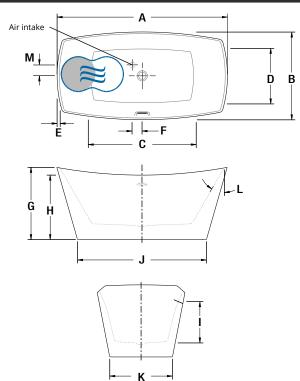
Signature





EVANESCENCE 6634 (FREESTANDING)

INSTALLATION



North North

LETTER	DESCRIPTION	MEASURE
Α	Total length	66"
в	Total width	34"
с	Bathing well length	41 7/8"
D	Bathing well width	21 1/2"
E	Deck width	1 1/4"
F	Center drain to center air intake	3 7/8"
G	Total height to headrest	28"
н	Minimum height to center	25"
I	Maximum water level Maximum water level with AromaFlow	15 7/8" 15 5/16"
J	Base length	50"
к	Base width	24 1/4"
L	Slope of backrest	31°
м	Center drain to center air intake	4 1/4"

Indicates heated backrest (TMU)

(Indicates WarmTouchShell® position (TUB)

TECHNICAL SPECIFICATIONS

Hot water supply required	The hot water supply should be 70% or more of the bath's total water capacity.	Cutting template	# 9000006
supply required	Access to the pump must be at least 18" x 22". Standard connection is 20 A. 120 V, 60 Hz, dedicated line with a Ground-Fault Circuit Interrupter (GFCI). For any additional option, a second line is	Approx. shipping weight	230
Turbine		Turbine power	550 \
	needed 15 A. 120 V, 60 Hz, dedicated line with a GFCI. Air vent necessary: 2" x 4" minimum. - The Geysair® is located on the same side as the heated backrest. It must NOT be relocated. It must be connected to the hot water supply and be accessible (provide access). - Faucet must be freestanding or wall-mounted. - The turbine must be remotely installed. - Controls cannot be installed on the back of the bath. - The water level will vary when an AromaFlow is installed.	Air heater	600 \
Others - Faucet - The tur - Control		WARRANTY	
		Controls-LED-Geysair*	5 year
		Bath & turbine*	20 year
	t be installed by certified professionals only and according to our Owner's Manual as well as federal,	* Some restrictions apply www.bainultr	a.com/warranty

provincial/state and local building codes and regulations (www.bainultra.com/dealers/dealer-documentation-and-catalog).

The specifications shown indicate the outer edge dimension and the inside bathing capacity dimension measured at air jets' height. The manufacturer accepts a 1/4" [0.64 cm] variance. There are variations on each product and specifications are subject to change as we improve upon our product as required. The dimensions needed for site preparation and structure building will differ. BainUltra* assumes no responsibility for preparatory work done prior to the product being on site.

90000065 230 lb 550 W 600 W

> 5 years 20 years

EVANESCENCE OVAL 6636

66" x 36" x 28" (FREESTANDING)

Evanescence means "state of transformation." The collection is an invitation to turn your relaxation space into a sanctuary of luxury and wellness.



MODEL	тми	TUB
Freestanding	BEVLOF00T-XX	BEVLOF00N-XX
THERMOMASSEUR (TM Hydro-thermo massag	\$10,420	
Jets		35
1 heated backrest & head	drest	Included
MiaPlus [®] Control*	Included	
BU-Touch Control Applic	Included	
Geysair®		Included
AromaCloud®		N/A
AromaFlow*** BAROMAF	\$950	
Illuzio Chromatherapy BCHRO6		\$925
2 nd heated backrest (WTS-	\$1,125	

TUB Soaker	\$7,800
AromaCloud®	N/A
AromaFlow*** BAROMAF NEW	\$950
Illuzio Chromatherapy BCHRO6	\$925
WarmTouchShell [®] BWTS	\$1,125
DOT control	Included with therapy
2 nd WarmTouchShell [®] BWTS2	\$370

FEATURES				
Installation type		Freestanding		
No. of bathers	* *	Imp. gallo	ns	42
US gallons	51	Raised hea	adrests	2
INTEGRATED WASTE & OVERFLOW BOVERINI-XX p. 10				
White 01, Chrome 07, Brushed Nickel 09, Polished Nickel 10, Matte White with UltraVelour finish 32		Installe	d & Included	
STANDARD COLOR p.13				
White 01			Included	

OPTIONS (UPCHARGE APPLICABLE)

COLOR p.13		
Black / White 66	\$475	
FINISH p.6		
UltraVelour Matte Finish (white only) BVEL2	\$850	
UNIVERSAL ARMRESTS BGBGU-XX p.12		
White 01	\$750	
INTEGRATED WASTE & OVERFLOW BOVERINI-XX p. 10		
Matte Black 19, Satin Brass 18	\$120	
ISLAND TUB DRAIN™** p.11		
Island Tub Drain [™] BISLDD	\$260	
Cast Iron Island Tub Drain™ BISLDDCI	\$310	
IF REQUIRED BY CONSTRUCTION CODE		
Brass waste & overflow kit BDRCOB	\$240	
Brass waste kit BDRCB	\$60	

Don't forget to specify the finish of the integrated waste & overflow. * For TMU, control must be wall-mounted. Faucets must be freestanding or wall-mounted.

- ** An Island Tub Drain[™] is required when there is **no access under**
- is mandatory (Included). Specify the finish of the waste.

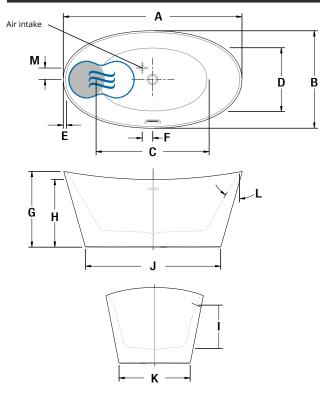
TO ORDER





EVANESCENCE OVAL 6636 (FREESTANDING)

INSTALLATION



LETTER	DESCRIPTION	MEASURE
А	Total length	66"
В	Total width	36"
с	Bathing well length	41 3/4"
D	Bathing well width	23 5/8"
E	Deck width	1 1/4"
F	Center drain to center air intake	3 7/8"
G	Total height to headrest	28"
н	Minimum height to center	25"
I	Maximum water level Maximum water level with AromaFlow	15 7/8" 15 5/16"
J	Base length	50"
к	Base width	26 1/4"
L	Slope of backrests	31°
м	Center drain to center air intake	4 1/4"

Indicates heated backrest (TMU)

(Indicates WarmTouchShell® position (TUB)

TECHNICAL SPECIFICATIONS

Hot water	The hot water supply should be 70% or more of the bath's total water capacity.	Cutting template	# 90000064
supply required		Approx. shipping weight	230 lb
Turbine	Access to the pump must be at least 18" x 22". Standard connection is 20 A. 120 V, 60 Hz , dedicated line with a Ground-Fault Circuit Interrupter (GFCI). For any additional option, a second line is	Turbine power	550 W
	needed 15 A. 120 V, 60 Hz, dedicated line with a GFCI. Air vent necessary: 2" x 4" minimum.	Air heater	600 W
 The Geysair[®] is located on the same side as the heated backrest. It must NOT be relocated. It must be connected to the hot water supply and be accessible (provide access). 	WARRANTY		
Others	hers - Faucet must be freestanding or wall-mounted. - The turbine must be remotely installed .	Controls-LED-Geysair*	5 years
	 Controls cannot be installed on the bath. The water level will vary when an AromaFlow is installed. 	Bath & turbine*	20 years


provincial/state and local building codes and regulations (www.bainultra.com/dealers/dealer-documentation-and-catalog).

The specifications shown indicate the outer edge dimension and the inside bathing capacity dimension measured at air jets' height. The manufacturer accepts a 1/4" [0.64 cm] variance. There are variations on each product and specifications are subject to change as we improve upon our product as required. The dimensions needed for site preparation and structure building will differ. BainUltra* assumes no responsibility for preparatory work done prior to the product being on site.

EVANESCENCE OVAL 7440

74" x 40" x 28" (FREESTANDING)

Evanescence means "state of transformation." The collection is an invitation to turn your relaxation space into a sanctuary of luxury and wellness.



MODEL	тми	TUB
Freestanding	BEVUOF00T-XX	BEVUOF00N-XX
THERMOMASSEUR (TM Hydro-thermo massag	\$10,685	
Jets		41
1 heated backrest & head	Included	
MiaPlus [®] Control*	Included	
BU-Touch Control Applic	Included	
Geysair®	Included	
AromaCloud®	N/A	
AromaFlow*** BAROMAF	\$950	
Illuzio Chromatherapy BCHRO6		\$925
2 nd heated backrest (WTS-1 zone) BSHB		\$1,125

TUB Soaker	\$8,205
AromaCloud®	N/A
AromaFlow*** BAROMAF NEW	\$950
Illuzio Chromatherapy BCHRO6	\$925
WarmTouchShell [®] BWTS	\$1,125
DOT control	Included with therapy
2 nd WarmTouchShell [®] BWTS2	\$370

FEATURES				
Installation type			Freestanding	
No. of bathers	* *	Imp. gallo	ns	57
US gallons	68	Raised hea	adrests	2
INTEGRATED WASTE & OVERFLOW BOVERINI-XX p. 10				
White 01, Chrome 07, Brushed Nickel 09, Polished Nickel 10, Matte White with UltraVelour finish 32		Installe	d & Included	
STANDARD COLOR p.13				
White 01			Included	

OPTIONS (UPCHARGE APPLICABLE)

COLOR p.13		
Black / White 66	\$475	
FINISH p.6		
UltraVelour Matte Finish (white only) BVEL2	\$850	
UNIVERSAL ARMRESTS BGBGU-XX p.12		
White 01	\$750	
INTEGRATED WASTE & OVERFLOW BOVERINI-XX p. 10		
Matte Black 19, Satin Brass 18	\$120	
ISLAND TUB DRAIN™** p.11		
Island Tub Drain [™] BISLDD	\$260	
Cast Iron Island Tub Drain [™] BISLDDCI	\$310	
IF REQUIRED BY CONSTRUCTION CODE		
Brass waste & overflow kit BDRCOB	\$240	
Brass waste kit BDRCB	\$60	

Don't forget to specify the finish of the integrated waste & overflow. * For TMU, control must be wall-mounted. Faucets must be freestanding or wall-mounted.

- ** An Island Tub Drain[™] is required when there is **no access under**
- the bath. *** When ordering an AromaFlow, an Integrated waste & overflow in the background of the waste. is mandatory (Included). Specify the finish of the waste.

TO ORDER

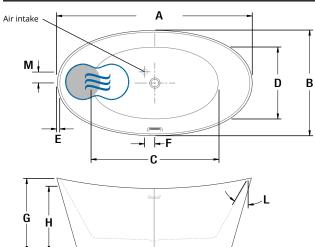


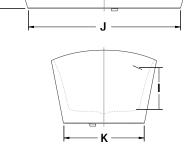




EVANESCENCE OVAL 7440 (FREESTANDING)

INSTALLATION







LETTER	DESCRIPTION	MEASURE
Α	Total length	74"
в	Total width	40"
с	Bathing well length	49 1/2"
D	Bathing well width	27 5/8"
E	Deck width	1 1/4"
F	Center drain to center air intake	3 7/8"
G	Total height to headrest	28"
н	Minimum height to center	24"
I	Maximum water level Maximum water level with AromaFlow	15 7/8" 15 5/16"
J	Base length	58"
к	Base width	30 5/8"
L	Slope of backrests	29°
м	Center drain to center air intake	4 1/4"

Indicates heated backrest (TMU)

(Indicates WarmTouchShell® position (TUB)

TECHNICAL SPECIFICATIONS

Hot water supply required	The hot water supply should be 70% or more of the bath's total water capacity.	Cutting template	# 90000074
supply required	Access to the pump must be at least 18" x 22". Standard connection is 20 A. 120 V, 60 Hz, dedicated	Approx. shipping weight	260 lb
Turbine	line with a Ground-Fault Circuit Interrupter (GFCI). For any additional option, a second line is	Turbine power	550 W
	needed 15 A. 120 V, 60 Hz, dedicated line with a GFCI. Air vent necessary: 2" x 4" minimum. - The Geysair® is located on the same side as the heated backrest. It must NOT be relocated. It must be connected to the hot water supply and be accessible (provide access). - Faucet must be freestanding or wall-mounted. - The turbine must be remotely installed.	Air heater	600 W
		WARRANTY	
Others		Controls-LED-Geysair*	5 years
	 Controls cannot be installed on the bath. The water level will vary when an AromaFlow is installed. 	Bath & turbine*	20 years
	be installed by certified professionals only and according to our Owner's Manual as well as federal,	* Some restrictions apply www.bainulti	a.com/warranty

provincial/state and local building codes and regulations (www.bainultra.com/dealers/dealer-documentation-and-catalog).

The specifications shown indicate the outer edge dimension and the inside bathing capacity dimension measured at air jets' height. The manufacturer accepts a 1/4" [0.64 cm] variance. There are variations on each product and specifications are subject to change as we improve upon our product as required. The dimensions needed for site preparation and structure building will differ. BainUltra* assumes no responsibility for preparatory work done prior to the product being on site.

LIBRA 6632

66" x 32" x 23" (FREESTANDING)

Libra's symmetrical lines and universal look will be a perfect fit in any style bathroom. The identical soft slope of the interior walls brings comfort and relaxation for one or two bathers.



MODEL	тми	TUB
Freestanding	BLIIRF00T-XX	BLIIRF00N-XX
THERMOMASSEUR (TMU) Hydro-thermo massage • Air jet system		\$8,850
Jets		42
1 heated backrest	Included	
MiaPlus [®] Control* (not ins	Included	
BU-Touch Control Applic	Included	
Geysair®		Included
AromaCloud®		N/A
AromaFlow*** BAROMAF NEW		\$950
Illuzio Chromatherapy BCHRO6		\$925
2 nd heated backrest (WTS-1 zone) BSHB		\$1,125

TUB Soaker	\$6,500
AromaFlow*** BAROMAF NEW	\$950
Illuzio Chromatherapy BCHRO6	\$925
WarmTouchShell [®] BWTS	\$1,125
DOT control	Included with therapy
2 nd WarmTouchShell [®] BWTS2	\$370

FEATURES				
Installation type			F	reestanding
No. of bathers	* *	Imp. gallo	ns	52
US gallons	63	63		
INTEGRATED WASTE & OVERFLOW BOVERINI-XX p. 10				
White 01, Chrome 07, Brushed Nickel 09, Polished Nickel 10, Matte White with UltraVelour finish 32		Installe	d & Included	
STANDARD COLOR p.13				
White 01			Included	

OPTIONS (UPCHARGE APPLICABLE)

COLOR p.13		
Black / White 66	\$475	
FINISH p.6		
UltraVelour Matte Finish (white only) BVEL2	\$850	
UNIVERSAL ARMRESTS BGBGU-XX p.12		
White 01	\$750	
INTEGRATED WASTE & OVERFLOW BOVERINI-XX p. 10		
Matte Black 19, Satin Brass 18	\$120	
ISLAND TUB DRAIN™** p.11		
Island Tub Drain [™] BISLDD	\$260	
Cast Iron Island Tub Drain™ BISLDDCI	\$310	
IF REQUIRED BY CONSTRUCTION CODE		
Brass waste & overflow kit BDRCOB	\$240	
Brass waste kit BDRCB	\$60	

Don't forget to specify the finish of the integrated waste & overflow.
 * Control must be wall-mounted. Faucets must be freestanding or wall-mounted.

- or wall-mounted.
 ** An Island Tub Drain™ is recommended when there is no access under the bath.
- *** When ordering an AromaFlow, an Integrated waste & overflow is mandatory (Included). Specify the finish of the waste.

TO ORDER

Complete the ORDER FORM in the bainultra.com/interactive-price-list or on bainultra.com/extranet or send your PO to orderdesk@bainultra.com

FOR THE INSTALLER

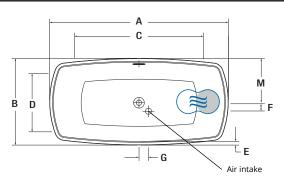


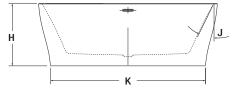




LIBRA 6632 (FREESTANDING)

INSTALLATION







LETTER	DESCRIPTION	MEASURE
Α	Total length	66"
в	Total width	32"
с	Bathing well length	47 1/2"
D	Bathing well width	21 1/2"
E	Deck width	1 3/8"
F	Center waste to air intake (side)	3 1/8"
G	Center waste to air intake (front)	3 1/2"
н	Total height	23"
I	Maximum water level Maximum water level with AromaFlow	16 3/8" 14 3/4"
J	Slope of backrests	26°
к	Base length	57 1/4"
L	Base width	26 1/4"
м	The outer edge to center of waste	16 3/8"
N	Height from drain to floor	3 1/2"

Indicates heated backrest (TMU)

Indicates WarmTouchShell[®] position (TUB)

TECHNICAL SPECIFICATIONS

Hot water	The hot water supply should be 70% or more of the bath's total water capacity.	Cutting template	# 9000082
supply required	Turbine is remotely installed; access to to the pump must be at least 18" x 22". Standard connection is 20 A. 120 V, 60 Hz, dedicated line with a Ground-Fault Circuit Interrupter (GFCI). For any additional	Approx. shipping weight	240 lb
Turbine		Turbine power	550 W
	option, a second line is needed 15 A. 120 V, 60 Hz, dedicated line with a GFCI. Air vent necessary: 2" x 4" minimum.	Air heater	600 W
	The Geysair® is located on the same side as the heated backrest. It must NOT be relocated. It must be connected to the hot water supply and be accessible (provide access). Faucet must be freestanding or wall-mounted. The turbine must be remotely installed. Controls cannot be installed on the deck of the bath.	WARRANTY	
Others		Controls-LED-Geysair*	5 years
others		Bath & turbine*	20 years
	- The water level will be lower when an AromaFlow is installed.	* Some restrictions apply www.bainult	ra.com/warranty

Our products must be installed by certified professionals only and according to our Owner's Manual as well as tederal, provincial/state and local building codes and regulations (www.bainultra.com/dealers/dealer-documentation-and-catalog).

The specifications shown indicate the outer edge dimension and the inside bathing capacity dimension measured at air jets' height. The manufacturer accepts a 1/4" [0.64 cm] variance. There are variations on each product and specifications are subject to change as we improve upon our product as required. The dimensions needed for site preparation and structure building will differ. BainUltra* assumes no responsibility for preparatory work done prior to the product being on site.

LIBRA AURORA 6634

66" x 34" x 24" (FREESTANDING)

Libra's symmetrical lines and universal look will be a perfect fit in any style bathroom. The identical soft slope of the interior walls brings comfort and relaxation for one or two bathers.

PRODUCT NO.

MODEL	тми	TUB
Freestanding	BLAKOF00T-XX	BLAKOF00N-XX
THERMOMASSEUR (TMU) Hydro-thermo massage • Air jet system		\$9,330
Jets		40
1 heated backrest		Included
MiaPlus [®] Control* (not ins	Included	
BU-Touch Control Applic	Included	
Geysair®		Included
AromaCloud®	N/A	
AromaFlow*** BAROMAF	\$950	
Illuzio Chromatherapy BCHRO6		\$925
2 nd heated backrest (WTS-1 zone) BSHB		\$1,125

TUB Soaker	\$6,980
AromaFlow*** BAROMAF NEW	\$950
Illuzio Chromatherapy BCHRO6	\$925
WarmTouchShell® BWTS	\$1,125
DOT control	Included with therapy
2 nd WarmTouchShell [®] BWTS2	\$370

FEATURES				
Installation type			F	reestanding
No. of bathers	* *	Imp. gallo	ns	48
US gallons	58			
INTEGRATED WASTE & OVERFLOW BOVERINI-XX p. 10				
White 01, Chrome 07, Brushed Nickel 09, Polished Nickel 10, Matte White with UltraVelour finish 32		Installe	d & Included	
STANDARD COLOR p.13				
White 01				Included

OPTIONS (UPCHARGE APPLICABLE)

COLOR p.13		
Black / White 66	\$475	
FINISH p.6		
UltraVelour Matte Finish (white only) BVEL2	\$850	
UNIVERSAL ARMRESTS BGBGU-XX p.12		
White 01	\$750	
INTEGRATED WASTE & OVERFLOW BOVERINI-XX p.10		
Matte Black 19, Satin Brass 18	\$120	
ISLAND TUB DRAIN™** p.11		
Island Tub Drain [™] BISLDD	\$260	
Cast Iron Island Tub Drain [™] BISLDDCI	\$310	
IF REQUIRED BY CONSTRUCTION CODE		
Brass waste & overflow kit BDRCOB	\$240	
Brass waste kit BDRCB	\$60	

Don't forget to specify the finish of the integrated waste & overflow. ¥ * Control must be wall-mounted. Faucets must be freestanding or wall-mounted.

- ** An Island Tub Drain™ is recommended when there is **no access under** the bath.
- *** When ordering an AromaFlow, an Integrated waste & overflow is mandatory (Included). Specify the finish of the waste.

TO ORDER

Complete the ORDER FORM in the bainultra.com/interactive-price-list or on bainultra.com/extranet or send your PO to orderdesk@bainultra.com

FOR THE INSTALLER SCAN

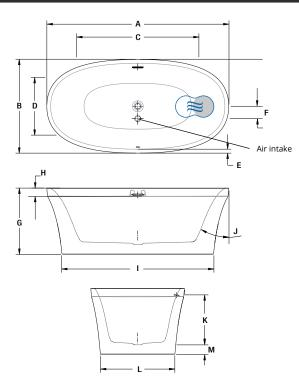






LIBRA AURORA 6634 (FREESTANDING)

INSTALLATION



LETTER	DESCRIPTION	MEASURE
A	Total length	66"
в	Total width	34"
с	Bathing well length	44 1/16"
D	Bathing well width	21"
E	Deck width	1 7/16"
F	Center waste to air intake (side)	4 1/2"
G	Maximum total height	24"
н	Height of deck upper lip	3"
I	Base length	55"
J	Slope of backrests	30°
к	Maximum water level Maximum water level with AromaFlow	17 5/16" 15 15/16"
L	Base width	27"
м	Height from drain to floor	3 1/2"

Indicates heated backrest (TMU)

(indicates WarmTouchShell® position (TUB)

TECHNICAL SP	ECIFICATIONS		
Hot water supply required	The hot water supply should be 70% or more of the bath's total water capacity.	Cutting template	# 90000087
supply required	Turbing is remetaly installed: access to to the nume must be at least 10" x 22". Standard connection	Approx. shipping weight	230 lb
Turbine	Turbine is remotely installed; access to to the pump must be at least 18" x 22". Standard connection is 20 A. 120 V, 60 Hz, dedicated line with a Ground-Fault Circuit Interrupter (GFCI). For any additional	Turbine power	550 W
	option, a second line is needed 15 A. 120 V, 60 Hz, dedicated line with a GFCI. Air vent necessary: 2" x 4" minimum.	Air heater	600 W
	- The Geysair® is located on the same side as the heated backrest. It must NOT be relocated . It must be connected to the hot water supply and be accessible (provide access). - Faucet must be remetely installed . - The turbine must be remetely installed . - Controls cannot be installed on the deck of the bath.	WARRANTY	
Others		Controls-LED-Geysair*	5 years
others		Bath & turbine*	20 years
	- The water level will be lower when an AromaFlow is installed.	* Some restrictions apply www.bainul	tra.com/warranty
Our products must	the installed by certified professionals only and according to our Owner's Manual as well as federal		

Our products must be installed by certified professionals only and according to our Owner's Manual as well as federal, provincial/state and local building codes and regulations (www.bainultra.com/dealers/dealer-documentation-and-catalog).

The specifications shown indicate the outer edge dimension and the inside bathing capacity dimension measured at air jets' height. The manufacturer accepts a 1/4" [0.64 cm] variance. There are variations on each product and specifications are subject to change as we improve upon our product as required. The dimensions needed for site preparation and structure building will differ. BainUltra* assumes no responsibility for preparatory work done prior to the product being on site.

LIBRA OVAL 6635

66" x 35" x 27" (FREESTANDING)

Libra's symmetrical lines and universal look will be a perfect fit in any style bathroom. The identical soft slope of the interior walls brings comfort and relaxation for one or two bathers.

PRODUCT NO.

MODEL TMU		TUB
Freestanding BLIHOF00T->		BLIHOF00N-XX
THERMOMASSEUR (TM Hydro-thermo massag	\$9,750	
Jets		34
1 heated backrest		Included
MiaPlus [®] Control* (not ins	Included	
BU-Touch Control Applic	Included	
Geysair®	Included	
AromaCloud®	N/A	
AromaFlow*** BAROMAF	\$950	
Illuzio Chromatherapy BCHRO6		\$925
2 nd heated backrest (WTS-1 zone) BSHB		\$1,125

TUB Soaker	\$7,340
AromaFlow*** BAROMAF NEW	\$950
Illuzio Chromatherapy BCHRO6	\$925
WarmTouchShell [®] BWTS	\$1,125
DOT control	Included with therapy
2 nd WarmTouchShell® BWTS2	\$370

FEATURES				
Installation type			F	reestanding
No. of bathers	* *	Imp. gallo	ns	46
US gallons	56	Armrests		2
INTEGRATED WASTE 8	OVERFLO		<mark>(X</mark> p.10	
White 01, Chrome 07, Brus Polished Nickel 10, Matte UltraVelour finish 32		9,	Installe	d & Included
STANDARD COLOR p.	13			
White 01				Included

OPTIONS (UPCHARGE APPLICABLE)

COLOR p.13	
Black / White 66	\$475
FINISH p.6	
UltraVelour Matte Finish (white only) BVEL3	\$1,025
INTEGRATED WASTE & OVERFLOW BOVERINI-XX p. 10	
Matte Black 19, Satin Brass 18	\$120
ISLAND TUB DRAIN™** p.11	
Island Tub Drain [™] BISLDD	\$260
Cast Iron Island Tub Drain™ BISLDDCI	\$310
IF REQUIRED BY CONSTRUCTION CODE	
Brass waste & overflow kit BDRCOB	\$240
Brass waste kit BDRCB	\$60

 Don't forget to specify the finish of the integrated waste & overflow.
 * Control must be wall-mounted. Faucets must be freestanding or wall-mounted.

** An Island Tub Drain™ is recommended when there is no access under the bath.


*** When ordering an AromaFlow, an Integrated waste & overflow is mandatory (Included). Specify the finish of the waste.

TO ORDER

Complete the ORDER FORM in the bainultra.com/interactive-price-list or on bainultra.com/extranet or send your PO to orderdesk@bainultra.com

FOR THE INSTALLER

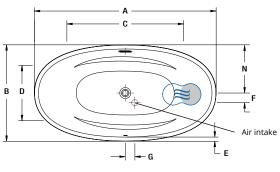
SCAN TO VIEW INSTALLATION VIDEO (3:20 MIN)	
VIDEO (3:20 MIN)	E168425

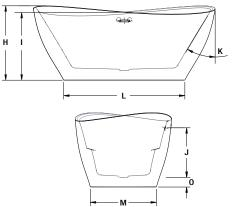




LIBRA OVAL 6635 (FREESTANDING)

INSTALLATION





TECHNICAL SPECIFICATIONS

LETTER	DESCRIPTION	MEASURE
Α	Total length	66"
в	Total width	35"
c	Bathing well length	42 3/8"
D	Bathing well width	23 3/16"
E	Deck width	1 1/2"
F	Center waste to air intake (side)	3 1/2"
G	Center waste to air intake (front)	3 1/2"
н	Maximum total height	27"
I	Minimum total height	24"
J	Maximum water level Maximum water level with AromaFlow	17 3/8" 15 3/4"
к	Slope of backrests	31°
L	Base length	44"
м	Base width	18"
N	The outer edge to center of waste	17 1/2"
0	Height from drain to floor	3 1/2"

Indicates heated backrest (TMU)

Indicates WarmTouchShell® position (TUB)

Hot water supply required	The hot water supply should be 70% or more of the bath's total water capacity.	
Turbine	Turbine is remotely installed; access to to the pump must be at least 18" x 22". Standard connection is 20 A. 120 V, 60 Hz, dedicated line with a Ground-Fault Circuit Interrupter (GFCI). For any additional option, a second line is needed 15 A. 120 V, 60 Hz, dedicated line with a GFCI. Air vent necessary: 2" x 4" minimum.	
Others	 The Geysair[®] is located on the same side as the heated backrest. It must NOT be relocated. It must be connected to the hot water supply and be accessible (provide access). Faucet must be freestanding or vall-mounted. The turbine must be remotely installed. Controls cannot be installed on the deck of the bath. The water level will be lower when an AromaFlow is installed. 	

9000086
230 lb
550 W
600 W
5 years
20 years

* Some restrictions apply | www.bainultra.com/warranty

Our products must be installed by certified professionals only and according to our Owner's Manual as well as federal, provincial/state and local building codes and regulations (www.bainultra.com/dealers/dealer-documentation-and-catalog).

The specifications shown indicate the outer edge dimension and the inside bathing capacity dimension measured at air jets' height. The manufacturer accepts a 1/4" [0.64 cm] variance. There are variations on each product and specifications are subject to change as we improve upon our product as required. The dimensions needed for site preparation and structure building will differ. BainUltra* assumes no responsibility for preparatory work done prior to the product being on site.

LIBRA STELLA 7038

70" x 38" x 25" (FREESTANDING)

Libra's symmetrical lines and universal look will be a perfect fit in any style bathroom. The identical soft slope of the interior walls brings comfort and relaxation for one or two bathers.

-

PRODUCT NO.

MODEL	тми	TUB	
Freestanding	BLIZRF00T-XX	BLIZRF00N-XX	
THERMOMASSEUR (TMU) Hydro-thermo massage • Air jet system		\$9,910	
Jets		40	
1 heated backrest		Included	
MiaPlus [®] Control* (not installed)		Included	
BU-Touch Control Application		Included	
Geysair®		Included	
AromaCloud®		N/A	
AromaFlow*** BAROMAF NEW		\$950	
Illuzio Chromatherapy BCHRO6		\$925	
2 nd heated backrest (WTS-	1 zone) BSHB	\$1,125	

TUB Soaker	\$7,440
AromaFlow*** BAROMAF NEW	\$950
Illuzio Chromatherapy BCHRO6	\$925
WarmTouchShell [®] BWTS	\$1,125
DOT control	Included with therapy
2 nd WarmTouchShell [®] BWTS2	\$370

FEATURES				
Installation type			F	reestanding
No. of bathers	* *	Imp. gallo	ns	53
US gallons	63	Armrests		2
INTEGRATED WASTE 8	OVERFLO		<mark>(X</mark> p.10	
White 01, Chrome 07, Brus Polished Nickel 10, Matte UltraVelour finish 32		9,	Installe	d & Included
STANDARD COLOR p.	13			
White 01				Included

OPTIONS (UPCHARGE APPLICABLE)

COLOR p.13	
Black / White 66	\$475
FINISH p.6	
UltraVelour Matte Finish (white only) BVEL3	\$1,025
INTEGRATED WASTE & OVERFLOW BOVERINI-XX p.10	
Matte Black 19, Satin Brass 18	\$120
ISLAND TUB DRAIN™** p.11	
Island Tub Drain [™] BISLDD	\$260
Cast Iron Island Tub Drain [™] BISLDDCI	\$310
IF REQUIRED BY CONSTRUCTION CODE	
Brass waste & overflow kit BDRCOB	\$240
Brass waste kit BDRCB	\$60

Don't forget to specify the finish of the integrated waste & overflow. * Control must be wall-mounted. Faucets must be freestanding or wall-mounted.

** An Island Tub Drain[™] is recommended when there is **no access under** the bath.

*** When ordering an AromaFlow, an Integrated waste & overflow is mandatory (Included). Specify the finish of the waste.

TO ORDER

Complete the ORDER FORM in the bainultra.com/interactive-price-list or on bainultra.com/extranet or send your PO to orderdesk@bainultra.com

FOR THE INSTALLER

SCAN TO VIEW INSTALLATION VIDEO (3:20 MIN)	
VIDEO (3:20 MIN)	E168425

NEW

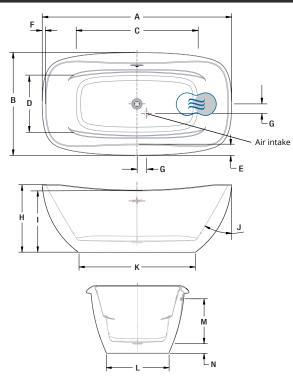






LIBRA STELLA 7038 (FREESTANDING)

INSTALLATION



LETTER	DESCRIPTION	MEASURE
A	Total length	70"
В	Total width	38"
c	Bathing well length	47"
D	Bathing well width	21 1/4"
E	Deck width (side)	4 3/16"
F	Deck width (end)	1 1/2"
G	Center waste to air intake	3 1/2"
н	Maximum total height	25"
I	Minimum total height	23"
J	Slope of backrests	30°
к	Base length	43 3/16"
L	Base width	23 3/16"
М	Maximum water level Maximum water level with AromaFlow	16 5/16" 14 5/8"
N	Height from drain to floor	3 1/2"

Indicates heated backrest (TMU)

Indicates WarmTouchShell® position (TUB)

TECHNICAL	SPECIFICATIONS
LCHINCAL	JILCHICAHONS

Hot water supply required	The hot water supply should be 70% or more of the bath's total water capacity.	Cutting template	# 9000086
supply required	Turbine is remotely installed; access to to the pump must be at least 18" x 22". Standard connection	Approx. shipping weight	230 lb
Turbine	is 20 A. 120 V, 60 Hz, dedicated line with a Ground-Fault Circuit Interrupter (GFCI). For any additional	Turbine power	550 W
	option, a second line is needed 15 A. 120 V, 60 Hz, dedicated line with a GFCI. Air vent necessary: 2" x 4" minimum.	Air heater	600 W
	- The Geysair® is located on the same side as the heated backrest. It must NOT be relocated.	WARRANTY	
Others	It must be connected to the hot water supply and be accessible (provide access). - Faucet must be freestanding or wall-mounted. - The turbine must be remotely installed . - Controls cannot be installed on the deck of the bath.	Controls-LED-Geysair*	5 years
others		Bath & turbine*	20 years
	- The water level will be lower when an AromaFlow is installed.	* Some restrictions apply www.bainult	ra.com/warranty

provincial/state and local building codes and regulations (www.bainultra.com/dealers/dealer-documentation-and-catalog).

The specifications shown indicate the outer edge dimension and the inside bathing capacity dimension measured at air jets' height. The manufacturer accepts a 1/4" [0.64 cm] variance. There are variations on each product and specifications are subject to change as we improve upon our product as required. The dimensions needed for site preparation and structure building will differ. BainUltra* assumes no responsibility for preparatory work done prior to the product being on site.

NOKORI 6331 63" x 31" x 24" (FREESTANDING)

Nokori's sleek and delicate lines inspire peace and calm-offering an authentic invitation to unwind.

PRODUCT NO.

MODEL	тми	тив
Freestanding	BNOLRF00T-XX	BNOLRF00N-XX
THERMOMASSEUR (TM Hydro-thermo massag	\$10,160	
Jets		40
1 heated backrest		Included
MiaPlus [®] Control* (not installed)		Included
BU-Touch Control Application BUTOUCH		\$430
Geysair®		Included
AromaCloud®		N/A
AromaFlow**** BAROMAF NEW		\$950
Illuzio Chromatherapy Bo	CHRO6	\$925

TUB Soaker	\$7,840
AromaCloud®	N/A
AromaFlow**** BAROMAF NEW	\$950
Illuzio Chromatherapy BCHRO6	\$925
WarmTouchShell [®] BWTS	\$1,125
DOT control (not installed)	Included with therapy

FEATURES				
Installation type			F	reestanding
No. of bathers	•	Imp. gallo	ns	56
US gallons	68	Brass was	te kit	Included
INTEGRATED WASTE & OVERFLOW BOVERINI-XX p. 10				
White 01, Chrome 07, Brushed Nickel 09, Polished Nickel 10, Matte White with UltraVelour finish 32		Installe	d & Included	
STANDARD COLOR p.13				
White 01			Included	

OPTIONS (UPCHARGE APPLICABLE) FINISH p.6 UltraVelour Matte Finish (white only) BVEL2 \$850 UNIVERSAL ARMRESTS BGBGU-XX p.12 White 01 \$750 TILE FLANGE (specify position) p. 11 Ordered with bath (not installed) BTILEN \$79 Factory-installed. Right BTILER, Left BTILEL, Front BTILEF, \$155 Back BTILEB, Special installation BTILEO **INTEGRATED WASTE & OVERFLOW BOVERINI-XX p. 10** \$120 Matte Black 19, Satin Brass 18 AIR INTAKE** & ISLAND TUB DRAIN[™]*** p.11 Air intake & Island Tub Drain[™] BAIRISLD \$350 Island Tub Drain[™] BISLDD \$260 Cast Iron Island Tub Drain[™] BISLDDCI \$310 Air intake BAIRINT \$120 Air intake installation \$285 net IF REQUIRED BY CONSTRUCTION CODE Brass waste & overflow kit BDRCOB \$240


 ✓ Don't forget that this bath is available in White only. If turbine is installed under the bath, please follow the installation instructions specified in the Nokori Installation Manual.
 * For TMU, control must be wall-mounted. Faucets must be freestanding or wall-mounted.
 ** Air Intake is required if turbine is installed under the bath.
 *** An Island Tub Drain™ is required when there is no access under

the bath. **** When ordering an AromaFlow, an Integrated waste & overflow is mandatory (Upcharge). Specify the finish of the waste.

TO ORDER

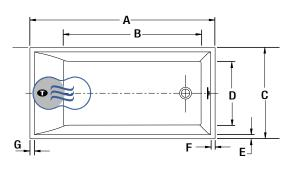


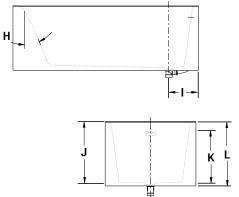




NOKORI 6331 (FREESTANDING)

INSTALLATION





LETTER	DESCRIPTION	MEASURE
А	Total length	63"
В	Bathing well length	47 1/4"
с	Total width	31"
D	Bathing well width	22 1/4"
E	Deck width	1 7/8"
F	Deck width at drain end	2"
G	Deck width at backrest	1 1/2"
н	Slope of backrest	24°
I	Outside edge to center of drain	10"
J	Height from bottom of drain to top of deck	20 7/8"
к	Maximum water level Maximum water level with AromaFlow	17" 16 1/2"
L	Total height	24"

Turbine position (TMU)

Indicates heated backrest (TMU)

(Indicates WarmTouchShell® position (TUB)

FOR THE INSTALLER



TECHNICAL SPECIFICATIONS

Hot water supply required	The hot water supply should be 70% or more of the bath's total water capacity.	Approx. shipping weight	260 I
supply required	Access to the pump must be at least 18" x 22". Standard connection is 20 A. 120 V, 60 Hz, dedicated	Turbine power	550 V
Turbine	line with a Ground-Fault Circuit Interrupter (GFCI). For any additional option, a second line is	Air heater	600 V
	needed 15 A. 120 V, 60 Hz, dedicated line with a GFCI. Air vent necessary: 8 sq. in. minimum.	WARRANTY	
	 The Geysair® is located on the same side as the heated backrest. It must NOT be relocated. It must be connected to the hot water supply and be accessible (provide access). Faucet must be freestanding or wall-mounted. Controls cannot be installed on the bath. 	Controls-LED-Geysair*	5 year
		Bath & turbine*	20 year
- The turbine should be remotely installed . - The turbine can also be installed under the bath. Please refer to the Nokori Installation Instructions . - The water level will be lower when an AromaFlow is installed.		* Some restrictions apply www.bainultra.c	om/warranty
Our products must	t be installed by certified professionals only and according to our Owner's Manual as well as federal,		

provincial/state and local building codes and regulations (www.bainultra.com/dealers/dealer-documentation-and-catalog).

The specifications shown indicate the outer edge dimension and the inside bathing capacity dimension measured at air jets' height. The manufacturer accepts a 1/4" [0.64 cm] variance. There are variations on each product and specifications are subject to change as we improve upon our product as required. The dimensions needed for site preparation and structure building will differ. BainUltra* assumes no responsibility for preparatory work done prior to the product being on site.

260 lb

550 W 600 W

5 years

20 years

NOKORI 6429

64" x 29" x 23" (FREESTANDING)

Nokori's sleek and delicate lines inspire peace and calm-offering an authentic invitation to unwind.

PRODUCT NO.

MODEL TMU		TUB
Freestanding	BNOIRF00T-XX	BNOIRF00N-XX
THERMOMASSEUR (TM Hydro-thermo massag	\$9,790	
Jets		44
1 heated backrest	Included	
MiaPlus [®] Control* (not installed)		Included
BU-Touch Control Application BUTOUCH		\$430
Geysair®		Included
AromaCloud®	N/A	
AromaFlow**** BAROMAF NEW		\$950
Illuzio Chromatherapy BCHRO6		\$925
TUB		¢7 //5

Soaker	\$7,445
AromaCloud®	N/A
AromaFlow**** BAROMAF NEW	\$950
Illuzio Chromatherapy BCHRO6	\$925
WarmTouchShell [®] BWTS	\$1,125
DOT control	Included with therapy

FEATURES				
Installation type			F	reestanding
No. of bathers	•	Imp. gallo	ns	46
US gallons	55	Brass was	te kit	Included
INTEGRATED WASTE & OVERFLOW BOVERINI-XX p. 10				
White 01, Chrome 07, Brushed Nickel 09, Polished Nickel 10, Matte White with UltraVelour finish 32		Installe	d & Included	
STANDARD COLOR p.13				
White 01				Included

OPTIONS (UPCHARGE APPLICABLE)			
FINISH p.6			
UltraVelour Matte Finish (white only) BVEL2	\$850		
UNIVERSAL ARMRESTS BGBGU-XX p.12			
White 01	\$750		
TILE FLANGE (specify position) p.11			
Ordered with bath (not installed) BTILEN	\$79		
Factory-installed. Right BTILER, Left BTILEL, Front BTILEF, Back BTILEB, Special installation BTILEO	\$155		
INTEGRATED WASTE & OVERFLOW BOVERINI-XX p.10			
Matte Black 19, Satin Brass 18	\$120		
AIR INTAKE** & ISLAND TUB DRAIN™*** p.11			
Air intake & Island Tub Drain™ BAIRISLD	\$350		
Island Tub Drain [™] BISLDD	\$260		
Cast Iron Island Tub Drain [™] BISLDDCI	\$310		
Air intake BAIRINT	\$120		
Air intake installation	\$285 net		
IF REQUIRED BY CONSTRUCTION CODE			
Brass waste & overflow kit BDRCOB	\$240		


 Don't forget that this bath is available in White only.
 If turbine is installed under the bath, please follow the installation instructions specified in the Nokori Installation Manual.
 * Control must be wall-mounted. Faucets must be freestanding or wall-mounted.
 ** Air Intake is required if turbine is installed under the bath.

- ** Air Intake is required if turbine is installed under the bath.
 *** An Island Tub Drain™ is required when there is no access under the bath.
- **** When ordering an AromaFlow, an Integrated waste & overflow is mandatory (Included). Specify the finish of the waste.

TO ORDER

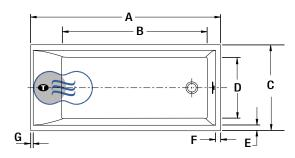


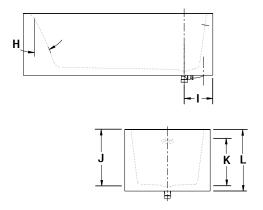




NOKORI 6429 (FREESTANDING)

INSTALLATION





LETTER	DESCRIPTION	MEASURE
Α	Total length	64"
в	Bathing well length	49 1/2"
c	Total width	29"
D	Bathing well width	20 7/8"
E	Deck width	2 1/8"
F	Deck width at drain end	2 1/8"
G	Deck width at backrest	7/8"
н	Slope of backrest	24°
I	Outside edge to center of drain	9 3/4"
J	Height from bottom of drain to top of deck	19"
к	Maximum water level Maximum water level with AromaFlow	15" 14 1/2"
L	Total height	23"

Turbine position (TMU)

Indicates heated backrest (TMU)

(indicates WarmTouchShell® position (TUB)

FOR THE INSTALLER



TECHNICAL SPECIFICATIONS

Hot water supply required	The hot water supply should be 70% or more of the bath's total water capacity.	Approx. shipping weight	250 I
	Access to the pump must be at least 18" x 22". Standard connection is 20 A. 120 V, 60 Hz, dedicated	Turbine power	550 V
Turbine	line with a Ground-Fault Circuit Interrupter (GFCI). For any additional option, a second line is needed 15 A. 120 V, 60 Hz, dedicated line with a GFCI. Air vent necessary: 8 sq. in. minimum.	Air heater	600 V
		WARRANTY	
	 The Geysair[®] is located on the same side as the heated backrest. It must NOT be relocated. It must be connected to the hot water supply and be accessible (provide access). 	Controls-LED-Geysair*	5 year
Others	 Faucet must be freestanding or wall-mounted. Controls cannot be installed on the bath. The turbine should be remotely installed. The turbine and so be installed under the bath. Please refer to the Nokori Installation Instructions. The water level will be lower when an AromaFlow is installed. 	Bath & turbine*	20 year
		* Some restrictions apply www.bainultra.com/warranty	

provincial/state and local building codes and regulations (www.bainultra.com/dealers/dealer-documentation-and-catalog).

The specifications shown indicate the outer edge dimension and the inside bathing capacity dimension measured at air jets' height. The manufacturer accepts a 1/4" [0.64 cm] variance. There are variations on each product and specifications are subject to change as we improve upon our product as required. The dimensions needed for site preparation and structure building will differ. BainUltra* assumes no responsibility for preparatory work done prior to the product being on site.

250 lb 550 W 600 W

5 years 20 years

NOKORI OVAL 6737 67" x 37" x 24" (FREESTANDING)

Nokori's sleek and delicate lines inspire peace and calm-offering an authentic invitation to unwind.

PRODUCT NO.

MODEL	тми	TUB	
Freestanding	BNOPOF00T-XX	BNOPOF00N-XX	
THERMOMASSEUR (TMU) Hydro-thermo massage • Air jet system		\$10,380	
Jets		40	
1 heated backrest		Included	
MiaPlus [®] Control* (not installed)		Included	
BU-Touch Control Application BUTOUCH		\$430	
Geysair®		Included	
AromaCloud®		N/A	
AromaFlow*** BAROMAF NEW		\$950	
Illuzio Chromatherapy BCHRO6		\$925	
2 nd heated backrest (WTS-1 zone) BSHB		\$1,125	

TUB Soaker	\$7,445
AromaCloud®	N/A
AromaFlow*** BAROMAF NEW	\$950
Illuzio Chromatherapy BCHRO6	\$925
WarmTouchShell [®] BWTS	\$1,125
DOT control (not installed)	Included with therapy
2 nd WarmTouchShell® BWTS2	\$370

FEATURES				
Installation type			Freestanding	
No. of bathers	* *	Imp. gallons		55
US gallons	66	Brass waste kit		Included
INTEGRATED WASTE & OVERFLOW BOVERINI-XX p. 10				
White 01, Chrome 07, Brushed Nickel 09, Polished Nickel 10, Matte White with UltraVelour finish 32		Installed & Included		
STANDARD COLOR p.13				
White 01				Included

OPTIONS (UPCHARGE APPLICABLE)

COLOR p.13			
Black / White 66	\$475		
FINISH p.6			
UltraVelour Matte Finish (white only) BVEL2	\$850		
UNIVERSAL ARMRESTS BGBGU-XX p.12			
White 01	\$750		
INTEGRATED WASTE & OVERFLOW BOVERINI-XX p.10			
Matte Black 19, Satin Brass 18	\$120		
ISLAND TUB DRAIN™** p.11			
Island Tub Drain [™] BISLDD	\$260		
Cast Iron Island Tub Drain™ BISLDDCI	\$310		
IF REQUIRED BY CONSTRUCTION CODE			
Brass waste & overflow kit BDRCOB	\$240		

* Control must be wall-mounted. Faucets must be freestanding or wall-mounted.

** An Island Tub Drain[™] is required when there is no access under

the bath. *** When ordering an AromaFlow, an Integrated waste & overflow is mandatory (Included). Specify the finish of the waste.

TO ORDER

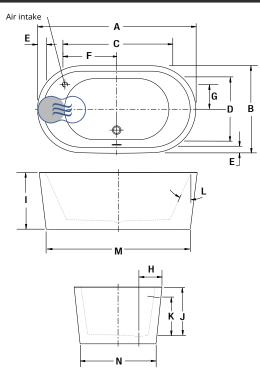






NOKORI OVAL 6737 (FREESTANDING)

INSTALLATION



LETTER	DESCRIPTION	MEASURE
Α	Total length	66 1/2"
в	Total width	37"
с	Bathing well length	45 3/4"
D	Bathing well width	26 1/4"
E	Deck width	2 7/8"
F	Air intake to center of drain (long axis)	21 3/4"
G	Air intake to center of drain (trans axis)	10 3/8"
н	Center of drain to deck side	9 3/4"
I	Total height	24"
J	Height from bottom of drain to top of deck	20 1/2"
к	Maximum water level Maximum water level with AromaFlow	16 1/8" 15 5/8"
L	Slope of backrests	24°
м	Base length	60 3/4"
N	Base width	32"

Indicates heated backrest (TMU)

Indicates WarmTouchShell[®] position (TUB)

TECHNICAL SPECIFICATIONS

Hot water supply required	The hot water supply should be 70% or more of the bath's total water capacity.		Cutting template	# 9000007
supply required			Approx. shipping weight	270 l
Turbine	Access to the pump must be at least 18" x 22". Standard connection is 20 A. 120 V, 60 Hz, dedicated line with a Ground-Fault Circuit Interrupter (GFCI). For any additional option, a second line is		Turbine power	550 V
	needed 15 A. 120 V, 60 Hz, dedicated line with a GFCI. Air vent necessary: 8 sq. in. minimum.		Air heater	600 V
Others	 The Geysair® is located on the same side as the heated backrest. It must NOT be relocated. It must be connected to the hot water supply and be accessible (provide access). Faucet must be freestanding or wall-mounted. Controls cannot be installed on the bath. The turbine should be remotely installed Detailed plan available on bainultra.com. The water level will be lower when an AromaFlow is installed. 		WARRANTY	
			Controls-LED-Geysair*	5 year
			Bath & turbine*	20 year
	t be installed by certified professionals only and according to our Owner's Manual as well as federal,	ł	Some restrictions apply www.bainult	a.com/warranty

provincial/state and local building codes and regulations (www.bainultra.com/dealers/dealer-documentation-and-catalog).

The specifications shown indicate the outer edge dimension and the inside bathing capacity dimension measured at air jets' height. The manufacturer accepts a 1/4" [0.64 cm] variance. There are variations on each product and specifications are subject to change as we improve upon our product as required. The dimensions needed for site preparation and structure building will differ. BainUltra* assumes no responsibility for preparatory work done prior to the product being on site.

NOKORI®

90000072 270 lb

> 550 W 600 W

5 years 20 years

NOKORI 6935

69" x 35" x 24" (FREESTANDING)

Nokori's sleek and delicate lines inspire peace and calm-offering an authentic invitation to unwind.

PRODUCT NO.

MODEL	тми	TUB
Freestanding	BNOVRF00T-XX	BNOVRF00N-XX
THERMOMASSEUR (TM Hydro-thermo massag	\$10,620	
Jets		44
1 heated backrest		Included
MiaPlus [®] Control* (not ins	Included	
BU-Touch Control Applic	\$430	
Geysair®	Included	
AromaCloud®	N/A	
AromaFlow**** BAROMA	\$950	
Illuzio Chromatherapy BCHRO6		\$925
2 nd heated backrest (WTS-	1 zone) BSHB	\$1,125

TUB Soaker	\$8,255
AromaCloud®	N/A
AromaFlow**** BAROMAF NEW	\$950
Illuzio Chromatherapy BCHRO6	\$925
WarmTouchShell [®] BWTS	\$1,125
DOT control (not installed)	Included with therapy
2 nd WarmTouchShell® BWTS2	\$370

FEATURES					
Installation type			F	reestanding	
No. of bathers	* *	Imp. gallo	ns	65	
US gallons	78	Brass waste kit		Included	
INTEGRATED WASTE 8	OVERFLO		xx p. 10		
White 01, Chrome 07, Brushed Nickel 09, Polished Nickel 10, Matte White with UltraVelour finish 32			Installe	d & Included	
STANDARD COLOR p.13					
White 01				Included	

OPTIONS (UPCHARGE APPLICABLE)

FINISH p.6			
UltraVelour Matte Finish (white only) BVEL2	\$850		
UNIVERSAL ARMRESTS BGBGU-XX p.12			
White 01	\$750		
TILE FLANGE (specify position) p.11			
Ordered with bath (not installed) BTILEN	\$79		
Factory-installed. Right BTILER, Left BTILEL, Front BTILEF, Back BTILEB, Special installation BTILEO	\$155		
INTEGRATED WASTE & OVERFLOW BOVERINI-XX p. 10			
Matte Black 19, Satin Brass 18	\$120		
AIR INTAKE** & ISLAND TUB DRAIN™*** p.11			
Air intake & Island Tub Drain™ BAIRISLD	\$350		
Island Tub Drain [™] BISLDD	\$260		
Cast Iron Island Tub Drain [™] BISLDDCI	\$310		
Air intake BAIRINT	\$120		
Air intake installation	\$285 net		
IF REQUIRED BY CONSTRUCTION CODE			
Brass waste & overflow kit BDRCOB	\$240		

 Don't forget that this model is available in White only.
 If turbine is installed under the bath, please follow the installation instructions specified in the Nokori Installation Manual.
 * Control must be wall-mounted. Faucets must be freestanding

- or wall-mounted. ** Air Intake is required if turbine is installed under the bath. *** An Island Tub Drain™ is required when there is no access under
- *** An Island Tub Drain™ is required when there is no access under the bath.
- **** When ordering an AromaFlow, an Integrated waste & overflow is mandatory (Included). Specify the finish of the waste.

TO ORDER

Complete the ORDER FORM in the bainultra.com/interactive-price-list or on bainultra.com/extranet or send your PO to orderdesk@bainultra.com

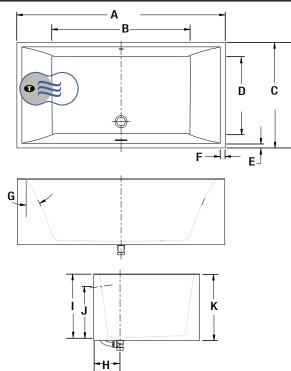






NOKORI 6935 (FREESTANDING)

INSTALLATION



LETTER	DESCRIPTION	MEASURE
Α	Total length	69"
в	Bathing well length	45"
c	Total width	35"
D	Bathing well width	26 1/4"
E	Deck width	2"
F	Deck width at backrest ends	1 5/8"
G	Slope of backrests	24°
н	Outside edge to center of drain	8 3/4"
I	Height from bottom of drain to top of deck	21"
J	Maximum water level Maximum water level with AromaFlow	16 3/4" 16 1/4"
к	Total height	24"

Turbine position (TMU)

Indicates heated backrest (TMU) Indicates WarmTouchShell® position (TUB)

FOR THE INSTALLER





Hot water supply required	The hot water supply should be 70% or more of the bath's total water capacity.	Approx. shipping weight	300 l
	Access to the pump must be at least 18" x 22". Standard connection is 20 A. 120 V, 60 Hz, dedicated	Turbine power	550 V
Turbine	line with a Ground-Fault Circuit Interrupter (GFCI). For any additional option, a second line is	Air heater	600 V
	needed 15 A. 120 V, 60 Hz, dedicated line with a GFCI. Air vent necessary: 8 sq. in. minimum.	WARRANTY	
Others	 The Geysair[®] is located on the same side as the heated backrest. It must NOT be relocated. It must be connected to the hot water supply and be accessible (provide access). Faucet must be freestanding or wall-mounted. Controls cannot be installed on the bath. 	Controls-LED-Geysair*	5 year
		Bath & turbine*	20 year
	 The turbine should be remotely installed. The turbine can also be installed under the bath. Please refer to the Nokori Installation Instructions. The water level will be lower when an AromaFlow is installed. 	* Some restrictions apply www.bainultra	.com/warranty

provincial/state and local building codes and regulations (www.bainultra.com/dealers/dealer-documentation-and-catalog).


The specifications shown indicate the outer edge dimension and the inside bathing capacity dimension measured at air jets' height. The manufacturer accepts a 1/4" [0.64 cm] variance. There are variations on each product and specifications are subject to change as we improve upon our product as required. The dimensions needed for site preparation and structure building will differ. BainUltra* assumes no responsibility for preparatory work done prior to the product being on site.

300 lb 550 W 600 W

5 years 20 years

NOKORI 7131 71" x 31" x 24" (FREESTANDING)

Nokori's sleek and delicate lines inspire peace and calm-offering an authentic invitation to unwind.



PRODUCT NO.

MODEL	тми	TUB
Freestanding	BNOSRF00T-XX	BNOSRF00N-XX
THERMOMASSEUR (TM Hydro-thermo massag	\$10,485	
Jets		42
1 heated backrest		Included
MiaPlus [®] Control* (not ins	Included	
BU-Touch Control Applic	\$430	
Geysair®		Included
AromaCloud®		N/A
AromaFlow**** BAROMA	\$950	
Illuzio Chromatherapy BCHRO6		\$925
2 nd heated backrest (WTS-	1 zone) BSHB	\$1,125

TUB Soaker	\$8,015
AromaCloud®	N/A
AromaFlow**** BAROMAF NEW	\$950
Illuzio Chromatherapy BCHRO6	\$925
WarmTouchShell [®] BWTS	\$1,125
DOT control (not installed)	Included with therapy
2 nd WarmTouchShell [®] BWTS2	\$370

FEATURES					
Installation type	F	reestanding			
No. of bathers	* *	Imp. gallo	ns	59	
US gallons	71	Brass waste kit		Included	
INTEGRATED WASTE 8	OVERFLO		<mark>(X</mark> p.10		
White 01, Chrome 07, Brushed Nickel 09, Polished Nickel 10, Matte White with UltraVelour finish 32			Installe	d & Included	
STANDARD COLOR p.13					
White 01				Included	

OPTIONS (UPCHARGE APPLICABLE) FINISH p.6 UltraVelour Matte Finish (white only) BVEL2 \$850 UNIVERSAL ARMRESTS BGBGU-XX p.12 White 01 \$750 TILE FLANGE (specify position) p. 11 Ordered with bath (not installed) BTILEN \$79 Factory-installed. Right BTILER, Left BTILEL, Front BTILEF, \$155 Back BTILEB, Special installation BTILEO INTEGRATED WASTE & OVERFLOW BOVERINI-XX p. 10 \$120 Matte Black 19, Satin Brass 18 AIR INTAKE** & ISLAND TUB DRAIN[™]*** p.11 Air intake & Island Tub Drain[™] BAIRISLD \$350 Island Tub Drain[™] BISLDD \$260 Cast Iron Island Tub Drain[™] BISLDDCI \$310 Air intake BAIRINT \$120 Air intake installation \$285 net IF REQUIRED BY CONSTRUCTION CODE Brass waste & overflow kit BDRCOB \$240

 Don't forget that this model is available in White only.
 If turbine is installed under the bath, please follow the installation instructions specified in the Nokori Installation Manual.
 * Control must be wall-mounted. Faucets must be freestanding

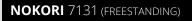
- or wall-mounted. ** Air Intake is required if turbine is installed under the bath. *** An Island Tub Drain™ is required when there is no access under
- *** An Island Tub Drain in is required when there is no access under the bath.
- **** When ordering an AromaFlow, an Integrated waste & overflow is mandatory (Included). Specify the finish of the waste.

TO ORDER

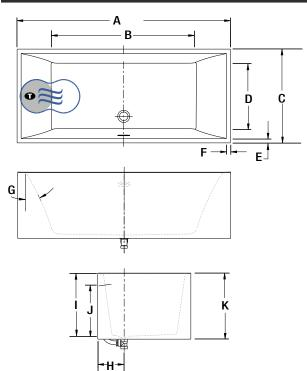
Complete the ORDER FORM in the bainultra.com/interactive-price-list or on bainultra.com/extranet or send your PO to orderdesk@bainultra.com







INSTALLATION



	E DE	
	IT M	
1		

AromaFlow

LETTER	DESCRIPTION	MEASURE
Α	Total length	70 1/2"
В	Bathing well length	48 1/8"
с	Total width	31"
D	Bathing well width	22"
E	Deck width	1 7/8"
F	Deck width at backrest ends	1 3/8"
G	Slope of backrests	24°
н	Outside edge to center of drain	8 3/4"
I	Height from bottom of drain to top of deck	21"
J	Maximum water level Maximum water level with AromaFlow	17" 16 1/2"
к	Total height	24"

Turbine position (TMU)

Indicates heated backrest (TMU)

Indicates WarmTouchShell® position (TUB)

FOR THE INSTALLER



١ų iΟ ۵ċ

TECHNICAL	CDECIE	CATIONS	
TECHNICAL	. SPECIFI	ICATIONS	

Hot water supply required	The hot water supply should be 70% or more of the bath's total water capacity.	Approx. shipping weight	280 l
supply required	Access to the pump must be at least 18" x 22". Standard connection is 20 A. 120 V, 60 Hz, dedicated	Turbine power	550 V
Turbine	line with a Ground-Fault Circuit Interrupter (GFCI). For any additional option, a second line is	Air heater	600 V
	needed 15 A. 120 V, 60 Hz, dedicated line with a GFCI. Air vent necessary: 8 sq. in. minimum.	WARRANTY	
	 The Geysair® is located on the same side as the heated backrest. It must NOT be relocated. It must be connected to the hot water supply and be accessible (provide access). 	Controls-LED-Geysair*	5 year
Others	 Faucet must be freestanding or wall-mounted. Controls cannot be installed on the bath. 	Bath & turbine*	20 year
	 The turbine should be remotely installed. The turbine can also be installed under the bath. Please refer to the Nokori Installation Instructions. The water level will be lower when an AromaFlow is installed. 	* Some restrictions apply www.bair	ultra.com/warranty
Our products must	t be installed by certified professionals only and according to our Owner's Manual as well as federal,		

provincial/state and local building codes and regulations (www.bainultra.com/dealers/dealer-documentation-and-catalog).

The specifications shown indicate the outer edge dimension and the inside bathing capacity dimension measured at air jets' height. The manufacturer accepts a 1/4" [0.64 cm] variance. There are variations on each product and specifications are subject to change as we improve upon our product as required. The dimensions needed for site preparation and structure building will differ. BainUltra* assumes no responsibility for preparatory work done prior to the product being on site.

280 lb 550 W 600 W

5 years 20 years

OPALIA 6839 CENTERED ELLIPSE

68" x 39" x 25" (FREESTANDING)

Presenting Opalia®, a collection of exquisitely crafted therapeutic baths with the bold, pure lines of a fascinating opal. Like so many magnificent jewels, Opalia oval baths play on elliptical perfection, with original deck designs that intrigue and delight.



MODEL	тми	TUB
Freestanding BOPPOF00T-XX		BOPPOF00N-XX
THERMOMASSEUR (TMU) Hydro-thermo massage • Air jet system		\$8,815
Jets		35
1 heated backrest		Included
MiaPlus [®] Control (not insta	Included	
BU-Touch Control Applic	\$430	
Geysair®		Included
AromaCloud®* BAROMAC		\$490
AromaFlow*** BAROMAF NEW		\$950
Illuzio Chromatherapy BCHRO6		\$925
2 nd heated backrest (WTS-1 zone) BSHB		\$1,125

TUB Soaker	\$6,220
AromaCloud®* BAROMAC	\$490
AromaFlow*** BAROMAF NEW	\$950
Illuzio Chromatherapy BCHRO6	\$925
WarmTouchShell [®] BWTS	\$1,125
DOT control	Included with therapy
2 nd WarmTouchShell [®] BWTS2	\$370

FEATURES				
Installation type			F	reestanding
No. of bathers	* *	Imp. gallo	ns	42
US gallons	51			
INTEGRATED WASTE & OVERFLOW BOVERINI-XX p. 10				
White 01, Chrome 07, Brushed Nickel 09, Polished Nickel 10, Matte White with UltraVelour finish 32		Installe	d & Included	
STANDARD COLOR p.13				
White 01			Included	

OPTIONS (UPCHARGE APPLICABLE)

COLOR p.13Delack / White 66\$475Black / White 66\$475FINISH p. 6\$850UltraVelour Matte Finish (white only) BVEL2\$850UNIVERSAL ARMRESTS BGBGU-XX p. 12\$750White 01\$750INTEGRATED WASTE & OVERFLOW BOVERINI-XX p. 10\$750Matte Black 19, Satin Brass 18\$120ISLAND TUB DRAIN™** p. 11\$260Island Tub Drain™ BISLDD\$260Cast Iron Island Tub Drain™ BISLDDCI\$310			
Black / White 66 Image: State of the st	COLOR p.13		
UltraVelour Matte Finish (white only) BVEL2 \$850 UNIVERSAL ARMRESTS BGBGU-XX p.12 \$750 White 01 \$750 INTEGRATED WASTE & OVERFLOW BOVERINI-XX p.10 \$100 Matte Black 19, Satin Brass 18 \$120 ISLAND TUB DRAIN™** p.11 \$260	Black / White 66	\$475	
UNIVERSAL ARMRESTS BGBGU→XX p. 12 White 01 \$750 INTEGRATED WASTE & OVERFLOW BOVERINI-XX p. 10 Matte Black 19, Satin Brass 18 \$120 ISLAND TUB DRAIN™** p. 11 Island Tub Drain™ BISLDD \$260	FINISH p.6		
White 01 \$750 INTEGRATED WASTE & OVERFLOW BOVERINI-XX p.10 Matte Black 19, Satin Brass 18 \$120 ISLAND TUB DRAIN™** p.11 Island Tub Drain™ BISLDD \$260	UltraVelour Matte Finish (white only) BVEL2	\$850	
INTEGRATED WASTE & OVERFLOW BOVERINI-XX p.10 Matte Black 19, Satin Brass 18 \$120 ISLAND TUB DRAIN™** p.11 Island Tub Drain™ BISLDD \$260	UNIVERSAL ARMRESTS BGBGU-XX p.12		
Matte Black 19, Satin Brass 18 \$120 ISLAND TUB DRAIN™** p.11 Island Tub Drain™ BISLDD \$260	White 01	\$750	
ISLAND TUB DRAIN™** p.11 Island Tub Drain™ BISLDD \$260	INTEGRATED WASTE & OVERFLOW BOVERINI-XX p.10		
Island Tub Drain [™] BISLDD \$260	Matte Black 19, Satin Brass 18	\$120	
	ISLAND TUB DRAIN™** p.11		
Cast Iron Island Tub Drain [™] BISLDDCI \$310	Island Tub Drain [™] BISLDD	\$260	
	Cast Iron Island Tub Drain [™] BISLDDCI	\$310	

Don't forget to specify the finish of the integrated waste & overflow. Faucets must be freestanding or wall-mounted. * The AromaCloud[®] is built into the deck (factory installed).

** An Island Tub Drain™ is required when there is no access under

is mandatory (Included). Specify the finish of the waste.

TO ORDER

Complete the ORDER FORM in the bainultra.com/interactive-price-list or on bainultra.com/extranet or send your PO to orderdesk@bainultra.com

FOR THE INSTALLER

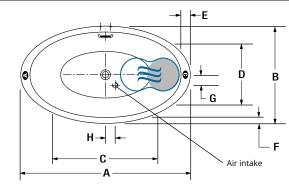


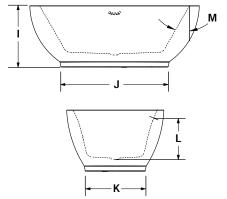




OPALIA 6839 CENTERED ELLIPSE (FREESTANDING)







annauma	A
	- AR
CAL .	
TIE	MILV
OPALIA 6839 with Optional Universal Armrests	

LETTER	DESCRIPTION	MEASURE
Α	Total length	68"
В	Total width	39"
с	Bathing well length (at height of jets)	41 5/8"
D	Bathing well width (at height of jets)	23 5/8"
E	Deck width (backrests)	3 3/4"
F	Deck width (center)	2 3/8"
G	Air intake to center of drain (long axis)	4 1/4"
н	Air intake to center of drain (trans. axis)	3 7/8"
I	Bath height	24 3/4"
J	Length of the base	43"
к	Width of the base	24"
L	Maximum water level Maximum water level with AromaFlow	15 7/8" 15 5/16"
м	Slope of backrests	31°

AromaCloud[®] position

Control position when factory-installed (Mia® or DOT)

Indicates heated backrest (TMU)

(indicates WarmTouchShell® position (TUB)

TECHNICAL	SPECIFI	CATIONS

Hot water supply required	The hot water supply should be 70% or more of the bath's total water capacity.	Cutting template	# 90000073
supply required		Approx. shipping weight	230 lb
Turbine	Access to the pump must be at least 18" x 22". Standard connection is 20 A. 120 V, 60 Hz , dedicated line with a Ground-Fault Circuit Interrupter (GFCI). For any additional option, a second line is	Turbine power	550 W
	needed 15 A. 120 V, 60 Hz, dedicated line with a GFCI.	Air heater	600 W
	 The Geysair[®] is located on the same side as the heated backrest. It must NOT be relocated. It must be connected to the hot water supply and be accessible (provide access). Faucet must be freestanding or wall-mounted. The turbine must be remotely installed. The water level will be lower when an AromaFlow is installed. 	WARRANTY	
Others		Controls-LED-Geysair*	5 years
		Bath & turbine*	20 years
	be installed by certified professionals only and according to our Owner's Manual as well as federal, d local building codes and regulations (www.bajoultra.com/dealers/dealer-documentation-and-catalog)	* Some restrictions apply www.bainultr	a.com/warranty

provincial/state and local building codes and regulations (www.bainultra.com/dealers/dealer-documentation-and-catalog

OPALIA 6839 OFF-CENTERED ELLIPSE - LEFT

68" x 39" x 25" (FREESTANDING)

Presenting Opalia®, a collection of exquisitely crafted therapeutic baths with the bold, pure lines of a fascinating opal. Like so many magnificent jewels, Opalia oval baths play on elliptical perfection, with original deck designs that intrigue and delight.



MODEL	тми	TUB		
Freestanding	BOPPOF0LT-XX	BOPPOF0LN-XX		
THERMOMASSEUR (TM Hydro-thermo massag	\$8,815			
Jets		35		
1 heated backrest		Included		
MiaPlus [®] Control (not insta	Included			
BU-Touch Control Application BUTOUCH		\$430		
Geysair®		Included		
AromaCloud [®] * BAROMAC		\$490		
AromaFlow*** BAROMAF NEW		\$950		
Illuzio Chromatherapy Bo	CHRO6	\$925		
2 nd heated backrest (WTS-1 zone) BSHB		\$1,125		

TUB Soaker	\$6,220
AromaCloud®* BAROMAC	\$490
AromaFlow*** BAROMAF NEW	\$950
Illuzio Chromatherapy BCHRO6	\$925
WarmTouchShell [®] BWTS	\$1,125
DOT control	Included with therapy
2 nd WarmTouchShell [®] BWTS2	\$370

FEATURES				
Installation type			F	reestanding
No. of bathers	* *	Imp. gallo	ns	42
US gallons	51			
INTEGRATED WASTE & OVERFLOW BOVERINI-XX p			<mark>(X</mark> p.10	
White 01, Chrome 07, Brushed Nickel 09, Polished Nickel 10, Matte White with UltraVelour finish 32		Installe	d & Included	
STANDARD COLOR p.13				
White 01			Included	

OPTIONS (UPCHARGE APPLICABLE)

COLOR p.13		
Black / White 66	\$475	
FINISH p.6		
UltraVelour Matte Finish (white only) BVEL2	\$850	
UNIVERSAL ARMRESTS BGBGU-XX p.12		
White 01	\$750	
INTEGRATED WASTE & OVERFLOW BOVERINI-XX p.10		
Matte Black 19, Satin Brass 18	\$120	
ISLAND TUB DRAIN™** p.11		
Island Tub Drain [™] BISLDD	\$260	
Cast Iron Island Tub Drain [™] BISLDDCI	\$310	

Don't forget to specify the finish of the integrated waste & overflow. Faucets must be freestanding or wall-mounted. * The AromaCloud[®] is built into the deck (factory installed).

** An Island Tub Drain[™] is required when there is **no access under**

is mandatory (Included). Specify the finish of the waste.

TO ORDER

Complete the ORDER FORM in the bainultra.com/interactive-price-list or on bainultra.com/extranet or send your PO to orderdesk@bainultra.com

FOR THE INSTALLER



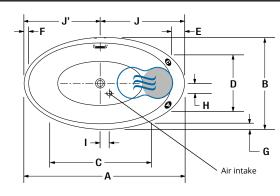


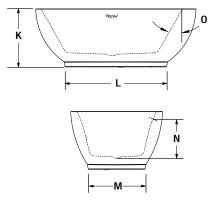


OPALIA 6839 OFF-CENTERED ELLIPSE - LEFT (FREESTANDING)



INSTALLATION





LETTER	DESCRIPTION	MEASURE
А	Total length	68"
в	Total width	39"
c	Bathing well length (at height of jets)	41 5/8"
D	Bathing well width (at height of jets)	23 5/8"
E	Deck width (backrest)	5 1/2"
F	Deck width (feet)	2"
G	Deck width (center)	2 3/8"
н	Air intake to center of drain (long axis)	4 1/4"
I	Air intake to center of drain (trans. axis)	3 7/8"
J	Center of drain to edge of backrest	35 3/4"
J,	Center of drain to edge of backrest	32 1/4"
к	Bath height	24 3/4"
L	Length of the base	43"
м	Width of the base	24"
N	Maximum water level Maximum water level with AromaFlow	15 7/8" 15 5/16"
0	Slope of backrests	31°

AromaCloud[®] position

Control position when factory-installed (Mia® or DOT)

- Indicates heated backrest (TMU)
- (Indicates WarmTouchShell® position (TUB)


Hot water supply required	The hot water supply should be 70% or more of the bath's total water capacity.	Cutting template	# 90000073
supply required	Access to the pump must be at least 18" x 22". Standard connection is 20 A. 120 V, 60 Hz, dedicated	Approx. shipping weight	230 lb
Turbine	line with a Ground-Fault Circuit Interrupter (GFCI). For any additional option, a second line is	Turbine power	550 W
	needed 15 A. 120 V, 60 Hz, dedicated line with a GFCI.	Air heater	600 W
	 The Geysair® is located on the same side as the heated backrest. It must NOT be relocated. It must be connected to the hot water supply and be accessible (provide access). 	WARRANTY	
Others	 Faucet must be freestanding or wall-mounted. The turbine must be remotely installed. 	Controls-LED-Geysair*	5 years
	- The water level will be lower when an AromaFlow is installed.	Bath & turbine*	20 years
Our products must be installed by certified professionals only and according to our Owner's Manual as well as federal, provincial/state and local building codes and regulations (www.bainultra.com/dealers/dealer-documentation-and-catalog).		* Some restrictions apply www.bainultr	a.com/warranty

provi es and regula ions (www.bainultra.com ing co

OPALIA 6839 OFF-CENTERED ELLIPSE - RIGHT

68" x 39" x 25" (FREESTANDING)

Presenting Opalia®, a collection of exquisitely crafted therapeutic baths with the bold, pure lines of a fascinating opal. Like so many magnificent jewels, Opalia oval baths play on elliptical perfection, with original deck designs that intrigue and delight.



MODEL	ТМU	TUB	
Freestanding	BOPPOF0RT-XX	BOPPOF0RN-XX	
THERMOMASSEUR (TM Hydro-thermo massage		\$8,815	
Jets		35	
1 heated backrest		Included	
MiaPlus [®] Control (not insta	Included		
BU-Touch Control Application BUTOUCH		\$430	
Geysair®		Included	
AromaCloud®* BAROMAC		\$490	
AromaFlow*** BAROMAF NEW		\$950	
Illuzio Chromatherapy BCHRO6		\$925	
2 nd heated backrest (WTS-	2 nd heated backrest (WTS-1 zone) BSHB		

TUB Soaker	\$6,220
AromaCloud®* BAROMAC	\$490
AromaFlow*** BAROMAF NEW	\$950
Illuzio Chromatherapy BCHRO6	\$925
WarmTouchShell [®] BWTS	\$1,125
DOT control	Included with therapy
2 nd WarmTouchShell® BWTS2	\$370

FEATURES				
Installation type			F	reestanding
No. of bathers	* *	Imp. gallo	ns	42
US gallons	51			
INTEGRATED WASTE & O	OVERFLO		<mark>(X</mark> p.10	
White 01, Chrome 07, Brushed Nickel 09, Polished Nickel 10, Matte White with UltraVelour finish 32		Installed	d & Included	
STANDARD COLOR p.13	3			
White 01				Included

OPTIONS (UPCHARGE APPLICABLE)

COLOR p.13	
Black / White 66	\$475
FINISH p.6	
UltraVelour Matte Finish (white only) BVEL2	\$850
UNIVERSAL ARMRESTS BGBGU-XX p.12	
White 01	\$750
INTEGRATED WASTE & OVERFLOW BOVERINI-XX p.10	
Matte Black 19, Satin Brass 18	\$120
ISLAND TUB DRAIN™** p.11	
Island Tub Drain [™] BISLDD	\$260
Cast Iron Island Tub Drain [™] BISLDDCI	\$310

Don't forget to specify the **finish of the integrated waste & overflow**. Faucets must be freestanding or wall-mounted. * The AromaCloud[®] is built into the deck (factory installed).

** An Island Tub Drain[™] is required when there is **no access under**

the bath. *** When ordering an AromaFlow, an Integrated waste & overflow is mandatory (Included). Specify the finish of the waste.

TO ORDER

Complete the ORDER FORM in the bainultra.com/interactive-price-list or on bainultra.com/extranet or send your PO to orderdesk@bainultra.com

FOR THE INSTALLER



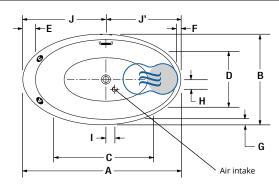


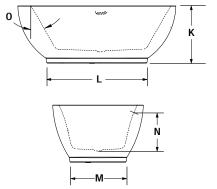


OPALIA 6839 OFF-CENTERED ELLIPSE - RIGHT (FREESTANDING)



INSTALLATION





LETTER	DESCRIPTION	MEASURE
A	Total length	68"
в	Total width	39"
с	Bathing well length (at height of jets)	41 5/8"
D	Bathing well width (at height of jets)	23 5/8"
E	Deck width (feet)	5 1/2"
F	Deck width (backrest)	2"
G	Deck width (center)	2 3/8"
н	Air intake to center of drain (long axis)	4 1/4"
I	Air intake to center of drain (trans. axis)	3 7/8"
J	Center of drain to edge of backrest	35 3/4"
J'	Center of drain to edge of backrest	32 1/4"
к	Bath height	24 3/4"
L	Length of the base	43"
м	Width of the base	24"
N	Maximum water level Maximum water level with AromaFlow	15 7/8" 15 5/16"
0	Slope of backrests	31°

AromaCloud[®] position

Control position when factory-installed (Mia® or DOT)

- Indicates heated backrest (TMU)
- Indicates WarmTouchShell® position (TUB)

TECHN		CDEC		A T1/	
	IICAL	SPEU	JIFIL.	ΑΠ	

TECHNICAL SP	ECIFICATIONS		
Hot water supply required	The hot water supply should be 70% or more of the bath's total water capacity.	Cutting template	# 90000073
supply required	Access to the pump must be at least 18" x 22". Standard connection is 20 A. 120 V, 60 Hz, dedicated	Approx. shipping weight	230 lb
Turbine	line with a Ground-Fault Circuit Interrupter (GFCI). For any additional option, a second line is	Turbine power	550 W
	needed 15 A. 120 V, 60 Hz, dedicated line with a GFCI.	Air heater	600 W
Others	 The Geysair® is located on the same side as the heated backrest. It must NOT be relocated. It must be connected to the hot water supply and be accessible (provide access). 	WARRANTY	
	 Faucet must be freestanding or wall-mounted. The turbine must be remotely installed. 	Controls-LED-Geysair*	5 years
	- The water level will be lower when an AromaFlow is installed.	Bath & turbine*	20 years
	t be installed by certified professionals only and according to our Owner's Manual as well as federal, d local building codes and regulations (www.bainultra.com/dealers/dealer-documentation-and-catalog).	* Some restrictions apply www.bainult	ra.com/warranty

PALIA 6839 OBLIQUE ELLIPSE - LEFT

68" x 39" x 25" (FREESTANDING)

Presenting Opalia®, a collection of exquisitely crafted therapeutic baths with the bold, pure lines of a fascinating opal. Like so many magnificent jewels, Opalia oval baths play on elliptical perfection, with original deck designs that intrigue and delight.



PRODUCT NO.

MODEL	тми	ТИВ	
Freestanding	BOPPOFXLT-XX	BOPPOFXLN-XX	
THERMOMASSEUR (TM Hydro-thermo massag		\$8,815	
Jets	35		
1 heated backrest	1 heated backrest		
MiaPlus [®] Control (not insta	Included		
BU-Touch Control Applic	\$430		
Geysair®	Included		
AromaCloud®* BAROMAC	AromaCloud®* BAROMAC		
AromaFlow*** BAROMAF	\$950		
Illuzio Chromatherapy Bo	\$925		
2 nd heated backrest (WTS-	2 nd heated backrest (WTS-1 zone) BSHB		

TUB Soaker	\$6,220
AromaCloud®* BAROMAC	\$490
AromaFlow*** BAROMAF NEW	\$950
Illuzio Chromatherapy BCHRO6	\$925
WarmTouchShell [®] BWTS	\$1,125
DOT control	Included with therapy
2 nd WarmTouchShell [®] BWTS2	\$370

FEATURES				
Installation type	Installation type		F	reestanding
No. of bathers	* *	Imp. gallo	ns	42
US gallons	51			
INTEGRATED WASTE & OVERFLOW BOVERINI-XX p. 10				
White 01, Chrome 07, Brushed Nickel 09, Polished Nickel 10, Matte White with UltraVelour finish 32		Installe	d & Included	
STANDARD COLOR p.	13			
White 01				Included

OPTIONS (UPCHARGE APPLICABLE)

COLOR p. 13 Image: Second Se		
Black / White 66 FINISH p.6 UltraVelour Matte Finish (white only) BVEL2 \$850 UNIVERSAL ARMRESTS BGBGU-XX p.12 \$750 White 01 \$750 INTEGRATED WASTE & OVERFLOW BOVERINI-XX p.10 \$120 Matte Black 19, Satin Brass 18 \$120	COLOR p.13	
UltraVelour Matte Finish (white only) BVEL2 \$850 UNIVERSAL ARMRESTS BGBGU-XX p.12 \$750 White 01 \$750 INTEGRATED WASTE & OVERFLOW BOVERINI-XX p.10 \$100 Matte Black 19, Satin Brass 18 \$120	Black / White 66	\$475
UNIVERSAL ARMRESTS BGBGU-XX p. 12 White 01 \$750 INTEGRATED WASTE & OVERFLOW BOVERINI-XX p. 10 Matte Black 19, Satin Brass 18 \$120	FINISH p.6	
White 01\$750INTEGRATED WASTE & OVERFLOW BOVERINI-XX p.10Matte Black 19, Satin Brass 18\$120	UltraVelour Matte Finish (white only) BVEL2	\$850
INTEGRATED WASTE & OVERFLOW BOVERINI-XX p. 10 Matte Black 19, Satin Brass 18 \$120	UNIVERSAL ARMRESTS BGBGU-XX p.12	
Matte Black 19, Satin Brass 18 \$120	White 01	\$750
	INTEGRATED WASTE & OVERFLOW BOVERINI-XX p.10	
ICLAND THE DEALNIMER 44	Matte Black 19, Satin Brass 18	\$120
ISLAND TUB DRAIN **** p. 11	ISLAND TUB DRAIN™** p.11	
Island Tub Drain [™] BISLDD \$260	Island Tub Drain [™] BISLDD	\$260
Cast Iron Island Tub Drain [™] BISLDDCI \$310	Cast Iron Island Tub Drain [™] BISLDDCI	\$310

Don't forget to specify the **finish of the integrated waste & overflow**. Faucets must be freestanding or wall-mounted. * The AromaCloud[®] is built into the deck (factory installed).

** An Island Tub Drain[™] is required when there is **no access under**

the bath. *** When ordering an AromaFlow, an Integrated waste & overflow is mandatory (Included). Specify the finish of the waste.

TO ORDER

Complete the ORDER FORM in the bainultra.com/interactive-price-list or on bainultra.com/extranet or send your PO to orderdesk@bainultra.com

FOR THE INSTALLER



OPALIA®

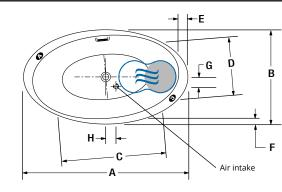


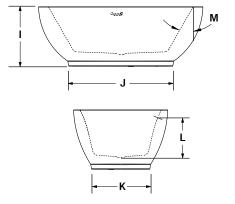


OPALIA 6839 OBLIQUE ELLIPSE - LEFT (FREESTANDING)



INSTALLATION





LETTER	DESCRIPTION	MEASURE
Α	Total length	68"
в	Total width	39"
с	Bathing well length (at height of jets)	41 5/8"
D	Bathing well width (at height of jets)	23 5/8"
E	Deck width (backrests)	3 7/8"
F	Deck width (center)	2 3/8"
G	Air intake to center of drain (long axis)	3 7/8"
н	Air intake to center of drain (trans. axis)	4 1/4"
I	Bath height	24 3/4"
J	Length of the base	43"
к	Width of the base	24"
L	Maximum water level Maximum water level with AromaFlow	15 7/8" 15 5/16"
м	Slope of backrests	31°

AromaCloud[®] position

Control position when factory-installed (Mia® or DOT)

Indicates heated backrest (TMU)

Indicates WarmTouchShell® position (TUB)

TECHNICAL SPECIFICATIONS

ILCHNICAL SI	Leinexholds			
Hot water supply required	The hot water supply should be 70% or more of the bath's total water capacity.	Cutting template	# 90000073	
supply required	Access to the pump must be at least 18" x 22". Standard connection is 20 A. 120 V, 60 Hz, dedicated line with a Ground-Fault Circuit Interrupter (GFCI). For any additional option, a second line is needed 15 A. 120 V, 60 Hz, dedicated line with a GFCI.	Approx. shipping weight	230 lb	
Turbine		Turbine power	550 W	
		Air heater	600 W	
Others	 The Geysair[®] is located on the same side as the heated backrest. It must NOT be relocated. It must be connected to the hot water supply and be accessible (provide access). Faucet must be freestanding or wall-mounted. The turbine must be remotely installed. The water level will be lower when an AromaFlow is installed. 	WARRANTY		
		Controls-LED-Geysair*	5 years	
		Bath & turbine*	20 years	
	t be installed by certified professionals only and according to our Owner's Manual as well as federal, d local building codes and regulations (www.bainultra.com/dealers/dealer-documentation-and-ratalog)	* Some restrictions apply www.bainult	ra.com/warranty	

provincial/state and local building codes and regulations (www.bainultra.com/dealers/dealer-documentation-and-catalog).

OPALIA 6839 OBLIQUE ELLIPSE - RIGHT

68" x 39" x 25" (FREESTANDING)

Presenting Opalia®, a collection of exquisitely crafted therapeutic baths with the bold, pure lines of a fascinating opal. Like so many magnificent jewels, Opalia oval baths play on elliptical perfection, with original deck designs that intrigue and delight.

PRODUCT NO.

MODEL	ТМU	TUB	
Freestanding BOPPOFXRT-XX		BOPPOFXRN-XX	
THERMOMASSEUR (TM Hydro-thermo massag	\$8,815		
Jets	35		
1 heated backrest	Included		
MiaPlus [®] Control (not insta	Included		
BU-Touch Control Applic	\$430		
Geysair®	Included		
AromaCloud®* BAROMAC	AromaCloud [®] * BAROMAC		
AromaFlow*** BAROMAF	\$950		
Illuzio Chromatherapy Bo	\$925		
2 nd heated backrest (WTS-	2 nd heated backrest (WTS-1 zone) BSHB		

TUB Soaker	\$6,220
AromaCloud [®] * BAROMAC	\$490
AromaFlow*** BAROMAF NEW	\$950
Illuzio Chromatherapy BCHRO6	\$925
WarmTouchShell [®] BWTS	\$1,125
DOT control	Included with therapy
2 nd WarmTouchShell [®] BWTS2	\$370

FEATURES				
Installation type		F	reestanding	
No. of bathers	* *	Imp. gallo	ns	42
US gallons	51			
INTEGRATED WASTE & OVERFLOW BOVERINI-XX p. 10				
White 01, Chrome 07, Brus Polished Nickel 10, Matte UltraVelour finish 32		9,	Installe	d & Included
STANDARD COLOR p. 1	13			
White 01				Included

OPTIONS (UPCHARGE APPLICABLE)

COLOR p.13	
Black / White 66	\$475
FINISH p.6	
UltraVelour Matte Finish (white only) BVEL2	\$850
UNIVERSAL ARMRESTS BGBGU-XX p.12	
White 01	\$750
INTEGRATED WASTE & OVERFLOW BOVERINI-XX p.10	
Matte Black 19, Satin Brass 18	\$120
ISLAND TUB DRAIN™** p.11	
Island Tub Drain [™] BISLDD	\$260
Cast Iron Island Tub Drain [™] BISLDDCI	\$310

Don't forget to specify the finish of the integrated waste & overflow. Faucets must be freestanding or wall-mounted. * The AromaCloud[®] is built into the deck (factory installed).

** An Island Tub Drain[™] is required when there is **no access under**

the bath. *** When ordering an AromaFlow, an Integrated waste & overflow is mandatory (Included). Specify the finish of the waste.

TO ORDER

Complete the ORDER FORM in the bainultra.com/interactive-price-list or on bainultra.com/extranet or send your PO to orderdesk@bainultra.com

FOR THE INSTALLER



OPALIA®

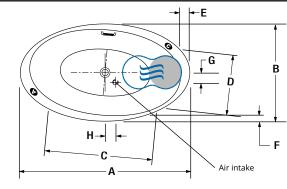


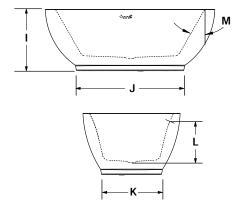


OPALIA 6839 OBLIQUE ELLIPSE - RIGHT (FREESTANDING)



INSTALLATION





LETTER	DESCRIPTION	MEASURE
A	Total length	68"
в	Total width	39"
с	Bathing well length (at height of jets)	41 5/8"
D	Bathing well width (at height of jets)	23 5/8"
E	Deck width (backrests)	3 7/8"
F	Deck width (center)	2 3/8"
G	Air intake to center of drain (long axis)	3 7/8"
н	Air intake to center of drain (trans. axis)	4 1/4"
I	Bath height	24 3/4"
J	Length of the base	43"
к	Width of the base	24"
L	Maximum water level Maximum water level with AromaFlow	15 7/8" 15 5/16"
м	Slope of backrests	31°

AromaCloud[®] position

Control position when factory-installed (Mia[®] or DOT)

Indicates heated backrest (TMU)

(
implicates WarmTouchShell® position (TUB)

TECHNICAL SPECIFICATIONS

TECHNICAE SP	Leinearions		
Hot water supply required	The hot water supply should be 70% or more of the bath's total water capacity.	Cutting template	# 90000073
supply required	Access to the pump must be at least 18" x 22". Standard connection is 20 A. 120 V, 60 Hz, dedicated	Approx. shipping weight	230 lb
Turbine	line with a Ground-Fault Circuit Interrupter (GFCI). For any additional option, a second line is	Turbine power	550 W
	needed 15 A. 120 V, 60 Hz, dedicated line with a GFCI.	Air heater	600 W
Others	 The Geysair® is located on the same side as the heated backrest. It must NOT be relocated. It must be connected to the hot water supply and be accessible (provide access). 	WARRANTY	
	 Faucet must be freestanding or wall-mounted. The turbine must be remotely installed. 	Controls-LED-Geysair*	5 years
	- The water level will be lower when an AromaFlow is installed.	Bath & turbine*	20 years
	t be installed by certified professionals only and according to our Owner's Manual as well as federal,	* Some restrictions apply www.bainult	ra.com/warranty

provincial/state and local building codes and regulations (www.bainultra.com/dealers/dealer-documentation-and-catalog).

SCALA 6638

66" x 38" x 25" (FREESTANDING)

Scala, this freestanding bath has an aesthetic refinement that translates into a contemporary version of the Rococo style bathtub on lion's feet.



MODEL	тми	TUB
Freestanding	BSCMOF00T-XX	BSCMOF00N-XX
THERMOMASSEUR (TM Hydro-thermo massage	\$10,875	
Jets		38
1 heated backrest & head	Included	
MiaPlus [®] Control*	Included	
BU-Touch Control Applica	Included	
Geysair®	Included	
AromaCloud®	N/A	
AromaFlow*** BAROMAF	\$950	
Illuzio Chromatherapy BCHRO6		\$925
2 nd heated backrest (WTS-	1 zone) BSHB	\$1,125

\$8,750
N/A
\$950
\$925
\$1,125
Included with therapy
\$370

FEATURES				
Installation type			F	reestanding
No. of bathers	* *	Imp. gallo	ns	51
US gallons	62			
INTEGRATED WASTE 8	OVERFLO		xx p. 10	
White 01, Chrome 07, Brushed Nickel 09, Polished Nickel 10, Matte White with UltraVelour finish 32			Installe	d & Included
FEET (specify finish) BFEETSC-XX p.12				
Matte Black 19, Satin Bra	ss 18		Installe	d & Included
STANDARD COLOR p.	13			
White 01				Included

OPTIONS (UPCHARGE APPLICABLE)

FINISH p.6	
UltraVelour Matte Finish (white only) BVEL2	\$850
ARMRESTS (2) BGBSC-XX p.12	
Chrome 07, Brushed Nickel 09, Polished Nickel 10	\$1,950
Matte Black 19, Satin Brass 18	\$1,300
FEET (specify finish) BFEETSC-XX p. 12	
Chrome 07, Brushed Nickel 09, Polished Nickel 10	\$1,100
INTEGRATED WASTE & OVERFLOW BOVERINI-XX p.10	
Matte Black 19, Satin Brass 18	\$120
ISLAND TUB DRAIN™** p.11	
Island Tub Drain [™] BISLDD	\$260
Cast Iron Island Tub Drain [™] BISLDDCI	\$310
IF REQUIRED BY CONSTRUCTION CODE	
Brass waste & overflow kit BDRCOB	\$240
Brass waste kit BDRCB	\$60

Don't forget that this model is available in White only.
 Don't forget to specify the finish of the integrated waste & overflow, feet and armrests.

- * Control and faucet cannot be installed on the deck of the bath. ** An Island Tub Drain[™] is required when there is **no access under**
- the bath. *** When ordering an AromaFlow, an Integrated waste & overflow is mandatory (Included). Specify the finish of the waste.

TO ORDER

Complete the ORDER FORM in the bainultra.com/interactive-price-list or on bainultra.com/extranet or send your PO to orderdesk@bainultra.com




SCALA™



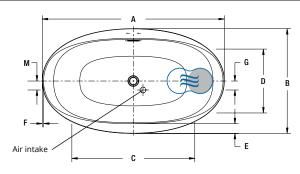


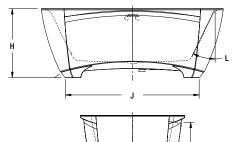




SCALA 6638 (FREESTANDING)

INSTALLATION





Α	Total length	66"
в	Total width	38"
с	Bathing well length	44 1/2"
D	Bathing well width	23 1/8"
E	Deck width at sides	3 1/2"
F	Deck width at ends	1/2"
G	Center drain to air intake	3 1/4"
н	Total height to headrest	25"
I	Maximum water level Maximum water level with AromaFlow	16 ^{7/8} " 15"
J	Base length	48 3/8"
к	Base width	22 5/8"
L	Slope of backrests	26°
м	Center drain to center air intake	3 1/4"

Indicates heated backrest (TMU)

LETTER

DESCRIPTION

(indicates WarmTouchShell® position (TUB)

TECHNICAL SP	PECIFICATIONS		
Hot water supply required	The hot water supply should be 70% or more of the bath's total water capacity.	Cutting template	# 90000077
supply required	Access to the pump must be at least 18" x 22". Standard connection is 20 A. 120 V, 60 Hz, dedicated	Approx. shipping weight	250 lb
Turbine	line with a Ground-Fault Circuit Interrupter (GFCI). For any additional option, a second line is	Turbine power	550 W
	needed 15 A. 120 V, 60 Hz, dedicated line with a GFCI. Air vent necessary: 2" x 4" minimum.	Air heater	600 W
	 The Geysair® is located on the same side as the heated backrest. It must NOT be relocated. It must be connected to the hot water supply and be accessible (provide access). 	WARRANTY	
Others	 Faucet must be freestanding or wall-mounted. The turbine must be remotely installed. 	Controls-LED-Geysair*	5 years
	- TMU: Control must be wall-mounted. - TUB: DOT control will be installed on TUB.	Bath & turbine*	20 years
	- The water level will be lower when an AromaFlow is installed.	* Some restrictions apply www.bainul	tra.com/warranty

Our products must be installed by certified professionals only and according to our Owner's Manual as well as federal, provincial/state and local building codes and regulations (www.bainultra.com/dealers/dealer-documentation-and-catalog).

The specifications shown indicate the outer edge dimension and the inside bathing capacity dimension measured at air jets' height. The manufacturer accepts a 1/4" [0.64 cm] variance. There are variations on each product and specifications are subject to change as we improve upon our product as required. The dimensions needed for site preparation and structure building will differ. BainUltra* assumes no responsibility for preparatory work done prior to the product being on site.

MEASURE

SCALA 7242 72" x 42" x 25" (FREESTANDING)

Scala, this freestanding bath has an aesthetic refinement that translates into a contemporary version of the Rococo style bathtub on lion's feet.

PROUCT NO.

MODEL	тми	TUB	
Freestanding BSCVOF00T-XX		BSCVOF00N-XX	
THERMOMASSEUR (TM Hydro-thermo massage	\$11,750		
Jets		41	
1 heated backrest & head	Included		
MiaPlus [®] Control*	Included		
BU-Touch Control Applica	Included		
Geysair®	Included		
AromaCloud®	N/A		
AromaFlow*** BAROMAF	\$950		
Illuzio Chromatherapy BC	\$925		
2 nd heated backrest (WTS-	\$1,125		

TUB Soaker	\$9,050
AromaCloud®	N/A
AromaFlow*** BAROMAF NEW	\$950
Illuzio Chromatherapy BCHRO6	\$925
WarmTouchShell [®] BWTS	\$1,125
DOT control	Included with therapy
2 nd WarmTouchShell® BWTS2	\$370

FEATURES				
Installation type			F	reestanding
No. of bathers	* *	Imp. gallo	ns	63
US gallons	76			
INTEGRATED WASTE 8	OVERFLO		xx p. 10	
White 01, Chrome 07, Brushed Nickel 09, Polished Nickel 10, Matte White with UltraVelour finish 32		Installed & Included		
FEET (specify finish) BFEETSC-XX p.12				
Matte Black 19, Satin Bra	ss 18		Installe	d & Included
STANDARD COLOR p.	13			
White 01				Included

OPTIONS (UPCHARGE APPLICABLE) FINISH p.6 UltraVelour Matte Finish (white only) BVEL2 \$850 ARMRESTS (2) BGBSC-XX p. 12 Chrome 07, Brushed Nickel 09, Polished Nickel 10 \$1,950 Matte Black 19, Satin Brass 18 \$1,300 FEET (specify finish) BFEETSC-XX p. 12 Chrome 07, Brushed Nickel 09, Polished Nickel 10 \$1,100 **INTEGRATED WASTE & OVERFLOW BOVERINI-XX p.10** Matte Black 19, Satin Brass 18 \$120 ISLAND TUB DRAIN™** p.11 Island Tub Drain[™] BISLDD \$260 Cast Iron Island Tub Drain[™] BISLDDCI \$310 IF REQUIRED BY CONSTRUCTION CODE Brass waste & overflow kit BDRCOB \$240 Brass waste kit BDRCB \$60

Don't forget that this model is available in **White only**.

Don't forget to specify the finish of the integrated waste & overflow, feet and armrests.

- * Control and faucet cannot be installed on the deck of the bath.
 ** An Island Tub Drain[™] is required when there is **no access under the bath**.
- *** When ordering an AromaFlow, an Integrated waste & overflow is mandatory (Included). Specify the finish of the waste.

TO ORDER

Complete the ORDER FORM in the bainultra.com/interactive-price-list or on bainultra.com/extranet or send your PO to orderdesk@bainultra.com



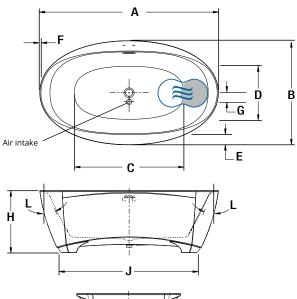




Armrests (2), offered in option

SCALA 7242 (FREESTANDING)





Κ

Feet (shown in Matte Black)					
LETTER	DESCRIPTION	MEASURE			
Α	Total length	72"			
В	Total width	42"			
с	Bathing well length	50"			
D	Bathing well width	26 1/2"			
E	Deck width at sides	4 1/8"			
F	Deck width at ends	1/2"			
G	Center drain to air intake	3 5/8"			
н	Total height to headrest	25"			
I	Maximum water level Maximum water level with AromaFlow	16 7/8" 15"			
J	Base length	54 3/8"			

Indicates heated backrest (TMU)

Base width

к

L

(indicates WarmTouchShell® position (TUB)

Slope of backrests

Hot water supply required	The hot water supply should be 70% or more of the bath's total water capacity.	Cutting template	# 90000076
Supply required	Access to the pump must be at least 18" x 22". Standard connection is 20 A. 120 V, 60 Hz, dedicated	Approx. shipping weight	300 lb
Turbine	line with a Ground-Fault Circuit Interrupter (GFCI). For any additional option, a second line is	Turbine power	550 W
	needed 15 A. 120 V, 60 Hz, dedicated line with a GFCI. Air vent necessary: 2" x 4" minimum.	Air heater	600 W
Others	 The Geysair® is located on the same side as the heated backrest. It must NOT be relocated. It must be connected to the hot water supply and be accessible (provide access). 	WARRANTY	
	 Faucet must be freestanding or wall-mounted. The turbine must be remotely installed. 	Controls-LED-Geysair*	5 years
	- TMU: Control must be wall-mounted. - TUB: DOT control will be installed on TUB.	Bath & turbine*	20 years
	- The water level will be lower when an AromaFlow is installed.	* Some restrictions apply www.bainul	tra.com/warranty

Our products must be installed by certified professionals only and according to our Owner's Manual as well as federal, provincial/state and local building codes and regulations (www.bainultra.com/dealers/dealer-documentation-and-catalog).

The specifications shown indicate the outer edge dimension and the inside bathing capacity dimension measured at air jets' height. The manufacturer accepts a 1/4" [0.64 cm] variance. There are variations on each product and specifications are subject to change as we improve upon our product as required. The dimensions needed for site preparation and structure building will differ. BainUltra* assumes no responsibility for preparatory work done prior to the product being on site.

24 1/8"

27°

VIBE 5828 58" x 28" x 21" (FREESTANDING)

Vibe is a collection of therapeutic bathtubs with minimalist and contemporary flair. The collection is perfect for urban city dwellers who want to bring value and refinement to smaller bathrooms.



MODEL	ТМ	1U	τι	JB
Freestanding	BVICRF	00T-XX	BVICRF	00N-XX
THERMOMASSEUR (TMU) Hydro-thermo massage • Air jet system			\$8,655	
Jets			40	
1 heated backrest				Included
MiaPlus [®] Control*				Included
BU-Touch Control Applic	ation BUTOU	СН		\$430
Geysair®				Included
AromaFlow*** BAROMAF	NEW			\$950
Illuzio Chromatherapy BC	CHRO6			\$925
TUB Soaker			\$6	5,430
AromaFlow*** BAROMAF NEW			\$950	
Illuzio Chromatherapy BCHRO6			\$925	
WarmTouchShell [®] BWTS	chShell® BWTS \$1,1		\$1,125	
DOT control			Included with therapy	
FEATURES				
Installation type		Freestanding		
No. of bathers	*	Imp. gallons		36
US gallons	44	4		
INTEGRATED WASTE & OVERFLOW BOVERINI-XX p. 10				
White 01, Chrome 07, Brushed Nickel 09, Polished Nickel 10, Matte White with			Installed & Included	

OPTIONS (UPCHARGE APPLICABLE)

COLOR p.13	
Black / White 66	\$475
FINISH p.6	
UltraVelour Matte Finish (white only) BVEL2	\$850
UNIVERSAL ARMRESTS BGBGU-XX p.12	
White 01	\$750
INTEGRATED WASTE & OVERFLOW BOVERINI-XX p.10	
Matte Black 19, Satin Brass 18	\$120
ISLAND TUB DRAIN™** p.11	
Island Tub Drain [™] BISLDD	\$260
Cast Iron Island Tub Drain™ BISLDDCI	\$310
IF REQUIRED BY CONSTRUCTION CODE	
Brass waste & overflow kit BDRCOB	\$240
Brass waste kit BDRCB	\$60

 Don't forget to specify the finish of the integrated waste & overflow.
 * Control must be wall-mounted. Faucets must be freestanding or wall-mounted.

- ** An Island Tub Drain™ is required when there is **no access under the bath**.
- *** When ordering an AromaFlow, an Integrated waste & overflow is mandatory (Included). Specify the finish of the waste.

TO ORDER

Included

Complete the ORDER FORM in the bainultra.com/interactive-price-list or on bainultra.com/extranet or send your PO to orderdesk@bainultra.com

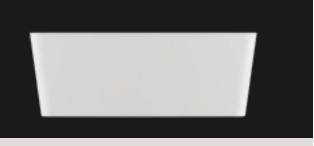
FOR THE INSTALLER



White 01

UltraVelour finish 32

STANDARD COLOR p.13

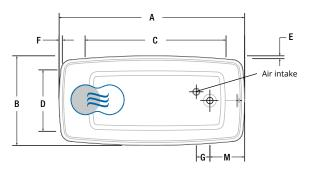


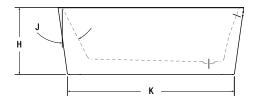


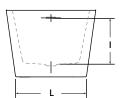


VIBE 5828 (FREESTANDING)

INSTALLATION







LETTER	DESCRIPTION	MEASURE
Α	Total length	58"
в	Total width	28"
с	Bathing well length	44"
D	Bathing well width	19 1/8"
E	Deck width	7/8"
F	Deck width at headrest	1"
G	Center drain to air intake	4 1/4"
н	Total height	21"
I	Maximum water level Maximum water level with AromaFlow	14 5/16" 12 1/2"
J	Slope of backrest	27°
к	Base length	52 1/8"
L	Base width	22 1/8"
м	Outer edge to center of drain	10 7/8"

Indicates heated backrest (TMU)

(indicates WarmTouchShell® position (TUB)

TECHNICAL SPECIFICATIONS

Hot water supply required	Trequired The hot water supply should be 70% or more of the bath's total water capacity. Access to the pump must be at least 18" x 22". Standard connection is 20 A. 120 V, 60 Hz, dedicated line with a Ground-Fault Circuit Interrupter (GFCI). For any additional option, a second line is		Cutting template	# 9000078	
supply required			Approx. shipping weight	225 II	
Turbine			Turbine power	550 V	
	needed 15 A. 120 V, 60 Hz, dedicated line with a GFCI. Air vent necessary: 2" x 4" minimum.		Air heater	600 V	
Others	 The Geysair® is located on the same side as the heated backrest. It must NOT be relocated. It must be connected to the hot water supply and be accessible (provide access). 		WARRANTY		
	Faucet must be freestanding or wall-mounted. The turbine must be remotely installed .		Controls-LED-Geysair*	5 year	
	 Controls cannot be installed on the deck of the bath. The water level will be lower when an AromaFlow is installed. 		Bath & turbine*	20 year	
	t be installed by certified professionals only and according to our Owner's Manual as well as federal,		* Some restrictions apply www.bainulti	a.com/warranty	

provincial/state and local building codes and regulations (www.bainultra.com/dealers/dealer-documentation-and-catalog).

The specifications shown indicate the outer edge dimension and the inside bathing capacity dimension measured at air jets' height. The manufacturer accepts a 1/4" [0.64 cm] variance. There are variations on each product and specifications are subject to change as we improve upon our product as required. The dimensions needed for site preparation and structure building will differ. BainUltra* assumes no responsibility for preparatory work done prior to the product being on site.

90000078 225 lb 550 W 600 W

> 5 years 20 years

VIBE BACK TO WALL 5828

58" x 28" x 21" (FREESTANDING)

Vibe is a collection of therapeutic bathtubs with minimalist and contemporary flair. The collection is perfect for urban city dwellers who want to bring value and refinement to smaller bathrooms.

PRODUCT NO.

MODEL	ТМU	TUB
BTW - Left	BVBCHW0LT-XX	BVBCHW0LN-XX
BTW - Right	BVBCHW0RT-XX	BVBCHW0RN-XX
Front overflow - Left	BVFCHW0LT-XX	BVFCHW0LN-XX
Front overflow - Right	BVFCHW0RT-XX	BVFCHW0RN-XX
THERMOMASSEUR (TM Hydro-thermo massag	\$9,155	
Jets	40	
1 heated backrest	Included	
MiaPlus [®] Control*	Included	
BU-Touch Control Applic	\$430	
Geysair®	Included	
AromaFlow*** BAROMAF	\$950	
Illuzio Chromatherapy BC	\$925	

TUB Soaker	\$6,705
AromaFlow*** BAROMAF NEW	\$950
Illuzio Chromatherapy BCHRO6	\$925
WarmTouchShell [®] BWTS	\$1,125
DOT control	Included with therapy

FEATURES				
Installation type			Freestanding (Back to wall)	
No. of bathers	•	Imp. gallo	ns	36
US gallons	44			
INTEGRATED WASTE & OVERFLOW BOVERINI			xx p. 10	
White 01, Chrome 07, Brushed Nickel 09, Polished Nickel 10, Matte White with UltraVelour finish 32		9,	Installe	d & Included
STANDARD COLOR p.13				
White 01				Included

OPTIONS (UPCHARGE APPLICABLE)	
COLOR p.13	
Black / White 66	\$475
FINISH p.6	
UltraVelour Matte Finish (white only) BVEL2	\$850
UNIVERSAL ARMRESTS BGBGU-XX p.12	
White 01	\$750
INTEGRATED WASTE & OVERFLOW BOVERINI-XX p. 10	
Matte Black 19, Satin Brass 18	\$120
ISLAND TUB DRAIN™** p.11	
Island Tub Drain [™] BISLDD	\$260
Cast Iron Island Tub Drain™ BISLDDCI	\$310
IF REQUIRED BY CONSTRUCTION CODE	
Brass waste & overflow kit BDRCOB	\$240
Brass waste kit BDRCB	\$60

 Don't forget to specify the finish of the integrated waste & overflow.
 Control must be wall-mounted. Faucets must be freestanding or wall-mounted.

- ** An Island Tub Drain[™] is required when there is no access under the bath.
- *** When ordering an AromaFlow, an Integrated waste & overflow is mandatory (Included). Specify the finish of the waste.


TO ORDER

VIDEO (3:20 MIN)

Complete the ORDER FORM in the bainultra.com/interactive-price-list or on bainultra.com/extranet or send your PO to orderdesk@bainultra.com

FOR THE INSTALLER





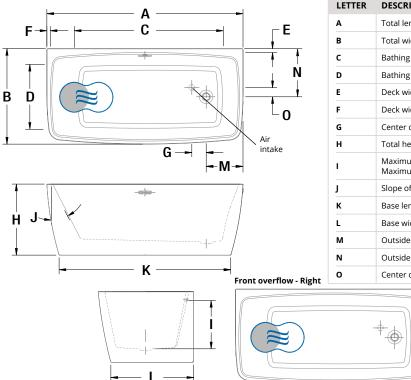


Front Overflow - Right

VIBE BACK TO WALL 5828 (FREESTANDING)



INSTALLATION



LETTER	DESCRIPTION	MEASURE
Α	Total length	58"
В	Total width	28 1/4"
с	Bathing well length	44"
D	Bathing well width	19 1/8"
E	Deck width to wall	1 1/8"
F	Deck width at headrest	1"
G	Center drain to air intake	4 1/4"
н	Total height	21"
I	Maximum water level Maximum water level with AromaFlow	14 5/16" 12 1/2"
J	Slope of backrest	27°
к	Base length	50 3/4"
L	Base width	24 1/2"
м	Outside edge to center bath drain	10 7/8"
N	Outside edge (wall) to center bath drain	14 1/4"
o	Center drain to center air intake	2 3/4"

Indicates heated backrest (TMU)

(a) Indicates WarmTouchShell® position (TUB)

90000079 225 lb 550 W 600 W

> 5 years 20 years

TECHNICAL SPECIFICATIONS

Hot water supply required	The hot water supply should be 70% or more of the bath's total water capacity.	Cutting template	# 9000007
supply required	Access to the pump must be at least 18" x 22". Standard connection is 20 A. 120 V, 60 Hz, dedicated	Approx. shipping weight	225
Turbine	line with a Ground-Fault Circuit Interrupter (GFCI). For any additional option, a second line is	Turbine power	550 \
	needed 15 A. 120 V, 60 Hz, dedicated line with a GFCI. Air vent necessary: 2" x 4" minimum.	Air heater	600 \
	 The Geysair® is located on the same side as the heated backrest. It must NOT be relocated. It must be connected to the hot water supply and be accessible (provide access). 	WARRANTY	
Others	Faucet must be freestanding or wall-mounted. The turbine must be remotely installed .	Controls-LED-Geysair*	5 year
	 Controls cannot be installed on the deck of the bath. The water level will be lower when an AromaFlow is installed. 	Bath & turbine*	20 year
	be installed by certified professionals only and according to our Owner's Manual as well as federal,	* Some restrictions apply www.bainultr	a.com/warranty

provincial/state and local building codes and regulations (www.bainultra.com/dealers/dealer-documentation-and-catalog).

VIBE OVAL 5830

58" x 30" x 21" (FREESTANDING)

Vibe is a collection of therapeutic bathtubs with minimalist and contemporary flair. The collection is perfect for urban city dwellers who want to bring value and refinement to smaller bathrooms.

PRODUCT NO.

	l .			
MODEL	τN	٨U	τι	JB
Freestanding BVIAOF00T-XX		BVIAOF	00N-XX	
THERMOMASSEUR (TMU) Hydro-thermo massage • Air jet system			\$8	8,655
Jets				35
1 heated backrest				Included
MiaPlus [®] Control*				Included
BU-Touch Control Applic	ation BUTOU	СН		\$430
Geysair®				Included
AromaFlow*** BAROMAF	NEW			\$950
Illuzio Chromatherapy Bo	CHRO6			\$925
TUB Soaker			\$6	5,430
AromaFlow*** BAROMAF	NEW		\$950	
Illuzio Chromatherapy Bo	CHRO6		\$925	
WarmTouchShell® BWTS			\$1,125	
DOT control		Included	with therapy	
FEATURES				
Installation type			-	Freestanding
No. of bathers	•	Imp. gallo	ns	34
US gallons	40			
INTEGRATED WASTE 8	& OVERFLO		<mark>(X</mark> p. 10	
White 01, Chrome 07, Brushed Nickel 09, Polished Nickel 10, Matte White with UltraVelour finish 32			Installe	d & Included
STANDARD COLOR p.	13			
White 01				Included

OPTIONS (UPCHARGE APPLICABLE)

COLOR p.13	
Black / White 66	\$475
FINISH p.6	
UltraVelour Matte Finish (white only) BVEL2	\$850
UNIVERSAL ARMRESTS BGBGU-XX p.12	
White 01	\$750
INTEGRATED WASTE & OVERFLOW BOVERINI-XX p.10	
Matte Black 19, Satin Brass 18	\$120
ISLAND TUB DRAIN™** p.11	
Island Tub Drain [™] BISLDD	\$260
Cast Iron Island Tub Drain™ BISLDDCI	\$310
IF REQUIRED BY CONSTRUCTION CODE	
Brass waste & overflow kit BDRCOB	\$240
Brass waste kit BDRCB	\$60

 Don't forget to specify the finish of the integrated waste & overflow.
 * Control must be wall-mounted. Faucets must be freestanding or wall-mounted.

convail.mounted.
** An Island Tub Drain™ is required when there is no access under
the bath.

*** When ordering an AromaFlow, an Integrated waste & overflow is mandatory (Included). Specify the finish of the waste.

TO ORDER

Complete the ORDER FORM in the bainultra.com/interactive-price-list or on bainultra.com/extranet or send your PO to orderdesk@bainultra.com

FOR THE INSTALLER

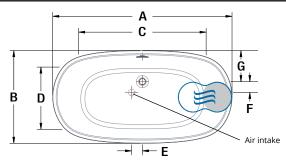


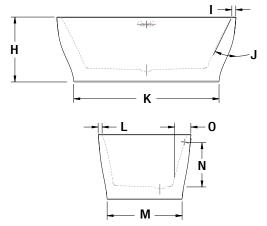




VIBE OVAL 5830 (FREESTANDING)

INSTALLATION





LETTER	DESCRIPTION	MEASURE
Α	Total length	58"
В	Total width	30"
с	Bathing well length	41 1/4"
D	Bathing well width	20 1/8"
E	Center of air intake to center of drain (front)	3 1/2"
F	Center of air intake to center of drain (side)	3 1/2"
G	Outer edge to center of drain	10 1/16"
н	Total height	21"
I	Deck width at headrest	1 3/8"
J	Slope of backrest	26°
к	Base length	47"
L	Deck width	1 3/8"
м	Base width	24 1/4"
N	Maximum water level Maximum water level with AromaFlow	14 5/16" 12 3/4"
0	Minimum spout reach	5 3/4"

Indicates heated backrest (TMU)

(
implicates WarmTouchShell® position (TUB)

TECHNICAL SPECIFICATIONS

Hot water supply required	The hot water supply should be 70% or more of the bath's total water capacity.	Cutting template	# 9000008
Supply required	Access to the pump must be at least 18" x 22". Standard connection is 20 A. 120 V, 60 Hz, dedicated	Approx. shipping weight	225 I
Turbine	line with a Ground-Fault Circuit Interrupter (GFCI). For any additional option, a second line is	Turbine power	550 V
	needed 15 A. 120 V, 60 Hz, dedicated line with a GFCI. Air vent necessary: 2" x 4" minimum.	Air heater	600 V
Others	 The Geysair® is located on the same side as the heated backrest. It must NOT be relocated. It must be connected to the hot water supply and be accessible (provide access). Faucet must be freestanding or wall-mounted. The turbine must be remotely installed. Controls cannot be installed on the deck of the bath. The water level will be lower when an AromaFlow is installed. 	WARRANTY	
		Controls-LED-Geysair*	5 year
		Bath & turbine*	20 year
	be installed by certified professionals only and according to our Owner's Manual as well as federal,	* Some restrictions apply www.	painultra.com/warranty

provincial/state and local building codes and regulations (www.bainultra.com/dealers/dealer-documentation-and-catalog).

The specifications shown indicate the outer edge dimension and the inside bathing capacity dimension measured at air jets' height. The manufacturer accepts a 1/4" [0.64 cm] variance. There are variations on each product and specifications are subject to change as we improve upon our product as required. The dimensions needed for site preparation and structure building will differ. BainUltra* assumes no responsibility for preparatory work done prior to the product being on site.

90000080

225 lb 550 W 600 W

5 years 20 years

VIBE DESIGN 6033

60" x 33" x 21" (FREESTANDING)

Vibe is a collection of therapeutic bathtubs with minimalist and contemporary flair. The collection is perfect for urban city dwellers who want to bring value and refinement to smaller bathrooms.

PRODUCT NO.

PRODUCTINO.					
MODEL	τı	٨U	τι	JB	
Freestanding	BVDEO	F00T-XX	BVDEOF00N-XX		
THERMOMASSEUR (TM Hydro-thermo massag		stem	\$8	8,655	
Jets				35	
1 heated backrest				Included	
MiaPlus [®] Control*				Included	
BU-Touch Control Applic	ation BUTOU	СН		\$430	
Geysair®				Included	
AromaFlow*** BAROMAF	NEW			\$950	
Illuzio Chromatherapy Bo	CHRO6			\$925	
TUB Soaker		\$6,430			
AromaFlow*** BAROMAF	NEW		\$950		
Illuzio Chromatherapy BCHRO6				\$925	
WarmTouchShell [®] BWTS				\$1,125	
DOT control			Included	with therapy	
FEATURES					
Installation type			í	reestanding	
No. of bathers	*	Imp. gallo	ns	33	
US gallons	40				
INTEGRATED WASTE &	VERFLO		<mark>(X</mark> p.10		
White 01, Chrome 07, Brus Polished Nickel 10, Matte UltraVelour finish 32		9,	Installed & Included		
STANDARD COLOR p.	13				

OPTIONS (UPCHARGE APPLICABLE)	
COLOR p.13	
Black / White 66	\$475
FINISH p.6	
UltraVelour Matte Finish (white only) BVEL2	\$850
UNIVERSAL ARMRESTS BGBGU-XX p.12	
White 01	\$750
INTEGRATED WASTE & OVERFLOW BOVERINI-XX p. 10	
Matte Black 19, Satin Brass 18	\$120
ISLAND TUB DRAIN™** p.11	
Island Tub Drain [™] BISLDD	\$260
Cast Iron Island Tub Drain™ BISLDDCI	\$310
IF REQUIRED BY CONSTRUCTION CODE	
Brass waste & overflow kit BDRCOB	\$240
Brass waste kit BDRCB	\$60

 Don't forget to specify the finish of the integrated waste & overflow.
 * Control must be wall-mounted. Faucets must be freestanding or wall-mounted.

- ** An Island Tub Drain™ is required when there is **no access under the bath**.
- *** When ordering an AromaFlow, an Integrated waste & overflow is mandatory (Included). Specify the finish of the waste.

TO ORDER

Included

Complete the ORDER FORM in the bainultra.com/interactive-price-list or on bainultra.com/extranet or send your PO to orderdesk@bainultra.com

FOR THE INSTALLER



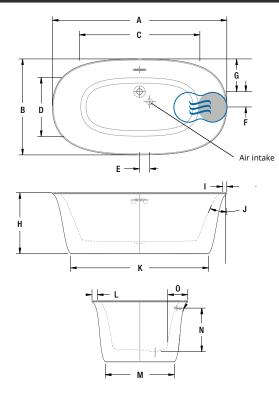
White 01





VIBE DESIGN 6033 (FREESTANDING)

INSTALLATION



LETTER	DESCRIPTION	MEASURE
Α	Total length	60"
в	Total width	33"
с	Bathing well length	41 1/2"
D	Bathing well width	20 3/8"
E	Center of air intake to center of drain (front)	3 1/2"
F	Center of air intake to center of drain (side)	3 1/2"
G	Outer edge to center of drain	11 1/4"
н	Total height	21"
I	Deck width at headrest	2 1/2"
J	Slope of backrests	22°
к	Base length	47 1/2"
L	Deck width	2"
М	Base width	23 3/4"
N	Maximum water level Maximum water level with AromaFlow	14 5/16" 13"
o	Minimum spout reach	6 1/2"

Indicates heated backrest (TMU)

(
implicates WarmTouchShell® position (TUB)

TECHNICAL SPECIFICATIONS

Hot water supply required	The hot water supply should be 70% or more of the bath's total water capacity.	Cutting template	# 9000008
supply required	Access to the nume must be at least 10" v 22" Standard connection is 20 A 120 V CO He dedicated	Approx. shipping weight	230 I
Turbine		Turbine power	550 V
	needed 15 A. 120 V, 60 Hz, dedicated line with a GFCI. Air vent necessary: 2" x 4" minimum.	Air heater	600 V
Others	 The Geysair[®] is located on the same side as the heated backrest. It must NOT be relocated. It must be connected to the hot water supply and be accessible (provide access). Faucet must be freestanding or wall-mounted. The turbine must be remotely installed. 	WARRANTY	
		Controls-LED-Geysair*	5 year
	 Controls cannot be installed on the deck of the bath. The water level will be lower when an AromaFlow is installed. 	Bath & turbine*	20 year
	be installed by certified professionals only and according to our Owner's Manual as well as federal,	* Some restrictions apply www.bainulti	a.com/warranty

provincial/state and local building codes and regulations (www.bainultra.com/dealers/dealer-documentation-and-catalog).


The specifications shown indicate the outer edge dimension and the inside bathing capacity dimension measured at air jets' height. The manufacturer accepts a 1/4" [0.64 cm] variance. There are variations on each product and specifications are subject to change as we improve upon our product as required. The dimensions needed for site preparation and structure building will differ. BainUltra* assumes no responsibility for preparatory work done prior to the product being on site.

90000081 230 lb 550 W 600 W

> 5 years 20 years




DROP-IN & ALCOVE THERAPEUTIC BATHS



DISTINCTIVE AND WELL DESIGNED




VIBE 6030 DROP-IN







BAIN DE VILLE 6030





AMMA 6030

Amma takes its origin in the word "massage" as represented by two Chinese characters, AN and MO, meaning "calm through touch."

PRODUCT NO.

MODEL	тми	TUB	
Alcove – Left	BAMBRA0LT-XX	BAMBRA0LN-XX	
Alcove – Right	BAMBRA0RT-XX	BAMBRAORN-XX	
THERMOMASSEUR (TMU) Hydro-thermo massage • Air jet system			
Jets		43	
1 heated backrest & headrest		Included	
MiaPlus [®] Control	Included		
BU-Touch Control Application BUTOUCH		\$430	
Geysair®		Included	
AromaCloud®* BAROMAC		\$490	
AromaFlow*** BAROMAF NEW		\$950	
Illuzio Chromatherapy BC	CHRO6	\$925	

TUB Soaker	\$4,055
AromaCloud®* BAROMAC	\$490
AromaFlow*** BAROMAF NEW	\$950
Illuzio Chromatherapy BCHRO6	\$925
WarmTouchShell [®] BWTS	\$1,125
DOT control	Included with therapy

FEATURES					
Installation type		А	lcove (3 walls)		
No. of bathe	ers	•	Raised seat		1
US gallons		46	Inverted V		1
Imp. gallons	;	39	Integrated tile flange		Included
STANDARD	COLOR p.	13			
White 01	Biscuit 02				Included

OPTIONS (UPCHARGE APPLICABLE)

SKIRT p.243	MULTIFIT BSMUL-XX	SJ-1 BSJ1-XX
White 01, Biscuit 02	\$600	\$715
WASTE & OVERFLOW p.10	16" x 35" BOVER16-XX	INTE- GRATED BOVERIN-XX
Chrome 07	\$260	\$235
White 01, Biscuit 02	\$290	\$235
Brushed Nickel 09, Polished Nickel 10	\$400	\$235
Oil-rubbed Bronze 11	\$400	N/A
Matte Black 19, Satin Brass 18	N/A	\$355
IF REQUIRED BY CONSTRUCTION CODE		
Brass waste & overflow kit** BDRCOB	\$240	
Brass waste kit** BDRCB	\$60	
16" x 35" Cable driven brass waste & overflow kit	\$240	

Don't forget that you must specify the waste position, right or left.
 * The AromaCloud[®] is built into the deck (factory installed).
 ** When ordered with integrated waste & overflow.
 *** When ordering an AromaFlow, an Integrated waste & overflow

is mandatory (Upcharge). Specify the finish of the waste.

TO ORDER

Complete the ORDER FORM in the bainultra.com/interactive-price-list or on bainultra.com/extranet or send your PO to orderdesk@bainultra.com

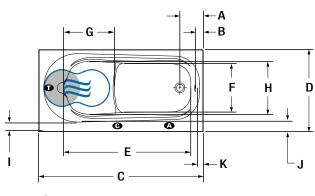


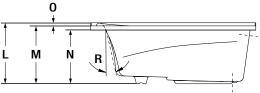


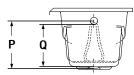


INSTALLATION

A The AromaCloud[®] will automatically be installed on the opposite side of the tile flange.









LETTER	DESCRIPTION	MEASURE
А	Outside edge to center drain	8 1/2'
в	Outside edge to overflow	2 1/2
с	Total length	60'
D	Total width	30'
E	Bathing well length	46 1/4'
F	Bathing well width at center zone	17 1/2'
G	Raised seat length	18 1/2'
н	Raised seat width	19 3/8'
I	Frontside deck width (narrowest point)	3 1/8
J	Frontside deck width (widest point)	4'
к	Deck width at drain end	2 1/8'
L	Total height to headrest	22'
м	Height from bottom of bath to top deck	21'
N	Height from bottom of bath to bottom of deck	19 1/2'
0	Tile flange height	1 1/2'
P	Height from bottom of drain to center of overflow	17 1/16'
Q	Maximum water level (Waste & overflow 16" x 35") Maximum water level (Integrated waste & overflow) Maximum water level with AromaFlow	15 5/16' 16 5/16' 15 1/16'
R	Slope of backrest	16

Control position when factory-installed (Mia® or DOT)

Indicates heated backrest (TMU)

Indicates WarmTouchShell® position (TUB)

134 lb

550 W 600 W

5 years 20 years

TECHNICAL SPECIFICATIONS

Hot water supply required	The hot water supply should be 70% or more of the bath's total water capacity.	Approx. shipping weight	134 l
supply required	Access to the nume must be at least 19" x 22" Standard connection is 20 A 120 V 60 Hz dedicated	Turbine power	550 V
Turbine	Access to the pump must be at least 18" x 22". Standard connection is 20 A. 120 V, 60 Hz, dedicated line with a Ground-Fault Circuit Interrupter (GFCI). For any additional option, a second line is Air heater	Air heater	600 V
	needed 15 A. 120 V, 60 Hz, dedicated line with a GFCI. Air vent necessary: 2" x 4" minimum.	WARRANTY	
Others	 The Geysair[®] is located on the same side as the heated backrest. It must NOT be relocated. It must be connected to the hot water supply and be accessible (provide access). 	Controls-LED-Geysair*	5 year
	 Integrated tile flange is included (specify right or left). The water level will be lower when an AromaFlow is installed. 	Bath & turbine*	20 year
Our products mus	t be installed by certified professionals only and according to our Owner's Manual as well as federal,	* Some restrictions apply www.bainultra	.com/warranty

Our products must be installed by certified professionals only and according to our Owner's Manual as well as federal, provincial/state and local building codes and regulations (www.bainultra.com/dealers/dealer-documentation-and-catalog).

AMMA 6032

Amma takes its origin in the word "massage" as represented by two Chinese characters, AN and MO, meaning "calm through touch."

PRODUCT NO.

MODEL	тми	тив
	BAMDRB00T-XX	BAMDRB00N-XX
THERMOMASSEUR (TM Hydro-thermo massag		\$6,545
Jets		45
1 heated backrest & head	drest	Included
MiaPlus® Control		Included
BU-Touch Control Application BUTOUCH		\$430
Geysair®		Included
AromaCloud®* BAROMAC		\$490
AromaFlow*** BAROMAF	NEW	\$950
Illuzio Chromatherapy BC	CHRO6	\$925
TUB Socker		\$4,055

Soaker	\$4,055
AromaCloud [®] * BAROMAC	\$490
AromaFlow*** BAROMAF NEW	\$950
Illuzio Chromatherapy BCHRO6	\$925
WarmTouchShell [®] BWTS	\$1,125
DOT control	Included with therapy

FEATURES				
Installation type			Drop-in & A	Alcove (3 walls)
No. of bathers	Ŷ	Raised sea	at	1
US gallons	46	Inverted V		1
Imp. gallons	39			
STANDARD COLC	DR p.13			
White 01 Biscuit	02			Included

OPTIONS (UPCHARGE APPLICABLE)

SKIRT p.243	MULTIFIT BSMUL-XX	SJ-1 BSJ1-XX
White 01, Biscuit 02	\$600	\$715
TILE FLANGE (specify right or left) p.11		
Ordered with bath (not installed) BTILEN		\$79
Factory-installed. Right BTILER, Left BTILEL, Special installation BTILEO		\$155
WASTE & OVERFLOW p.10	16" x 35" BOVER16-XX	INTE- GRATED BOVERIN-XX
Chrome 07	\$260	\$235
White 01, Biscuit 02	\$290	\$235
Brushed Nickel 09, Polished Nickel 10	\$400	\$235
Oil-rubbed Bronze 11	\$400	N/A
Matte Black 19, Satin Brass 18	N/A	\$355
IF REQUIRED BY CONSTRUCTION CODE		
Brass waste & overflow kit** BDRCOB	\$240	
Brass waste kit** BDRCB	\$60	
16" x 35" Cable driven brass waste & overflow kit	\$240	

* The AromaCloud® is built into the deck (factory installed).
 ** When ordered with integrated waste & overflow.
 *** When ordering an AromaFlow, an Integrated waste & overflow is mandatory (Upcharge). Specify the finish of the waste.

TO ORDER

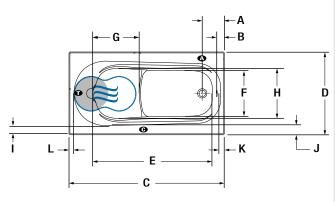
Complete the ORDER FORM in the bainultra.com/interactive-price-list or on bainultra.com/extranet or send your PO to orderdesk@bainultra.com

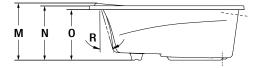


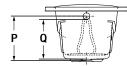
AMMA 6032

INSTALLATION


When tile flange is added, the AromaCloud[®] will automatically be installed on the opposite side of the flange.











LETTER	DESCRIPTION	MEASURE
А	Outside edge to center drain	8 1/2'
В	Outside edge to overflow	2 1/2'
с	Total length	60'
D	Total width	32'
E	Bathing well length	46 1/4'
F	Bathing well width at center zone	17 1/2
G	Raised seat length	18'
н	Raised seat width	19 3/8'
I	Deck width (narrowest point)	3 1/8
J	Deck width (widest point)	3 7/8
к	Deck width at drain end	2'
L	Deck width at backrest end	1 7/8'
м	Total height to headrest	22'
N	Height from bottom of bath to top deck	21'
o	Height from bottom of bath to bottom of deck	19 1/2
P	Height from bottom of drain to center of overflow	17 1/16
Q	Maximum water level (Waste & overflow 16" x 35") Maximum water level (Integrated waste & overflow) Maximum water level with AromaFlow	15 5/16' 16 5/16' 15 1/16'
R	Slope of backrest	16

Control position when factory-installed (Mia® or DOT)

Indicates heated backrest (TMU)
 Indicates WarmTouchShell[®]

position (TUB)

TECHNICAL SPECIFICATION

TECHNICAL SP	ECIFICATIONS		
Hot water supply required	The hot water supply should be 70% or more of the bath's total water capacity.	Approx. shipping weight	138 lb
supply required	Access to the pump must be at least 18" x 22". Standard connection is 20 A. 120 V, 60 Hz, dedicated	Turbine power	550 W
Turbine	line with a Ground-Fault Circuit Interrupter (GFCI). For any additional option, a second line is	Air heater	600 W
	needed 15 A. 120 V, 60 Hz, dedicated line with a GFCI. Air vent necessary: 2" x 4" minimum.	WARRANTY	
Others	 The Geysair[®] is located on the same side as the heated backrest. It must NOT be relocated. It must be connected to the hot water supply and be accessible (provide access). 	Controls-LED-Geysair*	5 years
	- Optional tile flange (specify right or left) The water level will be lower when an AromaFlow is installed.	Bath & turbine*	20 years
	be installed by certified professionals only and according to our Owner's Manual as well as federal, d local building codes and regulations (www.bainultra.com/dealers/dealer-documentation-and-catalog).	* Some restrictions apply www.bainultra.	com/warranty



Amma takes its origin in the word "massage" as represented by two Chinese characters, AN and MO, meaning "calm through touch."

PRODUCT NO.

		7110
MODEL	TMU	TUB
	BAMFRB00T-XX	BAMFRB00N-XX
THERMOMASSEUR (TM Hydro-thermo massag		\$7,455
Jets		45
1 heated backrest & head	drest	Included
MiaPlus [®] Control		Included
BU-Touch Control Applic	ation BUTOUCH	\$430
Geysair®		Included
AromaCloud®* BAROMAC		\$490
AromaFlow*** BAROMAF	NEW	\$950
Illuzio Chromatherapy BC	CHRO6	\$925
TUB Soaker		\$4,685
AromaCloud®* BAROMAC		\$490
AromaFlow*** BAROMAF	NEW	\$950
Illuzio Chromatherapy Bo	CHRO6	\$925
WarmTouchShell [®] BWTS		\$1,125
DOT control		Included with therapy

FEATURES				
Installation type			Drop-in & A	lcove (3 walls)
No. of bathers	Ŷ	Inverted V		1
US gallons	50	Armrests		2
Imp. gallons	41	Grab bars (color match)		2
Raised seat	1			
STANDARD COL	OR p.13			
White 01 Biscui	t 02			Included

OPTIONS (UPCHARGE APPLICABLE)

SKIRT p.243 White 01, Biscuit 02 CLEAR ACRYLIC GRAB BARS BGBG10-XX p.12 With Chrome 07 or Brushed Nickel 09 inserts	MULTIFIT BSMUL-XX \$600	SJ-1 BSJ1-XX \$715
CLEAR ACRYLIC GRAB BARS BGBG10-XX p. 12	\$600	\$715
With Chrome 07 or Brushed Nickel 09 inserts		
		\$60
TILE FLANGE (specify right or left) p.11		
Ordered with bath (not installed) BTILEN		\$79
Factory-installed. Right BTILER, Left BTILEL, Special installation BTILEO		\$155
WASTE & OVERFLOW p.10	16" x 35" BOVER16-XX	INTE- GRATED BOVERIN-XX
Chrome 07	\$260	\$235
White 01, Biscuit 02	\$290	\$235
Brushed Nickel 09, Polished Nickel 10	\$400	\$235
Oil-rubbed Bronze 11	\$400	N/A
Matte Black 19, Satin Brass 18	N/A	\$355
IF REQUIRED BY CONSTRUCTION CODE		
Brass waste & overflow kit** BDRCOB	\$240	
Brass waste kit** BDRCB	\$60	
	\$240	

* The AromaCloud[®] is built into the deck (factory installed).
 ** When ordered with integrated waste & overflow.
 *** When ordering an AromaFlow, an Integrated waste & overflow is mandatory (Upcharge). Specify the finish of the waste.

TO ORDER

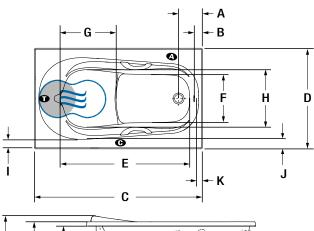
Complete the ORDER FORM in the bainultra.com/interactive-price-list or on bainultra.com/extranet or send your PO to orderdesk@bainultra.com



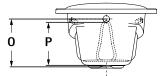
AMMA 6036

INSTALLATION

 When tile flange is added, the AromaCloud[®] will automatically be installed on the opposite side of the flange.







	~
Grab bar (included)	





LETTER	DESCRIPTION	MEASURE
А	Outside edge to center drain	8 1/2"
В	Outside edge to overflow	2 1/2"
с	Total length	60"
D	Total width	36"
E	Bathing well length	46"
F	Bathing well width at center zone	17 1/8"
G	Raised seat length	20"
н	Raised seat width	20 5/8"
I	Deck width (narrowest point)	3 1/8"
J	Deck width (widest point)	4 1/8"
к	Deck width at drain end	2"
L	Total height to headrest	23 1/4"
м	Height from bottom of bath to top deck	21"
N	Height from bottom of bath to bottom of deck	19 1/2"
0	Height from bottom of drain to center of overflow	17 1/8"
Ρ	Maximum water level (Waste & overflow 16" x 35") Maximum water level (Integrated waste & overflow) Maximum water level with AromaFlow	15 3/8" 16 3/8" 15 1/8"
Q	Slope of backrest	18°

AromaCloud[®] position

- **G** Control position when factory-installed (Mia® or DOT)
- Turbine position (TMU) Indicates heated backrest (TMU)

Indicates WarmTouchShell® position (TUB)

TECHNICAL SPECIFICATIONS Approx. shipping weight 142 lb Hot water The hot water supply should be 70% or more of the bath's total water capacity. supply required Turbine power 550 W Access to the pump must be at least 18" x 22". **Standard connection is 20 A. 120 V, 60 Hz**, dedicated line with a Ground-Fault Circuit Interrupter (GFCI). **For any additional option, a second line is needed 15 A. 120 V, 60 Hz**, dedicated line with a GFCI. Air vent necessary: 2" x 4" minimum. 600 W Air heater Turbine WARRANTY The Geysair[®] is located on the same side as the heated backrest. It must NOT be relocated. It must be connected to the hot water supply and be accessible (provide access).
 Optional tile flange (specify right or left). - The water level will be lower when an AromaFlow is installed. Others Controls-LED-Geysair* 5 years Bath & turbine* 20 years * Some restrictions apply | www.bainultra.com/warranty

Our products must be installed by certified professionals only and according to our Owner's Manual as well as federal, provincial/state and local building codes and regulations (www.bainultra.com/dealers/dealer-documentation-and-catalog).

The specifications shown indicate the outer edge dimension and the inside bathing capacity dimension measured at air jets' height. The manufacturer accepts a 1/4" [0.64 cm] variance. There are variations on each product and specifications are subject to change as we improve upon our product as required. The dimensions needed for site preparation and structure building will differ. BainUltra* assumes no responsibility for preparatory work done prior to the product being on site.



Amma takes its origin in the word "massage" as represented by two Chinese characters, AN and MO, meaning "calm through touch."

PRODUCT NO.

MODEL TMU		TUB
	BAMLRB00T-XX	BAMLRB00N-XX
THERMOMASSEUR (TM Hydro-thermo massag	\$7,680	
Jets		49
1 heated backrest & head	drest	Included
MiaPlus [®] Control	Included	
BU-Touch Control Applic	\$430	
Geysair®	Included	
AromaCloud [®] * BAROMAC		\$490
AromaFlow*** BAROMAF	NEW	\$950
Illuzio Chromatherapy Bo	\$925	
TUB Soaker		\$4,790
AromaCloud®* BAROMAC	\$490	

AromaCloud [®] * BAROMAC	\$490
AromaFlow*** BAROMAF NEW	\$950
Illuzio Chromatherapy BCHRO6	\$925
WarmTouchShell® BWTS	\$1,125
DOT control	Included with therapy

FEATURES	;				
Installation	type			Drop-in & A	lcove (3 walls)
No. of bath	ers	•	Inverted V	,	1
US gallons		56	Armrests		2
Imp. gallon	s	47	Grab bars	(color match)	2
Raised seat	t	1			
STANDAR	D COLOR p.13				
White 01	Biscuit 02				Included

OPTIONS (UPCHARGE APPLICABLE)

SKIRT p.243	MULTIFIT BSMUL-XX	SJ-1 BSJ1-XX		
White 01, Biscuit 02	\$600	\$715		
CLEAR ACRYLIC GRAB BARS BGBG10-XX p.12				
With Chrome 07 or Brushed Nickel 09 inserts		\$60		
TILE FLANGE (specify right or left) p.11				
Ordered with bath (not installed) BTILEN		\$79		
Factory-installed. Right BTILER, Left BTILEL, Special installation BTILEO				
WASTE & OVERFLOW p.10	16" x 35" BOVER16-XX	INTE- GRATED BOVERIN-XX		
Chrome 07	\$260	\$235		
White 01, Biscuit 02	\$290	\$235		
Brushed Nickel 09, Polished Nickel 10	\$400	\$235		
Oil-rubbed Bronze 11	\$400	N/A		
Matte Black 19, Satin Brass 18	Matte Black 19, Satin Brass 18 N/A			
IF REQUIRED BY CONSTRUCTION CODE				
Brass waste & overflow kit** BDRCOB	\$240			
Brass waste kit** BDRCB	\$60			
16" x 35" Cable driven brass waste & overflow kit	\$240			

* The AromaCloud[®] is built into the deck (factory installed).
 ** When ordered with integrated waste & overflow.
 *** When ordering an AromaFlow, an Integrated waste & overflow is mandatory (Upcharge). Specify the finish of the waste.

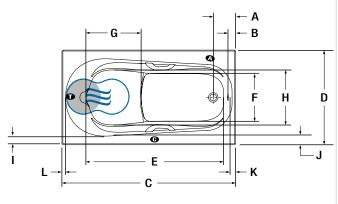
TO ORDER

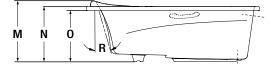


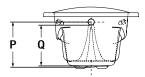


INSTALLATION

 When tile flange is added, the AromaCloud[®] will automatically be installed on the opposite side of the flange.











LETTER	DESCRIPTION	MEASURE
А	Outside edge to center drain	8 1/2"
в	Outside edge to overflow	2 1/2"
с	Total length	66"
D	Total width	36"
E	Bathing well length	52 1/4"
F	Bathing well width at center zone	18"
G	Raised seat length	21"
н	Raised seat width	20 7/8"
I	Deck width (narrowest point)	3"
J	Deck width (widest point)	4 1/8"
к	Deck width at drain end	2 1/8"
L	Deck width at backrest end	1 3/8"
м	Total height to headrest	23 1/8"
N	Height from bottom of bath to top deck	21"
0	Height from bottom of bath to bottom of deck	19 1/2"
P	Height from bottom of drain to center of overflow	17 1/8"
Q	Maximum water level (Waste & overflow 16" x 35") Maximum water level (Integrated waste & overflow) Maximum water level with AromaFlow	15 3/8" 16 3/8" 15 1/8"
R	Slope of backrest	18°
Aroma(Cloud [®] position T urbine position (TM	1U)

G Control position when factory-installed (Mia® or DOT)

Indicates heated backrest (TMU) Indicates WarmTouchShell®

position (TUB)

TECHNICAL SPECIFICATIONS

IECHNICAL SP	ECIFICATIONS		
Hot water supply required	The hot water supply should be 70% or more of the bath's total water capacity.	Approx. shipping weight	145 lb
supply required	Access to the pump must be at least 18" x 22". Standard connection is 20 A. 120 V, 60 Hz, dedicated	Turbine power	550 W
Turbine	line with a Ground-Fault Circuit Interrupter (GFCI). For any additional option, a second line is	Air heater	600 W
	needed 15 A. 120 V, 60 Hz, dedicated line with a GFCI. Air vent necessary: 2" x 4" minimum.	WARRANTY	
Others	 The Geysair[®] is located on the same side as the heated backrest. It must NOT be relocated. It must be connected to the hot water supply and be accessible (provide access). 	Controls-LED-Geysair*	5 years
	- Optional tile flange (specify right or left) The water level will be lower when an AromaFlow is installed.	Bath & turbine*	20 years
	t be installed by certified professionals only and according to our Owner's Manual as well as federal, d local building codes and regulations (www.bainultra.com/dealers/dealer-documentation-and-catalog).	* Some restrictions apply www.bainultr	ra.com/warranty

provincial/state and local building codes and regulations (www.bainultra.com/dealers/dealer-documentation-and-catalog).

The specifications shown indicate the outer edge dimension and the inside bathing capacity dimension measured at air jets' height. The manufacturer accepts a 1/4" [0.64 cm] variance. There are variations on each product and specifications are subject to change as we improve upon our product as required. The dimensions needed for site preparation and structure building will differ. BainUltra* assumes no responsibility for preparatory work done prior to the product being on site.

AMMA OVAL 6638

66" x 38" x 21"

Amma takes its origin in the word "massage" as represented by two Chinese characters, AN and MO, meaning "calm through touch."

PRODUCT NO.

MODEL	тми	TUB
	BAMMOD00T-XX	BAMMOD00N-XX
THERMOMASSEUR (TM Hydro-thermo massag	\$7,680	
Jets		49
1 heated backrest & hea	drest	Included
MiaPlus [®] Control		Included
BU-Touch Control Applic	\$430	
Geysair®	Included	
AromaCloud®* BAROMAC	\$490	
AromaFlow*** BAROMAF	\$950	
Illuzio Chromatherapy Bo	CHRO6	\$925
TUB Soaker	\$4,930	
AromaCloud®* BAROMAC	AromaCloud [®] * BAROMAC	
AromaFlow*** BAROMAF	\$950	

AromaCloud [®] * BAROMAC	\$490
AromaFlow*** BAROMAF NEW	\$950
Illuzio Chromatherapy BCHRO6	\$925
WarmTouchShell® BWTS	\$1,125
DOT control	Included with therapy

FEATURES					
Installation type	2				Drop-in
No. of bathers		*	Inverted V	Inverted V	
US gallons		56	Armrests		2
Imp. gallons		47	Grab bars (color match)		2
Raised seat		1			
STANDARD C	OLOR p.13				
White 01 Bis	cuit 02				Included

OPTIONS (UPCHARGE APPLICABLE)

CLEAR ACRYLIC GRAB BARS BGBG10-XX p.12				
With Chrome 07 or Brushed Nickel 09 inserts		\$60		
WASTE & OVERFLOW p.10	16" x 35" BOVER16-XX	INTE- GRATED BOVERIN-XX		
Chrome 07	\$260	\$235		
White 01, Biscuit 02	\$235			
Brushed Nickel 09, Polished Nickel 10	\$400	\$235		
Oil-rubbed Bronze 11	\$400	N/A		
Matte Black 19, Satin Brass 18	\$355			
IF REQUIRED BY CONSTRUCTION CODE				
Brass waste & overflow kit** BDRCOB	\$240			
Brass waste kit** BDRCB	\$60			
16" x 35" Cable driven brass waste & overflow kit	\$240			

* The AromaCloud[®] is built into the deck (factory installed).
 ** When ordered with integrated waste & overflow.
 *** When ordering an AromaFlow, an Integrated waste & overflow is mandatory (Upcharge). Specify the finish of the waste.

TO ORDER



Raised seat

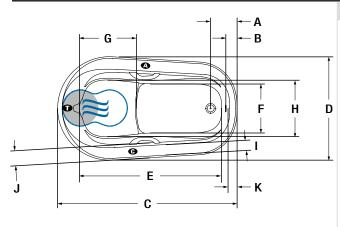
.

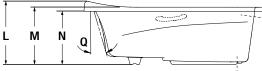
. .

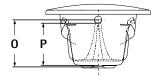


AMMA OVAL 6638

INSTALLATION







LETTER	DESCRIPTION	MEASURE
А	Outside edge to center drain	9 3/4"
в	Outside edge to overflow	3 3/4"
с	Total length	66"
D	Total width	38"
E	Bathing well length	52 1/4"
F	Bathing well width at center zone	18"
G	Raised seat length	21"
н	Raised seat width	20 7/8"
I	Flat surface width	3 7/8"
J	Deck width	4 7/8"
к	Deck width at drain end	3 1/4"
L	Total height to headrest	23 1/8"
м	Height from bottom of bath to top deck	21"
N	Height from bottom of bath to bottom of deck	19 1/2"
0	Height from bottom of drain to center of overflow	17 1/8"
P	Maximum water level (Waste & overflow 16" x 35") Maximum water level (Integrated waste & overflow) Maximum water level with AromaFlow	15 3/8" 16 3/8" 15 3/4"
Q	Slope of backrest	18°

AromaCloud[®] position

G Control position when factory-installed (Mia® or DOT)

Indicates heated backrest (TMU) Indicates WarmTouchShell®

position (TUB)

TECHNICAL SPECIFICATIONS

Hot water supply required	The hot water supply should be 70% or more of the bath's total water capacity.	Cutting template	# 90000037
supply required	Access to the pump must be at least 18" x 22". Standard connection is 20 A. 120 V, 60 Hz, dedicated	Approx. shipping weight	147 lb
Turbine	line with a Ground-Fault Circuit Interrupter (GFCI). For any additional option, a second line is	Turbine power	550 W
	needed 15 A. 120 V, 60 Hz, dedicated line with a GFCI. Air vent necessary: 2" x 4" minimum.	Air heater	600 W
Others	 The Geysair® is located on the same side as the heated backrest. It must NOT be relocated. It must be connected to the hot water supply and be accessible (provide access). 	WARRANTY	
-	- The water level will vary when an AromaFlow is installed.	Controls-LED-Geysair*	5 years
Our products must be installed by certified professionals only and according to our Owner's Manual as well as federal, provincial/state and local building codes and regulations (www.bainultra.com/dealers/dealer-documentation-and-catalog).		Bath & turbine*	20 years

* Some restrictions apply | www.bainultra.com/warranty

AMMA®

The specifications shown indicate the outer edge dimension and the inside bathing capacity dimension measured at air jets' height. The manufacturer accepts a 1/4" [0.64 cm] variance. There are variations on each product and specifications are subject to change as we improve upon our product as required. The dimensions needed for site preparation and structure building will differ. BainUltra® assumes no responsibility for preparatory work done prior to the product being on site.



Amma takes its origin in the word "massage" as represented by two Chinese characters, AN and MO, meaning "calm through touch."

PRODUCT NO.

MODEL	тми	TUB	
	BAMSRB00T-XX	BAMSRB00N-XX	
THERMOMASSEUR (TM Hydro-thermo massag	\$7,965		
Jets		54	
2 heated backrests & hea	adrests*	Included	
MiaPlus [®] Control		Included	
BU-Touch Control Applic	ation BUTOUCH	\$430	
Geysair®		Included	
AromaCloud®** BAROMA	\$490		
AromaFlow**** BAROMAF NEW		\$950	
Illuzio Chromatherapy BC	CHRO6	\$925	
TUB Soaker		\$4,930	
AromaCloud®** BAROMA	AromaCloud [®] ** BAROMAC		
AromaFlow**** BAROMA	\$950		
Illuzio Chromatherapy Bo	CHRO6	\$925	
WarmTouchShell® BWTS		\$1,125	

2 nd WarmTouchShell [®] BWTS2			\$370	
FEATURES				
Installation type			Drop-in & A	lcove (3 walls)
No. of bathers	* *	Inverted V		2
US gallons	50	Armrests		4
Imp. gallons	41	Grab bars	(color match)	2
Raised seats	2			
STANDARD COLOR p.1	3			
White 01 Biscuit 02				Included

Included with therapy

OPTIONS (UPCHARGE APPLICABLE)

SKIRT p.243	MULTIFIT BSMUL-XX	SJ-1 BSJ1-XX		
White 01, Biscuit 02	\$600	\$715		
CLEAR ACRYLIC GRAB BARS BGBG10-XX p.12				
With Chrome 07 or Brushed Nickel 09 inserts		\$60		
TILE FLANGE (specify front or back) p.11				
Ordered with bath (not installed) BTILEN		\$79		
Factory-installed. Front BTILEF, Back BTILEB, Special installation BTILEO		\$155		
WASTE & OVERFLOW p.10	16" x 35" BOVER16-XX	INTE- GRATED BOVERIN-XX		
Chrome 07	\$260	\$235		
White 01, Biscuit 02	\$290	\$235		
Brushed Nickel 09, Polished Nickel 10	\$400	\$235		
Oil-rubbed Bronze 11	\$400	N/A		
Matte Black 19, Satin Brass 18	N/A	\$355		
IF REQUIRED BY CONSTRUCTION CODE				
Brass waste & overflow kit*** BDRCOB	\$240			
Brass waste kit*** BDRCB	\$60			
16" x 35" Cable driven brass waste & overflow kit	\$240			

* Independently controlled. ** The AromaCloud® is built into the deck (factory installed). *** When ordered with integrated waste & overflow. **** When ordering an AromaFlow, an Integrated waste & overflow is mandatory (Upcharge). Specify the finish of the waste. With the AromaFlow, the included Grab Bars can not be installed.

TO ORDER

Complete the ORDER FORM in the bainultra.com/interactive-price-list or on bainultra.com/extranet or send your PO to orderdesk@bainultra.com

DOT control



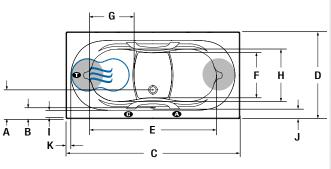


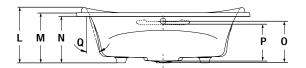


AMMA 7236

INSTALLATION

 When tile flange is added, the AromaCloud[®] will automatically be installed on the opposite side of the flange.





LETTER	DESCRIPTION	MEASURE
А	Outside edge to center drain	12"
в	Outside edge to overflow	4 1/4"
с	Total length	72"
D	Total width	36"
E	Bathing well length	52 1/2"
F	Bathing well width at center zone	18 3/4"
G	Raised seat length	18 1/2"
н	Raised seat width	21 3/4"
I	Deck width (narrowest point)	3 1/8'
J	Deck width (widest point)	4"
к	Deck width at backrest end end	2"
L	Total height to headrest	23 1/8"
м	Height from bottom of bath to top deck	21"
N	Height from bottom of bath to bottom of deck	19 1/2"
0	Height from bottom of drain to center of overflow	17"
P	Maximum water level (Waste & overflow 16" x 35") Maximum water level (Integrated waste & overflow) Maximum water level with AromaFlow	15 1/4" 16 1/4" 15 5/8"
Q	Slope of backrests	17°

AromaCloud[®] position Control position when

factory-installed (Mia® or DOT)

Indicates heated backrest (TMU)

Indicates WarmTouchShell®

position (TUB)

TECHNICAL SPECIFICATIONS Hot water supply required Approx. shipping weight 158 lb The hot water supply should be 70% or more of the bath's total water capacity. Turbine power 550 W Access to the pump must be at least 18" x 22". Standard connection is two (2) dedicated breakers: One is 20A, 120 V, 60 Hz, and the other 15A, 120 V, 60 Hz, dedicated lines with a GFCI. Air vent necessary: 2" x 4" minimum. Air heater 600 W Turbine WARRANTY - The Geysair[®] is located on the same side as the heated backrest. It must **NOT be relocated**. It must be **connected to the hot water supply** and be accessible (provide access). Optional tile flange (specify front or back). Controls-LED-Geysair* 5 years Others Bath & turbine* 20 years - The water level will vary when an AromaFlow is installed. * Some restrictions apply | www.bainultra.com/warranty

Our products must be installed by certified professionals only and according to our Owner's Manual as well as federal, provincial/state and local building codes and regulations (www.bainultra.com/dealers/dealer-documentation-and-catalog).

The specifications shown indicate the outer edge dimension and the inside bathing capacity dimension measured at air jets' height. The manufacturer accepts a 1/4" [0.64 cm] variance. There are variations on each product and specifications are subject to change as we improve upon our product as required. The dimensions needed for site preparation and structure building will differ. BainUltra* assumes no responsibility for preparatory work done prior to the product being on site.



Amma takes its origin in the word "massage" as represented by two Chinese characters, AN and MO, meaning "calm through touch."

PRODUCT NO.

MODEL	TMU	TUB
	BAMVRB00T-XX	BAMVRB00N-XX
THERMOMASSEUR (TM Hydro-thermo massage	\$8,105	
Jets		58
2 heated backrests & hea	adrests*	Included
MiaPlus [®] Control	Included	
BU-Touch Control Application BUTOUCH		\$430
Geysair®		Included
AromaCloud®** BAROMA	٨C	\$490
AromaFlow**** BAROMAF NEW		\$950
Illuzio Chromatherapy BC	CHRO6	\$925

TUB Soaker	\$5,060
AromaCloud [®] ** BAROMAC	\$490
AromaFlow**** BAROMAF NEW	\$950
Illuzio Chromatherapy BCHRO6	\$925
WarmTouchShell® BWTS	\$1,125
DOT control	Included with therapy
2 nd WarmTouchShell® BWTS2	\$370

FEATURES					
Installation type	Installation type		Drop-in & A	lcove (3 walls)	
No. of bathers	♥ ♥	Inverted V	,	2	
US gallons	65	Armrests		4	
Imp. gallons	54	Grab bars (color match)		2	
Raised seats	2				
STANDARD COLOR p.13					
White 01 Biscuit 02				Included	

OPTIONS (UPCHARGE APPLICABLE)

SKIRT p.243	MULTIFIT BSMUL-XX	SJ-1 BSJ1-XX		
White 01, Biscuit 02	\$600	\$715		
CLEAR ACRYLIC GRAB BARS BGBG10-XX p.12				
With Chrome 07 or Brushed Nickel 09 inserts		\$60		
TILE FLANGE (specify front or back) p.11				
Ordered with bath (not installed) BTILEN		\$79		
Factory-installed. Front BTILEF, Back BTILEB, Special installation BTILEO		\$155		
WASTE & OVERFLOW p.10	16" x 35" BOVER16-XX	INTE- GRATED BOVERIN-XX		
Chrome 07	\$260	\$235		
White 01, Biscuit 02	\$290	\$235		
Brushed Nickel 09, Polished Nickel 10	\$400	\$235		
Oil-rubbed Bronze 11	\$400	N/A		
Matte Black 19, Satin Brass 18	N/A	\$355		
IF REQUIRED BY CONSTRUCTION CODE				
Brass waste & overflow kit*** BDRCOB	\$240			
Brass waste kit*** BDRCB	\$60			
16" x 35" Cable driven brass waste & overflow kit	\$240			

* Independently controlled. ** The AromaCloud® is built into the deck (factory installed). *** When ordered with integrated waste & overflow. **** When ordering an AromaFlow, an Integrated waste & overflow is mandatory (Upcharge). Specify the finish of the waste. With the AromaFlow, the included Grab Bars can not be installed.

TO ORDER

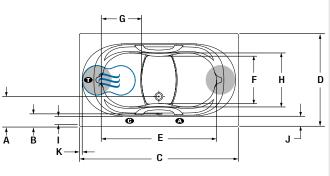



Inverted V backrest

AMMA 7242

INSTALLATION

When tile flange is added, the AromaCloud® will automatically be installed on the opposite side of the flange.





LETTER	DESCRIPTION	MEASURE
А	Outside edge to center drain	13 1/2"
в	Outside edge to overflow	5 3/8"
с	Total length	72 1/4"
D	Total width	42"
E	Bathing well length	52 1/4"
F	Bathing well width at center zone	21 3/8"
G	Raised seat length	18 5/8'
н	Raised seat width	24'
I	Deck width (narrowest point)	4'
l	Deck width (widest point)	5 1/4"
к	Deck width at backrest end end	1 1/4
L	Total height to headrest	24 1/4"
м	Height from bottom of bath to top deck	22 1/8"
N	Height from bottom of bath to bottom of deck	20 1/8'
0	Height from bottom of drain to center of overflow	18 1/8'
Ρ	Maximum water level (Waste & overflow 16" x 35") Maximum water level (Integrated waste & overflow) Maximum water level with AromaFlow	16 3/8' 17 3/8' 16 3/4'
Q	Slope of backrests	18°

AromaCloud[®] positionControl position when

Molded heated headrest

n 📃 Indicates h

factory-installed (Mia® or DOT)

Indicates heated backrest (TMU)

Indicates WarmTouchShell®

position (TUB)

TECHNICAL SPECIFICATIONS Hot water supply required Approx. shipping weight 195 lb The hot water supply should be 70% or more of the bath's total water capacity. Turbine power 550 W Access to the pump must be at least 18" x 22". **Standard connection is two (2) dedicated breakers: One is 20A, 120 V, 60 Hz, and the other 15A, 120 V, 60 Hz**, dedicated lines with a GFCI. Air vent necessary: 2" x 4" minimum. Air heater 600 W Turbine WARRANTY - The Geysair[®] is located on the same side as the heated backrest. It must **NOT be relocated**. It must be **connected to the hot water supply** and be accessible (provide access). Optional tile flange (specify front or back). Controls-LED-Geysair* 5 years Others Bath & turbine* 20 years - The water level will vary when an AromaFlow is installed. * Some restrictions apply | www.bainultra.com/warranty

Our products must be installed by certified professionals only and according to our Owner's Manual as well as federal, provincial/state and local building codes and regulations (www.bainultra.com/dealers/dealer-documentation-and-catalog).

The specifications shown indicate the outer edge dimension and the inside bathing capacity dimension measured at air jets' height. The manufacturer accepts a 1/4" [0.64 cm] variance. There are variations on each product and specifications are subject to change as we improve upon our product as required. The dimensions needed for site preparation and structure building will differ. BainUltra* assumes no responsibility for preparatory work done prior to the product being on site.

AMMA OVAL 7242 72" x 42" x 22"

Amma takes its origin in the word "massage" as represented by two Chinese characters, AN and MO, meaning "calm through touch."

PRODUCT NO.

MODEL	ТМU	TUB
Raised deck	Raised deck BAMVODP0T-XX	
Flat deck 2"	Flat deck 2" BAMVOUN0T-XX	
THERMOMASSEUR (TM Hydro-thermo massag	\$7,965	
Jets	58	
2 heated backrests & hea	Included	
MiaPlus [®] Control	Included	
BU-Touch Control Applic	\$430	
Geysair®	Included	
AromaCloud®** BAROMA	\$490	
AromaFlow**** BAROMA	\$950	
Illuzio Chromatherapy Bo	\$925	

TUB Soaker	\$5,060
AromaCloud [®] ** BAROMAC	\$490
AromaFlow**** BAROMAF NEW	\$950
Illuzio Chromatherapy BCHRO6	\$925
WarmTouchShell® BWTS	\$1,125
DOT control	Included with therapy
2 nd WarmTouchShell® BWTS2	\$370

FEATURES				
Installation type				Drop-in
No. of bathers	* *	Inverted V		2
US gallons	65	Armrests		4
Imp. gallons	54	Grab bars	(color match)	2
Raised seats	2			
STANDARD COLOR p.13				
White 01 Bisc	uit 02			Included

OPTIONS (UPCHARGE APPLICABLE)				
CLEAR ACRYLIC GRAB BARS BGBG10-XX p.12				
With Chrome 07 or Brushed Nickel 09 inserts		\$60		
WASTE & OVERFLOW p.10	16" x 35" BOVER16-XX	INTE- GRATED BOVERIN-XX		
Chrome 07	\$260	\$235		
White 01, Biscuit 02	\$290	\$235		
Brushed Nickel 09, Polished Nickel 10	\$400	\$235		
Oil-rubbed Bronze 11	\$400	N/A		
Matte Black 19, Satin Brass 18	N/A	\$355		
IF REQUIRED BY CONSTRUCTION CODE				
Brass waste & overflow kit*** BDRCOB		\$240		
Brass waste kit*** BDRCB		\$60		
16" x 35" Cable driven brass waste & overflow kit	\$240			

Don't forget to indicate raised or flat deck.
 * Independently controlled.
 ** The AromaCloud® is built into the deck (factory installed).

- *** When ordered with integrated waste & overflow. **** When ordering an AromaFlow, an Integrated waste & overflow.
 - is mandatory (Upcharge). Specify the finish of the waste. With the AromaFlow, the included Grab Bars can not be installed.

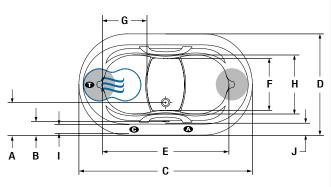
TO ORDER

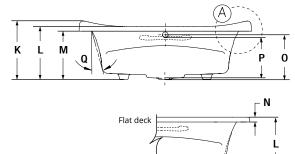


AMMA OVAL 7242

INSTALLATION

Available with raised or flat deck.





Detail A

Flat deck	
K	

LETTER	DESCRIPTION	MEASURE
A	Outside edge to center drain	13 1/2"
В	Outside edge to overflow	5 3/8'
с	Total length	72'
D	Total width	42"
E	Bathing well length	52 1/4"
F	Bathing well width at center zone	21 3/8"
G	Raised seat length	18 5/8"
н	Raised seat width	24"
I	Flat surface width	3 7/8"
J	Deck width	5 1/4"
к	Total height to headrest	24 3/8"
L	Height from bottom of bath to top deck	22 1/8"
м	Height from bottom of bath to bottom of deck	20 1/8"
N	Height from bottom of deck to top deck	2"
0	Height from bottom of drain to center of overflow	18 1/8"
P	Maximum water level (Waste & overflow 16" x 35") Maximum water level (Integrated waste & overflow) Maximum water level with AromaFlow	16 3/8" 17 3/8" 16 3/4"
Q	Slope of backrests	18°

Indicates heated backrest (TMU)

Indicates WarmTouchShell® position (TUB)

TECHNICAL SP	ECIFICATIONS		
Hot water supply required	The hot water supply should be 70% or more of the bath's total water capacity.	Cutting template	# 90000036
supply required	Access to the pump must be at least 18" x 22". Standard connection is two (2) dedicated	Approx. shipping weight	170 lb
Turbine	breakers: One is 20A, 120 V, 60 Hz, and the other 15A, 120 V, 60 Hz, dedicated lines with a GFCI.	Turbine power	550 W
	Air vent necessary: 2" x 4" minimum.	Air heater	600 W
	 The Geysair[®] is located on the same side as the heated backrest. It must NOT be relocated. It must be connected to the hot water supply and be accessible (provide access). 	WARRANTY	
Others	 Available with flat deck for raised deck. There is a height difference for the flat deck (see drawing Detail A). 	Controls-LED-Geysair*	5 years
	- The water level will vary when an AromaFlow is installed.	Bath & turbine*	20 years
	t be installed by certified professionals only and according to our Owner's Manual as well as federal, d local building codes and regulations (www.bainultra.com/dealers/dealer-documentation-and-catalog).	* Some restrictions apply www.bainu	ltra.com/warranty

G Control position when

factory-installed (Mia® or DOT)

provir ling co es and regulations (www.bainultra.com/d al/state and og). The specifications shown indicate the outer edge dimension and the inside bathing capacity dimension measured at air jets' height. The manufacturer accepts a 1/4" [0.64 cm] variance. There are variations on each product and specifications are subject to change as we improve upon our product as required. The dimensions needed for site preparation and structure building will differ. BainUltra* assumes no responsibility for preparatory work done prior to the product being on site.

60" x 30" x 17"

Designed for the urban environment, Bain de Ville immediately brings a touch of modern refinement to any alcove bathroom space. Strong lines, integrated skirt, a wider deck and subtle but purposeful accents make a bold statement.

PRODUCT NO.

MODEL	тми	ТИВ
Alcove – Left	BBVBRA0LT-XX	BBVBRA0LN-XX
Alcove – Right	BBVBRA0RT-XX	BBVBRA0RN-XX
THERMOMASSEUR (TM Hydro-thermo massage		\$3,595
Jets		42
1 heated backrest		Included
Mia [®] Control (not installed)		Included
BU-Touch Control Applica	ation BUTOUCH	\$430
Geysair®		Included
AromaCloud [®] BAROMAC		\$490
AromaFlow*** BAROMAF	NEW	\$950
Illuzio Chromatherapy BC	CHRO6	\$925

TUB Soaker	\$1,930
AromaCloud [®] BAROMAC	\$490
AromaFlow*** BAROMAF NEW	\$950
Illuzio Chromatherapy BCHRO6	\$925
WarmTouchShell [®] BWTS	\$1,125
DOT control	Included with therapy

FEATURES				
Installation type		Alcove (3 walls)		
Integrated skirt & tile flar	Integrated skirt & tile flange (specify right or left)		Installe	d & Included
No. of bathers	•	Imp. gallons		33
US gallons	39			
INTEGRATED WASTE & OVERFLOW BOVERINI-XX p. 10				
	02, Chrome 07, Brushed Nickel 09, 10 Matte White with UltraVelour Installed & Inclu		d & Included	
STANDARD COLOR p.13				
				Included

OPTIONS (UPCHARGE APPLICABLE) FINISH p.6 UltraVelour Matte Finish (white only) BVEL1 \$650 CONTROL (TMU only) p.9 MiaPlus®* BMIAP1-XX \$285 UNIVERSAL ARMRESTS BGBGU-XX p.12 White 01 \$750 **INTEGRATED WASTE & OVERFLOW BOVERINI-XX p. 10** Matte Black 19, Satin Brass 18 \$120 WASTE & OVERFLOW 16" x 35" BOVER16-XX p. 10 Chrome 07 \$260 White 01, Biscuit 02 \$290 Brushed Nickel 09, Polished Nickel 10, Oil-rubbed Bronze 11 \$400 IF REQUIRED BY CONSTRUCTION CODE Brass waste & overflow kit** BDRCOB \$240 Brass waste kit** BDRCB \$60 16" x 35" Cable driven brass waste & overflow kit BOVERBR \$240

With the AromaCloud® and/or Control on the deck, a complete shower door cannot be installed.

Don't forget to specify the finish of the integrated waste & overflow. * The MiaPlus[®] Control is included when purchasing Chromatherapy on a TMU.

** When ordered with integrated waste & overflow.

*** When ordering an AromaFlow, an Integrated waste & overflow is mandatory (Included). Specify the finish of the waste.


TO ORDER

Complete the ORDER FORM in the bainultra.com/interactive-price-list or on bainultra.com/extranet or send your PO to orderdesk@bainultra.com



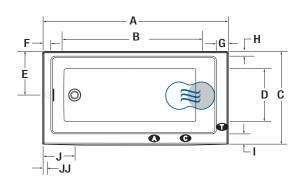
White 01

Biscuit 02





INSTALLATION







LETTER	DESCRIPTION	MEASURE
А	Total length	60"
В	Bathing well length	46 3/8"
c	Total width	30"
D	Bathing well width	20 1/2"
E	Outer edge to center drain (right side)	14 1/8"
F	Deck width (drain side)	3 3/16"
G	Deck width (backrest)	4 3/8"
н	Deck width (wall side)	2"
I	Deck width (skirt side)	3 7/8"
J	Outer edge to center drain Integrated waste & overflow (front)	10 3/8"
11	Outer edge to center of overflow Waste & overflow 16" x 35" only	2 3/8"
к	Tile flange height	1"
L	Height from floor to bottom of deck	17"
м	Slope of backrest	21°
N	Maximum water level Maximum water level with AromaFlow	12 1/4" 10 9/16"

AromaCloud[®] position

Control position when factory-installed (Mia[®] or DOT)

- Turbine position (TMU)
- Indicates heated backrest (TMU)
- Indicates WarmTouchShell® position (TUB)

Hot water supply required	The hot water supply should be 70% or more of the bath's total water capacity.	Approx. shipping weight	125 lb
supply required	Turbine is factory installed, so access to the pump must be at least 18" x 22". Standard connection	Turbine power	550 W
Turbine		Air heater	600 W
ad		WARRANTY	
	The Geysair [®] is located on the same side as the heated backrest. It must NOT be relocated . It must be connected to the hot water supply and be accessible (provide access). Integrated tile flange is included (specify right or left). The water level will be lower when an AromaFlow is installed.	Controls-LED-Geysair*	5 years
Others		Bath & turbine*	20 years
		* Some restrictions apply www.bainultra.c	om/warranty
Our products must	t be installed by certified professionals only and according to our Owner's Manual as well as federal,		2

provincial/state and local building codes and regulations (www.bainultra.com/dealers/dealer-documentation-and-catalog).

The specifications shown indicate the outer edge dimension and the inside bathing capacity dimension measured at air jets' height. The manufacturer accepts a 1/4" [0.64 cm] variance. There are variations on each product and specifications are subject to change as we improve upon our product as required. The dimensions needed for site preparation and structure building will differ. BainUltra[®] assumes no responsibility for preparatory work done prior to the product being on site.

66" x 32" x 20"

Designed for the urban environment, Bain de Ville immediately brings a touch of modern refinement to any alcove bathroom space. Strong lines, integrated skirt, a wider deck and subtle but purposeful accents make a bold statement.



PRODUCT NO.

MODEL	тми	TUB
Alcove – Left	BBVIRA0LT-XX	BBVIRA0LN-XX
Alcove – Right	BBVIRA0RT-XX	BBVIRA0RN-XX
THERMOMASSEUR (TN Hydro-thermo massage	\$5,085	
Jets		44
1 heated backrest	Included	
Mia [®] Control (not installed)	Included	
BU-Touch Control Applica	\$430	
Geysair®		Included
AromaCloud [®] BAROMAC	\$490	
AromaFlow*** BAROMAF NEW		\$950
Illuzio Chromatherapy BCHRO6		\$925

TUB Soaker	\$2,760
AromaCloud [®] BAROMAC	\$490
AromaFlow*** BAROMAF NEW	\$950
Illuzio Chromatherapy BCHRO6	\$925
WarmTouchShell [®] BWTS	\$1,125
DOT control	Included with therapy

FEATURES				
Installation type			A	lcove (3 walls)
Integrated skirt & tile flar	nge (specify rig	tht or left)	Installe	d & Included
No. of bathers	•	Imp. gallo	ns	52
US gallons	62			
INTEGRATED WASTE 8	OVERFLO		xx p. 10	
White 01, Biscuit 02, Chron Polished Nickel 10, Matte finish 32	,		Installe	d & Included
STANDARD COLOR p.	13			
				Included

OPTIONS (UPCHARGE APPLICABLE)		
FINISH p.6		
UltraVelour Matte Finish (white only) BVEL1	\$650	
CONTROL (TMU only) p.9		
MiaPlus®* BMIAP1-XX	\$285	
UNIVERSAL ARMRESTS BGBGU-XX p.12		
White 01	\$750	
INTEGRATED WASTE & OVERFLOW BOVERINI-XX p.10		
Matte Black 19, Satin Brass 18	\$120	
WASTE & OVERFLOW 16" x 35" BOVER16-XX p.10		
Chrome 07	\$260	
White 01, Biscuit 02	\$290	
Brushed Nickel 09, Polished Nickel 10, Oil-rubbed Bronze 11	\$400	
IF REQUIRED BY CONSTRUCTION CODE		
Brass waste & overflow kit** BDRCOB	\$240	
Brass waste kit** BDRCB	\$60	
16" x 35" Cable driven brass waste & overflow kit BOVERBR	\$240	

With the AromaCloud® and/or Control on the deck, a complete shower Ì

door cannot be installed. Don't forget to specify the finish of the integrated waste & overflow. * The MiaPlus® Control is included when purchasing Chromatherapy on a TMU.

- ** When ordered with integrated waste & overflow.
- *** When ordering an AromaFlow, an Integrated waste & overflow is mandatory (Included). Specify the finish of the waste.

TO ORDER

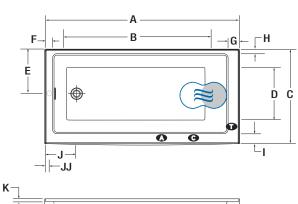
Complete the ORDER FORM in the bainultra.com/interactive-price-list or on bainultra.com/extranet or send your PO to orderdesk@bainultra.com

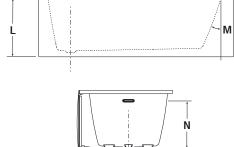
White 01 Biscuit 02





INSTALLATION





LETTER	DESCRIPTION	MEASURE
Α	Total length	66"
в	Bathing well length	50 5/8"
с	Total width	32"
D	Bathing well width	21 3/8"
E	Outer edge to center drain (right side)	15 1/8"
F	Deck width (drain side)	3 3/16"
G	Deck width (backrest)	4 3/8"
н	Deck width (wall side)	2"
I	Deck width (skirt side)	3 7/8"
J	Outer edge to center drain Integrated waste & overflow (front)	10 7/8"
11	Outer edge to center of overflow Waste & overflow 16" x 35" only	2 5/16"
к	Tile flange height	1"
L	Height from floor to bottom of deck	20"
м	Slope of backrest	21°
N	Maximum water level Maximum water level with AromaFlow	16" 14 5/16"

AromaCloud[®] position

Control position when factory-installed (Mia® or DOT)

Turbine position (TMU)

- Indicates heated backrest (TMU)
- Indicates WarmTouchShell® position (TUB)


TECHNICAL SP	PECIFICATIONS		
Hot water supply required	The hot water supply should be 70% or more of the bath's total water capacity.	Approx. shipping weight	140 lb
supply required	Turking is factory installed, as access to the nume must be at least 10" v 20" Standard connection	Turbine power	550 W
Turbine	Turbine is factory installed, so access to the pump must be at least 18" x 22". Standard connection is 20 A. 120 V, 60 Hz, dedicated line with a Ground-Fault Circuit Interrupter (GFCI). For any additional option, a second line is needed 15 A. 120 V, 60 Hz, dedicated line with a GFCI. Air vent necessary: 2" x 4" minimum.	Air heater	600 W
1010110		WARRANTY	
	- The Geysair® is located on the same side as the heated backrest. It must NOT be relocated. It must be connected to the hot water supply and be accessible (provide access). Integrated tile finange is included (specify right or left).	Controls-LED-Geysair*	5 years
Others		Bath & turbine*	20 years
	- The water level will be lower when an AromaFlow is installed.	* Some restrictions apply www.bainultra	a.com/warranty
Our products pour	t he installed hy sertified professionals only and asserting to our Owner's Manual as well as federal		

Our products must be installed by certified professionals only and according to our Owner's Manual as well as federal, provincial/state and local building codes and regulations (www.bainultra.com/dealers/dealer-documentation-and-catalog).

The specifications shown indicate the outer edge dimension and the inside bathing capacity dimension measured at air jets' height. The manufacturer accepts a 1/4" [0.64 cm] variance. There are variations on each product and specifications are subject to change as we improve upon our product as required. The dimensions needed for site preparation and structure building will differ. BainUltra* assumes no responsibility for preparatory work done prior to the product being on site.

60" x 32" x 17"

Citti® is derived from sanskrit for "free spirit." At the same time, the name evokes today's great cities: these are the perfect baths for urban living.



MODEL	ТМU	TUB
Left	BC7DRA0LT-XX	BC7DRA0LN-XX
Right	BC7DRA0RT-XX	BC7DRA0RN-XX
THERMOMASSEUR (TM Hydro-thermo massag	\$3,700	
Jets		42
1 heated backrest	Included	
Mia [®] Control	Included	
BU-Touch Control Applic	\$430	
Geysair®	Included	
AromaCloud [®] BAROMAC	\$490	
AromaFlow** BAROMAF NEW		\$950
Illuzio Chromatherapy BCHRO6		\$925

TUB Soaker	\$2,015
AromaCloud [®] BAROMAC	\$490
AromaFlow** BAROMAF NEW	\$950
Illuzio Chromatherapy BCHRO6	\$925
WarmTouchShell [®] BWTS	\$1,125
DOT control	Included with therapy

FEATURES				
Installation type			A	lcove (3 walls)
Integrated skirt & tile flar	nge (specify rig	ght or left)	Installe	d & Included
No. of bathers	•	Imp. gallo	ns	37
US gallons	45			
INTEGRATED WASTE 8	OVERFLO		xx p. 10	
White 01, Biscuit 02, Chror Polished Nickel 10, Matte finish 32			Installe	d & Included
STANDARD COLOR p.	13			
				Included

OPTIONS (UPCHARGE APPLICABLE) FINISH p.6 UltraVelour Matte Finish (white only) BVEL1 \$650 CONTROL (TMU only) p.9 MiaPlus®* BMIAP2-XX \$285 UNIVERSAL ARMRESTS BGBGU-XX p.12 White 01 \$750 **INTEGRATED WASTE & OVERFLOW BOVERINI-XX p. 10** Matte Black 19, Satin Brass 18 \$120 WASTE & OVERFLOW 16" x 35" BOVER16-XX p. 10 Chrome 07 \$260 White 01, Biscuit 02 \$290 Brushed Nickel 09, Polished Nickel 10, Oil-rubbed Bronze 11 \$400 IF REQUIRED BY CONSTRUCTION CODE Brass waste & overflow kit BDRCOB \$240 Brass waste kit BDRCB \$60 16" x 35" Cable driven brass waste & overflow kit BOVERBR \$240

Turbine must be remotely installed. With the AromaCloud® and/or Control on the deck, a complete shower door cannot be installed. Faucets must be wall-mounted. Don't forget to specify the finish of the integrated waste & overflow.

* The MiaPlus[®] Control is included when purchasing Chromatherapy on a TMU. ** When ordering an AromaFlow, an Integrated waste & overflow

is mandatory (Included). Specify the finish of the waste.

TO ORDER

Complete the ORDER FORM in the bainultra.com/interactive-price-list or on bainultra.com/extranet or send your PO to orderdesk@bainultra.com

White 01

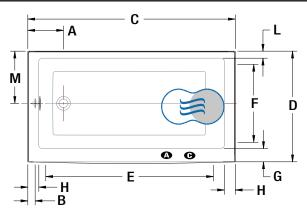
Biscuit 02

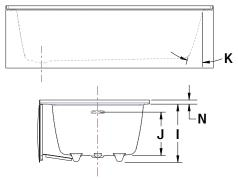




CITTI 17

INSTALLATION





LETTER	DESCRIPTION	MEASURE
Α	Outside edge to center drain (integrated waste & overflow)	10 3/8"
в	Outside edge to center of drain hole Waste & overflow 16" x 35" only	2 5/16"
с	Total length	60"
D	Total width	32"
E	Bathing well length	48 1/2"
F	Bathing well width	22 1/2"
G	Deck width (skirt side)	3 7/8"
н	Deck width (backrest and drain sides)	3 3/16""
I	Height from bottom of bath to top deck	17"
J	Maximum water level Maximum water level with AromaFlow	12 1/2" 10 13/16"
к	Slope of backrest	17°
L	Deck width wall side	2"
м	Outside edge to center drain	15 1/8"
N	Tile flange height	1"

AromaCloud[®] position

Control position when factory-installed (Mia® or DOT)

Indicates heated backrest (TMU)

 (\lessapprox) Indicates WarmTouchShell* position (TUB)

TECHNICAL SPECIFICATIONS

TECHNIC/LE SI			
Hot water supply required	The hot water supply should be 70% or more of the bath's total water capacity.	Approx. shipping weight	125 lb
supply required	Access to the entry must be at least 40% - 20% Chandrad entry at the is 20.4.420 M CO. He dedicated	Turbine power	550 W
Turbine	Access to the pump must be at least 18" x 22". Standard connection is 20 A. 120 V, 60 Hz , dedicated line with a Ground-Fault Circuit Interrupter (GFCI). For any additional option, a second line is	Air heater	600 W
	needed 15 A. 120 V, 60 Hz, dedicated line with a GFCI. Air vent necessary: 2" x 4" minimum.	WARRANTY	
	 The Geysair[®] is located on the same side as the heated backrest. It must NOT be relocated. It must be connected to the hot water supply and be accessible (provide access). 	Controls-LED-Geysair*	5 years
Others	 The turbine must be remotely installed. Citti bathtubs include an integrated tile flange, specify right or left. 	Bath & turbine*	20 years
	- The water level will be lower when an AromaFlow is installed.	* Some restrictions apply www.bainultra.co	om/warranty
	be installed by certified professionals only and according to our Owner's Manual as well as federal,		

our products must be installed by certified professionals only and according to our Owner's Manual as well as tederal, provincial/state and local building codes and regulations (www.bainultra.com/dealers/dealer-documentation-and-catalog).

The specifications shown indicate the outer edge dimension and the inside bathing capacity dimension measured at air jets' height. The manufacturer accepts a 1/4" [0.64 cm] variance. There are variations on each product and specifications are subject to change as we improve upon our product as required. The dimensions needed for site preparation and structure building will differ. BainUltra* assumes no responsibility for preparatory work done prior to the product being on site.

CITTI 6032 WITH INSERT

60" x 32" x 20"

Citti[®] is derived from sanskrit for "free spirit." At the same time, the name evokes today's great cities: these are the perfect baths for urban living.



PRODUCT NO.

MODEL	ТМU	TUB
Left	BCIDRAJLT-XX	BCIDRAJLN-XX
Right	BCIDRAJRT-XX	BCIDRAJRN-XX
THERMOMASSEUR (TMU) Hydro-thermo massage • Air jet system		\$4,935
Jets		42
1 heated backrest		Included
Mia [®] Control	Included	
BU-Touch Control Applic	\$430	
Geysair®		Included
AromaCloud [®] BAROMAC		\$490
AromaFlow** BAROMAF NEW		\$950
Illuzio Chromatherapy Bo	CHRO6	\$925

TUB Soaker	\$2,590
AromaCloud® BAROMAC	\$490
AromaFlow** BAROMAF NEW	\$950
Illuzio Chromatherapy BCHRO6	\$925
WarmTouchShell [®] BWTS	\$1,125
DOT control	Included with therapy

FEATURES				
Installation type			A	lcove (3 walls)
Integrated skirt & tile flar	nge (specify rig	t or left)	Installe	d & Included
No. of bathers	•	Imp. gallo	ns	42
US gallons	50			
INTEGRATED WASTE 8	INTEGRATED WASTE & OVERFLOW BOVERINI-			
White 01, Biscuit 02, Chror Polished Nickel 10, Matte finish 32			Installe	d & Included
STANDARD COLOR p.13				
White 01 Biscuit 02				Included

OPTIONS (UPCHARGE APPLICABLE)	
FINISH p.6	
UltraVelour Matte Finish (white only) BVEL1	\$650
CONTROL (TMU only) p.9	
MiaPlus [®] * BMIAP2-XX	\$285
UNIVERSAL ARMRESTS BGBGU-XX p.12	
White 01	\$750
INTEGRATED WASTE & OVERFLOW BOVERINI-XX p. 10	
Matte Black 19, Satin Brass 18	\$120
IF REQUIRED BY CONSTRUCTION CODE	
Brass waste & overflow kit BDRCOB	\$240
Brass waste kit BDRCB	\$60

 Turbine must be remotely installed. With the Control installed on the deck, a complete shower door cannot be installed. Faucets must be wall-mounted.
 Don't forget to specify the finish of the integrated waste & overflow.
 * The MiaPlus* Control is included when purchasing Chromatherapy on a TMU.

** When ordering an AromaFlow, an Integrated waste & overflow is mandatory (Included). Specify the finish of the waste.

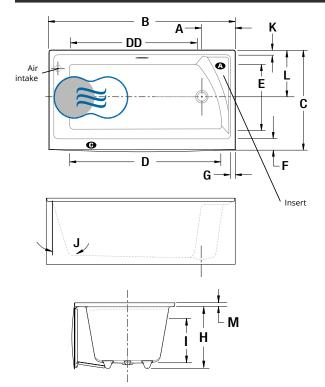
TO ORDER





CITTI 6032 WITH INSERT

INSTALLATION



LETTER	DESCRIPTION	MEASURE
A	Outside edge to center drain	10 7/8"
В	Total length	60"
с	Total width	32"
D	Bathing well length	49 1/4"
DD	Bathing well length - insert side	42 5/8"
E	Bathing well width	21 1/8"
F	Deck width (skirt side)	3 3/4"
G	Deck width at drain end	2 1/8"
н	Height from bottom of bath to top deck	20"
I	Maximum water level Maximum water level with AromaFlow	14 1/2" 13 13/16"
J	Slope of backrest	17°
к	Deck width overflow side	2 1/8"
L	Outside edge to center drain	15 1/8"
м	Tile flange height	1"

The insert can be positioned on either the right or left side

of the bath to hold the AromaCloud® or soap and shampoo.

AromaCloud[®] position

Control position when factory-installed (Mia[®] or DOT)

Indicates heated backrest (TMU)

Indicates WarmTouchShell[®] position (TUB)

TECHNICAL SPECIFICATIONS

Hot water supply required	The hot water supply should be 70% or more of the bath's total water capacity.		Approx. shipping weight	125 l
supply required	Access to the pump must be at least 18" x 22". Standard connection is 20 A. 120 V, 60 Hz, dedicated line with a Ground-Fault Circuit Interrupter (GFCI). For any additional option, a second line is		Turbine power	550 V
Turbine			Air heater	600 V
	needed 15 A. 120 V, 60 Hz, dedicated line with a GFCI. Air vent necessary: 2" x 4" minimum. The Geysair [®] is located on the same side as the heated backrest. It must NOT be relocated. It must be connected to the hot water supply and be accessible (provide access). The turbine must be remotely installed. Citti bathtubs include an integrated tile flange, specify right or left.		WARRANTY	
			Controls-LED-Geysair*	5 year
			Bath & turbine*	20 year
 Insert can be installed on right or left side. The water level will be lower when an AromaFlow is installed. 			* Some restrictions apply www.bainultra	.com/warranty
Our products must	t be installed by certified professionals only and according to our Owner's Manual as well as federal,			

provincial/state and local building codes and regulations (www.bainultra.com/dealers/dealer-documentation-and-catalog).

The specifications shown indicate the outer edge dimension and the inside bathing capacity dimension measured at air jets' height. The manufacturer accepts a 1/4" [0.64 cm] variance. There are variations on each product and specifications are subject to change as we improve upon our product as required. The dimensions needed for site preparation and structure building will differ. BainUltra* assumes no responsibility for preparatory work done prior to the product being on site.

125 lb

550 W

600 W

5 years

20 years

TTI 6032 WITHOUT INSERT

60" x 32" x 20"

Citti® is derived from sanskrit for "free spirit." At the same time, the name evokes today's great cities: these are the perfect baths for urban living.



PRODUCT NO.

MODEL	тми	TUB	
Left	BCIDRA0LT-XX	BCIDRA0LN-XX	
Right	BCIDRA0RT-XX	BCIDRA0RN-XX	
Front Overflow – Left	BC3DRA0LT-XX	BC3DRA0LN-XX	
Front Overflow - Right	BC3DRA0RT-XX	BC3DRA0RN-XX	
THERMOMASSEUR (TM Hydro-thermo massag		\$4,670	
Jets	44		
1 heated backrest	Included		
Mia [®] Control	Included		
BU-Touch Control Applic	\$430		
Geysair®	Included		
AromaCloud [®] BAROMAC		\$490	
AromaFlow*** BAROMAF	\$950		
	Illuzio Chromatherapy BCHRO6		

TUB Soaker	\$2,315
AromaCloud [®] BAROMAC	\$490
AromaFlow*** BAROMAF NEW	\$950
Illuzio Chromatherapy BCHRO6	\$925
WarmTouchShell® BWTS	\$1,125
DOT control	Included with therapy

FEATURES				
Installation type			Alcove (3 walls)	
Integrated skirt & tile flar	nge (specify rig	ht or left)	Installed & Included	
No. of bathers	•	Imp. gallor	าร	44
US gallons	53			
INTEGRATED WASTE 8	OVERFLO		<mark>(X</mark> p.10	
White 01, Biscuit 02, Chron Polished Nickel 10, Matte finish 32			Installe	d & Included
STANDARD COLOR p.13				
				Included

OPTIONS (UPCHARGE APPLICABLE)	
FINISH p.6	
UltraVelour Matte Finish (white only) BVEL1	\$650
CONTROL (TMU only) p.9	
MiaPlus [®] ** BMIAP2-XX	\$285
UNIVERSAL ARMRESTS BGBGU-XX p.12	
White 01	\$750
INTEGRATED WASTE & OVERFLOW BOVERINI-XX p.10	
Matte Black 19, Satin Brass 18	\$120
WASTE & OVERFLOW 16" X 35"* BOVER16-XX p. 10	
Chrome 07	\$260
White 01, Biscuit 02	\$290
Brushed Nickel 09, Polished Nickel 10, Oil-rubbed Bronze 11	\$400
IF REQUIRED BY CONSTRUCTION CODE	
Brass waste & overflow kit BDRCOB	\$240
Brass waste kit BDRCB	\$60
16" x 35" Cable driven brass waste & overflow kit* BOVERBR	\$240

Turbine must be remotely installed. With the AromaCloud® . and/or Control on the deck, a complete shower door cannot be installed. Faucets must be wall-mounted. Don't forget to specify the finish of the integrated waste & overflow.

- * Only for models with front overflow. ** The MiaPlus® Control is included when purchasing Chromatherapy
- on a TMU. *** When ordering an AromaFlow, an Integrated waste & overflow
- is mandatory (Included). Specify the finish of the waste.

TO ORDER

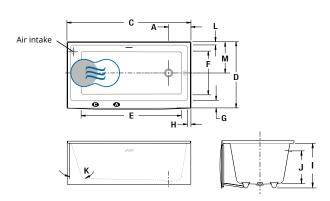
Complete the ORDER FORM in the bainultra.com/interactive-price-list or on bainultra.com/extranet or send your PO to orderdesk@bainultra.com

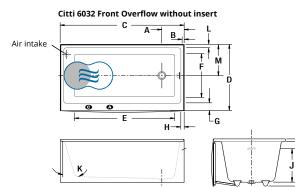
White 01 Biscuit 02



CITTI 6032 WITHOUT INSERT

INSTALLATION





Front overflow

LETTER	DESCRIPTION	MEASURE
A	Outside edge to center drain (integrated waste & overflow)	10 7/8"
в	Outside edge to center of drain hole Waste & overflow 16" x 35" Front Overflow only	1 3/8"
с	Total length	60"
D	Total width	32"
E	Bathing well length	49 1/4"
F	Bathing well width	21 1/8"
G	Deck width (skirt side)	3 3/4"
н	Deck width at drain end	2 1/8"
I	Height from bottom of bath to top deck	20"
J	Maximum water level Maximum water level with AromaFlow	14 1/2" 13 13/16"
к	Slope of backrest	17°
L	Deck width overflow side	2 1/8"
м	Outside edge to center drain	15 1/8"
N	Tile flange height	1"

AromaCloud® position

Control position when factory-installed (Mia® or DOT)

Indicates heated backrest (TMU)

TECHN	CAL	CDEC	IFICAT	IONIC

TECHNICAL SP	ECIFICATIONS		
Hot water supply required	The hot water supply should be 70% or more of the bath's total water capacity.	Approx. shipping weight	125 lb
supply required	Access to the pump must be at least 18" x 22". Standard connection is 20 A. 120 V, 60 Hz, dedicated	Turbine power	550 W
Turbine	line with a Ground-Fault Circuit Interrupter (GFCI). For any additional option, a second line is	Air heater	600 W
	needed 15 A. 120 V, 60 Hz, dedicated line with a GFCI. Air vent necessary: 2" x 4" minimum.	WARRANTY	
	 The Geysair® is located on the same side as the heated backrest. It must NOT be relocated. It must be connected to the hot water supply and be accessible (provide access). 	Controls-LED-Geysair*	5 years
Others	 The turbine must be remotely installed. Citti bathtubs include an integrated tile flange, specify right or left. 	Bath & turbine*	20 years
	- The water level will be lower when an AromaFlow is installed.	* Some restrictions apply www.bainultra.co	om/warranty
Our products must	be installed by certified professionals only and according to our Owner's Manual as well as federal,		2

ĹΝ


provincial/state and local building codes and regulations (www.bainultra.com/dealers/dealer-documentation-and-catalog).

The specifications shown indicate the outer edge dimension and the inside bathing capacity dimension measured at air jets' height. The manufacturer accepts a 1/4" [0.64 cm] variance. There are variations on each product and specifications are subject to change as we improve upon our product as required. The dimensions needed for site preparation and structure building will differ. BainUltra* assumes no responsibility for preparatory work done prior to the product being on site.

CITTI 6032 TRIO WITH INSERT

60" x 32" x 20"

Citti® is derived from sanskrit for "free spirit." At the same time, the name evokes today's great cities: these are the perfect baths for urban living.



MODEL	тми	тив
Std 1 1/2" deck – Left	BCTDRAJLT-XX	BCTDRAJLN-XX
Std 1 1/2" deck – Right	BCTDRAJRT-XX	BCTDRAJRN-XX
Slim deck – Left	BCTDRAKLT-XX	BCTDRAKLN-XX
Slim deck – Right	BCTDRAKRT-XX	BCTDRAKRN-XX
THERMOMASSEUR (TM Hydro-thermo massage		\$4,920
Jets		42
1 heated backrest		Included
Mia [®] Control		Included
BU-Touch Control Applica	\$430	
Geysair®		Included
AromaCloud [®] BAROMAC	\$490	
AromaFlow** BAROMAF NEW		\$950
Illuzio Chromatherapy BCHRO6		\$925
TUB Soaker		\$2,560
AromaCloud® PAROMAC		\$400

Soaker	ΨΖ,300
AromaCloud [®] BAROMAC	\$490
AromaFlow** BAROMAF NEW	\$950
Illuzio Chromatherapy BCHRO6	\$925
WarmTouchShell® BWTS	\$1,125
DOT control	Included with therapy

FEATURES				
Installation type			Alcove (3 walls)	
No. of bathers	•	Integrated	tile flange	Included
US gallons	50	Imp. gallo	ns	42
INTEGRATED WASTE 8	OVERFLO		<mark>(X</mark> p.10	
White 01, Biscuit 02, Chror Polished Nickel 10, Matte finish 32			Installe	d & Included
STANDARD COLOR p.13				
White 01 Biscuit 02				Included

OPTIONS (UPCHARGE APPLICABLE)			
FINISH p.6			
UltraVelour Matte Finish (white only) BVEL1	\$650		
CONTROL (TMU only) p.9			
MiaPlus®* BMIAP2-XX	\$285		
UNIVERSAL ARMRESTS BGBGU-XX p.12			
White 01	\$750		
SKIRT MULTIFIT (standard 11/2" deck only) BSMUL-XX p. 243			
White 01, Biscuit 02	\$600		
INTEGRATED WASTE & OVERFLOW BOVERINI-XX p.10			
Matte Black 19, Satin Brass 18	\$120		
IF REQUIRED BY CONSTRUCTION CODE			
Brass waste & overflow kit BDRCOB	\$240		
Brass waste kit BDRCB	\$60		

Turbine must be remotely installed in certain conditions. With the Control installed on the deck, a complete shower door cannot be installed.

Faucets must be wall-mounted. Don't forget to specify the **finish of the integrated waste & overflow.** * The MiaPlus® Control is included when purchasing Chromatherapy on a TMU.

** When ordering an AromaFlow, an Integrated waste & overflow is mandatory (Included). Specify the finish of the waste.

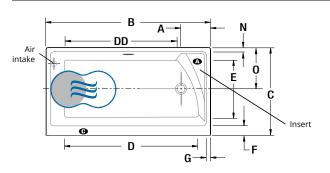
TO ORDER

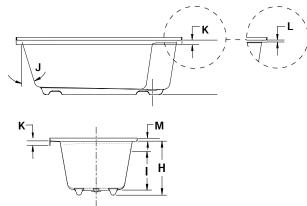




CITTI 6032 TRIO WITH INSERT

INSTALLATION





LETTER	DESCRIPTION	MEASURE
А	Outside edge to center drain	10 7/8"
в	Total length	60"
c	Total width	32"
D	Bathing well length	49 1/4"
DD	Bathing well length - insert side	42 5/8"
E	Bathing well width	21 1/8"
F	Deck width (skirt side)	3 3/4"
G	Deck width at drain end	2 1/8"
н	Height from bottom of bath to top deck	20"
I	Maximum water level Maximum water level with AromaFlow	14 1/2" 13 13/16"
J	Slope of backrest	17°
к	Height from bottom of deck to top standard deck	1 1/2"
L	Height from bottom of deck to top slim deck	1/2"
м	Tile flange height	1"
N	Deck width overflow side	2 1/8"
0	Outside edge to center drain	15 1/8"

The insert can be positioned on either the right or left side

of the bath to hold the AromaCloud® or soap and shampoo.

AromaCloud[®] position

Control position when factory-installed (Mia[®] or DOT)

- Indicates heated backrest (TMU)
- (Indicates WarmTouchShell® position (TUB)

TECHNICAL SPECIFICATIONS

Hot water supply required	The hot water supply should be 70% or more of the bath's total water capacity.	Approx. shipping weight	125 l
supply required		Turbine power	550 V
Turbine	Access to the pump must be at least 18" x 22". Standard connection is 20 A. 120 V, 60 Hz , dedicated line with a Ground-Fault Circuit Interrupter (GFCI). For any additional option, a second line is	Air heater	600 V
	needed 15 A. 120 V, 60 Hz, dedicated line with a GFCI. Air vent necessary: 2" x 4" minimum.	WARRANTY	
	The Geysair® is located on the same side as the heated backrest. It must NOT be relocated. It must be connected to the hot water supply and be accessible (provide access). The turbine must be remotely installed. Citti bathtubs include an integrated tile flange, specify right or left.	Controls-LED-Geysair*	5 year
Others		Bath & turbine*	20 year
	 Insert can be installed on right or left side. The water level will be lower when an AromaFlow is installed. 	* Some restrictions apply www.bainultra.com/wa	

provincial/state and local building codes and regulations (www.bainultra.com/dealers/dealer-documentation-and-catalog).

The specifications shown indicate the outer edge dimension and the inside bathing capacity dimension measured at air jets' height. The manufacturer accepts a 1/4" [0.64 cm] variance. There are variations on each product and specifications are subject to change as we improve upon our product as required. The dimensions needed for site preparation and structure building will differ. BainUltra* assumes no responsibility for preparatory work done prior to the product being on site.

125 lb 550 W 600 W

5 years 20 years

CITTI 6032 TRIO WITHOUT INSERT

60" x 32" x 20"

Citti® is derived from sanskrit for "free spirit." At the same time, the name evokes today's great cities: these are the perfect baths for urban living.



PRODUCT NO.

TROBUCTINO.				
MODEL	τN	1U	τι	JB
Std 1 1/2" deck – Left	BCTDRA	OLT-XX	BCTDRA	AOLN-XX
Std 1 1/2" deck – Right	BCTDRA	ORT-XX	BCTDRA0RN-X	
Slim deck – Left	BCTDR	A1LT-XX	BCTDRA	A1LN-XX
Slim deck – Right	BCTDRA	1RT-XX	BCTDRA	A1RN-XX
Front Overflow – Std 1 ^{1/2} " deck – Left	BC2DR/	AOLT-XX	BC2DRA	AOLN-XX
Front Overflow – Std 1 1/2" deck – Right	BC2DR/	ORT-XX	BC2DR4	AORN-XX
Front Overflow – Slim deck Left	BC2DR/	A1LT-XX	BC2DR/	A1LN-XX
Front Overflow – Slim deck Right	BC2DR4	A1RT-XX	BC2DR4	A1RN-XX
THERMOMASSEUR (TH Hydro-thermo massag		stem	\$4	4,665
Jets				44
1 heated backrest				Included
Mia® Control				Included
BU-Touch Control Applic	ation BUTOU	сн		\$430
Geysair®			Included	
AromaCloud [®] BAROMAC			\$490	
AromaFlow*** BAROMAF	NEW		\$950	
Illuzio Chromatherapy BCHRO6				\$925
TUB Soaker			\$2	2,315
AromaCloud [®] BAROMAC				\$490
AromaFlow*** BAROMAF NEW				\$950
Illuzio Chromatherapy Bo	CHRO6		\$925	
WarmTouchShell [®] BWTS			\$1,125	
DOT control			Included	with therapy
FEATURES				
Installation type			A	lcove (3 walls)
No. of bathers	•	US gallons		53
Integrated tile flange (specify right or left)				44
INTEGRATED WASTE 8	OVERFLO		xx p. 10	
White 01, Biscuit 02, Chrome 07, Brushed Nickel 09, Polished Nickel 10, Matte White with UltraVelour finish 32		Inst. & Incl.		
STANDARD COLOR p.13				
White 01 Biscuit 02			Included	

Std 1 1/2" deck with optional Multifit skirt

OPTIONS (UPCHARGE APPLICABLE)			
FINISH p.6			
UltraVelour Matte Finish (white only) BVEL1	\$650		
CONTROL (TMU only) p.9			
MiaPlus®** BMIAP2-XX	\$285		
UNIVERSAL ARMRESTS BGBGU-XX p.12			
White 01	\$750		
SKIRT MULTIFIT (standard 11/2" deck only) BSMUL-XX p.24	3		
White 01, Biscuit 02	\$600		
INTEGRATED WASTE & OVERFLOW BOVERINI-XX p. 10			
Matte Black 19, Satin Brass 18	\$120		
WASTE & OVERFLOW 16" x 35"* BOVER16-XX p.10			
Chrome 07	\$260		
White 01, Biscuit 02	\$290		
Brushed Nickel 09, Polished Nickel 10, Oil-rubbed Bronze 11	\$400		
IF REQUIRED BY CONSTRUCTION CODE			
Brass waste & overflow kit BDRCOB	\$240		
Brass waste kit BDRCB	\$60		
16" x 35" Cable driven brass waste & overflow kit* BOVERBR	\$240		

Turbine must be remotely installed. With the AromaCloud® and/or Control on the deck, a complete shower door cannot be installed. Faucets must be wall-mounted. Don't forget to specify the finish of the integrated waste & overflow.

* Only for models with front overflow.
** The MiaPlus[®] Control is included when purchasing Chromatherapy

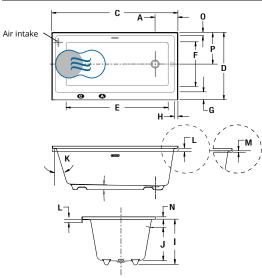
- on a TMU. *** When ordering an AromaFlow, an Integrated waste & overflow
- is mandatory (Included). Specify the finish of the waste.

TO ORDER

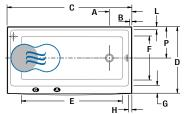


CITTI 6032 TRIO WITHOUT INSERT

INSTALLATION



Citti 6032 TRIO Front Overflow without insert



-	1.1	Г	_	
	-	-		

LETTER	DESCRIPTION	MEASURE
Α	Outside edge to center drain (integrated waste & overflow)	10 7/8"
В	Outside edge to center of drain hole Waste & overflow 16" x 35" Front Overflow only	1 3/8"
c	Total length	60"
D	Total width	32"
E	Bathing well length	49 1/4"
F	Bathing well width	21 1/8"
G	Deck width (skirt side)	3 3/4"
н	Deck width at drain end	<u>2</u> 1/8"
I	Height from bottom of bath to top deck	20"
J	Maximum water level Maximum water level with AromaFlow	14 1/2" 13 13/16"
к	Slope of backrest	17°
L	Height from bottom of deck to top standard deck	1 1/2"
м	Height from bottom of deck to top slim deck	1/2"
N	Tile flange height	1"
0	Deck width overflow side	2 1/8"
Р	Outside edge to center drain	15 1/8"

AromaCloud[®] position Control position when factory-installed (Mia[®] or DOT)

Indicates WarmTouchShell®

Indicates heated backrest (TMU) position (TUB)

> л.



	ECIEICATIONS
TECHNICAL SPECIFICATIONS	
Het weter	

Hot water supply required	The hot water supply should be 70% or more of the bath's total water capacity.	Approx. shipping weight	125 lb
supply required		Turbine power	550 W
Turbine	Access to the pump must be at least 18" x 22". Standard connection is 20 A. 120 V, 60 Hz , dedicated line with a Ground-Fault Circuit Interrupter (GFCI). For any additional option, a second line is readed 42 and 420 V/CII. Is dedicated by the other CICI. Alternative research 420 V/CII.	Air heater	600 W
	needed 15 A. 120 V, 60 Hz, dedicated line with a GFCI. Air vent necessary: 2" x 4" minimum.	WARRANTY	
	 The Geysair® is located on the same side as the heated backrest. It must NOT be relocated. It must be connected to the hot water supply and be accessible (provide access). 	Controls-LED-Geysair*	5 years
Others	Others - The turbine must be remotely installed. - Citti bathtubs include an integrated tile flange, specify right or left.	Bath & turbine*	20 years
- The water level will be lower when an AromaFlow is installed.		* Some restrictions apply www.bainultra.co	om/warranty
Our products must be installed by certified professionals only and according to our Owner's Manual as well as federal,		1151	· · · ·


ĸ

provincial/state and local building codes and regulations (www.bainultra.com/dealers/dealer-documentation-and-catalog).

The specifications shown indicate the outer edge dimension and the inside bathing capacity dimension measured at air jets' height. The manufacturer accepts a 1/4" [0.64 cm] variance. There are variations on each product and specifications are subject to change as we improve upon our product as required. The dimensions needed for site preparation and structure building will differ. BainUltra* assumes no responsibility for preparatory work done prior to the product being on site.

ELEGANCIA 6636 66" x 36" x 21"

With shapes and lines that take us back to the Victorian era, this collection transcends time, fitting right in with today's styles.



PRODUCT NO.

MODEL	ТМU	TUB	
C10	BELLRDA0T-XX	BELLRDA0N-XX	
C11	BELLODB0T-XX	BELLODB0N-XX	
C13	BELLODD0T-XX	BELLODD0N-XX	
C14	BELLODE0T-XX	BELLODE0N-XX	
THERMOMASSEUR (TM Hydro-thermo massag	\$6,330		
Jets		36	
1 heated backrest		Included	
MiaPlus® Control		Included	
BU-Touch Control Application BUTOUCH		\$430	
Geysair®		Included	
AromaCloud [®] BAROMAC		\$490	
AromaFlow*** BAROMAF NEW		\$950	
Illuzio Chromatherapy BCHRO6		\$925	
2 nd heated backrest (WTS-1 zone) BSHB		\$1,125	

TUB Soaker	\$3,135
AromaCloud [®] BAROMAC	\$490
AromaFlow*** BAROMAF NEW	\$950
Illuzio Chromatherapy BCHRO6	\$925
WarmTouchShell [®] BWTS	\$1,125
DOT control	Included with therapy
2 nd WarmTouchShell [®] BWTS2	\$370

FEATURES				
Installation type				Drop-in
No. of bathers	* *	Armrests		4
US gallons	46	Grab bars	(color match)	2
Imp. gallons	38			
STANDARD COLOR p.	13			
White 01 Biscuit 02				Included

OPTIONS (UPCHARGE APPLICABLE)

GRAB BARS p. 12 CLEAR			R ACRYLIC* BGBG10-XX
Chrome 07			\$60
Brushed Nickel 09			\$60
Polished Nickel 10			N/A
WASTE & OVERFLOW p.10	D13 BOVER D13-XX	D14** BOVER D14-XX	INTE- GRATED*** BOVERIN-XX
Chrome 07	\$490	\$250	\$235
White 01, Biscuit 02	N/A	\$265	\$235
Brushed Nickel 09, Polished Nickel 10	\$500	\$270	\$235
Unplated 00, Oil-rubbed Bronze 11	\$500	N/A	N/A
Matte Black 19, Satin Brass 18	N/A	N/A	\$355

Don't forget to select a contour among the 4 available to choose from.
 * Specify insert finish. With Chrome or Brushed Nickel inserts.
 ** Piping is not included for the waste & overflow D14.

*** Only when ordering an AromaFlow; an Integrated waste & overflow is mandatory (Upcharge). Specify the finish of the waste. With the AromaFlow, the included Grab Bars can not be installed.

TO ORDER



0

Ε

ſ

G



Contour C13

F D

Ĺ G

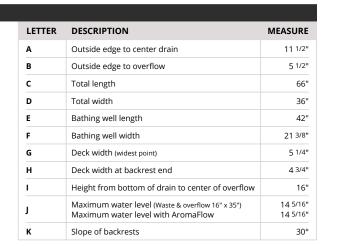
ELEGANCIA 6636

INSTALLATION

ÅВМ

н

Ν 0 K



AromaCloud[®] position

Contour C13

Control position when factory-installed (Mia[®] or DOT)

Turbine position (TMU)

Indicates heated backrest (TMU)

Indicates WarmTouchShell[®] position (TUB)

CHOOSE YOUR CONTOUR









DESCRIPTION	Deck width (narrowest po
C10	3 1/4
C11	3 1/2'

LETTER	м	N	0
DESCRIPTION	Deck width (narrowest point)	Height from bottom of bath to top deck	Height from bottom of bath to bottom of deck
C10	3 1/4"	20 3/4"	18 1/4"
C11	3 1/2"	20 5/8"	17 5/8"
C13	3 5/8"	20 5/8"	18 5/8"
C14	3 1/4"	20 3/4"	18 1/4"

TECHNICAL SPECIFICATION

TECHNICAL SP	ECIFICATIONS		
Hot water supply required	The hot water supply should be 70% or more of the bath's total water capacity.	Cutting template	# 90000044 (C11, C13 & C14)
Turbine	Access to the pump must be at least 18" x 22". Standard connection is 20 A. 120 V, 60 Hz, dedicated line with a Ground-Fault Circuit Interrupter (GFCI). For any additional option, a second line is	Approx. shipping weight	135 lb
Turbine	needed 15 A. 120 V, 60 Hz, dedicated line with a GFCI. Air vent necessary: 2" x 4" minimum.	Turbine power	550 W
Others	- The Geysair® is located on the same side as the heated backrest. It must NOT be relocated .	Air heater	600 W
Our products mus	It must be connected to the hot water supply and be accessible (provide access).	WARRANTY	
provincial/state and local building codes and regulations (www.bainultra.com/dealers/dealer-documentation-and-catalog).		Controls-LED-Geysair*	5 years
		Bath & turbine*	20 years

* Some restrictions apply | www.bainultra.com/warranty

The specifications shown indicate the outer edge dimension and the inside bathing capacity dimension measured at air jets' height. The manufacturer accepts a 1/4" [0.64 cm] variance. There are variations on each product and specifications are subject to change as we improve upon our product as required. The dimensions needed for site preparation and structure building will differ. BainUltra* assumes no responsibility for preparatory work done prior to the product being on site.

ELEGANCIA 6642 66" x 42" x 21"

With shapes and lines that take us back to the Victorian era, this collection transcends time, fitting right in with today's styles.



MODEL	ТМU	TUB	
C10	C10 BELNRDA0T-XX		
C11	BELNODB0T-XX	BELNODB0N-XX	
C13	BELNODD0T-XX	BELNODD0N-XX	
C14	BELNODE0T-XX	BELNODE0N-XX	
THERMOMASSEUR (TM Hydro-thermo massag	\$6,455		
Jets		38	
1 heated backrest		Included	
MiaPlus® Control		Included	
BU-Touch Control Application BUTOUCH		\$430	
Geysair®		Included	
AromaCloud [®] BAROMAC		\$490	
AromaFlow*** BAROMAF NEW		\$950	
Illuzio Chromatherapy BCHRO6		\$925	
2 nd heated backrest (WTS-1 zone) BSHB		\$1,125	

TUB Soaker	\$3,205
AromaCloud [®] BAROMAC	\$490
AromaFlow*** BAROMAF NEW	\$950
Illuzio Chromatherapy BCHRO6	\$925
WarmTouchShell [®] BWTS	\$1,125
DOT control	Included with therapy
2 nd WarmTouchShell [®] BWTS2	\$370

FEATURES			
Installation type			Drop-in
No. of bathers	* *	Armrests	4
US gallons	53	Grab bars (color match)	2
Imp. gallons	44		
STANDARD COLOR p.	13		
White 01 Biscuit 02			Included

OPTIONS (UPCHARGE APPLICABLE)

GRAB BARS p.12			R ACRYLIC* BGBG10-XX
Chrome 07			\$60
Brushed Nickel 09			\$60
Polished Nickel 10			N/A
WASTE & OVERFLOW p.10	D13 BOVER D13-XX	D14** BOVER D14-XX	INTE- GRATED*** BOVERIN-XX
Chrome 07	\$490	\$250	\$235
White 01, Biscuit 02	N/A	\$265	\$235
Brushed Nickel 09, Polished Nickel 10	\$500	\$270	\$235
Unplated 00, Oil-rubbed Bronze 11	\$500	N/A	N/A
Matte Black 19, Satin Brass 18	N/A	N/A	\$355

Don't forget to select a contour among the 4 available to choose from. * Specify insert finish. With Chrome or Brushed Nickel inserts. ** Piping is not included for the waste & overflow D14.

*** Only when ordering an AromaFlow; an Integrated waste & overflow is mandatory (Upcharge). Specify the finish of the waste. With the AromaFlow, the included Grab Bars can not be installed.

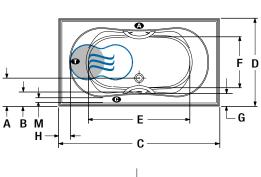
TO ORDER

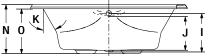


Contour C10

INSTALLATION

ELEGANCIA 6642





LETTER	DESCRIPTION	MEASURE
Α	Outside edge to center drain	12 1/2"
в	Outside edge to overflow	6 1/2"
с	Total length	66"
D	Total width	42"
E	Bathing well length	41 3/4"
F	Bathing well width	25 3/8"
G	Deck width (widest point)	6 1/8"
н	Deck width at backrest end	4 3/4"
I	Height from bottom of drain to center of overflow	16"
l	Maximum water level (Waste & overflow 16" x 35") Maximum water level with AromaFlow	14 5/16" 14 5/16"
к	Slope of backrests	30°

AromaCloud[®] position

Control position when factory-installed (Mia[®] or DOT)

Turbine position (TMU)

Indicates heated backrest (TMU)

Indicates WarmTouchShell[®] position (TUB)

CHOOSE YOUR CONTOUR



Drop-in C10







\bigcirc	
Drop-in C14	

Contour C10

LETTER	м	Ν	0
DESCRIPTION	Deck width (narrowest point)	Height from bottom of bath to top deck	Height from bottom of bath to bottom of deck
C10	2 7/8"	20 3/4"	18"
C11	3 1/4"	20 5/8"	17 1/8"
C13	2 5/8"	20 5/8"	18 5/8"
C14	2 3/4"	20 3/4"	18"

TECHNICAE SP	Leinearions		
Hot water supply required	The hot water supply should be 70% or more of the bath's total water capacity.	Cutting template	# 90000043 (C11, C13 & C14)
Turbine	Access to the pump must be at least 18" x 22". Standard connection is 20 A. 120 V, 60 Hz, dedicated line with a Ground-Fault Circuit Interrupter (GFCI). For any additional option, a second line is	Approx. shipping weight	140 lb
lubile	needed 15 A. 120 V, 60 Hz , dedicated line with a GFCI. Air vent necessary: 2" x 4" minimum.	Turbine power	550 W
Others	 The Geysair® is located on the same side as the heated backrest. It must NOT be relocated. It must be connected to the hot water supply and be accessible (provide access). 	Air heater	600 W
Our products must	t be installed by certified professionals only and according to our Owner's Manual as well as federal,	WARRANTY	
	d local building codes and regulations (www.bainultra.com/dealers/dealer-documentation-and-catalog).	Controls-LED-Geysair*	5 years
		Bath & turbine*	20 years

* Some restrictions apply | www.bainultra.com/warranty

The specifications shown indicate the outer edge dimension and the inside bathing capacity dimension measured at air jets' height. The manufacturer accepts a 1/4" [0.64 cm] variance. There are variations on each product and specifications are subject to change as we improve upon our product as required. The dimensions needed for site preparation and structure building will differ. BainUltra® assumes no responsibility for preparatory work done prior to the product being on site.

ELEGANCIA 7236

With shapes and lines that take us back to the Victorian era, this collection transcends time, fitting right in with today's styles.



MODEL	TMU	TUB
C10	BELSRDA0T-XX	BELSRDA0N-XX
C11	BELSODB0T-XX	BELSODB0N-XX
C13	BELSODD0T-XX	BELSODD0N-XX
C14	BELSODE0T-XX	BELSODE0N-XX
THERMOMASSEUR (TMU) Hydro-thermo massage • Air jet system		\$6,500
Jets		38
1 heated backrest		Included
MiaPlus [®] Control	Included	
BU-Touch Control Applic	\$430	
Geysair®	Included	
AromaCloud [®] BAROMAC	\$490	
AromaFlow*** BAROMAF NEW		\$950
Illuzio Chromatherapy BCHRO6		\$925
2 nd heated backrest (WTS-1 zone) BSHB		\$1,125

TUB Soaker	\$3,270
AromaCloud [®] BAROMAC	\$490
AromaFlow*** BAROMAF NEW	\$950
Illuzio Chromatherapy BCHRO6	\$925
WarmTouchShell [®] BWTS	\$1,125
DOT control	Included with therapy
2 nd WarmTouchShell [®] BWTS2	\$370

FEATURES			
Installation type			Drop-in
No. of bathers	* *	Armrests	4
US gallons	52	Grab bars (color match)	2
Imp. gallons	44		
STANDARD COLOR p.	13		
White 01 Biscuit 02			Included

OPTIONS (UPCHARGE APPLICABLE)

GRAB BARS p.12			AR ACRYLIC* BGBG10-XX
Chrome 07			\$60
Brushed Nickel 09			\$60
Polished Nickel 10			N/A
WASTE & OVERFLOW p.10	D13 BOVER D13-XX	D14** BOVER D14-XX	INTE- GRATED*** BOVERIN-XX
Chrome 07	\$490	\$250	\$235
White 01, Biscuit 02	N/A	\$265	\$235
Brushed Nickel 09, Polished Nickel 10	\$500	\$270	\$235
Unplated 00, Oil-rubbed Bronze 11	\$500	N/A	N/A
Matte Black 19, Satin Brass 18	N/A	N/A	\$355

Don't forget to select a contour among the 4 available to choose from.
 * Specify insert finish. With Chrome or Brushed Nickel inserts.
 ** Piping is not included for the waste & overflow D14.

*** Only when ordering an AromaFlow; an Integrated waste & overflow is mandatory (Upcharge). Specify the finish of the waste. With the AromaFlow, the included Grab Bars can not be installed.

TO ORDER



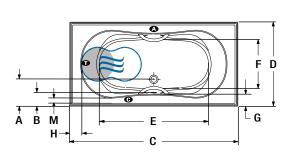


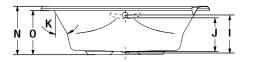
Contour C14

ELEGANCIA 7236



INSTALLATION





LETTER	DESCRIPTION	MEASURE
А	Outside edge to center drain	11 5/8"
В	Outside edge to overflow	5 5/8"
с	Total length	72"
D	Total width	36 1/8"
E	Bathing well length	47 1/4"
F	Bathing well width	21 3/8"
G	Deck width (widest point)	5 1/4"
н	Deck width at backrest end	5 1/8"
I	Height from bottom of drain to center of overflow	16"
J	Maximum water level (Waste & overflow 16" x 35") Maximum water level with AromaFlow	14 5/16" 14 5/16"
к	Slope of backrests	30°

AromaCloud[®] position

Control position when factory-installed (Mia[®] or DOT)

Turbine position (TMU)

Indicates heated backrest (TMU)

Indicates WarmTouchShell® position (TUB)

90000042

137 lb

550 W

600 W

5 years

20 years

(C11, C13 & C14)

CHOOSE YOUR CONTOUR

TECHNICAL SPECIFICATIONS









LETTER	м	N	0
DESCRIPTION	Deck width (narrowest point)	Height from bottom of bath to top deck	Height from bottom of bath to bottom of deck
C10	1 7/8"	20 3/4"	18 1/4"
C11	1 7/8"	20 5/8"	17 5/8"
C13	1 1/4"	20 5/8"	18 5/8"
C14	1 5/8"	20 3/4"	18 1/4"

Cutting template

Turbine power

Bath & turbine*

Approx. shipping weight

Drop-in	C10	

Hot water

Turbine

Others

supply required

p-in C11	Drop-in

 The Geysair® is located on the same side as the heated backrest. It must NOT be relocated. It must be connected to the hot water supply and be accessible (provide access). 		Air heater	
ternise be connected to the not water supply and be accessible (provide access). e installed by certified professionals only and according to our Owner's Manual as well as federal, local building codes and regulations (www.bainultra.com/dealers/dealer-documentation-and-catalog).		WARRANTY	
		Controls-LED-Geysair*	

Our products must be installed by certified professionals only and according to our Owner's Manual as well as federal, provincial/state and local building codes and regulations (www.bainultra.com/dealers/dealer-documentation-and-catalog).

line with a Ground-Fault Circuit Interrupter (GFCI). For any additional option, a second line is needed 15 A. 120 V, 60 Hz, dedicated line with a GFCI. Air vent necessary: 2" x 4" minimum.

Access to the pump must be at least 18" x 22". Standard connection is 20 A. 120 V, 60 Hz, dedicated


The hot water supply should be 70% or more of the bath's total water capacity.

* Some restrictions apply | www.bainultra.com/warranty

The specifications shown indicate the outer edge dimension and the inside bathing capacity dimension measured at air jets' height. The manufacturer accepts a 1/4" [0.64 cm] variance. There are variations on each product and specifications are subject to change as we improve upon our product as required. The dimensions needed for site preparation and structure building will differ. BainUltra* assumes no responsibility for preparatory work done prior to the product being on site.

ELEGANCIA 7242 72" x 42" x 21"

With shapes and lines that take us back to the Victorian era, this collection transcends time, fitting right in with today's styles.



PRODUCT NO.

MODEL	тми	тив
C10	BELVRDA0T-XX	BELVRDA0N-XX
C11	BELVODB0T-XX	BELVODB0N-XX
C13	BELVODD0T-XX	BELVODD0N-XX
C14	BELVODE0T-XX	BELVODE0N-XX
THERMOMASSEUR (TMU) Hydro-thermo massage • Air jet system		\$6,585
Jets		40
1 heated backrest		Included
MiaPlus® Control	Included	
BU-Touch Control Applic	\$430	
Geysair®		Included
AromaCloud [®] BAROMAC		\$490
AromaFlow*** BAROMAF NEW		\$950
Illuzio Chromatherapy BCHRO6		\$925
2 nd heated backrest (WTS-	\$1,125	

TUB Soaker	\$3,420
AromaCloud [®] BAROMAC	\$490
AromaFlow*** BAROMAF NEW	\$950
Illuzio Chromatherapy BCHRO6	\$925
WarmTouchShell [®] BWTS	\$1,125
DOT control	Included with therapy
2 nd WarmTouchShell [®] BWTS2	\$370

FEATURES			
Installation type			Drop-in
No. of bathers	**	Armrests	4
US gallons	60	Grab bars (color match)	2
Imp. gallons	50		
STANDARD COLOR p. 1	13		
White 01 Biscuit 02			Included

Contour C11

OPTIONS (UPCHARGE APPLICABLE)

GRAB BARS p.12 CLEAR ACRYLIC BGBG10-J			R ACRYLIC* BGBG10-XX
Chrome 07			\$60
Brushed Nickel 09			\$60
Polished Nickel 10			N/A
WASTE & OVERFLOW p.10	D13 BOVER D13-XX	D14** BOVER D14-XX	INTE- GRATED*** BOVERIN-XX
Chrome 07	\$490	\$250	\$235
White 01, Biscuit 02	N/A	\$265	\$235
Brushed Nickel 09, Polished Nickel 10	\$500	\$270	\$235
Unplated 00, Oil-rubbed Bronze 11	\$500	N/A	N/A
Matte Black 19, Satin Brass 18	N/A	N/A	\$355

Don't forget to select a contour among the 4 available to choose from. * Specify insert finish. With Chrome or Brushed Nickel inserts. ** Piping is not included for the waste & overflow D14.

*** Only when ordering an AromaFlow; an Integrated waste & overflow is mandatory (Upcharge). Specify the finish of the waste. With the AromaFlow, the included Grab Bars can not be installed.

TO ORDER



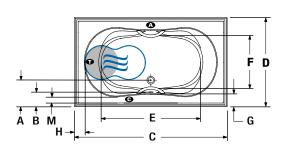


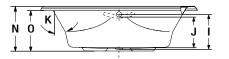
Contour C11

ELEGANCIA 7242

Contour C11

INSTALLATION





LETTER	DESCRIPTION	MEASURE
Α	Outside edge to center drain	12 5/8"
В	Outside edge to overflow	6 5/8"
с	Total length	71 1/2"
D	Total width	41 1/2"
E	Bathing well length	47 1/4"
F	Bathing well width	25 3/8"
G	Deck width (widest point)	6 1/4"
н	Deck width at backrest end	5 1/8"
I	Height from bottom of drain to center of overflow	16"
J	Maximum water level (Waste & overflow 16" x 35") Maximum water level with AromaFlow	14 5/16" 14 5/16"
к	Slope of backrests	30°

AromaCloud[®] position

Control position when factory-installed (Mia[®] or DOT)

Turbine position (TMU)

Indicates heated backrest (TMU)

Indicates WarmTouchShell[®] position (TUB)

CHOOSE YOUR CONTOUR



Drop-in C10







LETTER	М
DESCRIPTION	Deck width (narrowest point)
C10	2 5/8"
C11	2 7/8"
C12	2"

LETTER	м	Ν	0
DESCRIPTION	Deck width (narrowest point)	Height from bottom of bath to top deck	Height from bottom of bath to bottom of deck
C10	2 5/8"	20 3/4"	18"
C11	2 7/8"	20 5/8"	17 1/8"
C13	2"	20 5/8"	18 5/8"
C14	2 1/2"	20 3/4"	18"

TECHNICAL SP	recipications		
Hot water supply required	The hot water supply should be 70% or more of the bath's total water capacity.	Cutting template # 9000 (C11, C13	
Turbine	Access to the pump must be at least 18" x 22". Standard connection is 20 A. 120 V, 60 Hz, dedicated line with a Ground-Fault Circuit Interrupter (GFCI). For any additional option, a second line is	Approx. shipping weight	141 lb
luibile	needed 15 A. 120 V, 60 Hz, dedicated line with a GFCI. Air vent necessary: 2" x 4" minimum.	Turbine power	550 W
Others	- The Geysair® is located on the same side as the heated backrest. It must NOT be relocated .	Air heater	600 W
Output It must be connected to the hot water supply and be accessible (provide access). Our products must be installed by certified professionals only and according to our Owner's Manual as well as federal, provincial/state and local building codes and regulations (www.bainultra.com/dealers/dealer-documentation-and-catalog).		WARRANTY	
		Controls-LED-Geysair*	5 years
		Bath & turbine*	20 years

* Some restrictions apply | www.bainultra.com/warranty

The specifications shown indicate the outer edge dimension and the inside bathing capacity dimension measured at air jets' height. The manufacturer accepts a 1/4" [0.64 cm] variance. There are variations on each product and specifications are subject to change as we improve upon our product as required. The dimensions needed for site preparation and structure building will differ. BainUltra* assumes no responsibility for preparatory work done prior to the product being on site.

ESSENCIA OVAL 7236

Essencia evokes essence-the elemental aspects of the inner being.

PRODUCT NO.

MODEL	тми	тив
	BESSOD00T-XX	BESSOD00N-XX
THERMOMASSEUR (TM Hydro-thermo massage	\$6,425	
Jets		50
1 heated backrest & headrest		Included
MiaPlus [®] Control*		Included
BU-Touch Control Applica	\$430	
Geysair®		Included
AromaCloud [®] BAROMAC		\$490
AromaFlow** BAROMAF NEW		\$950
Illuzio Chromatherapy BCHRO6		\$925

TUB Soaker	\$4,525
AromaCloud [®] BAROMAC	\$490
AromaFlow** BAROMAF NEW	\$950
Illuzio Chromatherapy BCHRO6	\$925
WarmTouchShell [®] BWTS	\$1,125
DOT control	Included with therapy

FEATURES				
Installation type		Drop-in		
No. of bathers	•	Inverted V		1
US gallons	61	Armrests		2
Imp. gallons	51	Grab bars (color match)		2
Raised seats	1	Footrest		Included
WASTE & OVERFLOW 16" x 35" BOVER16I-XX p.10				
White 01, Biscuit 02, Chrome 07, Brushed Nickel 09, Polished Nickel 10, Oil-rubbed Bronze 11		Installed & Included		
STANDARD COLOR p.13				
White 01 Biscuit 02				Included

OPTIONS (UPCHARGE APPLICABLE) FINISH p.6 UltraVelour Matte Finish (white only) BVEL2

CLEAR ACRYLIC GRAB BARS BGBG10-XX p. 12 With Chrome 07 or Brushed Nickel 09 inserts \$60 INTEGRATED MASTER & OVEREL ON SOURCE UP 10		
INTEGRATED WASTE & OVERFLOW BOVERIN-XX p.10		
White 01, Biscuit 02, Chrome 07, Brushed Nickel 09, Polished Nickel 10 \$235		
Oil-rubbed Bronze 11 N/A		
Matte Black 19, Satin Brass 18 \$355		
IF REQUIRED BY CONSTRUCTION CODE		
16" x 35" Cable driven brass waste & overflow kit BOVERBR \$240		

* For TMU, control must be wall mounted. Faucets cannot be installed on the deck of the bath.

on the deck of the bath. ** When ordering an AromaFlow, an Integrated waste & overflow is mandatory (Upcharge). Specify the finish of the waste.

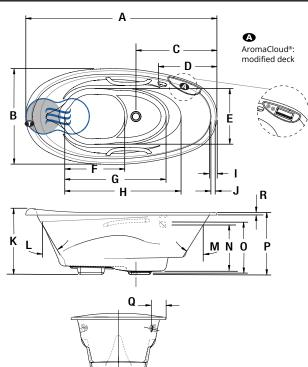
TO ORDER





ESSENCIA OVAL 7236

INSTALLATION





LETTER	DESCRIPTION	MEASURE
A	Total length	72'
в	Total width	36'
c	Outside edge to center drain	30 1/2'
D	Outside edge to overflow	20 1/2'
E	Bathing well width	21'
F	Raised seat length	22 5/8'
G	Bottom bathing well length	38'
н	Bathing well length	45 1/4'
I	Deck width (top)	2 5/8'
l	Deck width (raised deck)	1 1/2'
к	Total height to headrest	24 7/8'
L	Slope of backrest	30°
м	Slope on drain side	32°
N	Maximum water level (Waste & overflow 16" x 35") Maximum water level with AromaFlow	16 5/8' 16 9/16'
0	Height from bottom of drain to center of overflow	18 3/8'
P	Height from bottom of bath to top deck	23 1/2
Q	Minimum faucet dimension	6 3/8
R	Deck height at footrest	1'

Indicates WarmTouchShell® position (TUB)

90000056 146 lb 550 W 600 W

> 5 years 20 years

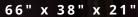
TECHNICAL SPECIFICATIONS

TECHNICAL SP	ECIFICATIONS			
Hot water supply required	The hot water supply should be 70% or more of the bath's total water capacity.	Cutting template	# 9000005	
supply required	Access to the pump must be at least 18" x 22". Standard connection is 20 A. 120 V, 60 Hz , dedicated line with a Ground-Fault Circuit Interrupter (GFCI). For any additional option, a second line is needed 15 A. 120 V, 60 Hz , dedicated line with a GFCI. Air vent necessary: 2" x 4" minimum. - The Geysair® is located on the same side as the heated backrest. It must NOT be relocated . It must be connected to the hot water supply and be accessible (provide access). - Saucet cannot be installed on the bath.	Approx. shipping weight	146 I	
Turbine lin ne Others - T - T		Turbine power	550 V	
		Air heater	600 V	
		WARRANTY		
		Controls-LED-Geysair*	5 year	
		Bath & turbine*	20 year	
Our products mus	t be installed by certified professionals only and according to our Owner's Manual as well as federal,	* Some restrictions apply www.bainult	a.com/warranty	


provincial/state and local building codes and regulations (www.bainultra.com/dealers/dealer-documentation-and-catalog).

The specifications shown indicate the outer edge dimension and the inside bathing capacity dimension measured at air jets' height. The manufacturer accepts a 1/4" [0.64 cm] variance. There are variations on each product and specifications are subject to change as we improve upon our product as required. The dimensions needed for site preparation and structure building will differ. BainUltra* assumes no responsibility for preparatory work done prior to the product being on site.

ESTHESIA 6638



Esthesia, the new expression of beauty in the world of therapeutic baths. Neoclassically inspired Esthesia baths boast clean, purely geometric designs.



MODEL	тми	TUB	
Standard 2" deck	BEAMRD00T-XX	BEAMRD00N-XX	
Slim deck 1/2"	BEAMRD10T-XX	BEAMRD10N-XX	
THERMOMASSEUR (TMU) Hydro-thermo massage • Air jet system		\$5,875	
Jets		38	
1 heated backrest		Included	
MiaPlus [®] Control		Included	
BU-Touch Control Application BUTOUCH		\$430	
Geysair®		Included	
AromaCloud [®] BAROMAC		\$490	
AromaFlow* BAROMAF NEW		\$950	
Illuzio Chromatherapy BCHRO6		\$925	
2 nd heated backrest (WTS-1 zone) BSHB		\$1,125	

TUB Soaker	\$2,975
AromaCloud [®] BAROMAC	\$490
AromaFlow* BAROMAF NEW	\$950
Illuzio Chromatherapy BCHRO6	\$925
WarmTouchShell® BWTS	\$1,125
DOT control	Included with therapy
2 nd WarmTouchShell [®] BWTS2	\$370

FEATURES				
Installation type				Drop-in
No. of bathers	* *	Imp. gallons		49
US gallons	59			
INTEGRATED WASTE & OVERFLOW BOVERINI-XX p. 10				
White 01, Biscuit 02, Chrome 07, Brushed Nickel 09, Polished Nickel 10, Matte White with UltraVelour finish 32		Installed & Included		
STANDARD COLOR p.13				
White 01 Biscuit 02				Included

OPTIONS (UPCHARGE APPLICABLE)

FINISH p.6		
UltraVelour Matte Finish (white only) BVEL1	\$650	
UNIVERSAL ARMRESTS BGBGU-XX p.12		
White 01	\$750	
INTEGRATED WASTE & OVERFLOW BOVERINI-XX p.10		
Matte Black 19, Satin Brass 18	\$120	
IF REQUIRED BY CONSTRUCTION CODE		
Brass waste & overflow kit BDRCOB	\$240	
Brass waste kit BDRCB	\$60	

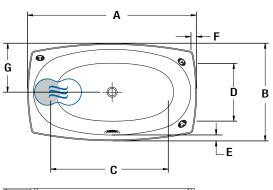
Don't forget to specify the finish of the integrated waste & overflow.
 Don't forget to specify the deck height (1/2" or 2").
 * When ordering an AromaFlow, an Integrated waste & overflow is mandatory (Included). Specify the finish of the waste.

TO ORDER

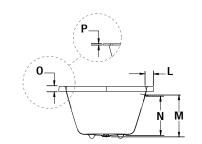





INSTALLATION









LETTER	DESCRIPTION	MEASURE
A	Total length	66"
В	Total width	38"
с	Bathing well length	47 3/8"
D	Bathing well width	23"
E	Deck width (narrowest point)	2 5/8"
F	Deck width at 2 nd backrest	2 5/8"
G	Deck to drain center	19"
н	Total height	21"
I	Height from bottom of bath to bottom of standard deck 2"	19"
J	Slope of 2 nd backrest	21°
к	Slope of backrest	26°
L	Deck to edge of overflow	3 1/2"
м	Height from bottom of drain to center of overflow	16 5/8"
N	Maximum water level Maximum water level with AromaFlow	15 7/8" 15 1/8"
0	Height from bottom to top of deck	2"
Р	Height from bottom to top of slim deck	1/2"

Cloud[®] position

Control position when factory-installed (Mia® or DOT)

Turbine position (TMU)

Indicates heated backrest (TMU)

(Indicates WarmTouchShell® position (TUB)

TECHNICAL SPECIFICATIONS

Hot water supply required	The hot water supply should be 70% or more of the bath's total water capacity.	Cutting template	# 90000066
supply required		Approx. shipping weight	120 lb
Turbine	needed 15 A. 120 V, 60 Hz, dedicated line with a GFCI. Air vent necessary: 2" x 4" minimum.	Turbine power	550 W
		Air heater	600 W
Others		WARRANTY	
- The water level will be lower when an AromaFlow is installed.	Controls-LED-Geysair*	5 years	
Our products must be installed by certified professionals only and according to our Owner's Manual as well as federal, provincial/state and local building codes and regulations (www.bainultra.com/dealers/dealer-documentation-and-catalog).		Bath & turbine*	20 years

* Some restrictions apply | www.bainultra.com/warranty



In Inuit spirituality Inua means "everything that lives." INUA is the universal soul that unites all things in nature.



MODEL	тми	TUB
Standard 1 1/2" deck	BINFRD00T-XX	BINFRD00N-XX
Slim deck 1/2"	BINFRD10T-XX	BINFRD10N-XX
THERMOMASSEUR (TM Hydro-thermo massag	\$7,930	
Jets	46	
1 heated backrest	Included	
MiaPlus [®] Control	Included	
BU-Touch Control Applic	\$430	
Geysair®	Included	
AromaCloud [®] BAROMAC	\$490	
AromaFlow** BAROMAF	\$950	
Illuzio Chromatherapy Bo	\$925	

TUB Soaker	\$4,930
AromaCloud® BAROMAC	\$490
AromaFlow** BAROMAF NEW	\$950
Illuzio Chromatherapy BCHRO6	\$925
WarmTouchShell [®] BWTS	\$1,125
DOT control	Included with therapy

FEATURES				
Installation type				Drop-in
No. of bathers	•	Inverted V		1
US gallons	54	Armrests		2
Imp. gallons	45	Grab bars	(color match)	2
Raised seats	1	Comfort C (specify colo Grey or Blac	r:	1
STANDARD COLOR p.	13			
White 01 Biscuit 02				Included

OPTIONS (UPCHARGE APPLICABLE)

FINISH p.6			
UltraVelour Matte Finish (white only) BVEL1		\$650	
CLEAR ACRYLIC GRAB BARS BGBG10-XX p.12			
With Chrome 07 or Brushed Nickel 09 inserts		\$60	
WASTE & OVERFLOW p.10	16" x 35" BOVER16-XX	INTE- GRATED BOVERIN-XX	
Chrome 07	\$260	\$235	
White 01, Biscuit 02	\$290	\$235	
Matte White with UltraVelour finish 32	N/A	\$235	
Brushed Nickel 09, Polished Nickel 10	\$400	\$235	
Oil-rubbed Bronze 11	\$400	N/A	
Matte Black 19, Satin Brass 18	N/A	\$355	
IF REQUIRED BY CONSTRUCTION CODE			
Brass waste & overflow kit* BDRCOB	\$240		
Brass waste kit* BDRCB		\$60	
16" x 35" Cable driven brass waste & overflow kit	\$240		

Don't forget to specify the deck height (1/2" or 1 1/2"). Faucet must be

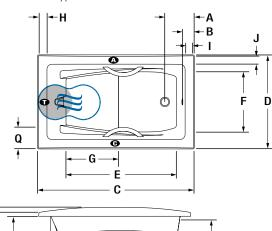
* When ordering an AromaFlow, an Integrated waste & overflow.
** When ordering an AromaFlow, an Integrated waste & overflow is mandatory (Upcharge). Specify the finish of the waste.

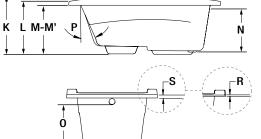
TO ORDER



INSTALLATION

With the AromaCloud[®], you must choose to install the control or the faucet on opposite side.







LETTER	DESCRIPTION	MEASURE
A	Outside edge to center drain	11 1/4"
в	Outside edge to overflow	4 1/2'
с	Total length	60'
D	Total width	36'
E	Bathing well length	42 1/4'
F	Bathing well width at center zone	23'
G	Raised seat length	20 1/8'
н	Deck width at backrest end	4 1/8
I	Deck width at drain end	4 1/8
J	Deck width	4'
к	Height from bottom of bath to top deck	23'
L	Total height to headrest	21'
м	Height from bottom of bath to bottom of standard deck	19 1/2
м'	Height from bottom of bath to bottom of slim deck	20 1/2
N	Height from bottom of drain to center of overflow	17 1/8'
0	Maximum water level (Waste & overflow 16" x 35") Maximum water level (Integrated waste & overflow) Maximum water level with AromaFlow	15 3/8' 16 3/8' 15 3/8'
P	Slope of backrest	249
Q	Minimum spout reach	8'
R	Slim deck minimum height	1/2'
s	Standard deck minimum height	1 1/2

Approx. shipping weight Turbine power

* Some restrictions apply | www.bainultra.com/warranty

Air heater

WARRANTY Controls–LED–Geysair*

Bath & turbine*

Control position when factory-installed (Mia® or DOT)

Indicates heated backrest (TMU)
 Indicates heated backrest (TMU)

Indicates WarmTouchShell® position (TUB)

137 lb

550 W

600 W

5 years

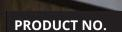
20 years

TECHNICAL SPECIFICATIONS

Hot water supply required	The hot water supply should be 70% or more of the bath's total water capacity.
Turbine	Access to the pump must be at least 18" x 22". Standard connection is 20 A. 120 V, 60 Hz , dedicated line with a Ground-Fault Circuit Interrupter (GFCI). For any additional option, a second line is needed 15 A. 120 V, 60 Hz , dedicated line with a GFCI. Air vent necessary: 2" x 4" minimum.
Therapeutic Comfort Cushion - INCLUDED	 Made of ultraresistant urethane gel Extremely comfortable and soft to the touch Fully waterproof - Remarkably durable - Color available: Grey + Black
Others	 The Geysair[®] is located on the same side as the heated backrest. It must NOT be relocated. It must be connected to the hot water supply and be accessible (provide access). The water level may vary when an AromaFlow or an Integrated waste & overflow is installed.

Our products must be installed by certified professionals only and according to our Owner's Manual as well as federal, provincial/state and local building codes and regulations (www.bainultra.com/dealers/dealer-documentation-and-catalog).

In Inuit spirituality Inua means "everything that lives." INUA is the universal soul that unites all things in nature.



MODEL	ТМU	TUB
Standard 1 1/2" deck	BINLRD00T-XX	BINLRD00N-XX
Slim deck 1/2"	BINLRD10T-XX	BINLRD10N-XX
THERMOMASSEUR (TM Hydro-thermo massage	\$7,975	
Jets	50	
1 heated backrest	Included	
MiaPlus [®] Control	Included	
BU-Touch Control Applica	\$430	
Geysair®		Included
AromaCloud [®] BAROMAC	\$490	
AromaFlow** BAROMAF	\$950	
Illuzio Chromatherapy BC	CHRO6	\$925

TUB Soaker	\$4,955
AromaCloud [®] BAROMAC	\$490
AromaFlow** BAROMAF NEW	\$950
Illuzio Chromatherapy BCHRO6	\$925
WarmTouchShell [®] BWTS	\$1,125
DOT control	Included with therapy

FEATURES				
Installation type				Drop-in
No. of bathers	•	Inverted V		1
US gallons	62	Armrests		2
Imp. gallons	51	Grab bars	(color match)	2
Raised seats	1	Comfort C (specify colo Grey or Blac	r:	1
STANDARD COLOR p.	13			
White 01 Biscuit 02				Included

Standard 1 1/2" deck

OPTIONS (UPCHARGE APPLICABLE)

FINISH p.6		
UltraVelour Matte Finish (white only) BVEL1		\$650
CLEAR ACRYLIC GRAB BARS BGBG10-XX p.12		
With Chrome 07 or Brushed Nickel 09 inserts		\$60
WASTE & OVERFLOW p.10	16" x 35" BOVER16-XX	INTE- GRATED BOVERIN-XX
Chrome 07	\$260	\$235
White 01, Biscuit 02	\$290	\$235
Matte White with UltraVelour finish 32	N/A	\$235
Brushed Nickel 09, Polished Nickel 10	\$400	\$235
Oil-rubbed Bronze 11	\$400	N/A
Matte Black 19, Satin Brass 18	N/A	\$355
IF REQUIRED BY CONSTRUCTION CODE		
Brass waste & overflow kit* BDRCOB		\$240
Brass waste kit* BDRCB	\$60	
16" x 35" Cable driven brass waste & overflow kit	BOVERBR	\$240

Don't forget to specify the deck height (1/2" or 1 1/2"). Faucet must be installed on the deck flat surface.

* When ordered with integrated waste & overflow.

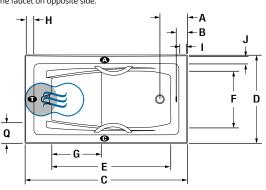
** When ordering an AromaFlow, an Integrated waste & overflow is mandatory (Upcharge). Specify the finish of the waste.

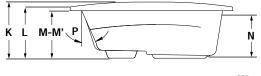
TO ORDER

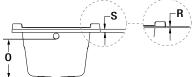


INSTALLATION

With the AromaCloud[®], you must choose to install the control or the faucet on opposite side.









LETTER	DESCRIPTION	MEASURE
А	Outside edge to center drain	11 1/4"
В	Outside edge to overflow	4 1/2"
с	Total length	66"
D	Total width	36"
E	Bathing well length	48 1/8"
F	Bathing well width at center zone	22 7/8"
G	Raised seat length	20 1/8"
н	Deck width at backrest end	4 1/8"
I	Deck width at drain end	4 1/8"
J	Deck width	4"
к	Height from bottom of bath to top deck	23"
L	Total height to headrest	21"
м	Height from bottom of bath to bottom of standard deck	19 1/2"
М'	Height from bottom of bath to bottom of slim deck	20 1/2"
N	Height from bottom of drain to center of overflow	17 1/8"
0	Maximum water level (Waste & overflow 16" x 35") Maximum water level (Integrated waste & overflow) Maximum water level with AromaFlow	15 3/8" 16 5/16" 15 3/8"
P	Slope of backrest	24°
Q	Minimum spout reach	8"
R	Slim deck minimum height	1/2"
s	Standard deck minimum height	1 1/2"

Approx. shipping weight

* Some restrictions apply | www.bainultra.com/warranty

Turbine power

Air heater

WARRANTY Controls-LED-Geysair*

Bath & turbine*

Control position when factory-installed (Mia® or DOT)

Turbine position (TMU)
 Indicates heated backrest (TMU)

Indicates WarmTouchShell[®] position (TUB)

138 lb

550 W

600 W

5 years

20 years


181

TECHNICAL SPECIFICATIONS		
Hot water supply required	The hot water supply should be 70% or more of the bath's total water capacity.	
Turbine	Access to the pump must be at least 18" x 22". Standard connection is 20 A. 120 V, 60 Hz , dedicated line with a Ground-Fault Circuit Interrupter (GFCI). For any additional option, a second line is needed 15 A. 120 V, 60 Hz , dedicated line with a GFCI. Air vent necessary: 2" x 4" minimum.	
Therapeutic Comfort Cushion - INCLUDED	 Made of ultraresistant urethane gel Extremely comfortable and soft to the touch Fully waterproof Remarkably durable Color available: Grey + Black 	
Others	 The Geysair[®] is located on the same side as the heated backrest. It must NOT be relocated. It must be connected to the hot water supply and be accessible (provide access). The water level may vary when an AromaFlow or an Integrated waste & overflow is installed. 	

Our products must be installed by certified professionals only and according to our Owner's Manual as well as federal, provincial/state and local building codes and regulations (www.bainultra.com/dealers/dealer-documentation-and-catalog).



In Inuit spirituality Inua means "everything that lives." INUA is the universal soul that unites all things in nature.



MODEL	ТМU	TUB
Standard 1 1/2" deck	BINURD00T-XX	BINURD00N-XX
Slim deck 1/2"	BINURD10T-XX	BINURD10N-XX
THERMOMASSEUR (TM Hydro-thermo massag	\$8,500	
Jets		58
1 heated backrest	Included	
MiaPlus [®] Control	Included	
BU-Touch Control Applic	\$430	
Geysair®	Included	
AromaCloud [®] BAROMAC	\$490	
AromaFlow** BAROMAF	\$950	
Illuzio Chromatherapy Bo	\$925	
2 nd heated backrest (WTS-	\$1,125	

TUB Soaker	\$5,470
AromaCloud [®] BAROMAC	\$490
AromaFlow** BAROMAF NEW	\$950
Illuzio Chromatherapy BCHRO6	\$925
WarmTouchShell® BWTS	\$1,125
DOT control	Included with therapy
2 nd WarmTouchShell [®] BWTS2	\$370

FEATURES				
Installation type			Drop-in	
No. of bathers	* *	Inverted V		2
US gallons	67	Armrests		4
Imp. gallons	56	Grab bars (color match)		2
Raised seats	ised seats 2 Comfort Cushion (specify color: Grey or Black) p.37		2	
STANDARD COLOR p. 13	3			
White 01 Biscuit 02				Included

OPTIONS (UPCHARGE APPLICABLE)		
FINISH p.6		
UltraVelour Matte Finish (white only) BVEL1		\$650
CLEAR ACRYLIC GRAB BARS BGBG10-XX p.12		
With Chrome 07 or Brushed Nickel 09 inserts		\$60
WASTE & OVERFLOW p.10	16" x 35" BOVER16-XX	INTE- GRATED BOVERIN-XX
Chrome 07	\$260	\$235
White 01, Biscuit 02	\$290	\$235
Matte White with UltraVelour finish 32	N/A	\$235
Brushed Nickel 09, Polished Nickel 10	\$400	\$235
Oil-rubbed Bronze 11	\$400	N/A
Matte Black 19, Satin Brass 18	N/A	\$355
IF REQUIRED BY CONSTRUCTION CODE		
Brass waste & overflow kit* BDRCOB		\$240
Brass waste kit* BDRCB		\$60
16" x 35" Cable driven brass waste & overflow kit	\$240	

Don't forget to specify the deck height (1/2" or 1 1/2"). Faucet must be installed on the deck flat surface.

* When ordered with integrated waste & overflow.

** When ordering an AromaFlow, an Integrated waste & overflow is mandatory (Upcharge). Specify the finish of the waste. With the AromaFlow, the included Grab Bars can not be installed.

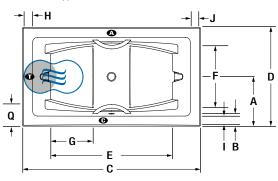
TO ORDER

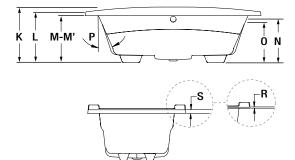




INSTALLATION

With the AromaCloud[®], you must choose to install the control or the faucet on opposite side.





Comfort Cushion (2 included)	

LETTER	DESCRIPTION	MEASURE
A	Outside edge to center drain	20"
в	Outside edge to overflow	4 1/2"
с	Total length	72"
D	Total width	40"
E	Bathing well length	49 1/8"
F	Bathing well width at center zone	25 1/8"
G	Raised seat length	17 1/8"
н	Deck width at backrest end	4 5/8"
I	Deck width	4 5/8"
J	Deck width	4 5/8"
к	Height from bottom of bath to top deck	23"
L	Total height to headrest	21"
м	Height from bottom of bath to bottom of standard deck	19 1/2"
М'	Height from bottom of bath to bottom of slim deck	20 1/2"
N	Height from bottom of drain to center of overflow	17 1/8"
0	Maximum water level (Waste & overflow 16" x 35") Maximum water level (Integrated waste & overflow) Maximum water level with AromaFlow	15 3/8" 16 3/8" 15 15/16"
P	Slope of backrests	24°
Q	Minimum spout reach	8 3/4"
R	Slim deck minimum height	1/2"
s	Standard deck minimum height	1 1/2"

Control position when factory-installed (Mia® or DOT) Indicates heated backrest (TMU)
 Indicates WarmTouchShell®

153 lb

550 W

600 W

5 years

20 years

183

position (TUB)

* Some restrictions apply | www.bainultra.com/warranty

Approx. shipping weight Turbine power

Air heater

WARRANTY Controls–LED–Geysair*

Bath & turbine*

TECHNICAL SPECIFICATIONS

Hot water supply required	The hot water supply should be 70% or more of the bath's total water capacity.
Turbine	Access to the pump must be at least 18" x 22". Standard connection is 20 A. 120 V, 60 Hz , dedicated line with a Ground-Fault Circuit Interrupter (GFCI). For any additional option, a second line is needed 15 A. 120 V, 60 Hz , dedicated line with a GFCI. Air vent necessary: 2" x 4" minimum.
Therapeutic Comfort Cushion - INCLUDED	 Made of ultraresistant urethane gel Extremely comfortable and soft to the touch Fully waterproof Remarkably durable Color available: Grey + Black
Others	 The Geysair[®] is located on the same side as the heated backrest. It must NOT be relocated. It must be connected to the hot water supply and be accessible (provide access). The water level will vary when an AromaFlow or an Integrated waste & overflow is installed.

Our products must be installed by certified professionals only and according to our Owner's Manual as well as federal, provincial/state and local building codes and regulations (www.bainultra.com/dealers/dealer-documentation-and-catalog).

Named after the meridians of our body—the paths along which our energy flows—the collection also brings to mind the meridian (or mid-point) of life with an invitation to relax and listen to your body and mind.

PRODUCT NO.

MODEL	тми	TUB
Rolled deck	BMELOUM0T-XX	BMELOUM0N-XX
Flat deck	BMELOUN0T-XX	BMELOUN0N-XX
THERMOMASSEUR (TM Hydro-thermo massag	\$6,080	
Jets		38
1 heated backrest	Included	
MiaPlus [®] Control	Included	
BU-Touch Control Applic	\$430	
Geysair®	Included	
AromaCloud®* BAROMAC	\$490	
AromaFlow** BAROMAF	\$950	
Illuzio Chromatherapy Bo	\$925	
2 nd heated backrest (WTS-	\$1,125	

TUB Soaker	\$2,690
AromaCloud [®] * BAROMAC	\$490
AromaFlow** BAROMAF NEW	\$950
Illuzio Chromatherapy BCHRO6	\$925
WarmTouchShell® BWTS	\$1,125
DOT control	Included with therapy
2 nd WarmTouchShell [®] BWTS2	\$370

FEATURES Installation type No. of bathers VS gallons 48 STANDARD COLOR p. 13

Flat deck

OPTIONS (UPCHARGE APPLICABLE)

WASTE & OVERFLOW p.10	16" x 35" BOVER16-XX	INTE- GRATED** BOVERIN-XX
Chrome 07	\$260	\$235
White 01, Biscuit 02	\$290	\$235
Brushed Nickel 09, Polished Nickel 10	\$400	\$235
Oil-rubbed Bronze 11	\$400	N/A
Matte Black 19, Satin Brass 18	N/A	\$355
IF REQUIRED BY CONSTRUCTION CODE		
16" x 35" Cable driven brass waste & overflow kit	\$240	

Lon't forget to indicate flat or rolled deck.

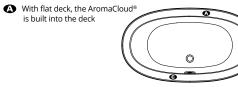
 * The AromaCloud® is built into the deck (factory installed).
 ** Only when ordering an AromaFlow; an Integrated waste & overflow is mandatory (Upcharge). Specify the finish of the waste.

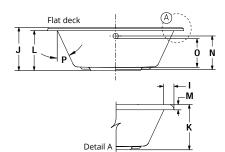
TO ORDER



INSTALLATION

A For rolled deck: deck modified ۵ to host the AromaCloud® Е G ٠H Α̈́В C









LETTER	DESCRIPTION	MEASURE
Α	Outside edge to center drain	11 1/2"
В	Outside edge to overflow	4 5/8"
с	Total length	66"
D	Total width	36"
E	Bathing well length	42 3/8"
F	Bathing well width	22 1/4"
G	Deck width at backrest end	4 3/8"
н	Flat surface width	4 1/4"
I	Rolled deck width	4 3/4"
J	Height from bottom of bath to top deck	21"
к	Height from bottom of bath to top deck	22"
L	Height from bottom of bath to bottom of deck	19 1/2"
м	Height from bottom of deck to top deck	2 1/2"
N	Height from bottom of drain to center of overflow	16 5/8"
0	Maximum water level (Waste & overflow 16" x 35") Maximum water level with AromaFlow	14 7/8" 14 3/8"
Р	Slope of backrest	25°

AromaCloud[®] position

Control position when factory-installed (Mia[®] or DOT)

Turbine position (TMU)

Indicates heated backrest (TMU)

Indicates WarmTouchShell[®] position (TUB)

TECHNICAL SPECIFICATIONS

Hot water supply required	The hot water supply should be 70% or more of the bath's total water capacity.	Cutting template	# 90000055
Supply required	Access to the pump must be at least 18" x 22". Standard connection is 20 A. 120 V, 60 Hz, dedicated Ine with a Ground-Fault Circuit Interrupter (GFCI). For any additional option, a second line is	Approx. shipping weight	100 lb
Turbine		Turbine power	550 W
	needed 15 A. 120 V, 60 Hz, dedicated line with a GFCI. Air vent necessary: 2" x 4" minimum.	Air heater	600 W
Others	 The Geysair® is located on the same side as the heated backrest. It must NOT be relocated. It must be connected to the hot water supply and be accessible (provide access). There is a height difference for the rolled deck (see drawing Detail A). The water level will be lower when an AromaFlow is installed. 	WARRANTY	
		Controls-LED-Geysair*	5 years
Our products must be installed by certified professionals only and according to our Owner's Manual as well as federal, provincial/state and local building codes and regulations (www.bainultra.com/dealers/dealer-documentation-and-catalog).		Bath & turbine*	20 years
		* Some restrictions apply www.bainult	ra.com/warranty

* Some restrictions apply | www.bainultra.com/warranty

Named after the meridians of our body—the paths along which our energy flows—the collection also brings to mind the meridian (or mid-point) of life with an invitation to relax and listen to your body and mind.

PRODUCT NO.

MODEL	тми	TUB	
Rolled deck	BMEUOUM0T-XX	BMEUOUM0N-XX	
Flat deck	BMEUOUN0T-XX	BMEUOUN0N-XX	
THERMOMASSEUR (TM Hydro-thermo massag	\$6,420		
Jets		40	
1 heated backrest	Included		
MiaPlus [®] Control	Included		
BU-Touch Control Applic	\$430		
Geysair®		Included	
AromaCloud®* BAROMAC		\$490	
AromaFlow** BAROMAF	\$950		
Illuzio Chromatherapy BCHRO6		\$925	
2 nd heated backrest (WTS-	\$1,125		

TUB Soaker	\$2,970
AromaCloud®* BAROMAC	\$490
AromaFlow** BAROMAF NEW	\$950
Illuzio Chromatherapy BCHRO6	\$925
WarmTouchShell® BWTS	\$1,125
DOT control	Included with therapy
2 nd WarmTouchShell® BWTS2	\$370

FEATURES			
Installation type		Drop-in	
No. of bathers	* *	Imp. gallons	49
US gallons	59		
STANDARD COLOR p.			
White 01 Biscuit 02			Included

OPTIONS (UPCHARGE APPLICABLE)

Rolled deck

WASTE & OVERFLOW p.10	16" x 35" BOVER16-XX	INTE- GRATED** BOVERIN-XX		
Chrome 07	\$260	\$235		
White 01, Biscuit 02	\$290	\$235		
Brushed Nickel 09, Polished Nickel 10	\$400	\$235		
Oil-rubbed Bronze 11	\$400	N/A		
Matte Black 19, Satin Brass 18	N/A	\$355		
IF REQUIRED BY CONSTRUCTION CODE				
16" x 35" Cable driven brass waste & overflow kit	\$240			

Lon't forget to indicate flat or rolled deck.

 * The AromaCloud® is built into the deck (factory installed).
 ** Only when ordering an AromaFlow; an Integrated waste & overflow is mandatory (Upcharge). Specify the finish of the waste.

TO ORDER







INSTALLATION

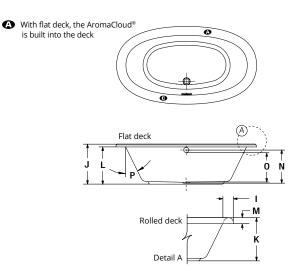
For rolled deck: deck modified to host the AromaCloud*

A B

Е

С

G



LETTER	DESCRIPTION	MEASURE
А	Outside edge to center drain	11 3/4"
в	Outside edge to overflow	4 7/8"
с	Total length	72"
D	Total width	40"
E	Bathing well length	46 1/8"
F	Bathing well width	24 3/4"
G	Deck width at backrest end	4 3/4"
н	Deck width	4 5/8"
I	Rolled deck width	5 3/8"
J	Height from bottom of bath to top deck	21"
к	Height from bottom of bath to top deck	22"
L	Height from bottom of bath to bottom of deck	19 1/2"
м	Height from bottom of deck to top deck	2 1/2"
N	Height from bottom of drain to center of overflow	16 5/8"
0	Maximum water level (Waste & overflow 16" x 35") Maximum water level with AromaFlow	14 7/8" 14 3/8"
Р	Slope of backrest	27°

AromaCloud[®] position

• Control position when factory-installed (Mia[®] or DOT)

- Turbine position (TMU)
- Indicates heated backrest (TMU)

(Indicates WarmTouchShell® position (TUB)

TECHNICAL	SPECIF	ICATIONS
TECHNIC/LE	of Leff	


TECHNICAL SP	ECIFICATIONS		
Hot water supply required	The hot water supply should be 70% or more of the bath's total water capacity.	Cutting template	# 90000001
supply required	Access to the pump must be at least 18" x 22". Standard connection is 20 A. 120 V, 60 Hz, dedicated	Approx. shipping weight	128 lb
Turbine	line with a Ground-Fault Circuit Interrupter (GFCI). For any additional option, a second line is	Turbine power	550 W
	needed 15 A. 120 V, 60 Hz, dedicated line with a GFCI. Air vent necessary: 2" x 4" minimum.	Air heater	600 W
Others -	 The Geysair® is located on the same side as the heated backrest. It must NOT be relocated. It must be connected to the hot water supply and be accessible (provide access). There is a height difference for the rolled deck (see drawing Detail A). Available with flat deck or rolled deck. The water level will be lower when an AromaFlow is installed. 	WARRANTY	
		Controls-LED-Geysair*	5 years
		Bath & turbine*	20 years
	t be installed by certified professionals only and according to our Owner's Manual as well as federal,	* Some restrictions apply www.bainultra	a.com/warranty

provincial/state and local building codes and regulations (www.bainultra.com/dealers/dealer-documentation-and-catalog).

MERIDIAN UNO

60" x 31" x 20"

Named after the meridians of our body-the paths along which our energy flows-the collection also brings to mind the meridian (or mid-point) of life with an invitation to relax and listen to your body and mind.



PRODUCT NO.

MODEL	тми	TUB
Alcove – Right	BMUCRA0RT-XX	BMUCRA0RN-XX
Alcove – Left	Alcove – Left BMUCRA0LT-XX	
THERMOMASSEUR (TM Hydro-thermo massag		\$4,265
Jets		36
1 heated backrest	Included	
Mia [®] Control	Included	
BU-Touch Control Application BUTOUCH		\$430
Geysair®		Included
AromaCloud®* BAROMAC	\$490	
AromaFlow*** BAROMAF NEW		\$950
Illuzio Chromatherapy BCHRO6		\$925

TUB Soaker	\$2,260
AromaCloud®* BAROMAC	\$490
AromaFlow*** BAROMAF NEW	\$950
Illuzio Chromatherapy BCHRO6	\$925
WarmTouchShell [®] BWTS	\$1,125
DOT control	Included with therapy

FEATURES

Installation type		Alcove (3 walls)			
No. of bathers		•	Integrated tile flange and skirt not removable (specify right or left)		Included
US gallons		35			
Imp. gallons		29			
STANDARD COLOR p.13					
White 01	Biscuit 02				Included

OPTIONS (UPCHARGE APPLICABLE)

CONTROL (TMU only) p.9		
MiaPlus®** BMIAP1-XX		\$285
WASTE & OVERFLOW p.10	16" x 35" BOVER16-XX	INTE- GRATED*** BOVERIN-XX
Chrome 07	\$260	\$235
White 01, Biscuit 02	\$290	\$235
Brushed Nickel 09, Polished Nickel 10	\$400	\$235
Oil-rubbed Bronze 11	\$400	N/A
Matte Black 19, Satin Brass 18	N/A	\$355
IF REQUIRED BY CONSTRUCTION CODE		
16" x 35" Cable driven brass waste & overflow kit f	BOVERBR	\$240

* The AromaCloud® is built into the deck (factory installed). ** The MiaPlus® Control is included when purchasing Chromatherapy on a TMU.

*** Only when ordering an AromaFlow; an Integrated waste & overflow is mandatory (Upcharge). Specify the finish of the waste.

TO ORDER

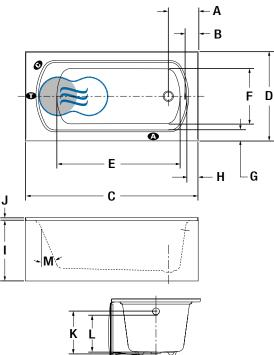




MERIDIAN UNO

INSTALLATION

When tile flange is added, the AromaCloud[®] will automatically be installed on the opposite side of the flange.



LETTER	DESCRIPTION	MEASURE
A	Outside edge to center drain	10 3/8"
в	Outside edge to overflow	5 7/8"
с	Total length	60"
D	Total width	31"
E	Bathing well length	42 3/4"
F	Bathing well width	19 5/16"
G	Deck width	3 1/4"
н	Deck width at drain end	4"
I	Height from bottom of bath to top deck	20'
J	Tile flange height	1"
к	Height from bottom of drain to center of overflow	14 5/8"
L	Maximum water level (Waste & overflow 16" x 35") Maximum water level with AromaFlow	13" 12 7/8
м	Slope of backrest	23°

Aromacloud[®] position

Control position when factory-installed (Mia[®] or DOT)

Turbine position (TMU)

- Indicates heated backrest (TMU)
- (
 Indicates WarmTouchShell® position (TUB)

TECH		

Hot water supply required	The hot water supply should be 70% or more of the bath's total water capacity.	Approx. shipping weight	136 lb
supply required	Access to the summary south to at least 40% - 20% Chandrad sourcesting is 20.4.420 M, C0.11- dedicated	Turbine power	550 W
Turbine	Access to the pump must be at least 18" x 22". Standard connection is 20 A. 120 V, 60 Hz , dedicated line with a Ground-Fault Circuit Interrupter (GFCI). For any additional option, a second line is	Air heater	600 W
	needed 15 A. 120 V, 60 Hz, dedicated line with a GFCI. Air vent necessary: 2" x 4" minimum.	WARRANTY	
	 The Geysair[®] is located on the same side as the heated backrest. It must NOT be relocated. It must be connected to the hot water supply and be accessible (provide access). 	Controls-LED-Geysair*	5 years
Others	 Integrated tile flange is included (specify right or left). Integrated skirt can not be removed. 	Bath & turbine*	20 years
	- The water level will be lower when an AromaFlow is installed.	* Some restrictions apply www.bainultra	.com/warranty

provincial/state and local building codes and regulations (www.bainultra.com/dealers/dealer-documentation-and-catalog).

MERIDIAN DUO

60" x 31" x 21"

Named after the meridians of our body—the paths along which our energy flows—the collection also brings to mind the meridian (or mid-point) of life with an invitation to relax and listen to your body and mind.



MODEL TMU		TUB
Alcove – Right	BMDCRA0RT-XX	BMDCRA0RN-XX
Alcove – Left	BMDCRA0LT-XX	BMDCRA0LN-XX
THERMOMASSEUR (TMU) Hydro-thermo massage • Air jet system		\$4,265
Jets		36
1 heated backrest		Included
Mia® Control		Included
BU-Touch Control Application BUTOUCH		\$430
Geysair®		Included
AromaCloud®* BAROMAC		\$490
AromaFlow*** BAROMAF NEW		\$950
Illuzio Chromatherapy BCHRO6		\$925

TUB Soaker	\$2,260
AromaCloud®* BAROMAC	\$490
AromaFlow*** BAROMAF NEW	\$950
Illuzio Chromatherapy BCHRO6	\$925
WarmTouchShell [®] BWTS	\$1,125
DOT control	Included with therapy

FEATURES

Installation type		A	lcove (3 walls)		
No. of bathers	•	Integrated tile flange and skirt with removable panel (specify right or left)			
US gallons	35				Included
Imp. gallons	29				
STANDARD COLOR p.13					
White 01 Biscuit 02			Included		

OPTIONS (UPCHARGE APPLICABLE) CONTROL (TMU only) p.9 MiaPlus®** BMIAP1-XX \$285 INTE-BOVER16-XX GRATED*** WASTE & OVERFLOW p.10 Chrome 07 \$260 \$235 White 01, Biscuit 02 \$290 \$235 Brushed Nickel 09, Polished Nickel 10 \$400 \$235 Oil-rubbed Bronze 11 \$400 N/A Matte Black 19, Satin Brass 18 \$355 N/A IF REQUIRED BY CONSTRUCTION CODE 16" x 35" Cable driven brass waste & overflow kit BOVERBR \$240

 * The AromaCloud® is built into the deck (factory installed).
 ** The MiaPlus® Control is included when purchasing Chromatherapy on a TMU.

*** Only when ordering an AromaFlow; an Integrated waste & overflow is mandatory (Upcharge). Specify the finish of the waste.

TO ORDER

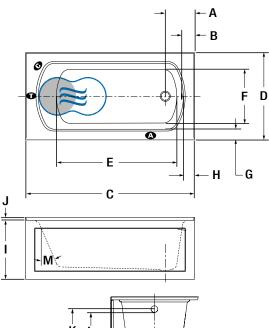




MERIDIAN DUO

INSTALLATION

When tile flange is added, the AromaCloud® will automatically be installed on the opposite side of the flange.





Integrated skirt with removable panel

LETTER	DESCRIPTION	MEASURE
Α	Outside edge to center drain	10 3/8"
В	Outside edge to overflow	5 7/8"
с	Total length	60"
D	Total width	31"
E	Bathing well length	42 3/4"
F	Bathing well width	19 5/16"
G	Deck width	3 1/4"
н	Deck width at drain end	4"
I	Height from bottom of bath to top deck	21"
J	Tile flange height	1"
к	Height from bottom of drain to center of overflow	14 5/8"
L	Maximum water level (Waste & overflow 16" x 35") Maximum water level with AromaFlow	13" 12 7/8"
м	Slope of backrest	23°

AromaCloud® position

Control position when factory-installed (Mia® or DOT)

- Turbine position (TMU)
- Indicates heated backrest (TMU)
- Indicates WarmTouchShell® position (TUB)

TECH		

TECHNICAE SI	Leineanons		
Hot water supply required	The hot water supply should be 70% or more of the bath's total water capacity.	Approx. shipping weight	136 lb
supply required		Turbine power	550 W
Turbine	Access to the pump must be at least 18" x 22". Standard connection is 20 A. 120 V, 60 Hz , dedicated line with a Ground-Fault Circuit Interrupter (GFCI). For any additional option, a second line is	Air heater	600 W
	needed 15 A. 120 V, 60 Hz, dedicated line with a GFCI. Air vent necessary: 2" x 4" minimum.	WARRANTY	
	 The Geysair[®] is located on the same side as the heated backrest. It must NOT be relocated. It must be connected to the hot water supply and be accessible (provide access). 	Controls-LED-Geysair*	5 years
Others	hers - Integrated tile flange is included (specify right or left). - Integrated skirt with removable panel.	Bath & turbine*	20 years
	- The water level will be lower when an AromaFlow is installed.	* Some restrictions apply www.bainultra.co	om/warranty
	be installed by certified professionals only and according to our Owner's Manual as well as federal,		

provincial/state and local building codes and regulations (www.bainultra.com/dealers/dealer-documentation-and-catalog).

60" x 30" x 21"

Named after the meridians of our body—the paths along which our energy flows—the collection also brings to mind the meridian (or mid-point) of life with an invitation to relax and listen to your body and mind.

PRODUCT NO.

MODEL	TMU	TUB
Alcove – Right	BMEBRIORT-XX	BMEBRIORN-XX
Alcove – Left	BMEBRIOLT-XX	BMEBRIOLN-XX
Drop-in	BMEBRI00T-XX	BMEBRI00N-XX
THERMOMASSEUR (TM Hydro-thermo massage	\$4,265	
Jets		37
1 heated backrest		Included
MiaPlus® Control		Included
BU-Touch Control Application BUTOUCH		\$430
Geysair®		Included
AromaCloud®* BAROMAC		\$490
AromaFlow** BAROMAF NEW		\$950
Illuzio Chromatherapy BCHRO6		\$925

TUB Soaker	\$1,875
AromaCloud®* BAROMAC	\$490
AromaFlow** BAROMAF NEW	\$950
Illuzio Chromatherapy BCHRO6	\$925
WarmTouchShell® BWTS	\$1,125
DOT control	Included with therapy

FEATURES				
Installation type		Drop-in & A	lcove (3 walls)	
No. of bathers	•			
US gallons	50	Integrated tile flange (specify right or left)	Included	
Imp. gallons	41			
STANDARD COLOR p.13				
White 01 Biscuit 02			Included	


OPTIONS (UPCHARGE APPLICABLE)

SKIRT p.243	MULTIFIT BSMUL-XX	SJ-1 BSJ1-XX
White 01, Biscuit 02	\$600	\$715
WASTE & OVERFLOW p.10	16" x 35" BOVER16-XX	INTE- GRATED** BOVERIN-XX
Chrome 07	\$260	\$235
White 01, Biscuit 02	\$290	\$235
Brushed Nickel 09, Polished Nickel 10	\$400	\$235
Oil-rubbed Bronze 11	\$400	N/A
Matte Black 19, Satin Brass 18	N/A	\$355
IF REQUIRED BY CONSTRUCTION CODE		
16" x 35" Cable driven brass waste & overflow kit BOVERBR		\$240

* The AromaCloud® is built into the deck (factory installed).
 ** Only when ordering an AromaFlow; an Integrated waste & overflow is mandatory (Upcharge). Specify the finish of the waste.

TO ORDER



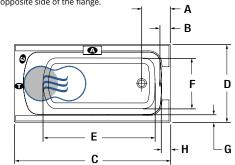


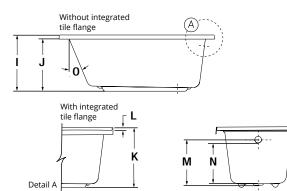
MEASURE

MERIDIAN 6030

INSTALLATION

Deck modified to host the AromaCloud[®]. When tile flange is added, the AromaCloud® will automatically be installed on the opposite side of the flange.





LETTER	DESCRIPTION
Α	Outside edge to center drain
В	Outside edge to overflow
с	Total length
D	Total width

AromaCloud®

Α	Outside edge to center drain	11"
в	Outside edge to overflow	4"
с	Total length	60"
D	Total width	30"
E	Bathing well length	43 5/8"
F	Bathing well width	19 5/8"
G	Deck width	3 1/4"
н	Deck width at drain end	3 1/2"
I	Height from bottom of bath to top deck	20 1/2"
J	Height from bottom of bath to bottom of deck	19"
к	Height from bottom of bath to top of tile flange	21 1/2"
L	Tile flange height	1"
м	Height from bottom of drain to center of overflow	15 13/16"
N	Maximum water level (Waste & overflow 16" x 35") Maximum water level with AromaFlow	14 1/16" 13 15/16"
0	Slope of backrest	24°

AromaCloud[®] position

- Control position when factory-installed (Mia® or DOT)
- Turbine position (TMU)
- Indicates heated backrest (TMU)
- Indicates WarmTouchShell® position (TUB)

TECHNICAL SPECIFICATIONS

TECHNICAL SP	ECIFICATIONS		
Hot water supply required	The hot water supply should be 70% or more of the bath's total water capacity.	Cutting template	# 90000053
supply required	Access to the pump must be at least 18" x 22". Standard connection is 20 A. 120 V, 60 Hz, dedicated line with a Ground-Fault Circuit Interrupter (GFCI). For any additional option, a second line is	Approx. shipping weight	100 lb
Turbine		Turbine power	550 W
needed 15 A. 120 V, 60 Hz, dedicated line with a GFCI. Air vent necessary: 2" x 4"		Air heater	600 W
Others	 The Geysair® is located on the same side as the heated backrest. It must NOT be relocated. It must be connected to the hot water supply and be accessible (provide access). There is a height difference for the integrated tile flange (see Detail A). Available with or without integrated tile flange (specify right or left) at the same price. The water level will be lower when an AromaFlow is installed. 	WARRANTY	
		Controls-LED-Geysair*	5 years
		Bath & turbine*	20 years
Our products must	be installed by certified professionals only and according to our Owner's Manual as well as federal,	* Some restrictions apply www.bainultr	a com/warranty

provincial/state and local building codes and regulations (www.bainultra.com/dealers/dealer-documentation-and-catalog).

60" x 32" x 21"

Named after the meridians of our body—the paths along which our energy flows—the collection also brings to mind the meridian (or mid-point) of life with an invitation to relax and listen to your body and mind.

PRODUCT NO.				
MODEL	тми	тив		
Alcove – Right	BMEDRIORT-XX	BMEDRIORN-XX		
Alcove – Left	BMEDRIOLT-XX	BMEDRIOLN-XX		
Drop-in	BMEDRI00T-XX	BMEDRI00N-XX		
THERMOMASSEUR (TM Hydro-thermo massag	\$4,885			
Jets		37		
1 heated backrest		Included		
MiaPlus® Control		Included		
BU-Touch Control Application BUTOUCH		\$430		
Geysair®		Included		
AromaCloud [®] * BAROMAC		\$490		
AromaFlow** BAROMAF NEW		\$950		
Illuzio Chromatherapy BCHRO6		\$925		

TUB Soaker	\$1,900
AromaCloud [®] * BAROMAC	\$490
AromaFlow** BAROMAF NEW	\$950
Illuzio Chromatherapy BCHRO6	\$925
WarmTouchShell [®] BWTS	\$1,125
DOT control	Included with therapy

FEATURES				
Installation type		Drop-in & A	lcove (3 walls)	
No. of bathers	•			
US gallons	50	Integrated tile flange (specify right or left)	Included	
Imp. gallons	41			
STANDARD COLOR p.13				
White 01 Biscuit 02			Included	

OPTIONS (UPCHARGE APPLICABLE)

SKIRT p.243	MULTIFIT BSMUL-XX	SJ-1 BSJ1-XX	
White 01, Biscuit 02	\$600	\$715	
WASTE & OVERFLOW p.10	16" x 35" BOVER16-XX	INTE- GRATED** BOVERIN-XX	
Chrome 07	\$260	\$235	
White 01, Biscuit 02	\$290	\$235	
Brushed Nickel 09, Polished Nickel 10	\$400	\$235	
Oil-rubbed Bronze 11	\$400	N/A	
Matte Black 19, Satin Brass 18	N/A	\$355	
IF REQUIRED BY CONSTRUCTION CODE			
16" x 35" Cable driven brass waste & overflow kit BOVERBR		\$240	

* The AromaCloud[®] is built into the deck (factory installed).
 ** Only when ordering an AromaFlow; an Integrated waste & overflow is mandatory (Upcharge). Specify the finish of the waste.

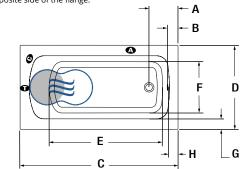
TO ORDER





INSTALLATION

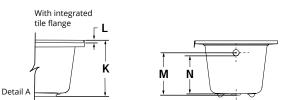
When tile flange is added, the AromaCloud® will automatically be installed on the opposite side of the flange.



A

Without integrated tile flange





LETTER	DESCRIPTION	MEASURE
A	Outside edge to center drain	11"
В	Outside edge to overflow	4"
c	Total length	60"
D	Total width	32"
E	Bathing well length	43 5/8"
F	Bathing well width	19 5/8"
G	Deck width	4 1/4"
н	Deck width at drain end	3 1/2"
I	Height from bottom of bath to top deck	20 1/2"
J	Height from bottom of bath to bottom of deck	19"
к	Height from bottom of bath to top of tile flange	21 1/2"
L	Tile flange height	1"
м	Height from bottom of drain to center of overflow	15 13/16"
N	Maximum water level (Waste & overflow 16" x 35") Maximum water level with AromaFlow	14 1/16" 13 15/16"
0	Slope of backrest	24°

AromaCloud® position

AromaCloud®

- Control position when factory-installed (Mia® or DOT)
- Turbine position (TMU)

Indicates heated backrest (TMU)

Indicates WarmTouchShell® position (TUB)

TECHNICAL SPECIFICATIONS

Hot water supply required	The hot water supply should be 70% or more of the bath's total water capacity.	Cutting template	# 90000053
supply required		Approx. shipping weight	100 lb
Turbine	Access to the pump must be at least 18" x 22". Standard connection is 20 A. 120 V, 60 Hz , dedicated line with a Ground-Fault Circuit Interrupter (GFCI). For any additional option, a second line is readed 16 4 20 V. G. U.B. dedicated line with a GFCI Airpure to accessor with " d" with the pro-	Turbine power	550 W
	needed 15 A. 120 V, 60 Hz, dedicated line with a GFCI. Air vent necessary: 2" x 4" minimum.	Air heater	600 W
Others	 The Geysair® is located on the same side as the heated backrest. It must NOT be relocated. It must be connected to the hot water supply and be accessible (provide access). There is a height difference for the integrated tile flange (see Detail A). The water level will be lower when an AromaFlow is installed. 	WARRANTY	
		Controls-LED-Geysair*	5 years
Our products must be installed by certified professionals only and according to our Owner's Manual as well as federal, provincial/state and local building codes and regulations (www.bainultra.com/dealers/dealer-documentation-and-catalog).		Bath & turbine*	20 years
		* Some restrictions apply www.baipultra	com/warranty

* Some restrictions apply | www.bainultra.com/warranty

60" x 36" x 20"

Named after the meridians of our body—the paths along which our energy flows—the collection also brings to mind the meridian (or mid-point) of life with an invitation to relax and listen to your body and mind.

PRODUCT NO.

MODEL TUB BMEFRI00N-XX BMEFRI00T-XX THERMOMASSEUR (TMU) Hydro-thermo massage • Air jet system \$5,045 lets 40 1 heated backrest Included MiaPlus[®] Control Included **BU-Touch Control Application BUTOUCH** \$430 Geysair® Included AromaCloud®* BAROMAC \$490 AromaFlow** BAROMAF NEW \$950 Illuzio Chromatherapy BCHRO6 \$925 TUB \$2 190

Soaker	<i>42,130</i>
AromaCloud®* BAROMAC	\$490
AromaFlow** BAROMAF NEW	\$950
Illuzio Chromatherapy BCHRO6	\$925
WarmTouchShell® BWTS	\$1,125
DOT control	Included with therapy

OPTIONS (UPCHARGE APPLICABLE)		
SKIRT p.243	MULTIFIT BSMUL-XX	SJ-1 BSJ1-XX
White 01, Biscuit 02	\$600	\$715
TILE FLANGE (specify right or left) p.11		
Ordered with bath (not installed) BTILEN		\$79
Factory-installed. Right BTILER, Left BTILEL, Special installation BTILEO		\$155
WASTE & OVERFLOW p.10	16" x 35" BOVER16-XX	INTE- GRATED** BOVERIN-XX
Chrome 07	\$260	\$235
White 01, Biscuit 02	\$290	\$235
Brushed Nickel 09, Polished Nickel 10	\$400	\$235
Oil-rubbed Bronze 11	\$400	N/A
Matte Black 19, Satin Brass 18	N/A	\$355
IF REQUIRED BY CONSTRUCTION CODE		
16" x 35" Cable driven brass waste & overflow kit	BOVERBR	\$240

 * The AromaCloud® is built into the deck (factory installed).
 ** Only when ordering an AromaFlow; an Integrated waste & overflow is mandatory (Upcharge). Specify the finish of the waste.

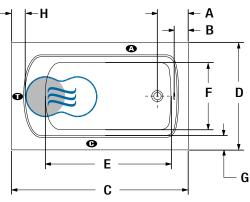
TO ORDER

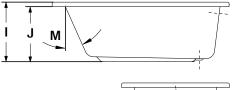
FEATURES			
Installation type		Dro	p-in & Alcove (3 walls)
No. of bathers	🕴 Imp. gallons		38
US gallons	45		
STANDARD COLOR p.	13		
White 01 Biscuit 02			Included

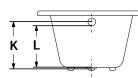


INSTALLATION

(A) When tile flange is added, the AromaCloud® will automatically be installed on the opposite side of the flange.







LETTER	DESCRIPTION	MEASURE
Α	Outside edge to center drain	10 7/8"
в	Outside edge to overflow	4 1/8"
с	Total length	60"
D	Total width	36 1/2"
E	Bathing well length	42 3/8"
F	Bathing well width	22 3/4"
G	Deck width	4 1/4"
н	Deck width at backrest end	4"
I	Height from bottom of bath to top deck	20 1/4"
J	Height from bottom of bath to bottom of deck	18 3/4"
к	Height from bottom of drain to center of overflow	16"
L	Maximum water level (Waste & overflow 16" x 35") Maximum water level with AromaFlow	14 1/4" 14 1/8"

AromaCloud[®] position

м

Illuzio Chromatherapy

Control position when factory-installed (Mia® or DOT)

Turbine position (TMU)

Indicates heated backrest (TMU)

(
 Indicates WarmTouchShell® position (TUB)

Slope of backrest

NICAL SPECIFICATIO	ONS

Hot water supply required	The hot water supply should be 70% or more of the bath's total water capacity.	Cutting template	# 9000000
supply required	Access to the pump must be at least 18" x 22". Standard connection is 20 A. 120 V, 60 Hz, dedicated	Approx. shipping weight	124 lb
Turbine	line with a Ground-Fault Circuit Interrupter (GFCI). For any additional option, a second line is	Turbine power	550 V
	needed 15 A. 120 V, 60 Hz, dedicated line with a GFCI. Air vent necessary: 2" x 4" minimum.	Air heater	600 V
	 The Geysair® is located on the same side as the heated backrest. It must NOT be relocated. It must be connected to the hot water supply and be accessible (provide access). 	WARRANTY	
Others	 Optional tile flange (specify right or left). If ordered with an installed tile flange, the control will be shipped separately. 	Controls-LED-Geysair*	5 years
- The water level will be lower when an AromaFlow is installed.	Bath & turbine*	20 years	

The specifications shown indicate the outer edge dimension and the inside bathing capacity dimension measured at air jets' height. The manufacturer accepts a 1/4" [0.64 cm] variance. There are variations on each product and specifications are subject to change as we improve upon our product as required. The dimensions needed for site preparation and structure building will differ. BainUltra* assumes no responsibility for preparatory work done prior to the product being on site.

24°

60" x 42" x 21"

Named after the meridians of our body—the paths along which our energy flows—the collection also brings to mind the meridian (or mid-point) of life with an invitation to relax and listen to your body and mind.

PRODUCT NO.

MODEL	тми	TUB
	BMEGRI00T-XX	BMEGRI00N-XX
THERMOMASSEUR (TM		÷= 440
Hydro-thermo massage		\$5,440
Jets		41
1 heated backrest		Included
MiaPlus [®] Control	Included	
BU-Touch Control Applic	\$430	
Geysair®		Included
AromaCloud®* BAROMAC		\$490
AromaFlow** BAROMAF NEW		\$950
Illuzio Chromatherapy BCHRO6		\$925
ТИВ		¢2.000
Soaker		\$2,680
AromaCloud®* BAROMAC		\$490

	· · ·
AromaCloud®* BAROMAC	\$490
AromaFlow** BAROMAF NEW	\$950
Illuzio Chromatherapy BCHRO6	\$925
WarmTouchShell [®] BWTS	\$1,125
DOT control	Included with therapy

OPTIONS (UPCHARGE APPLICABLE)

SKIRT p.243	MULTIFIT BSMUL-XX	SJ-1 BSJ1-XX
White 01, Biscuit 02	\$600	\$715
TILE FLANGE (specify right or left) p.11		
Ordered with bath (not installed) BTILEN		\$79
Factory-installed. Right BTILER, Left BTILEL, Special installation BTILEO		\$155
WASTE & OVERFLOW p.10	16" x 35" BOVER16-XX	INTE- GRATED** BOVERIN-XX
Chrome 07	\$260	\$235
White 01, Biscuit 02	\$290	\$235
Brushed Nickel 09, Polished Nickel 10	\$400	\$235
Oil-rubbed Bronze 11	\$400	N/A
Matte Black 19, Satin Brass 18	N/A	\$355
IF REQUIRED BY CONSTRUCTION CODE		
16" x 35" Cable driven brass waste & overflow kit	BOVERBR	\$240

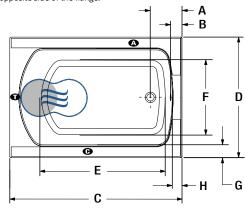
 * The AromaCloud® is built into the deck (factory installed).
 ** Only when ordering an AromaFlow; an Integrated waste & overflow is mandatory (Upcharge). Specify the finish of the waste.

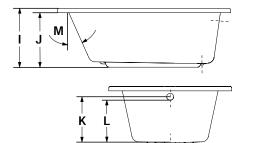
TO ORDER



INSTALLATION

(A) When tile flange is added, the AromaCloud® will automatically be installed on the opposite side of the flange.





LETTER	DESCRIPTION	MEASURE
Α	Outside edge to center drain	11"
в	Outside edge to overflow	4"
c	Total length	60"
D	Total width	42"
E	Bathing well length	43 5/8"
F	Bathing well width	26 1/4"
G	Deck width	4 1/4"
н	Deck width at backrest end	3 1/2"
I	Height from bottom of bath to top deck	20 1/2"
J	Height from bottom of bath to bottom of deck	19"
к	Height from bottom of drain to center of overflow	17"
L	Maximum water level (Waste & overflow 16" x 35") Maximum water level with AromaFlow	14 3/8" 14"
м	Slope of backrest	24°

AromaCloud[®] position

Illuzio Chromatherapy

Control position when factory-installed (Mia® or DOT)

- Turbine position (TMU)
- Indicates heated backrest (TMU)
- Indicates WarmTouchShell® position (TUB)

TECHNICAL SPECIFICATIONS

Hot water supply required	The hot water supply should be 70% or more of the bath's total water capacity.	Cutting template	# 90000006
supply required		Approx. shipping weight	126 lb
Turbine	Access to the pump must be at least 18" x 22". Standard connection is 20 A. 120 V, 60 Hz , dedicated line with a Ground-Fault Circuit Interrupter (GFCI). For any additional option , a second line is	Turbine power	550 W
	needed 15 A. 120 V, 60 Hz, dedicated line with a GFCI. Air vent necessary: 2" x 4" minimum.	Air heater	600 W
Others	 The Geysair® is located on the same side as the heated backrest. It must NOT be relocated. It must be connected to the hot water supply and be accessible (provide access). 	WARRANTY	
	 Optional tile flange (specify right or left). The water level will be lower when an AromaFlow is installed. 	Controls-LED-Geysair*	5 years
Our products must be installed by certified professionals only and according to our Owner's Manual as well as federal, provincial/state and local building codes and regulations (www.bainultra.com/dealers/dealer-documentation-and-catalog).		Bath & turbine*	20 years
		* Some restrictions apply www.bainultra.c	om/warranty

* Some restrictions apply | www.bainultra.com/warranty

66" x 36" x 20"

Named after the meridians of our body-the paths along which our energy flows-the collection also brings to mind the meridian (or mid-point) of life with an invitation to relax and listen to your body and mind.



MODEL	тми	тив
	BMELRI00T-XX	BMELRI00N-XX
THERMOMASSEUR (TM Hydro-thermo massage		\$5,490
Jets		42
1 heated backrest		Included
MiaPlus [®] Control		Included
BU-Touch Control Applica	ation BUTOUCH	\$430
Geysair®		Included
AromaCloud®* BAROMAC		\$490
AromaFlow** BAROMAF	NEW	\$950
Illuzio Chromatherapy BC	CHRO6	\$925
2 nd heated backrest (WTS-	1 zone) BSHB	\$1,125

TUB Soaker	\$2,775
AromaCloud®* BAROMAC	\$490
AromaFlow** BAROMAF NEW	\$950
Illuzio Chromatherapy BCHRO6	\$925
WarmTouchShell [®] BWTS	\$1,125
DOT control	Included with therapy
2 nd WarmTouchShell® BWTS2	\$370

FEATURE	S				
Installatior	n type			Drop-in & A	lcove (3 walls)
No. of bath	ners	* *	Imp. gallo	ns	39
US gallons		47			
STANDAR	RD COLOR p.	13			
					Included
White 01	Biscuit 02				

OPTIONS (UPCHARGE APPLICABLE)

SKIRT p.243	MULTIFIT BSMUL-XX	SJ-1 BSJ1-XX
White 01, Biscuit 02	\$600	\$715
TILE FLANGE (specify front or back) p.11		
Ordered with bath (not installed) BTILEN		\$79
Factory-installed. Right BTILER, Left BTILEL, Special installation BTILEO		\$155
WASTE & OVERFLOW p.10	16" x 35" BOVER16-XX	INTE- GRATED** BOVERIN-XX
Chrome 07	\$260	\$235
White 01, Biscuit 02	\$290	\$235
Brushed Nickel 09, Polished Nickel 10	\$400	\$235
Oil-rubbed Bronze 11	\$400	N/A
Matte Black 19, Satin Brass 18	N/A	\$355
IF REQUIRED BY CONSTRUCTION CODE		
16" x 35" Cable driven brass waste & overflow kit	BOVERBR	\$240

* The AromaCloud® is built into the deck (factory installed).
 ** Only when ordering an AromaFlow; an Integrated waste & overflow is mandatory (Upcharge). Specify the finish of the waste.

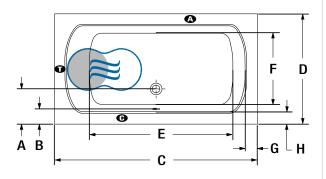
TO ORDER

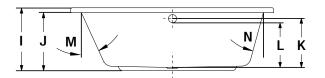




INSTALLATION

When tile flange is added, the AromaCloud® will automatically be installed on the opposite side of the flange.





LETTER	DESCRIPTION	MEASURE
A	Outside edge to center drain	11 3/8"
В	Outside edge to overflow	4 1/4"
с	Total length	65 1/2"
D	Total width	35 3/4"
E	Bathing well length	46 1/8"
F	Bathing well width	23 1/4"
G	Deck width at backrest end	4 3/8"
н	Deck width	4"
I	Height from bottom of bath to top deck	20 1/4"
J	Height from bottom of bath to bottom of deck	18 3/4"
к	Height from bottom of drain to center of overflow	16 1/8"
L	Maximum water level (Waste & overflow 16" x 35") Maximum water level with AromaFlow	14 3/8" 14 1/4"
м	Slope of backrest	24°
N	Slope of backrest	15°

Turbine position (TMU)

Indicates heated backrest (TMU)

(
Indicates WarmTouchShell® position (TUB)

Hot water supply required	The hot water supply should be 70% or more of the bath's total water capacity.	Cutting template	# 9000007
supply required	Access to the pump must be at least 18" x 22". Standard connection is 20 A. 120 V, 60 Hz , dedicated line with a Ground-Fault Circuit Interrupter (GFCI). For any additional option, a second line is needed 15 A. 120 V, 60 Hz , dedicated line with a GFCI. Air vent necessary: 2" x 4" minimum.	Approx. shipping weight	127 lb
Turbine		Turbine power	550 W
		Air heater	600 W
 The Geysair® is located on the same side as the heated backrest. It must NOT be relocated. It must be connected to the hot water supply and be accessible (provide access). 	WARRANTY		
Others	ers - Optional tile flange (specify front or back). - If ordered with an installed tile flange and a back drain, the control will be shipped separately.	Controls-LED-Geysair*	5 years
- The water level will be lower when an AromaFlow is installed.	Bath & turbine*	20 years	

1 60

Named after the meridians of our body—the paths along which our energy flows—the collection also brings to mind the meridian (or mid-point) of life with an invitation to relax and listen to your body and mind.

PRODUCT NO.

MODEL	тми	TUB
	BMESRI00T-XX	BMESRI00N-XX
THERMOMASSEUR (TM Hydro-thermo massage		\$5,600
Jets		44
1 heated backrest		Included
MiaPlus [®] Control		Included
BU-Touch Control Applica	ation BUTOUCH	\$430
Geysair®		Included
AromaCloud®* BAROMAC		\$490
AromaFlow** BAROMAF	NEW	\$950
Illuzio Chromatherapy BC	CHRO6	\$925
2 nd heated backrest (WTS-	1 zone) BSHB	\$1,125

TUB Soaker	\$2,990
AromaCloud®* BAROMAC	\$490
AromaFlow** BAROMAF NEW	\$950
Illuzio Chromatherapy BCHRO6	\$925
WarmTouchShell [®] BWTS	\$1,125
DOT control	Included with therapy
2 nd WarmTouchShell® BWTS2	\$370

FEATURES

LATONE	,				
Installation	n type			Drop-in & A	lcove (3 walls)
No. of bat	ners	* *	Imp. gallo	ns	52
US gallons		63			
STANDAR	RD COLOR p.	13			
					Included
White 01	Biscuit 02				


OPTIONS (UPCHARGE APPLICABLE)

SKIRT p.243	MULTIFIT BSMUL-XX	SJ-1 BSJ1-XX
White 01, Biscuit 02	\$600	\$715
TILE FLANGE (specify front or back) p.11		
Ordered with bath (not installed) BTILEN		\$79
Factory-installed. Right BTILER, Left BTILEL, Special installation BTILEO		\$155
WASTE & OVERFLOW p.10	16" x 35" BOVER16-XX	INTE- GRATED** BOVERIN-XX
Chrome 07	\$260	\$235
White 01, Biscuit 02	\$290	\$235
Brushed Nickel 09, Polished Nickel 10	\$400	\$235
Oil-rubbed Bronze 11	\$400	N/A
Matte Black 19, Satin Brass 18	N/A	\$355
IF REQUIRED BY CONSTRUCTION CODE		
16" x 35" Cable driven brass waste & overflow kit	BOVERBR	\$240

 * The AromaCloud[®] is built into the deck (factory installed).
 ** Only when ordering an AromaFlow; an Integrated waste & overflow is mandatory (Upcharge). Specify the finish of the waste.

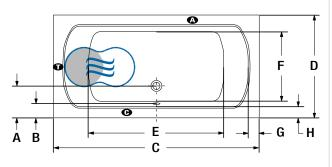
TO ORDER

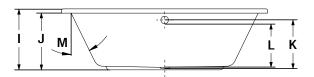




INSTALLATION

When tile flange is added, the AromaCloud® will automatically be installed on the opposite side of the flange.





LETTER	DESCRIPTION	MEASURE
Α	Outside edge to center drain	10 5/8"
в	Outside edge to overflow	4 1/4"
с	Total length	71 3/8"
D	Total width	35 3/4"
E	Bathing well length	47 1/4"
F	Bathing well width	24 1/4"
G	Deck width at backrest end	4 1/8"
н	Deck width	4"
I	Height from bottom of bath to top deck	21 1/4"
J	Height from bottom of bath to bottom of deck	19 3/4"
к	Height from bottom of drain to center of overflow	16 7/8"
L	Maximum water level (Waste & overflow 16" x 35") Maximum water level with AromaFlow	15 1/8" 15"
м	Slope of backrests	26°

AromaCloud[®] position

AromaCloud®

Control position when factory-installed (Mia[®] or DOT)

Turbine position (TMU)

Indicates heated backrest (TMU)

(Indicates WarmTouchShell® position (TUB)

Hot water supply required	The hot water supply should be 70% or more of the bath's total water capacity.	Cutting template	# 9000007
supply required	Access to the pump must be at least 18" x 22". Standard connection is 20 A. 120 V, 60 Hz, dedicated	Approx. shipping weight	136 lb
ſurbine	rbine line with a Ground-Fault Circuit Interrupter (GFCI). For any additional option, a second line is	Turbine power	550 W
	needed 15 A. 120 V, 60 Hz, dedicated line with a GFCI. Air vent necessary: 2" x 4" minimum.	Air heater	600 W
Others It must be connected to the hot water supply and be accessible (provid 0 thers - Optional tile flange (specify front or back).	 The Geysair® is located on the same side as the heated backrest. It must NOT be relocated. It must be connected to the hot water supply and be accessible (provide access). 	WARRANTY	
	 Optional tile flange (specify front or back). If ordered with an installed tile flange and a back drain, the control will be shipped separately. 	Controls-LED-Geysair*	5 years
		Bath & turbine*	20 years

66" x 34" x 20"

Named after the meridians of our body—the paths along which our energy flows—the collection also brings to mind the meridian (or mid-point) of life with an invitation to relax and listen to your body and mind.

PRODUCT NO.

MODEL TMU		TUB
	BPMKRI00T-XX	BPMKRI00N-XX
THERMOMASSEUR (TMU) Hydro-thermo massage • Air jet system		\$5,405
Jets		44
1 heated backrest		Included
MiaPlus [®] Control		Included
BU-Touch Control Application BUTOUCH		\$430
Geysair®		Included
AromaCloud [®] * BAROMAC		\$490
AromaFlow** BAROMAF NEW		\$950
Illuzio Chromatherapy BCHRO6		\$925
тив		\$2 780

Soaker	\$2,780
AromaCloud®* BAROMAC	\$490
AromaFlow** BAROMAF NEW	\$950
Illuzio Chromatherapy BCHRO6	\$925
WarmTouchShell® BWTS	\$1,125
DOT control	Included with therapy

Installation type Alcove (3 walls) No. of bathers Imp. gallons 46 US gallons 55 1 STANDARD COLOR p. 13 Included


OPTIONS (UPCHARGE APPLICABLE)

SKIRT p.243	MULTIFIT BSMUL-XX	SJ-1 BSJ1-XX
White 01, Biscuit 02	\$600	\$715
TILE FLANGE (specify right or left) p.11		
Ordered with bath (not installed) BTILEN		\$79
Factory-installed. Right BTILER, Left BTILEL, Special installation BTILEO		\$155
WASTE & OVERFLOW p.10	16" x 35" BOVER16-XX	INTE- GRATED** BOVERIN-XX
Chrome 07	\$260	\$235
White 01, Biscuit 02	\$290	\$235
Brushed Nickel 09, Polished Nickel 10	\$400	\$235
Oil-rubbed Bronze 11	\$400	N/A
Matte Black 19, Satin Brass 18	N/A	\$355
IF REQUIRED BY CONSTRUCTION CODE		
16" x 35" Cable driven brass waste & overflow kit	BOVERBR	\$240

 * The AromaCloud® is built into the deck (factory installed).
 ** Only when ordering an AromaFlow; an Integrated waste & overflow is mandatory (Upcharge). Specify the finish of the waste.

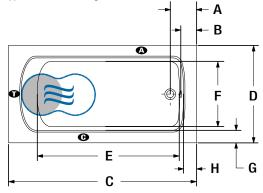
TO ORDER

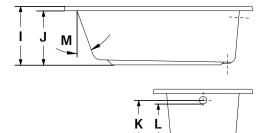




INSTALLATION

(A) When tile flange is added, the AromaCloud® will automatically be installed on the opposite side of the flange.





LETTER	DESCRIPTION	MEASURE
Α	Outside edge to center drain	9 1/4"
в	Outside edge to overflow	5"
c	Total length	65 3/4"
D	Total width	34"
E	Bathing well length	49 3/4"
F	Bathing well width	22 1/2"
G	Deck width	3 1/4"
н	Deck width at drain end	4 1/4"
I	Height from bottom of bath to top deck	20"
J	Height from bottom of bath to bottom of deck	18 1/2"
к	Height from bottom of drain to center of overflow	15 7/8"
L	Maximum water level (Waste & overflow 16" x 35") Maximum water level with AromaFlow	14 1/4" 14 1/8"
м	Slope of backrest	22°

AromaCloud[®] position

AromaCloud®

Control position when factory-installed (Mia® or DOT)

Turbine position (TMU)

- Indicates heated backrest (TMU)
- (
 Indicates WarmTouchShell® position (TUB)

TECH	NICAL	. SPECIF	CATH	D D L
EUH	NICAL	. SPECIE	ICATI	JN 1

TECHNICAE SI	ECIFICATIONS		
Hot water supply required	The hot water supply should be 70% or more of the bath's total water capacity.	Cutting template	# 90000012
supply required	Access to the pump must be at least 18" x 22". Standard connection is 20 A. 120 V, 60 Hz, dedicated	Approx. shipping weight	131 lb
Turbine	line with a Ground-Fault Circuit Interrupter (GFCI). For any additional option, a second line is	Turbine power	550 W
	needed 15 A. 120 V, 60 Hz, dedicated line with a GFCI. Air vent necessary: 2" x 4" minimum.	Air heater	600 W
	 The Geysair® is located on the same side as the heated backrest. It must NOT be relocated. It must be connected to the hot water supply and be accessible (provide access). 	WARRANTY	
Others	Optional tile flange (specify right or left). If ordered with an installed tile flange, the control will be shipped separately.	Controls-LED-Geysair*	5 years
	- The water level will be lower when an AromaFlow is installed.	Bath & turbine*	20 years
	t be installed by certified professionals only and according to our Owner's Manual as well as federal, d local building codes and regulations (www.bainultra.com/dealers/dealer-documentation-and-catalog).	* Some restrictions apply www.bainultr	a.com/warranty

72" x 36" x 20"

Named after the meridians of our body—the paths along which our energy flows—the collection also brings to mind the meridian (or mid-point) of life with an invitation to relax and listen to your body and mind.

PRODUCT NO.

MODEL TMU		TUB
	BPMSRI00T-XX	
THERMOMASSEUR (TMU) Hydro-thermo massage • Air jet system		\$5,770
Jets		50
1 heated backrest		Included
MiaPlus [®] Control		Included
BU-Touch Control Application BUTOUCH		\$430
Geysair®		Included
AromaCloud [®] * BAROMAC		\$490
AromaFlow** BAROMAF NEW		\$950
Illuzio Chromatherapy BCHRO6		\$925
TUB		\$3,000

Soaker	\$5,000
AromaCloud®* BAROMAC	\$490
AromaFlow** BAROMAF NEW	\$950
Illuzio Chromatherapy BCHRO6	\$925
WarmTouchShell [®] BWTS	\$1,125
DOT control	Included with therapy

OPTIONS (UPCHARGE APPLICABLE)

SKIRT p.243	MULTIFIT BSMUL-XX	SJ-1 BSJ1-XX
White 01, Biscuit 02	\$600	\$715
TILE FLANGE (specify right or left) p.11		
Ordered with bath (not installed) BTILEN		\$79
Factory-installed. Right BTILER, Left BTILEL, Special installation BTILEO		\$155
WASTE & OVERFLOW p.10	16" x 35" BOVER16-XX	INTE- GRATED** BOVERIN-XX
Chrome 07	\$260	\$235
White 01, Biscuit 02	\$290	\$235
Brushed Nickel 09, Polished Nickel 10	\$400	\$235
Oil-rubbed Bronze 11	\$400	N/A
Matte Black 19, Satin Brass 18	N/A	\$355
IF REQUIRED BY CONSTRUCTION CODE		
16" x 35" Cable driven brass waste & overflow kit	BOVERBR	\$240

 * The AromaCloud[®] is built into the deck (factory installed).
 ** Only when ordering an AromaFlow; an Integrated waste & overflow is mandatory (Upcharge). Specify the finish of the waste.

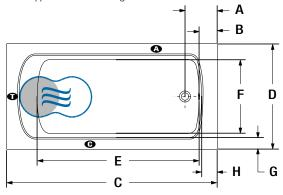
TO ORDER

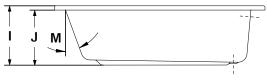


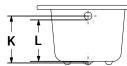


INSTALLATION

When tile flange is added, the AromaCloud® will automatically be installed on the opposite side of the flange.







LETTER	DESCRIPTION	MEASURE
А	Outside edge to center drain	9 5/8"
в	Outside edge to overflow	4 3/8"
c	Total length	71 3/4"
D	Total width	35 7/8"
E	Bathing well length	55 1/4"
F	Bathing well width	25 1/2"
G	Deck width	3 7/8"
н	Deck width at drain end	4 3/8"
I	Height from bottom of bath to top deck	20 1/8"
J	Height from bottom of bath to bottom of deck	18 3/4"
к	Height from bottom of drain to center of overflow	16 1/4"
L	Maximum water level (Waste & overflow 16" x 35") Maximum water level with AromaFlow	14 1/2" 14 3/8"
м	Slope of backrest	23°

AromaCloud® position

AromaCloud®

Control position when factory-installed (Mia® or DOT)

Turbine position (TMU)

- Indicates heated backrest (TMU)
- (
 Indicates WarmTouchShell® position (TUB)

TECH	NICAL	SPECI	FICAT	IONIC


Hot water supply required	The hot water supply should be 70% or more of the bath's total water capacity.	Cutting template	# 90000013
supply required	Access to the pump must be at least 18" x 22". Standard connection is 20 A. 120 V, 60 Hz, dedicated	Approx. shipping weight	133 lb
Turbine	line with a Ground-Fault Circuit Interrupter (GFCI). For any additional option, a second line is	Turbine power	550 W
	needed 15 A. 120 V, 60 Hz, dedicated line with a GFCI. Air vent necessary: 2" x 4" minimum.	Air heater	600 W
	 The Geysair® is located on the same side as the heated backrest. It must NOT be relocated. It must be connected to the hot water supply and be accessible (provide access). Optional tile flange (specify right or left). If ordered with an installed tile flange, the control will be shipped separately. 	WARRANTY	
Others		Controls-LED-Geysair*	5 years
	- The water level will be lower when an AromaFlow is installed.	Bath & turbine*	20 years
	be installed by certified professionals only and according to our Owner's Manual as well as federal, d local building codes and regulations (www.bainultra.com/dealers/dealer-documentation-and-catalog).	* Some restrictions apply www.bainult	ra.com/warranty

provincial/state and local building codes and regulations (www.bainultra.com/dealers/dealer-documentation-and-catalog).
The specifications shown indicate the outer edge dimension and the inside bathing capacity dimension measured at air jets' height. The manufacturer accepts a 1/4" [0.64 cm] variance.
There are variations on each product and specifications are subject to change as we improve upon our product as required. The dimensions needed for site preparation and structure building
will differ. BainUltra® assumes no responsibility for preparatory work done prior to the product being on site.

60" x 32" x 20"

Signature

Monarch is a refined collection of therapeutic baths with distinctive Quartz deck surfaces, for a look that's noble and pure.



MODEL	тми	тив
Standard (S)*	BMODRB00T-XX	BMODRB00N-XX
Grand Luxury (GL)*	BMLDRB00T-XX	BMLDRB00N-XX

THERMOMASSEUR (TMU) Hydro-thermo massage • Air jet system	s \$5,805 GL \$9,440
Jets	37
1 heated backrest	Included
MiaPlus [®] Control (not installed)	Included
BU-Touch Control Application BL	TOUCH \$430
Geysair®	Included
AromaCloud®	N/A
AromaFlow*** BAROMAF NEW	\$950
Illuzio Chromatherapy BCHRO6	\$925

TUB

s \$3,595 gl \$7,185	5
N/	٨

AromaCloud®	N/A
AromaFlow*** BAROMAF NEW	\$950
Illuzio Chromatherapy BCHRO6	\$925
WarmTouchShell® BWTS	\$1,125
DOT control	Included with therapy


FEATURES				
Installation type			Drop-in & A	Alcove (3 walls)
No. of bathers	•	Imp. gallor	ns	42
US gallons	50			
INTEGRATED WASTE	& OVERFLO	N BOVERINI->	<mark>(X</mark> p.10	
White 01, Chrome 07, Brushed Nickel 09, Polished Nickel 10, Matte White with UltraVelour finish 32			Installe	d & Included
STANDARD COLOR (ir	nner shell) p.	.13		
White 01				Included
QUARTZ DECK COLOF	R p.13	В	S* DMO6032-XX	GL* BDML6032-XX
Grey Jet Expo 21 Black 23	Lagos Blue 24		Included	Included

OPTIONS (UPCHARGE APPLICABLE)

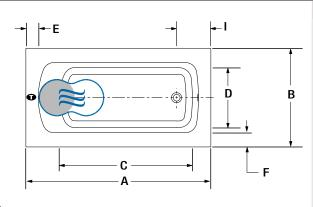
QUARTZ DECK COLOR p.13	S* DMO6032-XX	GL* BDML6032-XX		
Quasar Light 25	\$395	\$1,320		
Piatra Bianco Woodlands Grey 26 Drift 31 30	\$450	\$1,560		
Statuario Maximus 29	\$900	\$3,300		
FINISH (inner shell) p.6				
UltraVelour Matte Finish (white only) BVEL1		\$650		
QUARTZ SKIRT 6018 (60" x 18 7/8") BSM6018-XX	p.38			
Grey Expo 21		\$1,195		
Jet Black 23, Lagos Blue 24		\$1,315		
Quasar Light 25		\$1,860		
Piatra Grey 26, Bianco Drift 31, Woodlands 30	\$1,915			
Statuario Maximus 29		\$2,700		
TILE FLANGE (specify right or left) p.11				
Ordered with bath (not installed) BTILEN		\$79		
Factory-installed. Right BTILER, Left BTILEL, Special installation BTILEO	\$155			
INTEGRATED WASTE & OVERFLOW BOVERINI-XX p.10				
Matte Black 19, Satin Brass 18		\$120		
WASTE & OVERFLOW 16" x 35" BOVER16-XX p.	10			
Chrome 07		\$260		
White 01	\$290			
Brushed Nickel 09, Polished Nickel 10, Oil-rubbed	\$400			
IF REQUIRED BY CONSTRUCTION CODE				
Brass waste & overflow kit** BDRCOB		\$240		
Brass waste kit** BDRCB		\$60		
16" x 35" Cable driven brass waste & overflow kit	BOVERBR	\$240		

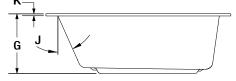
MONARCH

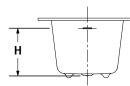




INSTALLATION







LETTER	DESCRIPTION	MEASURE
Α	Total length	60"
в	Total width	32"
c	Bathing well length (at height of jets)	43 5/8"
D	Bathing well width (at height of jets)	19 5/8"
E	Deck width (edges)	4"
F	Deck width (sides)	4 5/8"
G	Bath height	19 7/8"
н	Maximum water level Maximum water level with AromaFlow	15 1/16" 13 3/16"
I	Outside edge to center drain	11 1/8"
J	Slope of backrest	24°
к	Quartz deck height	3/4"

Turbine position (TMU) Indicates WarmTouchShell® position (TUB) Indicates heated backrest (TMU)

Don't forget that this model is available in White only with choice of quartz deck color. Don't forget to specify the finish of the integrated waste & overflow.

* Standard: Quartz deck with seam. Grand Luxury: one piece Quartz deck. $\space{-1mu}\spa$

*** When ordering an AromaFlow, an Integrated waste & overflow is mandatory (Included). Specify the finish of the waste.

TO ORDER

Complete the ORDER FORM in the bainultra.com/interactive-price-list or on bainultra.com/extranet or send your PO to orderdesk@bainultra.com

TECHNICAL SPECIFICATIONS


Hot water		Approx. shipping weight	234 lb
supply required	The hot water supply should be 70% or more of the bath's total water capacity.	Turbine power	550 W
Turbine	Access to the pump must be at least 18" x 22". Standard connection is 20 A. 120 V, 60 Hz, dedicated line with a Ground-Fault Circuit Interrupter (GFCI). For any additional option, a second line is	Air heater	600 W
Turbine	needed 15 A. 120 V, 60 Hz, dedicated line with a GFCI.	WARRANTY	800 W
Others	 The Geysair[®] is located on the same side as the heated backrest. It must NOT be relocated. It must be connected to the hot water supply and be accessible (provide access). 	Controls-LED-Geysair*	5 years
	 Control cannot be installed on the Quartz deck. Optional tile flange (specify right or left). 	Quartz deck*	15 years
	- The water level will be lower when an AromaFlow is installed.	Bath & turbine*	20 years
	be installed by certified professionals only and according to our Monarch Installation Manual as well as federal,	* Some restrictions apply www.bainultra.c	om/warranty

provincial/state and local building codes and regulations (www.bainultra.com/dealers/dealer-documentation-and-catalog).

60" x 36" x 20"

Sign

Monarch is a refined collection of therapeutic baths with distinctive Quartz deck surfaces, for a look that's noble and pure.



ľ	ĸ		υ.

MODEL	ТМU	TUB				
Standard (S)*	BMOFRB00T-XX	BMOFRB00N-XX				
Grand Luxury (GL)*	BMLFRB00T-XX	BMLFRB00N-XX				
THERMOMASSEUR (TR						

THERMOMASSEUR (TMU) Hydro-thermo massage • Air jet system	s \$5,990 GL \$9,715
Jets	40
1 heated backrest	Included
MiaPlus [®] Control (not installed)	Included
BU-Touch Control Application BL	ITOUCH \$430
Geysair®	Included
AromaCloud®	N/A
AromaFlow*** BAROMAF NEW	\$950
Illuzio Chromatherapy BCHRO6	\$925

TUB Soaker

s \$3,7	40	gl \$7	7,470	
			N1/A	

AromaCloud®	N/A
AromaFlow*** BAROMAF NEW	\$950
Illuzio Chromatherapy BCHRO6	\$925
WarmTouchShell [®] BWTS	\$1,125
DOT control	Included with therapy


FEATURES				
Installation type			Drop-in & A	Alcove (3 walls)
No. of bathers	•	Imp. gallor	ns	40
US gallons	48			
INTEGRATED WASTE	& OVERFLO	BOVERINI->	<mark>(X</mark> p.10	
White 01, Chrome 07, Bru Nickel 10, Matte White w			Installe	d & Included
STANDARD COLOR (inner shell) p.13				
White 01				Included
QUARTZ DECK COLOF	R p.13	В	S* DMO6036-XX	GL* BDML6036-XX
Grey Jet Expo 21 Black 23	Lagos Blue 24		Included	Included

OPTIONS (UPCHARGE APPLICABLE)	

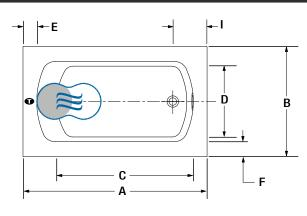
QUARTZ DECK COLOR p.13	S* DMO6036-XX	GL* BDML6036-XX		
Quasar Light 25	\$480	\$1,475		
Piatra Bianco Woodlands Grey 26 Drift 31 30	\$540	\$1,740		
Statuario Maximus 29	\$1,200	\$3,780		
FINISH (inner shell) p.6				
UltraVelour Matte Finish (white only) BVEL1		\$650		
QUARTZ SKIRT 6018 (60" x 18 7/8") BSM6018-XX	p.38			
Grey Expo 21		\$1,195		
Jet Black 23, Lagos Blue 24		\$1,315		
Quasar Light 25	\$1,860			
Piatra Grey 26, Bianco Drift 31, Woodlands 30	\$1,915			
Statuario Maximus 29	\$2,700			
TILE FLANGE (specify right or left) p.11				
Ordered with bath (not installed) BTILEN	\$79			
Factory-installed. Right BTILER, Left BTILEL, Special installation BTILEO	\$155			
INTEGRATED WASTE & OVERFLOW BOVERINI-	xx p.10			
Matte Black 19, Satin Brass 18		\$120		
WASTE & OVERFLOW 16" x 35" BOVER16-XX p.10				
Chrome 07	\$260			
White 01	\$290			
Brushed Nickel 09, Polished Nickel 10, Oil-rubbed	\$400			
IF REQUIRED BY CONSTRUCTION CODE				
Brass waste & overflow kit** BDRCOB	\$240			
Brass waste kit** BDRCB	\$60			
16" x 35" Cable driven brass waste & overflow kit	\$240			

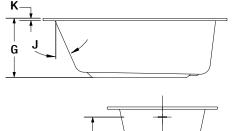
BainUltra⁻





INSTALLATION





LETTER	DESCRIPTION	MEASURE
Α	Total length	60"
в	Total width	36"
c	Bathing well length (at height of jets)	42 3/8"
D	Bathing well width (at height of jets)	22 3/4"
E	Deck width (edges)	4 5/8"
F	Deck width (sides)	5 1/8"
G	Bath height	19 7/8"
н	Maximum water level Maximum water level with AromaFlow	15 1/16" 13 3/16"
I	Outside edge to center drain	11 1/8"
J	Slope of backrest	24°
к	Quartz deck height	3/4"

Turbine position (TMU) Indicates WarmTouchShell® position (TUB) Indicates heated backrest (TMU)

Don't forget that this model is available in **White only with choice** of quartz deck color. Don't forget to specify the finish of the integrated **X**waste & overflow.

* Standard: Quartz deck with seam. Grand Luxury: one piece Quartz deck. ** When ordered with integrated waste & overflow.

*** When ordering an AromaFlow, an Integrated waste & overflow is mandatory (Included). Specify the finish of the waste.

TO ORDER

Complete the ORDER FORM in the bainultra.com/interactive-price-list or on bainultra.com/extranet or send your PO to orderdesk@bainultra.com

TECHI		SDEC	IEICAT	
IECHI	NICAL	SPEC	IFICAI	

н

TECHNICAL SP	'ECIFICATIONS		
Hot water supply required	The hot water supply should be 70% or more of the bath's total water capacity.	Approx. shipping weight	244 lb
supply required	Access to the pump must be at least 18" x 22". Standard connection is 20 A. 120 V, 60 Hz, dedicated	Turbine power	550 W
Turbine	line with a Ground-Fault Circuit Interrupter (GFCI). For any additional option, a second line is	Air heater	600 W
	needed 15 A. 120 V, 60 Hz, dedicated line with a GFCI.	WARRANTY	
	The Geysair® is located on the same side as the heated backrest. It must NOT be relocated. It must be connected to the hot water supply and be accessible (provide access). Control cannot be installed on the Quartz deck. Optional tile flange (specify right or left).	Controls-LED-Geysair*	5 years
Others		Quartz deck*	15 years
	- The water level will be lower when an AromaFlow is installed.	Bath & turbine*	20 years
	be installed by certified professionals only and according to our Monarch Installation Manual as well as federal,	* Some restrictions apply www.bainultra	a.com/warranty

provincial/state and local building codes and regulations (www.bainultra.com/dealers/dealer-documentation-and-catalog).

66" x 36" x 20"

Monarch is a refined collection of therapeutic baths with distinctive Quartz deck surfaces, for a look that's noble and pure.

PRODUCT NO.

MODEL	тми		TUB
Standard (S)*	BM	IOLRB00T-XX	BMOLRB00N-XX
Grand Luxury (GL)*	BN	ILLRB00T-XX	BMLLRB00N-XX
THERMOMASSEUR (TM Hydro-thermo massage • Air jet			
Jets			42
1 heated backrest			Included
MiaPlus [®] Control (not installed)			Included
BU-Touch Control Application BUTOUCH			\$430
Geysair®			Included
AromaCloud®			N/A
AromaFlow*** BAROMAF NEW			\$950
Illuzio Chromatherapy BCHRO6			\$925
2 nd heated backrest (WTS-1 zone) BSHB			\$1,125

•				
TUB Soaker	S	\$3,84	10 gl \$	7,960
AromaCloud®			N/A	
AromaFlow*** BAROMAF	NEW			\$950
Illuzio Chromatherapy Bo	CHRO6			\$925
WarmTouchShell® BWTS				\$1,125
DOT control			Included	with therapy
2 nd WarmTouchShell® BW	/TS2			\$370
FEATURES				
Installation type			Drop-in & A	Alcove (3 walls)
No. of bathers	* *	Imp. gallo	ns	42
US gallons	50			
INTEGRATED WASTE 8	OVERFLO		🗙 p. 10	
White 01, Chrome 07, Brushed Nickel 09, Polished Nickel 10, Matte White with UltraVelour finish 32		Installe	d & Included	
STANDARD COLOR (in	ner shell) p	.13		

White 01				Included
QUARTZ	DECK COLC	R p.13	S* BDMO6636-X	GL* X BDML6636-XX
Grey Expo 21	Jet Black 23	Lagos Blue 24	Included	Included

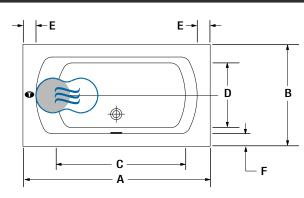
OPTIONS (UPCHARGE APPLICABLE) S* GL* BDMO6636-XX BDML6636-XX QUARTZ DECK COLOR p.13 \$540 \$1,620 Quasar Light 25 \$630 \$1,890 Piatra Bianco Woodlands Drift 31 30 Grey 26 \$4,080 \$1.260 Statuario Maximus 29 FINISH (inner shell) p.6 UltraVelour Matte Finish (white only) BVEL1 \$650 QUARTZ SKIRT 6618 (66" x 18 7/8") BSM6618-XX p.38 Grey Expo 21 \$1,315 Jet Black 23, Lagos Blue 24 \$1,380 Quasar Light 25 \$1,980 Piatra Grey 26, Bianco Drift 31, Woodlands 30 \$2,100 Statuario Maximus 29 \$2,940 TILE FLANGE (specify front or back) p.11 Ordered with bath (not installed) BTILEN \$79 Factory-installed. Front BTILEF, Back BTILEB, \$155 Special installation BTILEO **INTEGRATED WASTE & OVERFLOW BOVERINI-XX p. 10** Matte Black 19, Satin Brass 18 \$120 WASTE & OVERFLOW 16" x 35" BOVER16-XX p. 10 Chrome 07 \$260 White 01 \$290 Brushed Nickel 09, Polished Nickel 10, Oil-rubbed Bronze 11 \$400 IF REQUIRED BY CONSTRUCTION CODE Brass waste & overflow kit** BDRCOB \$240 Brass waste kit** BDRCB \$60 16" x 35" Cable driven brass waste & overflow kit BOVERBR \$240

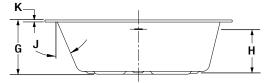


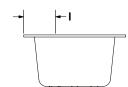


MONARCH 6636

INSTALLATION







LETTER	DESCRIPTION	MEASURE
Α	Total length	66"
в	Total width	36"
с	Bathing well length (at height of jets)	46 1/8"
D	Bathing well width (at height of jets)	23 1/4"
E	Deck width (edges)	4 3/4"
F	Deck width (sides)	4 5/8"
G	Bath height	19 5/8"
н	Maximum water level Maximum water level with AromaFlow	15 3/8" 13 1/2"
I	Outside edge to center drain	11 3/8"
J	Slope of backrest	23°
к	Quartz deck height	3/4"

Turbine position (TMU)
 Indicates heated backrest (TMU)
 position (TUB)

Don't forget that this model is available in White only with choice of quartz deck color. Don't forget to specify the finish of the integrated waste & overflow

waste & overflow.
* Standard: Quartz deck with seam. Grand Luxury: one piece Quartz deck.
** When ordered with integrated drain & overflow.

*** When ordering an AromaFlow, an Integrated waste & overflow is mandatory (Included). Specify the finish of the waste.

TO ORDER

Complete the ORDER FORM in the bainultra.com/interactive-price-list or on bainultra.com/extranet or send your PO to orderdesk@bainultra.com

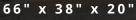
TECHN	ICAL	SPEC	IFICAT	'IONS

TECHNICAL SP	ECIFICATIONS		
Hot water supply required	The hot water supply should be 70% or more of the bath's total water capacity.	Approx. shipping weight	253 lb
supply required	Access to the pump must be at least 18" x 22". Standard connection is 20 A. 120 V, 60 Hz, dedicated	Turbine power	550 W
Turbine	line with a Ground-Fault Circuit Interrupter (GFCI). For any additional option, a second line is	Air heater	600 W
	needed 15 A. 120 V, 60 Hz, dedicated line with a GFCI.	WARRANTY	
	 The Geysair® is located on the same side as the heated backrest. It must NOT be relocated. It must be connected to the hot water supply and be accessible (provide access). 	Controls-LED-Geysair*	5 years
Others	 Control cannot be installed on the Quartz deck. Optional tile flange (specify front or back). 	Quartz deck*	15 years
	- The water level will be lower when an AromaFlow is installed.	Bath & turbine*	20 years
	be installed by certified professionals only and according to our Monarch Installation Manual as well as federal,	* Some restrictions apply www.bainultra	a.com/warranty

provincial/state and local building codes and regulations (www.bainultra.com/dealers/dealer-documentation-and-catalog).

The specifications shown indicate the outer edge dimension and the inside bathing capacity dimension measured at air jets' height. The manufacturer accepts a 1/4" [0.64 cm] variance. There are variations on each product and specifications are subject to change as we improve upon our product as required. The dimensions needed for site preparation and structure building will differ. BainUltra* assumes no responsibility for preparatory work done prior to the product being on site.

MONARCH 6638F



Signature

Monarch is a refined collection of therapeutic baths with distinctive Quartz deck surfaces, for a look that's noble and pure.



PRODUCT NO.

MODEL	TMU		TUB	
Standard (S)*	BMOMHB00T-XX		BMOMHB00N-XX	
Grand Luxury (GL)*	BM	LMHB00T-XX	BMLMHB00N-XX	
THERMOMASSEUR (TMU) Hydro-thermo massage • Air jet system				
Jets			42	
1 heated backrest			Included	
MiaPlus [®] Control (not installed)			Included	
BU-Touch Control Applic	ation Bl	JTOUCH	\$430	
Geysair®			Included	
AromaCloud®			N/A	
AromaFlow*** BAROMAF NEW			\$950	
Illuzio Chromatherapy BCHRO6			\$925	
2 nd heated backrest (WTS-1 zone) BSHB			\$1,125	

s\$3,940 GL \$7,890

AromaCloud®	N/A
AromaFlow*** BAROMAF NEW	\$950
Illuzio Chromatherapy BCHRO6	\$925
WarmTouchShell [®] BWTS	\$1,125
DOT control	Included with therapy
2 nd WarmTouchShell [®] BWTS2	\$370

FEATURES Drop-in & Alcove (3 walls) Installation type Imp. gallons ****** No. of bathers 42 US gallons 50 **INTEGRATED WASTE & OVERFLOW BOVERINI-XX** p. 10 White 01, Chrome 07, Brushed Nickel 09, Polished Nickel 10, Matte White with UltraVelour finish 32 Installed & Included STANDARD COLOR (inner shell) p.13 Included White 01 S* GL* BDMO6638F-XX BDML6638F-XX QUARTZ DECK COLOR p.13

Included

Included

OPTIONS (UPCHARGE APPLICABLE)		
QUARTZ DECK COLOR p. 13	S* DMO6638F-XX	GL* BDML6638F-XX
Quasar Light 25	\$540	\$1,740
Piatra Bianco Woodlands Grey 26 Drift 31 30	\$630	\$2,040
Statuario Maximus 29	\$1,260	\$4,320
FINISH (inner shell) p.6		
UltraVelour Matte Finish (white only) BVEL1		\$650
QUARTZ SKIRT 6618 (66" x 18 7/8") BSM6618-XX	p.38	
Grey Expo 21		\$1,315
Jet Black 23, Lagos Blue 24		\$1,380
Quasar Light 25		\$1,980
Piatra Grey 26, Bianco Drift 31, Woodlands 30		\$2,100
Statuario Maximus 29		\$2,940
TILE FLANGE p.11		
Ordered with bath (not installed) BTILEN		\$79
Factory-installed. Front BTILEF, Special installation	BTILEO	\$155
INTEGRATED WASTE & OVERFLOW BOVERINI-	xx p.10	
Matte Black 19, Satin Brass 18		\$120
WASTE & OVERFLOW 16" x 35" BOVER16-XX p.	10	
Chrome 07		\$260
White 01	\$290	
Brushed Nickel 09, Polished Nickel 10, Oil-rubbed	\$400	
IF REQUIRED BY CONSTRUCTION CODE		
Brass waste & overflow kit** BDRCOB	\$240	
Brass waste kit** BDRCB	\$60	
16" x 35" Cable driven brass waste & overflow kit	\$240	

MONARCH

Grey

Expo 21

Jet Black 23

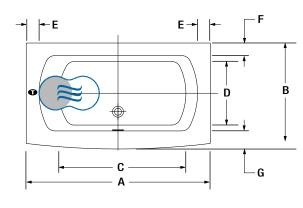
Lagos

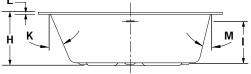
Blue 24

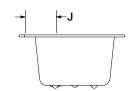


MONARCH 6638F CURVED DECK - FRONT

INSTALLATION







Statuario Maximus quartz deck	

LETTER	DESCRIPTION	MEASURE	
А	Total length	66"	
в	Total width	38"	
с	Bathing well length (at height of jets)	46 1/8"	
D	Bathing well width (at height of jets)	23 1/4"	
E	Deck width (edges)	4 3/4"	
F	Deck width (straight side)	4 5/8"	
G	Deck width (curved side)	6 5/8"	
н	Bath height	19 5/8"	
I	Maximum water level Maximum water level with AromaFlow	15 3/8" 13 1/2"	
J	Outside edge to center drain	13 3/8"	
к	Slope of backrest	23°	
L	Quartz deck height	3/4"	
м	Slope of backrest	15°	
 Turbine position (TMU) Indicates WarmTouchShell[®] position (TUB) 			

Don't forget that this model is available in White only with choice * of quartz deck color. Don't forget to specify the finish of the integrated

- * Standard: Quartz deck with seam. Grand Luxury: one piece Quartz deck.
 ** When ordered with integrated waste & overflow.
 *** When ordering an AromaFlow, an Integrated waste & overflow is mandatory (Included). Specify the finish of the waste.

TO ORDER

Complete the ORDER FORM in the bainultra.com/interactive-price-list or on bainultra.com/extranet or send your PO to orderdesk@bainultra.com

TECH	NICAL	SPECIE	

TECHNICAL SP	ECIFICATIONS		
Hot water supply required	The hot water supply should be 70% or more of the bath's total water capacity.	Approx. shipping weight	260 lb
supply required	Access to the nume must be at least 10" v 22" Standard connection is 20 A 120 V CO Hz, dedicated	Turbine power	550 W
Turbine		Air heater	600 W
	needed 15 A. 120 V, 60 Hz, dedicated line with a GFCI.	WARRANTY	
	 The Geysair[®] is located on the same side as the heated backrest. It must NOT be relocated. It must be connected to the hot water supply and be accessible (provide access). 	Controls-LED-Geysair*	5 years
Others	 Control cannot be installed on the Quartz deck. Optional tile flange. 	Quartz deck*	15 years
	- The water level will be lower when an AromaFlow is installed.	Bath & turbine*	20 years
	be installed by certified professionals only and according to our Monarch Installation Manual as well as federal,	* Some restrictions apply www.bainultra	a.com/warranty

provincial/state and local building codes and regulations (www.bainultra.com/dealers/dealer-documentation-and-catalog).

The specifications shown indicate the outer edge dimension and the inside bathing capacity dimension measured at air jets' height. The manufacturer accepts a 1/4" [0.64 cm] variance. There are variations on each product and specifications are subject to change as we improve upon our product as required. The dimensions needed for site preparation and structure building will differ. BainUltra* assumes no responsibility for preparatory work done prior to the product being on site.

MONARCH 7236 72" x 36" x 21"

Monarch is a refined collection of therapeutic baths with distinctive Quartz deck surfaces, for a look that's noble and pure.



MODEL	тми	TUB	
Standard (S)*	BMOSRB00T-XX	BMOSRB00N-XX	
Grand Luxury (GL)*	BMLSRB00T-XX	BMLSRB00N-XX	
THERMOMASSEUR (TMU) Hydro-thermo massage • Air jet system			
Jets		44	
1 heated backrest		Included	
MiaPlus [®] Control (not insta	Included		
BU-Touch Control Applica	ation BUTOUCH	\$430	
Geysair®		Included	
AromaCloud®		N/A	
AromaFlow*** BAROMAF	\$950		
Illuzio Chromatherapy BC	\$925		
2 nd heated backrest (WTS-	\$1,125		

TUB Soaker	S	\$4,10)0 GL \$ 8	8,385
AromaCloud [®]				N/A
AromaFlow*** BAROMAF	NEW		\$950	
Illuzio Chromatherapy BC	HRO6			\$925
WarmTouchShell® BWTS				\$1,125
DOT control			Included	with therapy
2 nd WarmTouchShell [®] BW	TS2			\$370
FEATURES				
Installation type			Drop-in & A	Alcove (3 walls)
No. of bathers	* *	Imp. gallo	ns	53
US gallons	63			
INTEGRATED WASTE 8	OVERFLO		xx p. 10	
White 01, Chrome 07, Bru Nickel 10, Matte White wi			Installe	d & Included
STANDARD COLOR (in	ner shell) p	.13		
				Included



Blue 24

OPTIONS (UPCHARGE APPLICABLE) S* GL* BDM07236-XX BDML7236-XX QUARTZ DECK COLOR p.13 \$1,710 \$510 Quasar Light 25 \$600 \$2,070 Piatra Bianco Woodlands Drift 31 Grey 26 30 \$1,380 \$4.530 Statuario Maximus 29 FINISH (inner shell) p.6 UltraVelour Matte Finish (white only) BVEL1 \$650 QUARTZ SKIRT 7220 (72" x 20") BSM7220-XX p.38 Grey Expo 21 \$1,500 Jet Black 23, Lagos Blue 24 \$1,620 Quasar Light 25 \$2,275 \$2,395 Piatra Grey 26, Bianco Drift 31, Woodlands 30 Statuario Maximus 29 \$3,350 TILE FLANGE (specify front or back) p.11 Ordered with bath (not installed) BTILEN \$79 Factory-installed. Front BTILEF, Back BTILEB, \$155 Special installation BTILEO **INTEGRATED WASTE & OVERFLOW BOVERINI-XX p.10** Matte Black 19, Satin Brass 18 \$120 WASTE & OVERFLOW 16" x 35" BOVER16-XX p. 10 Chrome 07 \$260 White 01 \$290 Brushed Nickel 09, Polished Nickel 10, Oil-rubbed Bronze 11 \$400 IF REOUIRED BY CONSTRUCTION CODE Brass waste & overflow kit** BDRCOB \$240 Brass waste kit** BDRCB \$60

216

Expo 21

Black 23

16" x 35" Cable driven brass waste & overflow kit BOVERBR

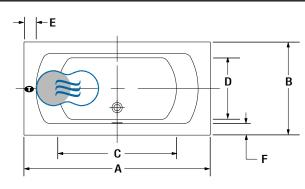
\$240

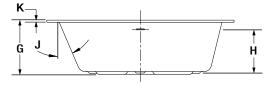


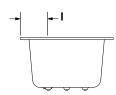


MONARCH 7236

INSTALLATION







LETTER	DESCRIPTION	MEASURE
А	Total length	72"
в	Total width	36"
c	Bathing well length (at height of jets)	47 1/4"
D	Bathing well width (at height of jets)	24 1/4"
E	Deck width (edges)	4 7/8"
F	Deck width (sides)	4 5/8"
G	Bath height	21"
н	Maximum water level Maximum water level with AromaFlow	16 1/8" 14 1/4"
I	Outside edge to center drain	10 5/8"
J	Slope of backrest	26°
к	Quartz deck height	3/4"

Turbine position (TMU)
 Indicates heated backrest (TMU)
 Indicates heated backrest (TMU)

Don't forget that this model is available in White only with choice of quartz deck color. Don't forget to specify the finish of the integrated waste & overflow.

* Standard: Quartz deck with seam. Grand Luxury: one piece Quartz deck. ** When ordered with integrated waste & overflow.

*** When ordering an AromaFlow, an Integrated waste & overflow is mandatory (Included). Specify the finish of the waste.

TO ORDER

Complete the ORDER FORM in the bainultra.com/interactive-price-list or on bainultra.com/extranet or send your PO to orderdesk@bainultra.com

TECHNICA	L SPECIE	ICATION

TECHNICAL SP	recipications		
Hot water supply required	The hot water supply should be 70% or more of the bath's total water capacity.	Approx. shipping weight	266 lb
supply required	Access to the pump must be at least 18" x 22". Standard connection is 20 A. 120 V, 60 Hz, dedicated	Turbine power	550 W
Turbine	line with a Ground-Fault Circuit Interrupter (GFCI). For any additional option, a second line is	Air heater	600 W
	needed 15 A. 120 V, 60 Hz, dedicated line with a GFCI.	WARRANTY	
	 The Geysair® is located on the same side as the heated backrest. It must NOT be relocated. It must be connected to the hot water supply and be accessible (provide access). 	Controls-LED-Geysair*	5 years
Others	 Control cannot be installed on the Quartz deck. Optional tile flange (specify front or back). 	Quartz deck*	15 years
	- The water level will be lower when an AromaFlow is installed.	Bath & turbine*	20 years
	be installed by certified professionals only and according to our Monarch Installation Manual as well as federal,	* Some restrictions apply www.bainultr	a.com/warranty

provincial/state and local building codes and regulations (www.bainultra.com/dealers/dealer-documentation-and-catalog).

The specifications shown indicate the outer edge dimension and the inside bathing capacity dimension measured at air jets' height. The manufacturer accepts a 1/4" [0.64 cm] variance. There are variations on each product and specifications are subject to change as we improve upon our product as required. The dimensions needed for site preparation and structure building will differ. BainUltra* assumes no responsibility for preparatory work done prior to the product being on site.

MONARCH 7238F

Monarch is a refined collection of therapeutic baths with distinctive Quartz deck surfaces, for a look that's noble and pure.

PRODUCT NO.

MODEL	ТМU		TUB	
Standard (S)*	BM	OTHB00T-XX	BMOTFD00N-XX	
Grand Luxury (GL)*	BM	LTHB00T-XX	BMLTFD00N-XX	
THERMOMASSEUR (TMU) Hydro-thermo massage • Air jet system				
Jets			44	
1 heated backrest			Included	
MiaPlus [®] Control (not installed)			Included	
BU-Touch Control Application BUTOUCH			\$430	
Geysair®			Included	
AromaCloud®			N/A	
AromaFlow*** BAROMAF NEW			\$950	
Illuzio Chromatherapy BCHRO6			\$925	
2 nd heated backrest (WTS-1 zone) BSHB			\$1,125	

2 nd heated backrest (WTS-1 zone) BSHB				\$1,125
TUB Soaker	S	\$4,16	5 GL \$8	3,480
AromaCloud®			N/A	
AromaFlow*** BAROMAF	NEW			\$950
Illuzio Chromatherapy Bo	CHRO6			\$925
WarmTouchShell® BWTS				\$1,125
DOT control			Included	with therapy
2 nd WarmTouchShell® BW	/TS2			\$370
FEATURES				
Installation type			Drop-in & A	Alcove (3 walls)
No. of bathers	* *	Imp. gallo	ns	53
US gallons	63			
INTEGRATED WASTE 8	& OVERFLO		<mark>(X</mark> p.10	
White 01, Chrome 07, Bru Nickel 10, Matte White w			Installe	d & Included
STANDARD COLOR (in	ner shell) p.	.13		
White 01				Included
QUARTZ DECK COLOR	p.13	BC	S* MO7238F-XX	GL* BDML7238F-XX
	Contraction in the			

Included

Included

OPTIONS (UPCHARGE APPLICABLE) S* GL* BDM07238F-XX BDML7238F-XX QUARTZ DECK COLOR p.13 \$510 \$1,860 Quasar Light 25 \$600 \$2,190 Piatra Bianco Woodlands Drift 31 Grey 26 30 \$4,710 \$1,380 Statuario Maximus 29 FINISH (inner shell) p.6 UltraVelour Matte Finish (white only) BVEL1 \$650 QUARTZ SKIRT 7220 (72" x 20") BSM7220-XX p.38 Grey Expo 21 \$1,500 Jet Black 23, Lagos Blue 24 \$1,620 Quasar Light 25 \$2,275 Piatra Grey 26, Bianco Drift 31, Woodlands 30 \$2,395 Statuario Maximus 29 \$3,350 TILE FLANGE p.11 Ordered with bath (not installed) BTILEN \$79 Factory-installed. Front BTILEF, Special installation BTILEO \$155 **INTEGRATED WASTE & OVERFLOW BOVERINI-XX p. 10** Matte Black 19, Satin Brass 18 \$120 WASTE & OVERFLOW 16" x 35" BOVER16-XX p. 10 Chrome 07 \$260 White 01 \$290 Brushed Nickel 09, Polished Nickel 10, Oil-rubbed Bronze 11 \$400 IF REQUIRED BY CONSTRUCTION CODE Brass waste & overflow kit** BDRCOB \$240 Brass waste kit** BDRCB \$60 16" x 35" Cable driven brass waste & overflow kit BOVERBR \$240

MONARCH

Signature

Grey

Expo 21

let

Black 23

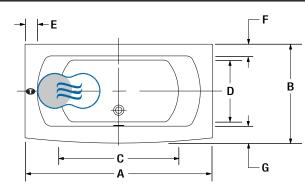
Lagos

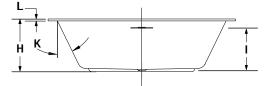
Blue 24

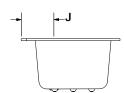


MONARCH 7238F CURVED DECK - FRONT

INSTALLATION







	the states 1
	1
Statuario Maximus quartz deck	

LETTER	DESCRIPTION	MEASURE
Α	Total length	72"
в	Total width	38"
с	Bathing well length (at height of jets)	47 1/4"
D	Bathing well width (at height of jets)	24 1/4"
E	Deck width (edges)	4 7/8"
F	Deck width (straight side)	4 5/8"
G	Deck width (curved side)	6 5/8"
н	Bath height	21"
I	Maximum water level Maximum water level with AromaFlow	16 1/8" 14 1/4"
J	Outside edge to center drain	12 5/8"
к	Slope of backrest	26°
L	Quartz deck height	3/4"

Turbine position (TMU)Indicates heated backrest (TMU)

position (TUB)

Don't forget that this model is available in White only with choice of quartz deck color. Don't forget to specify the finish of the integrated waste & overflow.

* Standard: Quartz deck with seam. Grand Luxury: one piece Quartz deck. ** When ordered with integrated waste & overflow.

*** When ordering an AromaFlow, an Integrated waste & overflow is mandatory (Included). Specify the finish of the waste.

TO ORDER

Complete the ORDER FORM in the bainultra.com/interactive-price-list or on bainultra.com/extranet or send your PO to orderdesk@bainultra.com

TECHNICAE SI			
Hot water supply required	The hot water supply should be 70% or more of the bath's total water capacity.	Approx. shipping weight	270 lb
supply required	Access to the pump must be at least 18" x 22". Standard connection is 20 A. 120 V, 60 Hz, dedicated	Turbine power	550 W
Turbine	line with a Ground-Fault Circuit Interrupter (GFCI). For any additional option, a second line is	Air heater	600 W
	needed 15 A. 120 V, 60 Hz, dedicated line with a GFCI.	WARRANTY	
Others -	 The Geysair® is located on the same side as the heated backrest. It must NOT be relocated. It must be connected to the hot water supply and be accessible (provide access). Control cannot be installed on the Quartz deck. Optional tile flange. The water level will be lower when an AromaFlow is installed. 	Controls-LED-Geysair*	5 years
		Quartz deck*	15 years
		Bath & turbine*	20 years
	be installed by certified professionals only and according to our Monarch Installation Manual as well as federal,	* Some restrictions apply www.bainultra.c	com/warranty

our products must be installed by certified professionals only and according to our monarch installation Mahual as well as rederal, provincial/state and local building codes and regulations (www.bainultra.com/dealers/dealer-documentation-and-catalog).

The specifications shown indicate the outer edge dimension and the inside bathing capacity dimension measured at air jets' height. The manufacturer accepts a 1/4" [0.64 cm] variance. There are variations on each product and specifications are subject to change as we improve upon our product as required. The dimensions needed for site preparation and structure building will differ. BainUltra* assumes no responsibility for preparatory work done prior to the product being on site.

MONARCH 7240

Monarch is a refined collection of therapeutic baths with distinctive Quartz deck surfaces, for a look that's noble and pure.

PRODUCT NO.

MODEL		тми	TUB		
Standard (S)*	BM	OURB00T-XX	BMOURB00N-XX		
Grand Luxury (GL)*	BN	ILURB00T-XX	BMLURB00N-XX		
THERMOMASSEUR (TMU) Hydro-thermo massage • Air jet system					
Jets			44		
1 heated backrest			Included		
MiaPlus [®] Control (not installed)			Included		
BU-Touch Control Application BUTOUCH			\$430		
Geysair®			Included		
AromaCloud®			N/A		
AromaFlow*** BAROMAF NEW			\$950		
Illuzio Chromatherapy BCHRO6			\$925		
2 nd heated backrest (WTS-1 zone) BSHB			\$1,125		
тив Soaker s \$4,230 GL \$8,745					

AromaCloud®	N/A
AromaFlow*** BAROMAF NEW	\$950
Illuzio Chromatherapy BCHRO6	\$925
WarmTouchShell® BWTS	\$1,125
DOT control	Included with therapy
2 nd WarmTouchShell [®] BWTS2	\$370

Nickel 10, Matte White w		Installe	d & Included
STANDARD COLOR (in	iner shell) p.13		
White 01			Included
QUARTZ DECK COLOR	t p.13	S* BDM07240-XX	GL* BDML7240-XX
Grey Jet Expo 21 Black 23	Lagos Blue 24	Included	Included

OPTIONS (UPCHARGE APPLICABLE)

QUARTZ DECK COLOR p.13	S* DMO7240-XX	GL* BDML7240-XX
Quasar Light 25	\$610	\$1,930
Piatra Bianco Woodlands Grey 26 Drift 31 30	\$730	\$2,295
Statuario Maximus 29	\$1,510	\$4,930
FINISH (inner shell) p.6		
UltraVelour Matte Finish (white only) BVEL1		\$650
QUARTZ SKIRT 7220 (72" x 20") BSM7220-XX p.3	38	
Grey Expo 21		\$1,500
Jet Black 23, Lagos Blue 24	\$1,620	
Quasar Light 25	\$2,275	
Piatra Grey 26, Bianco Drift 31, Woodlands 30	\$2,395	
Statuario Maximus 29		\$3,350
TILE FLANGE (specify front or back) p.11		
Ordered with bath (not installed) BTILEN	\$79	
Factory-installed. Front BTILEF, Back BTILEB, Special installation BTILEO	\$155	
INTEGRATED WASTE & OVERFLOW BOVERINI->	<mark>(X</mark> p.10	
Matte Black 19, Satin Brass 18		\$120
WASTE & OVERFLOW 16" x 35" BOVER16-XX p.10		
Chrome 07	\$260	
White 01	\$290	
Brushed Nickel 09, Polished Nickel 10, Oil-rubbed	\$400	
IF REQUIRED BY CONSTRUCTION CODE		
Brass waste & overflow kit** BDRCOB	\$240	
Brass waste kit** BDRCB		\$60
16" x 35" Cable driven brass waste & overflow kit E	\$240	

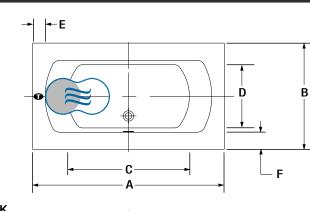
MONARCH

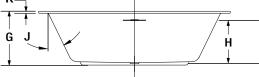


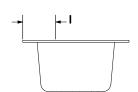


MONARCH 7240

INSTALLATION







LETTER	DESCRIPTION	MEASURE
A	Total length	72"
в	Total width	40"
с	Bathing well length (at height of jets)	47 1/4"
D	Bathing well width (at height of jets)	24 1/4"
E	Deck width (edges)	4 7/8"
F	Deck width (sides)	6 5/8"
G	Bath height	21"
н	Maximum water level Maximum water level with AromaFlow	16 1/8" 14 1/4"
I	Outside edge to center drain	12 5/8"
J	Slope of backrest	26°
к	Quartz deck height	3/4"

 ● Turbine position (TMU)
 ● Indicates WarmTouchShel position (TUB)

Don't forget that this model is available in White only with choice of quartz deck color. Don't forget to specify the finish of the integrated waste & overflow.

* Standard: Quartz deck with seam. Grand Luxury: one piece Quartz deck. ** When ordered with integrated waste & overflow.

*** When ordering an AromaFlow, an Integrated waste & overflow is mandatory (Included). Specify the finish of the waste.

TO ORDER

Complete the ORDER FORM in the bainultra.com/interactive-price-list or on bainultra.com/extranet or send your PO to orderdesk@bainultra.com

TECHN		CDEC	IEICAT	
HEGHN	NICAL	SPEC	IFICAI	IIUN.

TECHNICAL SP	CIFICATIONS		
Hot water supply required	The hot water supply should be 70% or more of the bath's total water capacity.	Approx. shipping weight	280 lb
supply required	Access to the system start to the start 1011, 2011 Characterization is 20 A 420 M CO He starting of	Turbine power	550 W
Turbine	Access to the pump must be at least 18" x 22". Standard connection is 20 A. 120 V, 60 Hz , dedicated line with a Ground-Fault Circuit Interrupter (GFCI). For any additional option, a second line is	Air heater	600 W
	needed 15 A. 120 V, 60 Hz, dedicated line with a GFCI.	WARRANTY	
	 The Geysair® is located on the same side as the heated backrest. It must NOT be relocated. It must be connected to the hot water supply and be accessible (provide access). 	Controls-LED-Geysair*	5 years
Others	 Control cannot be installed on the Quartz deck. Optional tile flange (specify front or back). 	Quartz deck*	15 years
	- The water level will be lower when an AromaFlow is installed.	Bath & turbine*	20 years
	be installed by certified professionals only and according to our Monarch Installation Manual as well as federal,	* Some restrictions apply www.bainultr	a.com/warranty

Our products must be installed by certified professionals only and according to our wonarch installation Mahual as well as rederal, provincial/state and local building codes and regulations (www.bainultra.com/dealers/dealer-documentation-and-catalog).

The specifications shown indicate the outer edge dimension and the inside bathing capacity dimension measured at air jets' height. The manufacturer accepts a 1/4" [0.64 cm] variance. There are variations on each product and specifications are subject to change as we improve upon our product as required. The dimensions needed for site preparation and structure building will differ. BainUltra* assumes no responsibility for preparatory work done prior to the product being on site.

ORIGAMI 6030 ORIGINAL SERIES

60" x 30" x 21"

The traditional Japanese art of folding paper into symbolic shapes is the inspiration behind the Origami Collection, which stands out for its clean lines and versatility.

\$925

\$1,125

Included with therapy



PRODUCT NO.

Illuzio Chromatherapy BCHRO6

WarmTouchShell® BWTS

DOT control

MODEL	тми	TUB
	BOOBRI00T-XX	BOOBRI00N-XX
THERMOMASSEUR (TM Hydro-thermo massag	\$5,725	
Jets		40
1 heated backrest		Included
MiaPlus [®] Control		Included
BU-Touch Control Applic	ation BUTOUCH	\$430
Geysair®	Included	
AromaCloud®* BAROMAC	\$490	
AromaFlow*** BAROMAF	NEW	\$950
Illuzio Chromatherapy BCHRO6		\$925
TUB Soaker		\$3,025
AromaCloud [®] * BAROMAC		\$490
AromaFlow*** BAROMAF	\$950	

•	
5	
4	
4	
U	
œ	
0	

FEATURES			
Installation type		Drop-in	& Alcove (3 walls)
No. of bathers	•	Imp. gallons	38
US gallons	46		
STANDARD COLOR p.1	3		
White 01 Biscuit 02			Included

OPTIONS (UPCHARGE APPLICABLE) FINISH p.6 UltraVelour Matte Finish (white only) BVEL1 \$650 MULTIFIT SJ-1 **SKIRT** p.243 White 01, Biscuit 02 \$600 \$715 TILE FLANGE (specify right or left) p.11 Ordered with bath (not installed) BTILEN \$79 Factory-installed. Right BTILER, Left BTILEL, \$155 Special installation BTILEO INTE-16" x 35" WASTE & OVERFLOW p.10 GRATED **BOVER16-XX** Chrome 07 \$260 \$235 White 01, Biscuit 02 \$235 \$290 Matte White with UltraVelour finish 32 N/A \$235 Brushed Nickel 09, Polished Nickel 10 \$400 \$235 Oil-rubbed Bronze 11 \$400 N/A Matte Black 19, Satin Brass 18 N/A \$355 IF REQUIRED BY CONSTRUCTION CODE Brass waste & overflow kit** BDRCOB \$240 Brass waste kit** BDRCB \$60

* The AromaCloud® is built into the deck (factory installed). ** When ordered with integrated waste & overflow. *** When ordering an AromaFlow, an Integrated waste & overflow is mandatory (Upcharge). Specify the finish of the waste.

16" x 35" Cable driven brass waste & overflow kit BOVERBR

TO ORDER

Complete the ORDER FORM in the bainultra.com/interactive-price-list or on bainultra.com/extranet or send your PO to orderdesk@bainultra.com

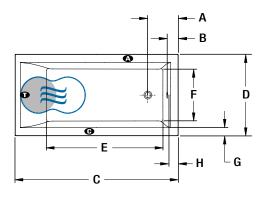
\$240

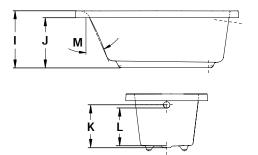




INSTALLATION

When tile flange is added, the AromaCloud® will automatically be installed on the opposite side of the flange.





	\sim			
		-		
			14	
	1	-		
		1		
	-	1		
	L			
AromaFlow				

LETTER DESCRIPTION MEASURE Α Outside edge to center drain 11" 3 5/8" в Outside edge to overflow с Total length 60" D Total width 30" Е Bathing well length 43 1/4" F Bathing well width 19 5/8" G Deck width 3 1/4" н Deck width 3 1/4" L Height from bottom of bath to top deck 21" 19" J Height from bottom of bath to bottom of deck 15 5/8" к Height from bottom of drain to center of overflow 13 7/8" Maximum water level (Waste & overflow 16" x 35") L 14 7/8" Maximum water level (Integrated waste & overflow) Maximum water level with AromaFlow 14 3/8" М Slope of backrest 24°

AromaCloud[®] position

Control position when factory-installed (Mia[®] or DOT)

Turbine position (TMU)

Indicates heated backrest (TMU)

Indicates WarmTouchShell® position (TUB)

TECHNICA	

Hot water supply required	The hot water supply should be 70% or more of the bath's total water capacity.	Cutting template	# 90000048
supply required	Access to the pump must be at least 18" x 22". Standard connection is 20 A. 120 V, 60 Hz, dedicated	Approx. shipping weight	128 lb
Turbine	line with a Ground-Fault Circuit Interrupter (GFCI). For any additional option, a second line is	Turbine power	550 W
	needed 15 A. 120 V, 60 Hz, dedicated line with a GFCI. Air vent necessary: 2" x 4" minimum.	Air heater	600 W
Others	 The Geysair[®] is located on the same side as the heated backrest. It must NOT be relocated. It must be connected to the hot water supply and be accessible (provide access). 	WARRANTY	
C	 Optional tile flange (specify right or left). The water level will vary when an AromaFlow or an Integrated waste & overflow is installed. 	Controls-LED-Geysair*	5 years
Our products must be installed by certified professionals only and according to our Owner's Manual as well as federal,		Bath & turbine*	20 years
nrovincial/state an	d local building codes and regulations (www.baipultra.com/dealers/dealer-documentation-and-catalog)		

* Some restrictions apply | www.bainultra.com/warranty

The specifications shown indicate the outer edge dimension and the inside bathing capacity dimension measured at air jets' height. The manufacturer accepts a 1/4" [0.64 cm] variance. There are variations on each product and specifications are subject to change as we improve upon our product as required. The dimensions needed for site preparation and structure building will differ. BainUltra® assumes no responsibility for preparatory work done prior to the product being on site.

ORIGAMI 6032 ORIGINAL SERIES

60" x 32" x 21"

The traditional Japanese art of folding paper into symbolic shapes is the inspiration behind the Origami Collection, which stands out for its clean lines and versatility.

PRODUCT NO.

MODEL	тми	TUB
3 1/4" deck	BOODRI00T-XX	BOODRI00N-XX
2" deck	BOODRI20T-XX	BOODRI20N-XX
Slim deck	BOODRI10T-XX	BOODRI10N-XX
THERMOMASSEUR (TM Hydro-thermo massag	\$5,820	
Jets		38
1 heated backrest		Included
MiaPlus [®] Control		Included
BU-Touch Control Application BUTOUCH		\$430
Geysair®		Included
AromaCloud [®] * BAROMAC		\$490
AromaFlow*** BAROMAF NEW		\$950
Illuzio Chromatherapy BCHRO6		\$925

TUB Soaker	\$3,090
AromaCloud [®] * BAROMAC	\$490
AromaFlow*** BAROMAF NEW	\$950
Illuzio Chromatherapy BCHRO6	\$925
WarmTouchShell [®] BWTS	\$1,125
DOT control	Included with therapy

FEATURES				
Installation type	Drop-ii	n: 1/2", 2" & 3	3 1/4" & Alcov	ve (3 walls): 2"
No. of bathers	•	Imp. gallor	าร	40
US gallons	48			
STANDARD COLOR p.	13			
White 01 Biscuit 02				Included

Slim deck 1/2"

OPTIONS (UPCHARGE APPLICABLE)		
FINISH p.6		
UltraVelour Matte Finish (white only) BVEL1		\$650
UNIVERSAL ARMRESTS BGBGU-XX p.12		
White 01		\$750
SKIRT (2" deck only) p.243	MULTIFIT BSMUL-XX	SJ-1 BSJ1-XX
White 01, Biscuit 02	\$600	\$715
TILE FLANGE (with 2" deck only) (specify right	or left) p.1	I
Ordered with bath (not installed) BTILEN		\$79
Factory-installed. Right BTILER, Left BTILEL, Special installation BTILEO		\$155
WASTE & OVERFLOW p.10	16" x 35" BOVER16-XX	INTE- GRATED BOVERIN-XX
Chrome 07	\$260	\$235
White 01, Biscuit 02	\$290	\$235
Matte White with UltraVelour finish 32	N/A	\$235
Brushed Nickel 09, Polished Nickel 10	\$400	\$235
Oil-rubbed Bronze 11	\$400	N/A
Oil-rubbed Bronze 11 Matte Black 19, Satin Brass 18	\$400 N/A	\$355
Matte Black 19, Satin Brass 18		
Matte Black 19, Satin Brass 18 IF REQUIRED BY CONSTRUCTION CODE		\$355

Don't forget to indicate the deck height (1/2", 2" or 3 1/4"). Slim deck are available for Drop-in installation only.

* The AromaCloud[®] is built into the deck (factory installed).

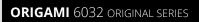
** When ordered with integrated waste & overflow.

*** When ordering an AromaFlow, an Integrated waste & overflow is mandatory (Upcharge). Specify the finish of the waste.

TO ORDER

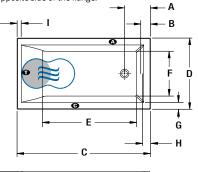
Complete the ORDER FORM in the bainultra.com/interactive-price-list or on bainultra.com/extranet or send your PO to orderdesk@bainultra.com

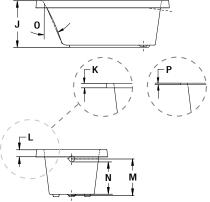




INSTALLATION

 When tile flange is added, the AromaCloud[®] will automatically be installed on the opposite side of the flange.





	4
3 1/4" deck	

LETTER	DESCRIPTION	MEASURE
А	Outside edge to center drain	11 5/8"
в	Outside edge to overflow	4 1/4"
с	Total length (with ^{1/2"} deck height) Total length (with 2" deck height) Total length (with 3 ^{1/4"} deck height)	59 3/4" 60" 60 1/4"
D	Total width (with ^{1/2} " deck height) Total width (with 2" deck height) Total width (with 3 ^{1/4} " deck height)	31 5/8" 31 7/8" 32 1/8"
E	Bathing well length	42 5/8"
F	Bathing well width	20 3/8"
G	Deck width	3 5/8"
н	Deck width at drain end	3 7/8"
I	Deck width at backrest	2"
J	Height from bottom of bath to top deck	21"
к	Height from bottom of deck to top deck	2"
L	Height from bottom of deck to top deck	3 1/4"
м	Height from bottom of drain to center of overflow	16"
N	Maximum water level (Waste & overflow 16" x 35") Maximum water level (Integrated waste & overflow) Maximum water level with AromaFlow	14 1/4" 15 1/4" 14 3/4"
0	Slope of backrest	24°
Р	Height from bottom of deck to top deck	1/2"

Control position when factory-installed (Mia® or DOT) G

Turbine position (TMU)

Indicates WarmTouchShell[®] position (TUB)

90000048

130 lb 550 W

600 W

5 years

20 years

TECHNICAL SPECIFICATIONS

Hot water supply required	The hot water supply should be 70% or more of the bath's total water capacity.	Cutting temp	Cutting template
supply required	A second share second have the second se		Approx. shipping weight
Turbine			Turbine power
needed 15 A. 120 V, 60 Hz, dedicated line with a GFCI. Air vent necessary: 2" x 4" minimum.		Air heater	
Others - The Geysair® is located on the same side as the heated backrest. It must NOT be relocated. It must be connected to the hot water supply and be accessible (provide access). Optional tile flange with 2" deck height only (specify right or left). - The water level will vary when an AromaFlow or an Integrated waste & overflow is installed.		WARRANTY	
		Controls-LED-Geysair*	
Our products must be installed by certified professionals only and according to our Owner's Manual as well as federal,			Bath & turbine*

provincial/state and local building codes and regulations (www.bainultra.com/dealers/dealer-documentation-and-catalog).

* Some restrictions apply | www.bainultra.com/warranty

The specifications shown indicate the outer edge dimension and the inside bathing capacity dimension measured at air jets' height. The manufacturer accepts a 1/4" [0.64 cm] variance. There are variations on each product and specifications are subject to change as we improve upon our product as required. The dimensions needed for site preparation and structure building will differ. BainUltra® assumes no responsibility for preparatory work done prior to the product being on site.

ORIGAMI 6632 ORIGINAL SERIES

66" x 32" x 21"

The traditional Japanese art of folding paper into symbolic shapes is the inspiration behind the Origami Collection, which stands out for its clean lines and versatility.



PRODUCT NO.

MODEL TMU		TUB
3 1/4" deck	BOOIRI00T-XX	BOOIRI00N-XX
2" deck	BOOIRI20T-XX	BOOIRI20N-XX
Slim deck	BOOIRI10T-XX	BOOIRI10N-XX
THERMOMASSEUR (T Hydro-thermo massag	\$6,180	
Jets		45
1 heated backrest	Included	
MiaPlus [®] Control	Included	
BU-Touch Control Applic	\$430	
Geysair®	Included	
AromaCloud®* BAROMAC	\$490	
AromaFlow*** BAROMAR	\$950	
Illuzio Chromatherapy BCHRO6		\$925

TUB Soaker	\$3,340
AromaCloud®* BAROMAC	\$490
AromaFlow*** BAROMAF NEW	\$950
Illuzio Chromatherapy BCHRO6	\$925
WarmTouchShell [®] BWTS	\$1,125
DOT control	Included with therapy

FEATURES			
Installation type	Drop-ii	n: 1/2", 2" & 3	1/4" & Alcove (3 walls): 2"
No. of bathers	•	Imp. gallons	5 41
US gallons	49		
STANDARD COLOR	t p.13		
White 01 Biscuit 02	2		Included

3 1/4" deck

OPTIONS (UPCHARGE APPLICABLE)		
FINISH p.6		
UltraVelour Matte Finish (white only) BVEL1		\$650
UNIVERSAL ARMRESTS BGBGU-XX p.12		
White 01		\$750
SKIRT (2" deck only) p.243	MULTIFIT BSMUL-XX	SJ-1 BSJ1-XX
White 01, Biscuit 02	\$600	\$715
TILE FLANGE (with 2" deck only) (specify right	or left) p.1	1
Ordered with bath (not installed) BTILEN		\$79
Factory-installed. Right BTILER, Left BTILEL, Special installation BTILEO		\$155
WASTE & OVERFLOW p.10	16" x 35" BOVER16-XX	INTE- GRATED BOVERIN-XX
Chrome 07	\$260	\$235
White 01, Biscuit 02	\$290	\$235
Matte White with UltraVelour finish 32	N/A	\$235
Brushed Nickel 09, Polished Nickel 10	\$400	\$235
Oil-rubbed Bronze 11	\$400	N/A
Matte Black 19, Satin Brass 18	N/A	\$355
IF REQUIRED BY CONSTRUCTION CODE		
Brass waste & overflow kit** BDRCOB	\$240	
Brass waste kit** BDRCB	\$60	
16" x 35" Cable driven brass waste & overflow kit	\$240	

Don't forget to indicate the deck height (1/2", 2" or 3 1/4"). Slim deck are available for Drop-in installation only.

* The AromaCloud[®] is built into the deck (factory installed).

** When ordered with integrated waste & overflow.

*** When ordering an AromaFlow, an Integrated waste & overflow is mandatory (Upcharge). Specify the finish of the waste.

TO ORDER

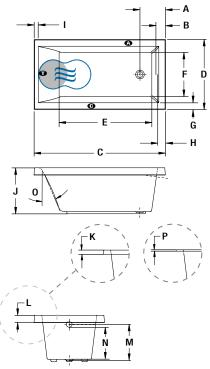
Complete the ORDER FORM in the bainultra.com/interactive-price-list or on bainultra.com/extranet or send your PO to orderdesk@bainultra.com



ORIGAMI 6632 ORIGINAL SERIES

INSTALLATION

 When tile flange is added, the AromaCloud[®] will automatically be installed on the opposite side of the flange.





Slim deck 1/2"

LETTER	DESCRIPTION	MEASURE
A	Outside edge to center drain	11 1/4'
в	Outside edge to overflow	4 1/8'
с	Total length (with ^{1/2} " deck height) Total length (with 2" deck height) Total length (with 3 ^{1/4} " deck height)	65 5/8' 65 7/8' 66'
D	Total width (with ^{1/2} " deck height) Total width (with 2" deck height) Total width (with 3 ^{1/4} " deck height)	31 5/8' 31 7/8' 32'
E	Bathing well length	49 1/2'
F	Bathing well width	20 7/8
G	Deck width	3 5/8
н	Deck width	3 5/8
I	Deck width at backrest	1 3/8'
J	Height from bottom of bath to top deck	21
к	Height from bottom of deck to top deck	2
L	Height from bottom of deck to top deck	3 1/4
м	Height from bottom of drain to center of overflow	15 5/8
N	Maximum water level (Waste & overflow 16" x 35") Maximum water level (Integrated waste & overflow) Maximum water level with AromaFlow	13 7/8 15 14 1/2
0	Slope of backrest	24
Р	Height from bottom of deck to top deck	1/2'

- Control position when factory-installed (Mia[®] or DOT)
- Indicates heated backrest (TMU)
- Indicates WarmTouchShell® position (TUB)

TECHNICAL SPECIFICATIONS

Hot water supply required	The hot water supply should be 70% or more of the bath's total water capacity.	Cutting template	
supply required	•	Approx. shipping weight	
Turbine	Access to the pump must be at least 18" x 22". Standard connection is 20 A. 120 V, 60 Hz, dedicated line with a Ground-Fault Circuit Interrupter (GFCI). For any additional option, a second line is	Turbine power	
needed 15 A. 120 V, 60 Hz, dedicated line with a GFCI. Air vent necessary: 2" x 4" minimum.	Air heater		
 The Geysair* is located on the same side as the heated backrest. It must NOT be relocated. It must be connected to the hot water supply and be accessible (provide access). 	WARRANTY		
C there	 Optional tile flange with 2" deck height only (specify right or left). The water level will vary when an AromaFlow or an Integrated waste & overflow is installed. 	Controls-LED-Geysair*	
Our products must be installed by certified professionals only and according to our Owner's Manual as well as federal, provincial/state and local building codes and regulations (www.bainultra.com/dealers/dealer-documentation-and-catalog).		Bath & turbine*	
		* Some restrictions apply www.bainu	

* Some restrictions apply | www.bainultra.com/warranty

The specifications shown indicate the outer edge dimension and the inside bathing capacity dimension measured at air jets' height. The manufacturer accepts a 1/4" [0.64 cm] variance. There are variations on each product and specifications are subject to change as we improve upon our product as required. The dimensions needed for site preparation and structure building will differ. BainUltra® assumes no responsibility for preparatory work done prior to the product being on site.

90000047 132 lb 550 W 600 W

> 5 years 20 years

ORIGAMI 6636 ORIGINAL SERIES

66" x 36" x 22"

The traditional Japanese art of folding paper into symbolic shapes is the inspiration behind the Origami Collection, which stands out for its clean lines and versatility.

PRODUCT NO.

MODEL TMU		TUB		
4" deck	BOOLRI00T-XX	BOOLRI00N-XX		
2" deck	BOOLRI20T-XX	BOOLRI20N-XX		
Slim deck	BOOLRI10T-XX	BOOLRI10N-XX		
THERMOMASSEUR (TM Hydro-thermo massag	\$6,425			
Jets	40			
1 heated backrest	Included			
MiaPlus [®] Control	Included			
BU-Touch Control Applic	\$430			
Geysair®	Included			
AromaCloud®* BAROMAC	\$490			
AromaFlow*** BAROMAF	\$950			
Illuzio Chromatherapy BC	\$925			

TUB Soaker	\$3,370
AromaCloud®* BAROMAC	\$490
AromaFlow*** BAROMAF NEW	\$950
Illuzio Chromatherapy BCHRO6	\$925
WarmTouchShell [®] BWTS	\$1,125
DOT control	Included with therapy

FEATURES Drop-in: 1/2", 2" & 4" & Alcove (3 walls): 2" Installation type No. of bathers Ŷ Imp. gallons 52 US gallons 62 **STANDARD COLOR** p.13 Included White 01

Slim deck 1/2"

OPTIONS (UPCHARGE APPLICABLE)		
FINISH p.6		
UltraVelour Matte Finish (white only) BVEL1		\$650
UNIVERSAL ARMRESTS BGBGU-XX p.12		
White 01		\$750
SKIRT (2" deck only) p.243	MULTIFIT BSMUL-XX	SJ-1 BSJ1-XX
White 01, Biscuit 02	\$600	\$715
TILE FLANGE (with 2" deck only) (specify right	or left) p.1	1
Ordered with bath (not installed) BTILEN		\$79
Factory-installed. Right BTILER, Left BTILEL, Special installation BTILEO		\$155
WASTE & OVERFLOW p.10	16" x 35" BOVER16-XX	INTE- GRATED BOVERIN-XX
Chrome 07	\$260	\$235
White 01, Biscuit 02	\$290	\$235
Matte White with UltraVelour finish 32	N/A	\$235
Brushed Nickel 09, Polished Nickel 10	\$400	\$235
Oil-rubbed Bronze 11	\$400	N/A
Matte Black 19, Satin Brass 18 N/A		\$355
IF REQUIRED BY CONSTRUCTION CODE		
	Brass waste & overflow kit** BDRCOB	
Brass waste & overflow kit** BDRCOB		
Brass waste & overflow kit** BDRCOB Brass waste kit** BDRCB		\$60

Don't forget to indicate the deck height (1/2", 2" or 4").

Slim deck are available for Drop-in installation only. * The AromaCloud® is built into the deck (factory installed).

** When ordered with integrated waste & overflow.

*** When ordering an AromaFlow, an Integrated waste & overflow is mandatory (Upcharge). Specify the finish of the waste.

TO ORDER

Complete the ORDER FORM in the bainultra.com/interactive-price-list or on bainultra.com/extranet or send your PO to orderdesk@bainultra.com

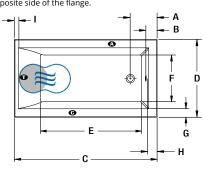
Biscuit 02

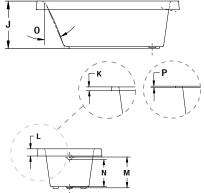


ORIGAMI 6636 ORIGINAL SERIES

INSTALLATION

 When tile flange is added, the AromaCloud[®] will automatically be installed on the opposite side of the flange.





A B	Outside edge to center drain	
в		12 3/8"
	Outside edge to overflow	4 5/8"
c	Total length (with 1/2" deck height) Total length (with 2" deck height) Total length (with 4" deck height)	65 5/8" 65 7/8" 66 1/4"
D	Total width (with ^{1/2} " deck height) Total width (with 2" deck height) Total width (with 4" deck height)	35 1/2" 35 3/4" 36 1/8"
E	Bathing well length	47 1/4"
F	Bathing well width	22 1/4"
G	Deck width	4 1/2'
н	Deck width at drain end	4 1/2'
I	Deck width at backrest	1 5/8"
J	Height from bottom of bath to top deck	21 7/8'
к	Height from bottom of deck to top deck	2'
L	Height from bottom of deck to top deck	4'
м	Height from bottom of drain to center of overflow	17 1/4'
N	Maximum water level (Waste & overflow 16" x 35") Maximum water level (Integrated waste & overflow) Maximum water level with AromaFlow	15 1/2' 17' 16 1/2'
0	Slope of backrest	249
Р	Height from bottom of deck to top deck	1/2'

factory-installed (Mia® or DOT)

4" deck

Indicates WarmTouchShell® position (TUB)

TECHNICAL SPECIFICATIONS

Hot water supply required	The hot water supply should be 70% or more of the bath's total water capacity.		Cutting template	# 90000047
	Access to the pump must be at least 18" x 22". Standard connection is 20 A. 120 V, 60 Hz, dedicated		Approx. shipping weight	135 lb
Turbine	line with a Ground-Fault Circuit Interrupter (GFCI). For any additional option, a second line is		Turbine power	550 W
	needed 15 A. 120 V, 60 Hz, dedicated line with a GFCI. Air vent necessary: 2" x 4" minimum.		Air heater	600 W
Others	 The Geysair[®] is located on the same side as the heated backrest. It must NOT be relocated. It must be connected to the hot water supply and be accessible (provide access). 		WARRANTY	
	 Optional tile flange with 2" deck height only (specify right or left). The water level will vary when an AromaFlow or an Integrated waste & overflow is installed. 		Controls-LED-Geysair*	5 years
Our products must be installed by certified professionals only and according to our Owner's Manual as well as federal, provincial/state and local building codes and regulations (www.bainultra.com/dealers/dealer-documentation-and-catalog).			Bath & turbine*	20 years
		*	Some restrictions apply www.bainulti	a.com/warranty

The specifications shown indicate the outer edge dimension and the inside bathing capacity dimension measured at air jets' height. The manufacturer accepts a 1/4" [0.64 cm] variance. There are variations on each product and specifications are subject to change as we improve upon our product as required. The dimensions needed for site preparation and structure building will differ. BainUltra* assumes no responsibility for preparatory work done prior to the product being on site.

ORIGAMI 7236 ORIGINAL SERIES

72" x 36" x 22"

The traditional Japanese art of folding paper into symbolic shapes is the inspiration behind the Origami Collection, which stands out for its clean lines and versatility.



PRODUCT NO.

MODEL	тми	тив
4" deck	BOOSRI00T-XX	BOOSRI00N-XX
2" deck	BOOSRI20T-XX	BOOSRI20N-XX
Slim deck	BOOSRI10T-XX	BOOSRI10N-XX
THERMOMASSEUR (TM Hydro-thermo massag		\$6,700
Jets		42
1 heated backrest		Included
MiaPlus® Control		Included
BU-Touch Control Application BUTOUCH		\$430
Geysair®		Included
AromaCloud [®] * BAROMAC		\$490
AromaFlow*** BAROMAF NEW		\$950
Illuzio Chromatherapy BCHRO6		\$925
2 nd heated backrest (WTS-1 zone) BSHB		\$1,125

TUB Soaker	\$3,635
AromaCloud®* BAROMAC	\$490
AromaFlow*** BAROMAF NEW	\$950
Illuzio Chromatherapy BCHRO6	\$925
WarmTouchShell [®] BWTS	\$1,125
DOT control	Included with therapy
2 nd WarmTouchShell [®] BWTS2	\$370

FEATURES			
Installation type	Drop-in: 1/2", 2" & 4" & Alcove (3 walls): 2"		
No. of bathers	* *	Imp. gallons	54
US gallons	64		
STANDARD COLOR p.	13		
White 01 Biscuit 02			Included


OPTIONS (UPCHARGE APPLICABLE) FINISH p.6 UltraVelour Matte Finish (white only) BVEL1 \$650 UNIVERSAL ARMRESTS BGBGU-XX p.12 White 01 \$750 MULTIFIT SJ-1 SKIRT (2" deck only) p.243 BSJ1-XX White 01, Biscuit 02 \$600 \$715 TILE FLANGE (with 2" deck only) (specify front or back) p.11 Ordered with bath (not installed) BTILEN \$79 Factory-installed. Front BTILEF, Back BTILEB, \$155 Special installation BTILEO INTE-16" x 35" WASTE & OVERFLOW p.10 GRATED **BOVER16-XX** Chrome 07 \$260 \$235 \$290 \$235 White 01, Biscuit 02 Matte White with UltraVelour finish 32 N/A \$235 Brushed Nickel 09, Polished Nickel 10 \$400 \$235 Oil-rubbed Bronze 11 \$400 N/A Matte Black 19, Satin Brass 18 N/A \$355 IF REQUIRED BY CONSTRUCTION CODE Brass waste & overflow kit** BDRCOB \$240 Brass waste kit** BDRCB \$60 16" x 35" Cable driven brass waste & overflow kit BOVERBR \$240

🖕 Don't forget to indicate the deck height (1/2", 2" or 4").

- Slim deck are available for Drop-in installation only. * The AromaCloud[®] is built into the deck (factory installed).
 - ** When ordered with integrated waste & overflow.
 - *** When ordering an AromaFlow, an Integrated waste & overflow is mandatory (Upcharge). Specify the finish of the waste.

TO ORDER

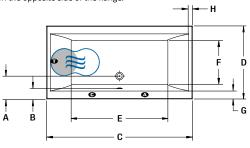
Complete the ORDER FORM in the bainultra.com/interactive-price-list or on bainultra.com/extranet or send your PO to orderdesk@bainultra.com

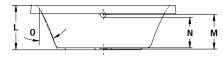


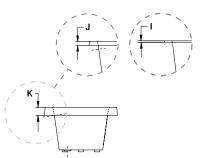
ORIGAMI 7236 ORIGINAL SERIES

INSTALLATION

When tile flange is added, the AromaCloud[®] will automatically be installed on the opposite side of the flange.







LETTER	DESCRIPTION	MEASURE
A	Outside edge to center drain	11 1/4"
в	Outside edge to overflow	4 5/8"
с	Total length (with slim deck height) Total length (with 2" deck height) Total length (with 4" deck height)	71 1/4" 71 5/8" 72"
D	Total width (with slim deck height) Total width (with 2" deck height) Total width (with 4" deck height)	35 1/4" 35 5/8" 36"
E	Bathing well length	48 1/8"
F	Bathing well width	22"
G	Deck width	4 3/8"
н	Deck width at backrest ends	1 3/4"
I	Height from bottom of deck to top deck	1/2"
J	Height from bottom of deck to top deck	2"
к	Height from bottom of deck to top deck	4"
L	Height from bottom of bath to top deck	22"
м	Height from bottom of drain to center of overflow	17 3/4'
N	Maximum water level (Waste & overflow 16" x 35") Maximum water level (Integrated waste & overflow) Maximum water level with AromaFlow	16" 17" 16 1/2"
0	Slope of backrests	24°

AromaCloud[®] position

Control position when factory-installed (Mia[®] or DOT)

Cutting template

- Turbine position (TMU)
- Indicates heated backrest (TMU)
- (
 implicates WarmTouchShell® position (TUB)

TECHNICAL SPECIFICATIONS Hot water supply should be 70% or more of the bath's total water capacity. supply required

Turbine	Access to the pump must be at least 18" x 22". Standard connection is 20 A. 120 V, 60 Hz , dedicated line with a Ground-Fault Circuit Interrupter (GFCI). For any additional option, a second line is needed 15 A. 120 V, 60 Hz , dedicated line with a GFCI. Air vent necessary: 2" x 4" minimum.
Others	 The Geysair[®] is located on the same side as the heated backrest. It must NOT be relocated. It must be connected to the hot water supply and be accessible (provide access). Optional tile flange with 2" deck height only (specify front or back). The water level will vary when an AromaFlow or an Integrated waste & overflow is installed.

Our products must be installed by certified professionals only and according to our Owner's Manual as well as federal, provincial/state and local building codes and regulations (www.bainultra.com/dealers/dealer-documentation-and-catalog).

Approx. shipping weight	137 lb
Turbine power	550 W
Air heater	600 W
WARRANTY	
Controls-LED-Geysair*	5 years
Bath & turbine*	20 years

90000047

* Some restrictions apply | www.bainultra.com/warranty

The specifications shown indicate the outer edge dimension and the inside bathing capacity dimension measured at air jets' height. The manufacturer accepts a 1/4" [0.64 cm] variance. There are variations on each product and specifications are subject to change as we improve upon our product as required. The dimensions needed for site preparation and structure building will differ. BainUltra® assumes no responsibility for preparatory work done prior to the product being on site.

4" deck

ORIGAMI 7242 ORIGINAL SERIES

72" x 42" x 22"

The traditional Japanese art of folding paper into symbolic shapes is the inspiration behind the Origami Collection, which stands out for its clean lines and versatility.



PRODUCT NO.

MODEL	тми	TUB
5" deck	BOOVRI00T-XX	BOOVRI00N-XX
2" deck	BOOVRI20T-XX	BOOVRI20N-XX
Slim deck	BOOVRI10T-XX	BOOVRI10N-XX
THERMOMASSEUR (TM Hydro-thermo massag		\$7,105
Jets		44
1 heated backrest		Included
MiaPlus® Control		Included
BU-Touch Control Application BUTOUCH		\$430
Geysair®		Included
AromaCloud [®] * BAROMAC		\$490
AromaFlow*** BAROMAF NEW		\$950
Illuzio Chromatherapy BCHRO6		\$925
2 nd heated backrest (WTS-1 zone) BSHB		\$1,125

TUB Soaker	\$3,890
AromaCloud®* BAROMAC	\$490
AromaFlow*** BAROMAF NEW	\$950
Illuzio Chromatherapy BCHRO6	\$925
WarmTouchShell® BWTS	\$1,125
DOT control	Included with therapy
2 nd WarmTouchShell® BWTS2	\$370

FEATURES			
Installation type	Dro	p-in: 1/2", 2" & 5" & A	Icove (3 walls): 2"
No. of bathers	* *	Imp. gallons	60
US gallons	72		
STANDARD COLOR p.	13		
White 01 Biscuit 02			Included

OPTIONS (UPCHARGE APPLICABLE)		
FINISH p.6		
UltraVelour Matte Finish (white only) BVEL1		\$650
UNIVERSAL ARMRESTS BGBGU-XX p.12		
White 01		\$750
SKIRT (2" deck only) p.243	MULTIFIT BSMUL-XX	SJ-1 BSJ1-XX
White 01, Biscuit 02	\$600	\$715
TILE FLANGE (with 2" deck only) (specify from	t or back) p.	11
Ordered with bath (not installed) BTILEN		\$79
Factory-installed. Front BTILEF, Back BTILEB, Special installation BTILEO		\$155
	16" x 35"	INTE-
WASTE & OVERFLOW p.10	BOVER16-XX	GRATED BOVERIN-XX
Chrome 07		
·	BOVER16-XX	BOVERIN-XX
Chrome 07	BOVER16-XX \$260	BOVERIN-XX \$235
Chrome 07 White 01, Biscuit 02	BOVER16-XX \$260 \$290	BOVERIN-XX \$235 \$235
Chrome 07 White 01, Biscuit 02 Matte White with UltraVelour finish 32	BOVER16-XX \$260 \$290 N/A	BOVERIN-XX \$235 \$235 \$235 \$235
Chrome 07 White 01, Biscuit 02 Matte White with UltraVelour finish 32 Brushed Nickel 09, Polished Nickel 10	BOVER16-XX \$260 \$290 N/A \$400	BOVERIN-XX \$235 \$235 \$235 \$235
Chrome 07 White 01, Biscuit 02 Matte White with UltraVelour finish 32 Brushed Nickel 09, Polished Nickel 10 Oil-rubbed Bronze 11	80VER16-XX \$260 \$290 N/A \$400 \$400	BOVERIN-XX \$235 \$235 \$235 \$235 \$235 N/A
Chrome 07 White 01, Biscuit 02 Matte White with UltraVelour finish 32 Brushed Nickel 09, Polished Nickel 10 Oil-rubbed Bronze 11 Matte Black 19, Satin Brass 18	80VER16-XX \$260 \$290 N/A \$400 \$400	BOVERIN-XX \$235 \$235 \$235 \$235 \$235 N/A
Chrome 07 White 01, Biscuit 02 Matte White with UltraVelour finish 32 Brushed Nickel 09, Polished Nickel 10 Oil-rubbed Bronze 11 Matte Black 19, Satin Brass 18 IF REQUIRED BY CONSTRUCTION CODE	80VER16-XX \$260 \$290 N/A \$400 \$400	BOVERIN-XX \$235 \$235 \$235 \$235 \$235 N/A \$355

Don't forget to indicate the deck height (1/2", 2" or 5"). Slim deck are available for Drop-in installation only.

* The AromaCloud® is built into the deck (factory installed).

** When ordered with integrated waste & overflow.

*** When ordering an AromaFlow, an Integrated waste & overflow is mandatory (Upcharge). Specify the finish of the waste.

TO ORDER

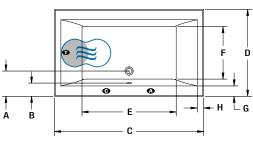
Complete the ORDER FORM in the bainultra.com/interactive-price-list or on bainultra.com/extranet or send your PO to orderdesk@bainultra.com

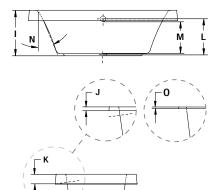


ORIGAMI 7242 ORIGINAL SERIES

INSTALLATION

(A) When tile flange is added, the AromaCloud® will automatically be installed on the opposite side of the flange.





LETTER	DESCRIPTION	MEASURE
А	Outside edge to center drain	12 1/4"
в	Outside edge to overflow	5 3/8"
c	Total length (with 1/2" deck height) Total length (with 2" deck height) Total length (with 5" deck height)	71 1/4" 71 5/8" 72 1/8"
D	Total width (with ^{1/2} " deck height) Total width (with 2" deck height) Total width (with 5" deck height)	41 1/4" 41 5/8" 42 1/8"
E	Bathing well length	45"
F	Bathing well width	26 1/4"
G	Deck width	5 3/8"
н	Deck width at backrest ends	3"
I	Height from bottom of bath to top deck	22"
J	Height from bottom of deck to top deck	2"
к	Height from bottom of deck to top deck	5"
L	Height from bottom of drain to center of overflow	17 1/8'
м	Maximum water level (Waste & overflow 16" x 35") Maximum water level (Integrated waste & overflow) Maximum water level with AromaFlow	16" 16 3/4" 16 1/4"
N	Slope of backrests	249
0	Height from bottom of deck to top deck	1/2"

Turbine position (TMU)

5" deck

- Indicates heated backrest (TMU)
- Indicates WarmTouchShell® position (TUB)

TECHNICAL SPECIFICATIONS

Hot water supply required	The hot water supply should be 70% or more of the bath's total water capacity.		Cutting template	# 90000052
	Access to the pump must be at least 18" x 22". Standard connection is 20 A. 120 V, 60 Hz, dedicated		Approx. shipping weight	140 lb
Turbine	line with a Ground-Fault Circuit Interrupter (GFCI). For any additional option, a second line is		Turbine power	550 W
	needed 15 A. 120 V, 60 Hz, dedicated line with a GFCI. Air vent necessary: 2" x 4" minimum.		Air heater	600 W
Others	 The Geysair® is located on the same side as the heated backrest. It must NOT be relocated. It must be connected to the hot water supply and be accessible (provide access). 		WARRANTY	
• the s	 Optional tile flange with 2" deck height only (specify front or back). The water level will vary when an AromaFlow or an Integrated waste & overflow is installed. 		Controls-LED-Geysair*	5 years
	be installed by certified professionals only and according to our Owner's Manual as well as federal,		Bath & turbine*	20 years
provincial/state and	d local building codes and regulations (www.bainultra.com/dealers/dealer-documentation-and-catalog).	*	Some restrictions apply www.bainultra	.com/warranty

The specifications shown indicate the outer edge dimension and the inside bathing capacity dimension measured at air jets' height. The manufacturer accepts a 1/4" [0.64 cm] variance. There are variations on each product and specifications are subject to change as we improve upon our product as required. The dimensions needed for site preparation and structure building will differ. BainUltra* assumes no responsibility for preparatory work done prior to the product being on site.

THALASSA SENSATION

Thalassa means "the sea," where all states of being co-mingle.

PRODUCT NO.

MODEL	тми	TUB
	BTHACD00T-XX	BTHACD00N-XX
THERMOMASSEUR (TM Hydro-thermo massage		\$5,100
Jets		40
1 heated backrest & head	drest	Included
Mia [®] Control		Included
BU-Touch Control Applica	ation BUTOUCH	\$430
Geysair®		Included
AromaCloud®* BAROMAC		\$490
AromaFlow*** BAROMAF	NEW	\$950
Illuzio Chromatherapy BCHRO6		\$925
2 nd heated backrest (WTS-	1 zone) BSHB	\$1,125
TUR	_	

TUB Soaker	\$2,380
AromaCloud®* BAROMAC	\$490
AromaFlow*** BAROMAF NEW	\$950
Illuzio Chromatherapy BCHRO6	\$925
WarmTouchShell [®] BWTS	\$1,125
DOT control	Included with therapy
2 nd WarmTouchShell [®] BWTS2	\$370

FEATURES Drop-in & Corner Installation type Drop-in & Corner No. of bathers ♥♥ US gallons 55 Grab bars (color match) 1 STANDARD COLOR p. 13 Included

OPTIONS (UPCHARGE APPLICABLE) CONTROL (TMU only) p.9 MiaPlus[®]** BMIAP1-XX \$285 SKIRT SJ-3 SE BSJ3-XX p.243 White 01, Biscuit 02 \$1,310 CLEAR ACRYLIC GRAB BARS BGBG10-XX p.12 With Chrome 07 or Brushed Nickel 09 inserts \$60 TILE FLANGE p.11 Ordered with bath (not installed) BTILEN \$79 \$155 Factory-installed, Front BTILEF, Special installation BTILEO INTE-16" x 35" WASTE & OVERFLOW p.10 **GRATED**** BOVER16-XX Chrome 07 \$260 \$235 White 01, Biscuit 02 \$290 \$235 Brushed Nickel 09, Polished Nickel 10 \$400 \$235 Oil-rubbed Bronze 11 \$400 N/A Matte Black 19, Satin Brass 18 N/A \$355 IF REQUIRED BY CONSTRUCTION CODE 16" x 35" Cable driven brass waste & overflow kit BOVERBR \$240

* The AromaCloud[®] is built into the deck (factory installed).
** The MiaPlus[®] Control is Included when purchasing Chromatherapy and/or a 2nd heated backrest on a TMU.

*** Only when ordering an AromaFlow, an Integrated waste & overflow is mandatory (Upcharge). Specify the finish of the waste.

TO ORDER

Complete the ORDER FORM in the bainultra.com/interactive-price-list or on bainultra.com/extranet or send your PO to orderdesk@bainultra.com

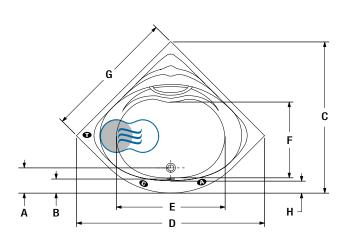
White 01

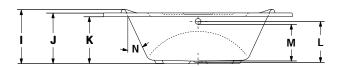
Biscuit 02



SENSATION

INSTALLATION





LETTER	DESCRIPTION	MEASURE
A	Outside edge to center drain	10 1/2"
В	Outside edge to overflow	5 1/2"
с	Total length	58 7/8"
D	Total width	75 7/8"
E	Bathing well length	44"
F	Bathing well width	28 7/8"
G	Sidewall length	53 7/8"
н	Deck width (widest point)	5 1/4"
I	Total height to raised headrest	22 1/4"
J	Height from bottom of bath to top deck	20 1/4"
к	Height from bottom of bath to bottom of deck	18 3/4"
L	Height from bottom of drain to center of overflow	15 3/4"
м	Maximum water level (Waste & overflow 16" x 35") Maximum water level with AromaFlow	14' 13 3/4'
N	Slope of backrests	21°

Control position when factory-installed (Mia[®] or DOT)

Turbine position (TMU) Indicates heated backrest (TMU)

Acrylic grab bar

Indicates WarmTouchShell[®] position (TUB)

TECHNICAL SP	ECIFICATIONS		
Hot water supply required	The hot water supply should be 70% or more of the bath's total water capacity.	Cutting template	# 90000014
supply required	Access to the summary watch as the still set of the set of the set of the still set of the still set of	Approx. shipping weight	135 lb
Turbine	Access to the pump must be at least 18" x 22". Standard connection is 20 A. 120 V, 60 Hz , dedicated line with a Ground-Fault Circuit Interrupter (GFCI). For any additional option , a second line is readed 1 and 1	Turbine power	550 W
	needed 15 A. 120 V, 60 Hz, dedicated line with a GFCI. Air vent necessary: 2" x 4" minimum.	Air heater	600 W
The Geysair [®] is located on the same side as the heated backrest. It must NOT be relocated. It must be connected to the hot water supply and be accessible (provide access).		WARRANTY	
	 Optional tile flange. The water level will be lower when an AromaFlow is installed. 	Controls-LED-Geysair*	5 years
Our products must be installed by certified professionals only and according to our Owner's Manual as well as federal,		Bath & turbine*	20 years
provincial/state an	d local building codes and regulations (www.bainultra.com/dealers/dealer-documentation-and-catalog).	* Some restrictions apply www.bainultra	a.com/warranty


The specifications shown indicate the outer edge dimension and the inside bathing capacity dimension measured at air jets' height. The manufacturer accepts a 1/4" [0.64 cm] variance. There are variations on each product and specifications are subject to change as we improve upon our product as required. The dimensions needed for site preparation and structure building will differ. BainUltra® assumes no responsibility for preparatory work done prior to the product being on site.

THALASSA

VIBE 6030

60" x 30" x 19"

Vibe is a collection of therapeutic bathtubs with minimalist and contemporary flair. The collection is perfect for urban city dwellers who want to bring value and refinement to smaller bathrooms.



PRODUCT NO.

MODEL	тми	TUB
Drop-in Standard 1 ^{1/2} " deck	BVIBRD00T-XX	BVIBRD00N-XX
Alcove – Left Standard 1 ^{1/2} " deck	BVIBRB0LT-XX	BVIBRB0LN-XX
Alcove – Right Standard 1 ^{1/2} " deck	BVIBRBORT-XX	BVIBRBORN-XX
Slim deck	BVIBRD10T-XX	BVIBRD10N-XX
Slim deck – Left	BVIBRB1LT-XX	BVIBRB1LN-XX
Slim deck – Right	BVIBRB1RT-XX	BVIBRB1RN-XX
THERMOMASSEUR (TMU) Hydro-thermo massage • Air jet system		\$4,895
Jets		40
1 heated backrest		Included
1 heated backrest		Included

l neated backrest	Included
MiaPlus [®] Control	Included
BU-Touch Control Application BUTOUCH	\$430
Geysair®	Included
AromaFlow* BAROMAF NEW	\$950
Illuzio Chromatherapy BCHRO6	\$925

TUB Soaker	\$2,435
AromaFlow* BAROMAF NEW	\$950
Illuzio Chromatherapy BCHRO6	\$925
WarmTouchShell® BWTS	\$1,125
DOT control	Included with therapy

FEATURES Installation type Drop-in & Alcove (3 walls) Ŷ Imp. gallons No. of bathers 36 US gallons 44 Integrated tile flange Included **INTEGRATED WASTE & OVERFLOW BOVERINI-XX** p. 10 White 01, Biscuit 02, Chrome 07, Brushed Nickel 09, Polished Nickel 10, Matte White with UltraVelour Installed & Included finish 32 STANDARD COLOR p.13 Included

Alcove – Standard 1 ^{1/2}" deck

OPTIONS (UPCHARGE APPLICABLE)		
FINISH p.6		
UltraVelour Matte Finish (white only) BVE1	\$650	
UNIVERSAL ARMRESTS BGBGU-XX p.12		
White 01	\$750	
SKIRT MULTIFIT (standard 11/2" deck only) BSMUL-XX p. 243		
White 01, Biscuit 02	\$600	
INTEGRATED WASTE & OVERFLOW BOVERINI-XX p.10		
Matte Black 19, Satin Brass 18	\$120	
IF REQUIRED BY CONSTRUCTION CODE		
Brass waste & overflow kit BDRCOB	\$240	
Brass waste kit BDRCB	\$60	

Don't forget that an integrated tile flange is available at no extra cost.
 You must specify drain position (right or left).
 With the control on the deck, a complete shower door cannot be installed.
 Don't forget to specify the finish of the integrated waste & overflow.
 Don't forget to specify the deck height (1/2" or 1 1/2").
 * When ordering an AromaFlow, an Integrated waste & overflow is mandatory (Included). Specify the finish of the waste.

TO ORDER

Complete the ORDER FORM in the bainultra.com/interactive-price-list or on bainultra.com/extranet or send your PO to orderdesk@bainultra.com

White 01

Biscuit 02

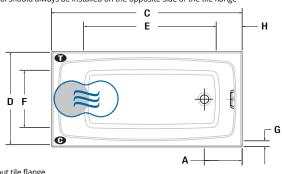




VIBE 6030

INSTALLATION

Control should always be installed on the opposite side of the tile flange



Without tile flange



With tile flange

Hot water

Turbine

Others

supply required

TECHNICAL SPECIFICATIONS



LETTER	DESCRIPTION	MEASURE
А	Outside edge to center drain	10 7/8"
в	Outside edge to center of overflow	2 1/2"
c	Total length	60"
D	Total width	30"
E	Bathing well length	44"
F	Bathing well width	19 1/8"
G	Deck width	1 7/8"
н	Deck width at drain end	2"
I	Height from bottom of bath to top deck	18 1/2"
J	Maximum water level Maximum water level with AromaFlow	14 5/16" 12 1/2"
к	Slope of backrest	27°
L	Height from bottom of deck to top std deck	1 1/2"
м	Height from bottom of deck to top slim deck	1/2"
N	Tile flange height	1"
o	Height of bath from bottom of bath to top of tile flange	19 1/2"

Control position when factory-installed (Mia[®] or DOT)

Turbine position (TMU)

Indicates heated backrest (TMU)

Indicates WarmTouchShell[®] position (TUB)

ECIFICATIONS				
	The hot water supply should be 70% or more of the bath's total water capacity.		Cutting template	
	Access to the pump must be at least 18" x 22". Standard connection is 20 A. 120 V, 60 Hz, dedicated		Approx. shipping weight	
	e with a Ground-Fault Circuit Interrupter (GFCI). For any additional option, a second line is		Turbine power	
	needed 15 A. 120 V, 60 Hz, dedicated line with a GFCI. Air vent necessary: 2" x 4" minimum.		Air heater	
	 The Geysair[®] is located on the same side as the heated backrest. It must NOT be relocated. It must be connected to the hot water supply and be accessible (provide access). Turbine must be remotely installed in certain conditions. Integrated tile flange is included (specify right or left). 		WARRANTY	
			Controls-LED-Geysair*	
	The water level will be lower when an AromaFlow is installed.		Bath & turbine*	

Our products must be installed by certified professionals only and according to our Owner's Manual as well as federal, provincial/state and local building codes and regulations (www.bainultra.com/dealers/dealer-documentation-and-catalog).

The specifications shown indicate the outer edge dimension and the inside bathing capacity dimension measured at air jets' height. The manufacturer accepts a 1/4" [0.64 cm] variance. There are variations on each product and specifications are subject to change as we improve upon our product as required. The dimensions needed for site preparation and structure building will differ. BainUltra* assumes no responsibility for preparatory work done prior to the product being on site.

90000078

200 lb

550 W 600 W

5 years

20 years

* Some restrictions apply | www.bainultra.com/warranty

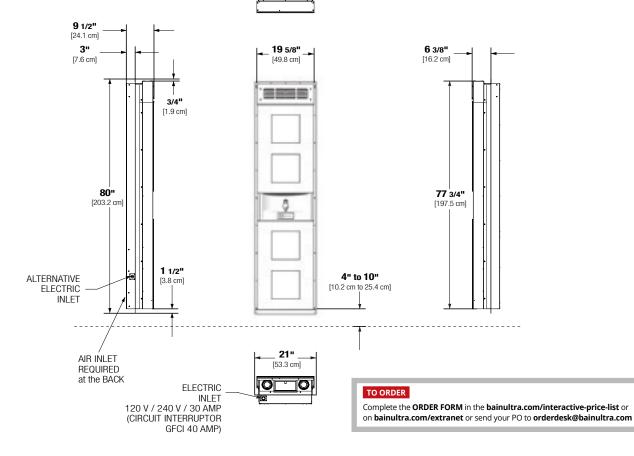
VEDANA® 21" x 80" x 9 1/2"

MODEL	BVEDANA-XX	
VEDANA®	\$11,200	
THERAPIES		
Aromatherapy	Included	
ThermoTherapy®	Included	
Light Therapy®	Included	
Chromatherapy	Included	
Sound Therapy®	Included	









18" [45.7 cm]

OUR 5 THERAPIES

VEDANA COMBINES 5 THERAPIES FOR A COMPLETE RESTORATIVE RELAXATION SESSION. WHILE THE THERAPIES WORK TOGETHER, EACH ONE CAN ALSO BE ENJOYED INDIVIDUALLY.

REAL DAILY BENEFITS

Vedana[®] combines the best spa technologies and therapeutic techniques. That means luxury care equal to the world's best wellness establishments, at only a fraction of the cost.

With Vedana, that special care you deserve is yours to be savored every day.



III Seener

THERMOTHERAPY[®]

The system can reach and maintain 175°F (80°C), the temperature recommended for authentic dry-heat Thermotherapy.

LIGHT THERAPY®

With its precision Litebook[®] technology, Vedana[®] is the cutting edge in terms of light intensity, wavelength, and range.

AROMATHERAPY

The aromatherapy system operates with an essential-oil nebulizing diffuser, the most authentic and effective method available.

SOUND THERAPY®


The Vedana[®] sound system totally surrounds you, covering up any other audible frequencies, and offers an exquisite sound experience.

BLUETOOTH TECHNOLOGY

To accompany your experiences and sessions, you can download Vedana's music sound track directly from our website: bainultra.com/Vedana CHROMATHERAPY

Vedana[®] diffuses colors in precise wavelengths that maximize the benefits of your therapeutic care, in accordance with your needs at a given moment.

VEDANA®





COMFORT CUSHION BCUSHIONA

Grey 05 Black 06

\$540

21" (53 cm)

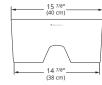
FEATURES

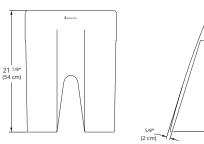
Made in Italy, this high quality urethane cushion offers the best comfort possible and bonifies the Hydro-thermo Massage® experience benefits.

Its isolating properties will keep your body feeling warm all through the bath session.

It will adhere naturally to the bath. No magnets are used.

The Akaša Comfort Cushion is available for several BainUltra models (see table below).





TO ORDER

Complete the ORDER FORM in the bainultra.com/interactive-price-list or on bainultra.com/extranet or send your PO to orderdesk@bainultra.com

BAINULTRA BATH MODELS AVAILABLE FOR AKAŠA COMFORT CUSHION

Amma 7242 Narrow Base [‡]	Elegancia 6636 C10	Elegancia 7242 C10	Meridian 6032
Amma 7242 Freestanding [*]	Elegancia 6636 C11	Elegancia 7242 C11	Meridian 6042
Amma 7242 Drop-in*	Elegancia 6636 C13	Elegancia 7242 C13	Opalia 6839 Centered Ellipse
Bain de Ville 6030	Elegancia 6636 C14	Elegancia 7242 C14	Opalia 6839 Off-Centered Ellipse - Left
Bain de Ville 6632	Elegancia 6642 C10	Essencia 6838	Pro-Meridian 55
Balneo Sanos 6636 [‡]	Elegancia 6642 C11	Esthesia 6638	Pro-Meridian 60
Balneo Sanos 7240 [*]	Elegancia 6642 C13	Inua 6036*	Meridian Ellipse 7240 [‡]
Balneo Cella 6636 ⁺	Elegancia 6642 C14	Inua 6636*	Meridian 6030
Balneo Cella 7240 ⁺	Elegancia 7236 C10	Inua 7240*	Meridian 6031 Uno
Balneo Naos 6636‡	Elegancia 7236 C11	Meridian 50	Meridian 6031 Duo
Balneo Naos 7240 ⁺	Elegancia 7236 C13	Meridian 55	Meridian Ellipse 6636 [‡]
Charism 6434	Elegancia 7236 C14	Meridian 60	

* Flat Deck * Comfort Cushion included





ESSENTIAL CARE PRODUCT

ESSENTIAL OILS FOR THE AROMACLOUD®, THE AROMAFLOW AND THE VEDANA® (15 ml bottle)				
Nordic Spirit	Essential oils blend	\$25		

* Essential oils not included with the AromaFlow.



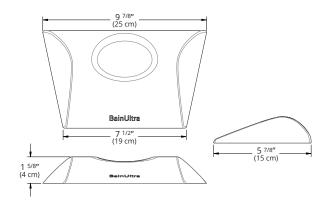
PILLOW 9 7/8" x 5 7/8" x 1 5/8"

PILLOW BPILLOW

\$240

FEATURES

Finesse, smoothness and sturdiness come together to offer the bather more comfort and well-being. Wisely placed by bather to the desired position, the bath pillow supports the neck wonderfully to offer the upmost in comfort and a feeling of complete relaxation and increased benefits. Offered in dark grey.



TO ORDER

Complete the ORDER FORM in the bainultra.com/interactive-price-list or on bainultra.com/extranet or send your PO to orderdesk@bainultra.com

COMPLEMENTARY PRODUCTS

SKIRTS





MULTIFIT (ADJUSTABLE & REMOVABLE)


FEATURES		
Skirt (with bat	h) BSMUL-XX	\$600
Skirt (alone)	60" BSSMUL60-XX 66" BSSMUL66-XX 72" BSSMUL72-XX	\$670
Piece		1

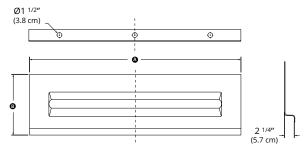
Notes: Fits most rectangular models. (Check with BainUltra® customer service) Skirt is designed to fit full length and height of TUB. (See Owner's Manual)

SJ-1

FEATURES			
Skirt (with bath	ı) B	5J1-XX	\$715
Skirt (alone)	60" B	SSJ160-XX	
	66" B	SSJ166-XX	\$785
	72" B	SSJ172-XX	
Piece			1

Notes: Fits most rectangular models. Skirt is designed to fit full length and height of TUB. (See Owner's Manual) Universal skirt SJ1 is not avalable in UltraVelour finish.









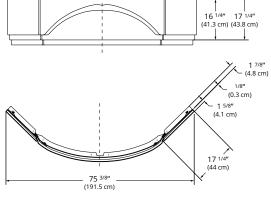


SJ-3 SE

FEATURES	
Skirt (with bath) BSJ3SE-XX	\$1,310
Skirt (alone) BSSJ3SE-XX	\$1,385

Notes: For Thalassa Sensation only.

Skirt is designed to fit full length and height of TUB. (See Owner's Manual) Will ship in a separate box. Universal skirt SJ3 is not avalable in UltraVelour finish.





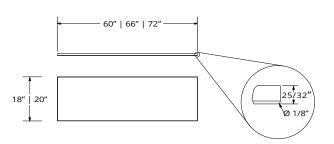


MONARCH QUARTZ SKIRTS

Quartz skirts are available in the same colors as the Monarch deck. When ordering a Quartz skirt, it is essential to specify the model and color. Quartz skirts are optional.

MODEL	SKIRT 6018 60" X 18 7/8" BSM6018-XX	SKIRT 6618 66" X 18 5/8" BSM6618-XX	SKIRT 7220 72" X 20" BSM7220-XX
Grey Expo 21	\$1,195	\$1,315	\$1,500
Jet Black 23 Lagos Blue 24	\$1,315	\$1,380	\$1,620
Quasar Light 25	\$1,860	\$1,980	\$2,275
Piatra Grey 26 Bianco Drift 31 Woodlands 30	\$1,915	\$2,100	\$2,395
Statuario Maximus 29	\$2,700	\$2,940	\$3,350

Notes: Quartz skirts are offered for Monarch Collection only.







LIBRA OVAL 6635





C LIBRA AURORA 6634



© EVANESCENCE 6634 WITH AROMAFLOW

BainUltra[.]

956, chemin Olivier Lévis (Québec) G7A 2N1 Canada Tel.: 418 831-7701 1 800 463-2187 Fax: 418 831-6623 1 800 382-8587 **bainultra.com**

Printed in Canada. Copyright $\ensuremath{\mathbb{C}}$ January 2024 | Bains Ultra Inc. All rights reserved. 45200755