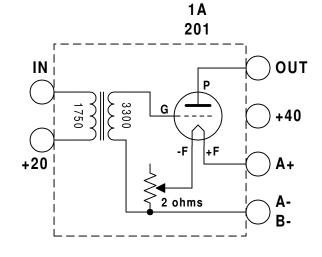
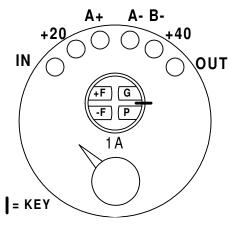
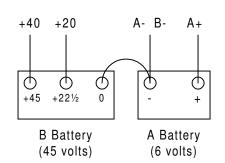
Numbers shown next to transformer windings are DC resistance in ohms.



Top View





Note:

There is no internal connection to the +40 binding post.

B+ is connected to the plate of the output tube through the horn speaker.or headphones.

The information presented is believed to be correct. However, it is subject to revision at any time.

| All dimensions in inches All dimensions nominal. | W3NLE | (c) 2004-2006 W3NLB All Rights Reserved |
|---|---------|---|
| | | nt 4030 1-Stage Amplifier ic and Wiring Diagram |
| Drawn by: Leigh Bassett W3NLB | FSCM NO | DWG NO REV AK04030SCH A |
| Date: 13 Dec 2006 | SCALE | SHEET 1 OF 1 |

This information is bsed on examination of actual units.