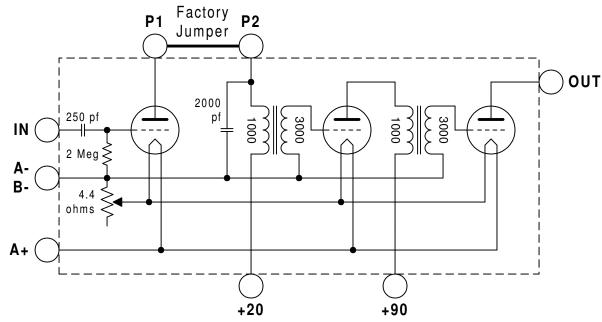
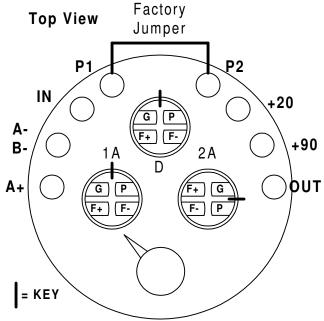
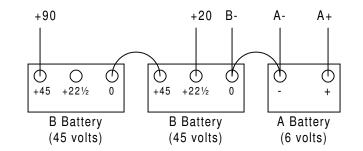


- 1) This circuit is designed to use 200A & 201A tubes with 1/4 amp filaments.
- 2) Filament polarity (F+ and F-) reflect the connections in this unit and may differ from generic documentation.
- 3) Numbers on transformer windings are DC resistance in ohms.







PRELIMINARY

The information presented is believed to be correct. However, it is subject to revision at any time.

All dimensions in inches All dimensions nominal.	W3NLE	(c) 2004 - 2008 W3NLI All Rights Reserve
	Atwater Ken	nt 4135 Detector 2 Stage Amp
	Schema	tic and Wiring Diagram
Drawn by: Leigh Bassett W3NLB	FSCM NO	DWG NO RE
Date: 17 Feb 2008	SCALE	SHEET 1 OF 1

This schematic is based on examination of actual units.