## **Preface**

A comprehensive resource of product knowledge, the PMA *Fresh Produce Manual* will help your operation succeed in today's competitive market. Its easy-to-use, full-color format was designed specifically for retailers, foodservice operators, and distributors.

The PMA *Fresh Produce Manual* contains specifications for 160 fresh fruits and vegetables: nutrition values, grades, sizes, packaging, availability, storing and handling, receiving and inspecting, and the names and descriptions of major varieties. At the end of this manual, an easy-to-read chart provides a quick reference on ripening after harvest, ethylene sensitivity, and recommendations for water sprinkling and top ice. This information comes from the most recently available sources as of the date of copyright.





We appreciate and invite your comments on the PMA *Fresh Produce Manual*.

The Produce Marketing Association wishes to thank all of the individuals, companies, and organizations that contributed their expertise, time, products, and photographs in order to make this product possible.



Published by the Produce Marketing Association, P.O. Box 6036, Newark, DE 19714-6036, a nonprofit trade association serving the fresh produce industry.

All rights reserved. This product may not be reproduced, transmitted in any form or by any means, electronic, mechanical, photocopying, recording, or otherwise, or stored in a retrieval system, without the written consent of the Produce Marketing Association. To do so is an infringement of copyright law.

This Manual has been prepared by the Produce Marketing Association as a service to its members and their customers. The information provided herein is offered in good faith and is believed to be accurate when prepared, but is offered without warranty as to fitness for a particular purpose or any other matter. PMA, its members, and contributors, disclaim all responsibility for any loss or damage arising from reliance on such information by any party. PMA, its members, and contributors do not assume any responsibility for compliance with applicable laws and regulations. Appropriate legal counsel should be consulted when any such issues arise. This Manual is not intended to be all inclusive on any subject covered.


 $@\,November\,2002\,The\,Produce\,Marketing\,Association\\$ 

## **About PMA**

Based in Newark, Delaware, the Produce Marketing Association serves more than 2,400 members by advancing the marketing of produce and related products and services worldwide. PMA members market fresh fruits, vegetables, and related products, and are involved in the production, distribution, retail, and foodservice sectors of the industry. In addition to our tradition of bringing buyers and sellers together, PMA offers world-class information and educational programming, and advocates for members before consumers and the marketplace.

PMA's leadership in the produce industry is the direct result of over five decades of dedicated partnerships between staff and industry volunteers. Volunteer leaders, working through PMA Boards, advisory councils, committees, and task forces, guide the development of programs and services that help members meet their business goals.

Working closely with these leaders is the PMA staff of about 70 association professionals with expertise in administration, meeting planning, marketing, information, and customer service. PMA benefits from having one of the highest percentages of Certified Association Executives (CAE) in the association industry.



Members benefit from networking opportunities, including major events such as PMA's Fresh Summit International Convention & Exposition, Foodservice Conference Tour & Expo, and Retail Produce Solutions Conference. They also enjoy discounts on a variety of training and education products that enhance productivity, profitability, and professionalism. In addition, PMA members receive a number of services and benefits, including:

- Access to the PMA Information Center for research assistance to answer produce industry questions
- Updates, backgrounders, and conference workshop material on critical industry issues of concern, including regulatory information, such as irradiation, biotechnology, food safety and security, and standardized coding
- Industry studies and educational products

PMA also has programs dealing with food safety and security, research, and consumer information. These are funded in part by contributions from our Gold Circle members. This contribution, in addition to their dues, helps to advance our efforts in these areas.

For more information about PMA and its programs, please visit www.pma.com, or call PMA's Solution Center at +1 (302) 738-7100.



## How to Use this Manual

This manual contains eight sections:

**Availability** provides general information about the time of year a fruit or vegetable is available, and some major geographic locations where it is grown. Where available, geographic locations are segmented by states and regions of the United States, as well as other countries.

**Receiving and Inspecting** includes a brief description of what a good product sample should look like, and some common problems of which you should be aware.

-	Availability	
0	Sone major production areas in	clude:
	Sohemajor	8 4 5
	11444444	8° 20 8
	California:	•••

#### Variety/Type Descriptions lists

some of the most commonly available varieties of each commodity. A physical description of each variety and general taste and usage information is included.

#### Ordering Specifications list

the common packaging used to ship and store each commodity, as well as U.S. grades and product sizes.

## Variety/Type Descriptions

Big Heart – Thornless, conical artichoke; green color with some purple tinge. Some during winter which is only a cosmetic defect. Good flavor and wide hearts.

Desert Globe – Conical to round in shape; green color: Thorns are less prominent with this variety. Some frost damage may appear on petals during winner, which is only a cosmetic defect. Good edible petals with well-developed hearts.

Green Globe -- Globe-shaped in winter and spring; conical-shaped in summer and fall. Green color with some purple at the base in summer. Thorns are more damage may appear on petals during winter, which is only a cosmetic defect. Good edible petals with heavy hearts.

Imperial Star – Thornless; generally conical-shaped; seasonal variations will be rounded; glossy, green color; compact appearance. Winter harvests may show frost damage on outer petals. This is a cosmetic defect only. Frost tends to enhance the flavor.

## **Ordering Specifications**

Common packaging: 22-ib. cartons Grades: U.S. No. 1 U.S. No. 2

Differences between grades are based primarily on external appearance. **Sizes:** Small (2 inches or less in diameter) Medium (8 to 10 ounces each) Large (15 to 20 ounces each)

## Receiving and Inspecting

Artichokes should be heavy for using compact, and firm with sofgreen somewhat, depending on varies y and globe-shaped; during the summer and fall, artichokes will be more conical with slightly flared perals. During winter, artichokes may exhibit a white bistered or bronze appearance due to exposure to affect quality, and in face, enhances the artichokes that appear wited, moldy, significantly discolored, or woody.

## Storing and Handling

Temperature/humidity recommendation for short-term storage of 7 days or less: 32-36 degrees F/0-2 degrees C 90-98% relative humidity

Retail display tips: Water sprinkle: Ok Top Ice: Ok

Ethylene production/sensitivities: Produces ethylene: No Sensitive to ethylene exposure: No

Handling lips: Handle artichokes with care to avoid bruising.

Preparation tips: Wash artichoke under running water. Pull off lower outer petals. Cut stems to 1 inch or less. Snip off tips of petals. Place in acidified water to preserve green color. Cook by boiling, steaming, merowaving, or sautéing.



Nutrition\*

Serving Size 1 medium Articlic	NC (See C.
Amount Per Serving %E	aily Value
Calories 60 Calories from Fat 0 Total Fat 0g	0%
Saturated rac ob	0%
Cholesterol Omg	
Total Carbonyunite Total Dietary Fiber 7g	
Sugars 38	
Protein 4g Vitamin A Vitamin C	
Vitamin C Calcium	
Iron	

\*These takes have no been adopted or approved by the set of the

### Troubleshooting

Witing or molding: Artichokes may will or become moldy if they are stored under improper temperature and humidity conditions. For best quality, maintain a storage temperature of 32.36 degrees F/0-2 degrees C and a humidity level of 90-98%.

Significant discoloration: This may indicate damage resulting from rough handling. To prevent discoloration, handle artichokes with care.

Woody appearance: This may indicate over mature product. Be sure to inspect artichokes carefully upon arrival for best quality and freshness.

**Photos** provide a picture of a good quality, whole or cut sample of the commodity featured on that page. When available, pictures of varieties of the featured commodity are also included.

> - Nutrition provides the latest nutrition information available from FDA and USDA's Handbook 8. See Nutrition and Labeling Facts on page 4 for more information on nutrition labeling.

> > Troubleshooting

describes some of the most common challenges to product quality, possible causes of those problems, and suggested preventative measures.

**Storing & Handling** provides general information needed to correctly store product for seven days or less. Included are ideal storage temperatures in degrees Fahrenheit and Celsius, relative humidity ranges, water sprinkle and top ice retail display tips, ethylene production and sensitivity information, storing tips, and handling tips.

87

## Nutrition and Labeling Facts for Retailers, Foodservice Operators, and Distributors

Regulations from the U.S. Food and Drug Administration (FDA) and the U.S. Department of Agriculture (USDA) create many important requirements that must be followed for the food/nutrition label of food products in the United States, be it in a produce department or part of the health claims of menu items.

The purpose of the new food label is to provide information to consumers, to help them choose more healthful diets, and to offer an incentive to food companies to promote the nutritional qualities of their products.

The Nutrition Labeling and Education Act (NLEA) specifically exempts raw agricultural commodities (including raw fruits and vegetables) from the mandatory nutrition labeling requirements that apply to most foods in the general food supply. However, wax labeling is still required for all fruits and vegetables.

In place of the mandatory program, the 40 most frequently consumed varieties of raw fruits and vegetables identified by the FDA are subject to a voluntary program whereby retailers provide nutrition information at the point of purchase. However, if a nutrient content claim is made for any fresh fruit or vegetable, whether the top 40 or otherwise, the exemption disappears and nutrition labeling at the point of purchase becomes mandatory.

The 20 most frequently consumed raw fruits identified by the FDA are: apple, avocado (California), banana, cantaloupe, grapefruit, grapes, honeydew melon, kiwifruit, lemon, lime, nectarine, orange, peach, pear, pineapple, plums, strawberries, sweet cherries, tangerine, and watermelon. The 20 most frequently consumed raw vegetables identified by the FDA are: asparagus, bell pepper, broccoli, carrot, cauliflower, celery, cucumber, green (snap) beans, green cabbage, green onion, iceberg lettuce, leaf lettuce, mushrooms, onion, potato, radishes, summer squash, sweet corn, sweet potato, and tomato.

On March 20, 2002, the FDA published a proposed rule to amend the voluntary nutrition labeling guidelines for the 40 most frequently consumed varieties of raw fruits and vegetables in the U.S. The proposed amendment includes changes to nutrient values and serving sizes of some of the top 40 raw fruits and vegetables. The proposed revision can be found on www.fda.gov.

The voluntary program is subject to FDA evaluation every four years to determine whether there is substantial compliance at the retail level. If the FDA determines there is no substantial industry compliance (defined as 60% of retail outlets complying with the posting of information), FDA has said it will propose rules for making nutrition labeling for raw fruits and vegetables mandatory. Should this happen, the Agency has said it will not be limited to requiring labeling for just the top 40 fruits and vegetables.

PMA urges retailers to comply with the voluntary program to avoid having FDA initiate rulemaking that will result in a more rigid and, perhaps, more extensive mandatory program. PMA recommends the FDA's Center for Food Safety and Applied Nutrition Web site at www.cfsan.fda.gov for assistance. In addition, through an industry partnership with Try Foods International, Inc., PMA offers an informative and attractive poster for you to hang in your store or restaurant.

The above provides you with only a very brief overview of your responsibilities in the area of nutrition labeling. Please take the time to fully comply with these important voluntary guidelines. For further information, please contact PMA at +1 (302) 738-7100.

# Apples

# Availability south and a start and and a start a start a start and a start a

NOTE: Major production areas include California, Idaho, Michigan, New England, New York, North Carolina, Oregon, Virginia, Washington, and West Virginia.

## Variety/Type Descriptions

**Braeburn** – Solid red to red with some greenish-gold; sweet-tart flavor. Good for eating out of hand and salads.

**Crispin/Mutsu** – Yellow-green with some pink blush; sweet flavor. Good for eating out of hand and salads.

**Empire** – Dark red with some yellow flecks; sweet-tart flavor. Good for eating out of hand, salads, and cooking.

**Fuji** – Color ranges from yellow-green with red highlights to very red; sweet flavor. Good for eating out of hand and cooking.

**Gala** – Yellow-orange skin with red striping; heart-shaped; sweet flavor. Good for eating out of hand and salads.

**Golden Delicious** – Yellow-green skin with firm white flesh. Good all-purpose cooking apple as well as for eating out of hand.

**Granny Smith** – Bright green skin with pink blush; crisp texture and tangy flavor. Good for eating out of hand, salads, and cooking.

**Honeycrisp** – Juicy with yellow flesh; sweet-tart flavor. Very crisp. Good for eating out of hand, salads, and cooking.

**Idared** – Two-toned red and green apple with some pink blush; moderately tart flavor. Good for eating out of hand and cooking.

**Jonagold** – Orange-tinted color; tangysweet flavor. A cross of Golden Delicious and Jonathan apples. Good for eating out of hand and cooking. **Jonathan** – Brilliant red color with firm juicy texture; tart flavor. Good for eating out of hand and cooking.

**McIntosh** – Two-toned red and green color; slightly tart flavor. Good for eating out of hand and salads.

**Newtown** – Green skin with yellow highlights; aromatic flesh with tangy flavor. Good for cooking and baking.

**Red Delicious** – Heart-shaped with deep ruby red skin; mild sweet flavor and juicy texture. Good for eating out of hand and salads.

**Rome** – Bright red skin with sweet, slightly juicy flesh. Good for baking and cooking.

## **Ordering Specifications**

#### **Common packaging:**

3-, 5-, 8-, 10-lb. bags in boxes
40- to 50-lb. crates, cartons, and bushel baskets/cartons holding loose, bagged, or tray-packed/cell-packed apples
20-lb. <sup>1</sup>/<sub>2</sub>-cartons
120-count
2 layer - 26-lb. cartons

## **Grades:**

U.S. Extra Fancy U.S. Fancy U.S. No. 1 U.S. Utility Combination Washington Extra Fancy Washington Fancy

Differences between grades are based primarily on external appearance. Individual states may set their own grades.

#### Sizes:

48-, 56-, 64-, 72-, 80-, 88-, 100-, 113-, 125-, 138-, 150-, 163-, 175-, 198-, and 216-count



## **Equivalents**

1 medium apple = 1 cup diced 3 medium apples = 1 pound 2 pounds apples = 1 9-inch pie

## **Receiving and Inspecting**

Good quality apples should be crisp, flavorful, and well-colored with firm smooth skins. Crispness may be determined by measuring flesh firmness with fruit penetrometer. Avoid fruit with bruises, broken skin, or internal browning.

## **Storing and Handling**

Temperature/humidity recommendations for short-term storage of 7 days or less:

32-36 degrees F/0-2 degrees C 85-95% relative humidity

**Retail display tips:** 

Water sprinkle: No Top ice: No

#### Ethylene production/sensitivities:

Produces ethylene: Yes-high (NOTE: Fuji and Granny Smith varieties produce low levels of ethylene.) Sensitive to ethylene exposure: Yes

# Apples

#### **Storing tips:**

Keep apples in original cartons with lids closed to prevent absorption of odors from other foods or passing odors to other foods. Some varieties (McIntosh, Yellow Newtown) are sensitive to chill damage and should be held at 35-40 degrees F/2-4 degrees C for long-term storage. Store apples away from flowers, fruits, and vegetables that are sensitive to ethylene and may be damaged by the gas. Exposure to ethylene may accelerate softening of apples; keep separated from other ethyleneproducing fruits and ripening rooms.

#### **Handling tips:**

Keep handling to a minimum to avoid bruising and skin damage.

## Nutrition\*

Serving Size 1 medium Apple (154g)

Amount Per Serving	<u>% Daily Value</u>
Calories 80	
Calories from Fat 0	
Total Fat Og	
Saturated Fat 0g	
Cholesterol Omg	
Sodium 0mg	
Total Carbohydrate 22g.	
Dietary Fiber 5g	20%
Sugars 16g	
Protein Og	
Vitamin A	
Vitamin C	
Calcium	0%
Iron	

\*Based on information published by FDA.

## Troubleshooting

# Internal browning; brown core; soggy breakdown:

These are indications of chill damage. For best quality, do not store apples below 29 degrees F/-1.5 degrees C.

#### Soft flesh; loss of crunch:

Lack of refrigeration and exposure to ethylene gas will cause apples to soften and lose their crunch. For best quality, store apples away from ripening rooms and at 32-36 degrees F/0-2 degrees C.

### **Bruised skin or flesh:**

Rough handling may cause bruising. To prevent bruising, keep handling to a minimum and leave apples in original cartons while storing. Do not drop cartons on the floor.

#### **Discoloration:**

Apples may discolor if they are sprayed with water before or during storing. To avoid discoloration, keep the surface of apples dry. Do not rinse until ready to use. Wax on apples may turn white if exposed to moisture.

## **Varieties**



Gala: Golden Delicious: Granny Smith: Jonathan: McIntosh: **Red Delicious:** 

Rome:

# Apricots

## **Availability**

Some major production areas include:



## Variety/Type Descriptions

**Blenheim** – Orange fruit with fairly soft texture when ripe; excellent eating quality.

**Castlebrite** – Bright orange color with moderately tart flavor and good firm texture. Largest volume variety shipped from California.

**Improved Flaming Gold** – Orangeyellow to yellow in color with fair flavor and juice content.

**Katy** – Large-sized fruit with good firmness. Yellow-orange color with some blush.

**Patterson** – Large, firm-fleshed fruit with orange skin; good shipper.

**Perfection** – Oval, oblong, firm fruit. Skin is clear yellow-orange; no blush. Flesh is yellow-orange.

**Tilton** – Slightly flat oval fruit; light orange color and sweet-tart flavor.

## **Ordering Specifications**

#### **Common packaging:**

24-lb. volume-fill containers Tray packs holding various counts

#### **Grades:**

U.S. No. 1 U.S. No. 2



#### Sizes:

California (sizes based on the number of apricots per pound in a standard 24-pound volume-fill container):

4, 5, 6, 7, 8, 10, 12, 14, and 16. NOTE: The majority of California apricot volume is in the 7 through 12 size range. Tray pack sizes are identified by actual fruit count.

Washington: 54-, 60-, 64-, 70-, 80-, 84-, 88-, and 96-count

## **Equivalents**

One pound = 6 to 8 large apricots

## **Receiving and Inspecting**

Look for well-colored, plump apricots with fairly firm texture. Avoid fruit with blemishes, dull-looking skin, soft or mushy spots, or those that appear pale yellow or greenish-yellow in color.

## **Storing and Handling**

## Temperature/humidity recommendations for short-term storage of 7 days or less:

32-36 degrees F/0-2 degrees C 85-95% relative humidity

#### **Retail display tips:**

Water sprinkle: No Top ice: No

#### **Ethylene production/sensitivities:**

Produces ethylene: Yes–high Sensitive to ethylene exposure: Yes

#### **Storing tips:**

To ripen apricots, store at room temperature, checking for ripeness daily. Store ripe fruit under refrigeration.

#### Handling tips:

Handle apricots with care to avoid bruising or fingernail damage. Do not drop containers on floor or dump apricots.



# Nutrition\*

Serving Size 3 Apricots (105g)

Amount Per Serving	<u>% Daily Value</u>
Calories 50	
Calories from Fat 0	
Total Fat Og	
Saturated Fat Og	
Cholesterol Omg	
Sodium Omg	
Total Carbohydrate 12g.	
Dietary Fiber 3g	10%
Sugars 9g	
Protein 1g	
Vitamin A	50%
Vitamin C	
Calcium	
Iron	

\*These values have not been adopted or approved by FDA. They have been obtained from USDA's Handbook 8, or other databases developed by PMA and its members. While PMA believes use of non-FDA-approved data should not result in FDA regulatory action, such a result can never be assured. Consultation with company counsel is suggested before the data is used in conjunction with the marketing of specific products.

## Troubleshooting


#### **Decay; mealy texture:**

Apricots may begin to decay or become mealy if stored at room temperature when ripe. To prevent decay and mealy texture, store ripe fruit at 32-36 degrees F/0-2 degrees C until ready to display or use. Check and sort ripe fruit daily, displaying or using ripest apricots first.

# **Asian Pears**

## Availability

Some major production areas include:



NOTE: Other major production areas include China and Korea.

## Variety/Type Descriptions

Apple-shaped fruit; color ranges from green to yellow to brown, depending on variety. Skin may appear smooth and shiny or slightly speckled. Asian pears exhibit a sweet, juicy, and mild flavor. Texture is very crisp and somewhat granular like a pear. Asian pears may be eaten out of hand and added to salads. They may also be baked, poached, or sautéed.

Asian pears are also called Oriental pears, Chinese pears, Japanese pears, Nashi, Sand Apples, Salad pears, and Apple pears (although they are members of the pear family).

# **Ordering Specifications**

#### **Common packaging:**

5- and 11-lb. bulk Single or 2-layer tray packs holding various counts

Grades:

No U.S. grades given.

## **Receiving and Inspecting**

Good quality Asian pears should be aromatic and hard. Asian pears do not soften as they become ripe.

## **Storing and Handling**

Temperature/humidity recommendations for short-term storage of 7 days or less:

32-36 degrees F/0-2 degrees C 85-95% relative humidity

### **Retail display tips:**

Water sprinkle: No Top ice: No

## Ethylene production/sensitivities:

Produces ethylene: Yes–very low to moderate, depending on variety. Sensitive to ethylene exposure: Yes

## **Storing tips:**

Keep Asian pears away from other ethylene-producing fruits and ripening rooms.

## Handling tips:

Asian pears are very susceptible to bruising; handle with care.

## Nutrition\*

Serving Size 1 Asian Pear (122g)

Amount Per Serving	<u>% Daily Value</u>
Calories 50	
Calories from Fat 0	
Total Fat Og	0%
Saturated Fat Og	0%
Cholesterol Omg	
Sodium Omg	
Total Carbohydrate 13g	
Dietary Fiber 4g	
Sugars 9g	
Protein 1g	
Vitamin A	
Vitamin C	
Calcium	
Iron	0%

\*These values have not been adopted or approved by FDA. They have been obtained from USDA's Handbook 8, or other databases developed by PMA and its members. While PMA believes use of non-FDA-approved data should not result in FDA regulatory action, such a result can never be assured. Consultation with company counsel is suggested before the data is used in conjunction with the marketing of specific products.



## Troubleshooting

## **Brown spotting:**

Asian pears may develop brown spotting if they become moist. Do not sprinkle fruit with water during storage or display.

## Loss of color; softening of texture:

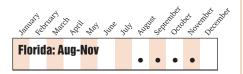
Asian pears are sensitive to ethylene. Exposure to the gas may cause loss of color and softening. For best quality, keep Asian pears away from other ethyleneproducing fruits and ripening rooms.



# Atemoyas

## **Availability**

A major production area includes:



## Variety/Type Descriptions

Heart to conical-shaped fruit with thick, gray-green, bumpy rind. Flesh is creamy white, fine-textured, and contains a few dark seeds. Atemoya flavor is sweet and fruity. Atemoya flesh may be eaten as is, sliced into fruit salads, or pureed and used as an ingredient in beverages or frozen desserts. Flesh only is edible; remove and discard rind and seeds.

## **Ordering Specifications**

Common packaging:

10- and 20-lb. cartons

#### **Grades:**

No U.S. grades given.



## **Receiving and Inspecting**

Choose firm fruit with no cracks in the rind. Avoid fruit with discolored skin or moldy stems. When ripe and ready to eat, atemoyas give to gentle pressure.

## **Storing and Handling**

#### Temperature/humidity recommendations for short-term storage of 7 days or less:

60-65 degrees F/16-18 degrees C 85-95% relative humidity

#### **Retail display tips:**

Water sprinkle: No Top ice: No

#### **Ethylene production/sensitivities:**

Produces ethylene: Yes–high Sensitive to ethylene exposure: Yes

#### **Storing tips:**

Keep atemoyas away from fruits and vegetables that are sensitive to ethylene and may be damaged by the gas. Ripe atemoyas may be stored at 45-50 degrees F/7-10 degrees C.

#### Handling tips:

Atemoyas bruise easily; handle with care.

## **Nutrition**

Nutrition information for Atemoyas is not available in the data bases used by PMA.



## Troubleshooting

# Darkening or black discoloration of the skin:

This is an indication of chill injury. In severe cases, discoloration of the flesh may also appear. To prevent chill injury, do not store atemoyas below 45 degrees F/7 degrees C.

#### **Accelerated softening:**

Atemoyas are sensitive to ethylene; exposure to the gas will cause accelerated softening. To prevent premature or accelerated softening, keep atemoyas away from other ethylene-producing fruits and ripening rooms.

## **Bruising:**

Atemoyas are susceptible to bruising, even when the fruit is hard. Often times, bruises will not appear until the fruit softens. To prevent bruising, handle atemoyas with care; do not drop shipping containers on the floor.



# **Avocados**

## Availability

Some major production areas include:



# Variety/Type Descriptions

**Bacon** – Oval-shaped fruit with smooth, green, thin skin and yellow-green flesh. Yields to gentle pressure when ripe.

**Florida** – Varieties differ somewhat in appearance, but are generally large in size with smooth, green skin. Flesh has lower oil content than some California varieties. Skin color remains green as fruit ripens.

**Fuerte** – Pear-shaped fruit with thin, smooth, green skin and creamy, pale green flesh. Skin remains green when ripe.

**Gwen** – Plump, oval fruit with pebbly, thick green skin and gold-green flesh. Green skin turns dull as fruit ripens.

**Hass** – Oval-shaped fruit with thick, pebbly green skin and pale green, creamy flesh. Ripe and ready to eat when yields to gentle pressure.

**Pinkerton** – Long, pear-shaped fruit with medium thick, slightly pebbled green skin and creamy pale green flesh. Green skin deepens in color as fruit ripens.

**Reed** – Round fruit with thick green, slightly pebbled skin and buttery flesh. Skin remains green as fruit ripens.

**Zutano** – Pear-shaped fruit with shiny, thin, yellow-green skin and pale green, light-textured flesh. Skin remains green as fruit ripens.

## **Ordering Specifications**

#### **Common packaging:**

California:

Single-layer, 12 <sup>1</sup>/<sub>2</sub>-lb. flats 2-layer, 25-lb. lugs 25-lb. volume-fill boxes 37 <sup>1</sup>/<sub>2</sub> -lb. RPC's 60 = 90 count 48 = 72 count

Florida: Single-layer, 13 ½-lb. flats 2-layer, 27 ½-lb. lugs 35-lb. cartons 10-lb. natural packs

## **Grades:**

California: No U.S. grades given. Generally ordered as #1 or #2.

Florida: U.S. No. 1 U.S. No. 2 U.S. Combination

Ungraded avocados are called "unclassified."

#### Sizes:

California: 36-, 40-, 48-, 60-, 70-, and 84-count

Florida: 6-, 7-, 8-, 9-, 10-, 12-, 14-, 16-, 18-, 20-, and 24-count





36 count = 7.4 oz. pulp 40 count = 7.0 oz. pulp 48 count = 5.4 oz. pulp 60 count = 3.9 oz. pulp 70 count = 3.6 oz. pulp 84 count = 2.6 oz. pulp

## **Receiving and Inspecting**

Unripe: All varieties should be free of bruises and hard or soft spots. Ripe: Ripe avocados should yield to gentle pressure and should be free of bruises and hard or soft spots. Pulp color and texture should be consistent with variety and free of any dark spots or streaks.



# **Avocados**

## **Storing and Handling**

#### Temperature/humidity recommendations for short-term storage of 7 days or less:

Unripe: 45-50 degrees F/7-10 degrees C 85-95% relative humidity Ripe: 36-40 degrees F/2-4 degrees C 85-95% relative humidity

### **Retail display tips:**

Water sprinkle: No Top Ice: No

#### **Ethylene production/sensitivities:**

**Produces ethylene:** Unripe: Yes–low Ripe: Yes; keep ripe avocados away from fruits and vegetables that are sensitive to ethylene and may be damaged by it.

#### Sensitive to ethylene exposure:

Unripe: Yes; unripe fruit is extremely sensitive to ethylene. Exposure may increase symptoms of chill damage. Ripe: Yes; ethylene promotes continuation of the ripening (softening) process.

#### **Handling tips:**

Handle ripe avocados with care to avoid bruising. Do not dump avocados into displays. Check ripeness daily, displaying or using ripest fruit first.

#### How to prepare:

1. Cut the avocado lengthwise around the seed.



2. Twist the halves in opposite directions to separate.

3. Slip a spoon between the seed and the fruit and work the seed out.

4. Slip a spoon between the skin and fruit and scoop away from the peel.

## Nutrition\*

Serving Size <sup>1</sup>/<sub>5</sub> medium Avocado (30g)

Amount Per Serving % Daily Value
Calories 50
Calories from Fat 45
Total Fat 6g 9%
Saturated Fat 0.5g 3%
Cholesterol Omg 0%
Sodium 0mg 0%
Total Carbohydrate 2g 1%
Dietary Fiber 1g 4%
Sugars Og
Protein 1g
Vitamin A 0%
Vitamin C 4%
Calcium 0%
Iron

\*These values are based on the proposal published by FDA in the Federal Register of March 20, 2002. While PMA believes that use of these data should not result in FDA regulatory action, such a result can never be assured. Consultation with Company counsel is suggested before the data is used in conjunction with the marketing of specific products.

Troubleshooting


# Grayish-brown discoloration of skin or pulp; dark streaks through flesh:

These are indications of chill injury. To prevent chill injury, do not store ripe avocados below 32 degrees F/0 degrees C and unripe avocados below 45 degrees F/7 degrees C. NOTE: Exposure to ethylene gas may increase symptoms of chill damage.

#### **Uneven ripening:**

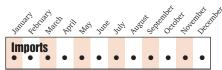
Avocados may exhibit uneven ripening if they are stored at temperatures that are either too low or too high. Improperly stacked avocado boxes may also cause uneven ripening. To prevent uneven ripening, maintain proper storage temperatures for unripe fruit. Ordering preconditioned avocados will also help prevent uneven ripening. Stack avocado boxes on 40" x 48" pallets in an alternating four-block pattern to insure proper air circulation and temperature control.

## Varieties



# Bananas

## Availability



NOTE: Some major production areas include Costa Rica, Ecuador, Columbia, Honduras, and Guatemala. The growing season is year-round for all locations.

## Variety/Type Descriptions

**Cavendish** – Primary variety available commercially. Characterized by a blunt shape of both crown and fingertip ends and a thin skin that turns from green to yellow when fully ripe.

# **Ordering Specifications**

#### **Common packaging:**

40-lb. cartons Volume-fill boxes holding 150 smaller (petite) single bananas

#### **Grades:**

No U.S. grades given.

#### Sizes:

Large – about 16 clusters per 40-lb. box Small – 150 single bananas per box

## **Receiving and Inspecting**

Bananas should be of uniform shape and color, regardless of degree of ripeness. Avoid fruit with damaged skins.



## **Storing and Handling**

#### Temperature/humidity recommendations for short-term storage of 7 days or less:

Mature green and ripe: 60-65 degrees F/16-18 degrees C 85-95% relative humidity

### **Retail display tips:**

Water sprinkle: No Top ice: No

### **Ethylene production/sensitivities:**

Produces ethylene: Yes–ethylene production rate increases with ripening.

Sensitive to ethylene exposure: Mature green: Yes–ethylene is required to initiate ripening. Ripe: No

#### **Storing tips:**

To ripen bananas in shipping containers, keep containers covered. To slow ripening, remove container lid and plastic cover. Treating mature green bananas with ethylene will help ensure uniform ripening.

#### Handling tips:

Bananas bruise easily; handle with care.

## Nutrition\*

Serving Size 1 medium Banana (126g)

Amount Per Serving	<u>% Daily Value</u>
Calories 110	
Calories from Fat 0	
Total Fat Og	
Saturated Fat0g	
Cholesterol Omg	
Sodium Omg	
Total Carbohydrate 29g	10%
Dietary Fiber 4g	16%
Sugars 21g	
Protein 1g	
Vitamin A	0%
Vitamin C	15%
Calcium	
Iron	

\*Based on information published by FDA.



# Troubleshooting

#### **Dull skin color when fruit ripens:**

This is an indication of chill injury. To prevent chill injury, do not store mature green or ripe bananas below 55 degrees F/13 degrees C.

# Accelerated flesh softening; flesh decay; poor color:


These are indications of temperature abuse resulting from exposure to high temperatures. For best quality during short-term storage, maintain temperature range of 60-65 degrees F/ 16-18 degrees C.

## Dark, discolored flesh:

This may be the result of product injury due to rough handling. To prevent bruising or discoloration, handle bananas with care; do not drop shipping containers on the floor.

# **Bananas, Specialty**

## Availability



NOTE: Some major production areas include the Caribbean, Central America, Mexico, and South America. Other areas include Florida and California.

## Variety/Type Descriptions

**Burro** – Short, chunky, and squareshaped banana. Skin color of ripe fruit is yellow with some black spots; flesh is creamy white. Banana flavor is tangier than Cavendish; texture of ripe fruit is fairly soft with some firmness at the center of the fruit. Burro bananas are eaten fresh.

**Manzano** – Short (finger length), chubby banana. Skin color is green when unripe and turns black as fruit ripens. Banana flavor exhibits a hint of strawberry and apple; texture is soft and slightly firm. Manzano bananas are eaten fresh.

Niño – Short and chubby, these 3" long bananas are also known as Baby, Ladyfinger, or Finger bananas. Skin color is bright yellow with some brown spots when ripe. Flavor is slightly sweeter than the Canvandish; texture is softer and creamier. Niño bananas are smaller than Manzanos and are also known as Honey, Sucrier, or Dominique.

**Red** – Squat banana shape. Skin color of unripe fruit is greenish-red and turns maroon-red as the fruit ripens. Flavor of a ripe Red banana is sweeter than Cavendish; texture is soft. Red bananas are eaten fresh or may be used as an ingredient in baked goods.

## **Ordering Specifications**

#### **Common packaging:**

Niño: 10-, 15-, and 20-lb. bulk cartons Burro, Manzano, Red: 10-, 20-, and 26lb. bulk cartons

#### **Grades:**

No U.S. grades given.

## **Receiving and Inspecting**

Niño: Purchase when green or yellow. Choose firm, plump bananas with no bruises or splits in the skin. Avoid dull or gray-skinned bananas, which will not ripen properly.

Burro, Manzano, Red: Choose bananas that exhibit shape and color characteristics of the particular variety. Avoid bananas with soft spots or significant damage to the skin.

## **Storing and Handling**

#### Temperature/humidity recommendations for short-term storage of 7 days or less:

60-65 degrees F/16-18 degrees C 85-95% relative humidity

#### **Retail display tips:**

Water sprinkle: No Top ice: No

#### **Ethylene production/sensitivities:**


Produces ethylene: Yes Sensitive to ethylene exposure: Yes

#### **Storing tips:**

Keep at temperatures above 55 degrees at all times. To ripen in shipping containers, keep containers covered. To slow ripening, remove container lids and plastic covers.

#### Handling tips:

Specialty bananas are susceptible to bruising; handle with care.



## Nutrition

Nutrition information for Specialty Bananas is not available in the data bases used by PMA.

## **Troubleshooting**

## Dull skin color of ripe fruit:

This is an indication of chill injury. To prevent chill injury, do not store specialty bananas below 55 degrees F/ 13 degrees C.

# Accelerated flesh softening; flesh decay; poor color:

These are indications of temperature abuse caused by exposure to high temperatures. For best quality during short-term storage, maintain temperature range of 60-65 degrees F/ 16-18 degrees C.

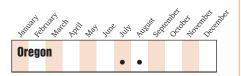
#### **Discolored flesh:**

Rough handling may cause discoloration of flesh and bruises on the skin. To maintain good quality, handle bananas with care; do not drop shipping containers on the floor.

# **Berries, Specialty**

## Availability

A major production area includes:



## Variety/Type Descriptions

**Boysenberries** – A blackberryloganberry-raspberry cross. Boysenberries are large (8 grams), and a reddish-purple to deep maroon color.

**Loganberries** – Commonly found thorn-less, flavor can range from sweet to tart; skin is a dark-red color.

# **Ordering Specifications**

**Common packaging:** 12 6-oz. clamshells Half flats of 2 ½-lbs.

**Grades:** No U.S. grades given.

## Equivalents

Boysenberries: 1 cup = approximately 28 berries

## **Receiving and Inspecting**

Berries should be dry, plump, firm, and uniform in color. Check for leaking or staining that may indicate berries are overripe or have been damaged. Avoid dull or soft berries or those with caps still attached.



## **Storing and Handling**

Temperature/humidity recommendations for short-term storage of 7 days or less: 32-36 degrees F/0-2 degrees C 90-98% relative humidity

#### **Retail display tips:** Water sprinkle: No Top ice: No

Ethylene production/sensitivities:

Produces ethylene: Yes–very low Sensitive to ethylene exposure: No

## Storing tips:

Discard any berries that have been crushed or are moldy. Blot with paper towel and store in single layer on a tray covered with paper towels. Refrigerate for up to two days.

## Handling tips:

Fresh berries are fragile and tender; handle with care and use immediately. Small, frequent deliveries may help keep losses down.

## Nutrition\*

## **Boysenberries:**

Serving Size 1 cup Boysenberries (144g)
Amount Per Serving % Daily Value

Calories 70	
Calories from Fat 5	
Total Fat 0.5g	
Saturated Fat Og	0%
Cholesterol Omg	0%
Sodium Omg	0%
Total Carbohydrate 18g	
Dietary Fiber 8g	31%
Sugars 11g	
Protein 1g	
Vitamin A	
Vitamin C	50%
Calcium	
Iron	4%





#### Longanberries:

Serving Size 1 cup Loganberries (144g)

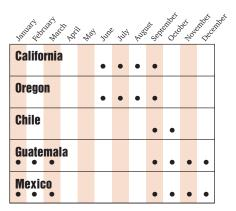
Amount Per Serving	<u>% Daily Value</u>
Calories 70	
Calories from Fat 5	
Total Fat 0.5g	
Saturated Fat 0g	0%
Cholesterol Omg	
Sodium Omg	
Total Carbohydrate 18g.	
Dietary Fiber 8g	
Sugars 11g	
Protein 1g	
Vitamin A	
Vitamin C	50%
Calcium	
Iron	4%

\*These values have not been adopted or approved by FDA. They have been obtained from USDA's Handbook 8, or other databases developed by PMA and its members. While PMA believes use of non-FDA-approved data should not result in FDA regulatory action, such a result can never be assured. Consultation with company counsel is suggested before the data is used in conjunction with the marketing of specific products.

# **Blackberries**

## Availability

Some major production areas include:



NOTE: Other major production areas include Texas and Washington.

## Variety/Type Descriptions

Common varieties include Cherokee (sweet), Chester (mild/sweet), Kotata (sweet), Marion (tart), Ollalie (sweet), Texas Brazo (sweet), and Waldo (sweet).

## **Ordering Specifications**

#### **Common packaging:**

Master shipping cartons holding 12 6oz. clamshells, 12 ½-pint containers, or pint containers

#### **Grades:**

U.S. No. 1 U.S. No. 2

NOTE: Not all blackberries are graded. Ungraded berries are called "unclassified." Differences between grades are based primarily on external appearance.

## **Receiving and Inspecting**

Good quality blackberries should be dry, clean, plump, bright, and well-colored. Avoid leaky, soft, or dull berries or those with caps still attached.

## **Storing and Handling**

## Temperature/humidity recommendations for short-term storage of 7 days or less:

32-36 degrees F/0-2 degrees C 90-98% relative humidity

### **Retail display tips:**

Water sprinkle: No Top ice: No

## Ethylene production/sensitivities:

Produces ethylene: Yes–very low Sensitive to ethylene exposure: No

### **Storing tips:**

Blackberries are very susceptible to freeze damage. Do not store below 30 degrees F/-1 degree C.

## Handling tips:

Blackberries are very perishable; handle with care and use soon after receiving.

## **Nutrition\***

Serving Size 1 cup Blackberries (144g)

Amount Per Serving	<u>% Daily Value</u>
Calories 70	
Calories from Fat 5	
Total Fat 0.5g	
Saturated Fat Og	
Cholesterol Omg	
Sodium Omg	
Total Carbohydrate 18g	
Dietary Fiber 8g	
Sugars 11g	
Protein 1g	
Vitamin A	
Vitamin C	
Calcium	
Iron	

\*These values have not been adopted or approved by FDA. They have been obtained from USDA's Handbook 8, or other databases developed by PMA and its members. While PMA believes use of non-FDA-approved data should not result in FDA regulatory action, such a result can never be assured. Consultation with company counsel is suggested before the data is used in conjunction with the marketing of specific products.



## Troubleshooting

## Fruit breakdown or collapse:

This is an indication of freeze damage. Blackberries are very sensitive to mild freezing; do not store below 30 degrees F/-1 degree C.

#### **Leaky berries:**

This may be an indication of overripe fruit. For best quality, inspect blackberries carefully and use shortly after arrival.

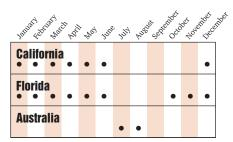
#### Green berries; caps attached:

Green berries or those with caps still attached are under-ripe and should not be used. Always inspect blackberries carefully upon arrival.

# **Blood Oranges**

## Availability

Some major production areas include:



NOTE: Another major production area is Europe.

## Variety/Type Descriptions

**Moro** – Primary variety grown domestically. Small to medium-sized round fruit with smooth or slightly pitted peel. Peel color is orange with red blush. Juicy pulp is burgundy red in color. Moro flavor is rich orange with a hint of raspberries. May be used fresh as an addition to salads, as a garnish, or as an ingredient in beverages, sauces, marmalades, and desserts.



## **Ordering Specifications**

#### **Common packaging:**

20-lb. <sup>1</sup>/<sub>2</sub>-cartons

#### **Grades:**

U.S. Fancy U.S. No. 1 U.S. Combination U.S. No. 2

NOTE: Additional grades are given to Florida fruit. Not all oranges are graded. Ungraded oranges are called "unclassified." Differences between grades are based primarily on external appearance.

## **Receiving and Inspecting**

Good quality blood oranges should be well shaped and exhibit thin, orange peels with some red blush. Blood oranges should be heavy for their size.

## **Storing and Handling**

#### Temperature/humidity recommendations for short-term storage of 7 days or less:

45-50 degrees F/7-10 degrees C 85-95% relative humidity

#### **Retail display tips:**

Water sprinkle: No Top ice: No

## Ethylene production/sensitivities:

Produces ethylene: Yes–low Sensitive to ethylene exposure: Yes

## **Storing tips:**

Store blood oranges in a well-ventilated area. Keep away from ethyleneproducing fruits, ripening rooms, and foods that absorb odors such as apples, eggs, butter, and cheese.



# Nutrition

Nutrition information for Blood Oranges is not available in the data bases used by PMA.

## Troubleshooting

## Pitted peel; discolored flesh:

These are indications of chill injury. To prevent chill injury, do not store blood oranges below 38 degrees F/3 degrees C.

## **Peel deterioration and decay:**

Exposure to ethylene may accelerate peel deterioration and increase susceptibility to decay. For best quality, keep blood oranges away from ethyleneproducing fruits and ripening rooms.


## Mold:

Blood oranges may show signs of mold if they are exposed to certain fungi and then stored in an area with warm temperatures and high humidity. To prevent mold from spreading, remove affected fruit and discard. Handle blood oranges with care to avoid injury and maintain short-term storage conditions of 45-50 degrees F/7-10 degrees C with 85-95% humidity.

# **Blueberries**

## **Availability**

Some major production areas include:



## Variety/Type Descriptions

## **Cultivated Northern Highbush** – Primary type grown for commercial

primary type grown for commercial production. Plump, juicy berries with a deep purple to blue-black skin color highlighted by a silvery sheen called "bloom."

# **Ordering Specifications**

## **Common packaging:**

12 6-oz. and 12 12-oz. dry pints Clamshells Cello bags 5- and10-lb. cartons

#### **Grades:**

U.S. No. 1

NOTE: Not all blueberries are graded. Ungraded berries are called "unclassified."

## **Sizes and Equivalents**

Extra Large – less than 90 berries per cup Large – 90-129 berries per cup Medium – 130-189 berries per cup Small – 190-250 berries per cup

# **Receiving and Inspecting**

Good quality blueberries should be firm, plump, and dry. They should be deep purple or blue-black in color with a silvery sheen or "bloom." Blueberries do not ripen after harvest; discard any green berries.

## **Storing and Handling**

#### Temperature/humidity recommendations for short-term storage of 7 days or less:

32-36 degrees F/0-2 degrees C 90-98% relative humidity

### **Retail display tips:**

Water sprinkle: No Top ice: No

## **Ethylene production/sensitivities:**

Produces ethylene: Yes–very low Sensitive to ethylene exposure: No

## **Storing tips:**

Store blueberry containers in a single layer in a well-ventilated area.

## Nutrition\*

Serving Size 1 cup Blueberries (145g)

Amount Per Serving	<u>% Daily Value</u>
Calories 80	
Calories from Fat 5	
Total Fat 0.5g	
Saturated Fat 0g	0%
Cholesterol Omg	0%
Sodium 10mg	0%
Total Carbohydrate 20g	
Dietary Fiber 4g	16%
Sugars 17g	
Protein 1g	
Vitamin A	
Vitamin C	30%
Calcium	0%
Iron	

\*These values have not been adopted or approved by FDA. They have been obtained from USDA's Handbook 8, or other databases developed by PMA and its members. While PMA believes use of non-FDA-approved data should not result in FDA regulatory action, such a result can never be assured. Consultation with company counsel is suggested before the data is used in conjunction with the marketing of specific products.



## Troubleshooting

## **Shriveling:**

Blueberries may lose moisture and shrivel if they are stored in an area with low humidity. For best quality, maintain humidity level of 90-98% during shortterm storage.

#### Tough-textured skin:

Exposing blueberries to high temperatures may cause skin texture to toughen. Maintain storage temperature of 32-36 degrees F/0-2 degrees C.

#### Loss of silver sheen or bloom; broken skins:

This may result from rough handling. For best quality, handle blueberries with care. Do not stack blueberry containers.

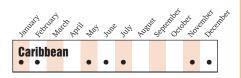
## Mold; leaking:

Blueberries may begin to show mold or leak (bleed) if exposed to fluctuating temperatures or if stored in an area with restricted air circulation. To prevent mold and leaking, keep storage temperatures constant and arrange blueberry containers in a single layer to promote adequate air circulation. To prevent the possibility of freeze damage, do not store blueberries below 30 degrees F/-1 degree C.

# **Breadfruit**

## Availability

A major production area includes:



## Variety/Type Descriptions

This oblong tropical fruit is harvested by hand when it is fully mature, but not necessarily ripe. Mature breadfruit have a dark green rind with light browning; segments on the rind are less angular and more smooth textured when ripe. As breadfruit ripens, the rind begins to yellow. The cream-colored flesh is mild flavored. The main variety is Whiteheart.

## **Ordering Specifications**

#### **Common packaging:**


Single layer packs of varying counts, ranging from 27-35 lbs. net weight.

**Grades:** 

No U.S. grades given.

## **Receiving and Inspecting**

Select firm, unscarred, clean fruit with a uniform shape and predominantly green rind. Fully yellow-skinned breadfruit is ready for immediate use and should not be stored. Naturally occurring latex that appears on the surface should be washed away.



## **Storing and Handling**

Temperature/humidity recommendations for short-term storage of 7 days or less: 55-65 degrees F/13-18 degrees C 85-95% relative humidity

## Retail display tips:

Water sprinkle: No Top ice: No

### **Ethylene production/sensitivities:**

Produces ethylene: Yes Sensitive to ethylene: Yes

### **Storing tips:**

Fully ripe breadfruit that is wrapped in thick (38-50 micrometers) polyethylene bags can be kept for ten days at 54 degrees F/12 degrees C. Colder temperatures will cause chill injury.

### **Preparation tips:**

Breadfruit can be eaten underripe as a vegetable or ripe as a fruit.

## Nutrition\*

Serving Size 1/4 Breadfruit (96g)

Amount Per Serving <u>%</u>	<u>6 Daily Value</u>
Calories 100	
Calories from Fat 0	
Total Fat Og	0%
Saturated Fat 0g	0%
Cholesterol Omg	0%
Sodium Omg	
Total Carbohydrate 26g	
Dietary Fiber 5g	19%
Sugars 3g	
Protein 1g	
Vitamin A	0%
Vitamin C	45%
Calcium	
Iron	

\*These values have not been adopted or approved by FDA. They have been obtained from USDA's Handbook 8, or other databases developed by PMA and its members. While PMA believes use of non-FDA-approved data should not result in FDA regulatory action, such a result can never be assured. Consultation with company counsel is suggested before the data is used in conjunction with the marketing of specific products.





## Troubleshooting

### Soft flesh:

This is an indication of chill injury. Breadfruit should not be stored below 54 degrees F/12 degrees C.


### Soft spots on the rind:

This may indicate bruising or damage done at harvest. Breadfruit is cut from trees and dropped into a net or by hand before being field packed. Fruit that falls to the ground may not show outward bruising, but flesh will be soft where injury occurred.

# Cantaloupe

## **Availability**

Some major production areas include:



## Variety/Type Descriptions

Several varieties are available for commercial production. General characteristics include a thick, creamy rind with yellow netting. Peach-colored flesh is aromatic and juicy with a sweet flavor.

## **Ordering Specifications**

## **Common packaging:**

40-lb. cartons  $1^{1}\!/_{\!\!\!\!}$  -bushel cartons/crates, and baskets

#### **Grades:**

U.S. Fancy U.S. No. 1 U.S. Commercial U.S. No. 2

NOTE: Not all cantaloupes are graded. Ungraded cantaloupes are called "unclassified." Differences between grades are based primarily on external appearance.

**Sizes:** 0 12 15 18

9-, 12-, 15-, 18-, and 23-count

## **Receiving and Inspecting**

A good quality cantaloupe should be well shaped with good netting or webbing over creamy-colored rind. Tip end should be smooth and slightly depressed. A ripe cantaloupe will have a distinctive aroma and the blossom end should yield to gentle pressure. Avoid shriveled or bruised fruit or cantaloupe with punctured or cracked rinds.

## **Storing and Handling**

#### Temperature/humidity recommendations for short-term storage of 7 days or less:

32-36 degrees F/0-2 degrees C 90-98% relative humidity

#### **Retail display tips:**

Water sprinkle: No Top ice: Ok

### **Ethylene production/sensitivities:**


Produces ethylene: Yes–medium Sensitive to ethylene exposure: Yes

## **Storing tips:**

If cantaloupes are going to be used in 1 or 2 days, they may be held at room temperature (68-72 degrees F/20-21 degrees C). Otherwise, they should be properly refrigerated.

## Handling tips:

Handle ripe cantaloupe with care to avoid bruising or damage.





# Nutrition\*

Serving Size 1/4 medium Cantaloupe (134g)

Amount Per Serving	<u>% Daily Value</u>
Calories 50	
Calories from Fat 0	
Total Fat Og	0%
Saturated Fat Og	
Cholesterol Omg	
Sodium 25mg	
Total Carbohydrate 13g.	
Dietary Fiber 1g	
Sugars 12g	
Protein 1g	
Vitamin A	100%
Vitamin C	80%
Calcium	
Iron	

\*These values are based on the proposal published by FDA in the Federal Register of March 20, 2002. While PMA believes that use of these data should not result in FDA regulatory action, such a result can never be assured. Consultation with Company counsel is suggested before the data is used in conjunction with the marketing of specific products.

## Troubleshooting

## Pitting; rind decay:

These are indications of chill injury. To prevent chill injury, do not store cantaloupe below 30 degrees F/-1 degree C.

## **Bruising:**

Bruising may result from rough handling. To prevent bruising, keep handling to a minimum; do not drop containers on floor.

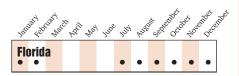
## **Deterioration of flesh:**

Flesh may begin to deteriorate if ripe cantaloupe is exposed to extreme fluctuations in temperature. To prevent deterioration, keep storage temperature constant.

# **Carambolas/Star Fruit**

## Availability

A major production area includes:



## Variety/Type Descriptions

Glossy yellow, egg-shaped fruit with 4 to 6 fins that produce star shapes when cut crosswise. Skin is smooth, waxy, and edible. Juicy, crisp flesh with a few seeds. Flavor ranges from slightly tart to sweet, depending on variety. Sweet varieties such as Arkin, Fwang Tung, and Thai may be eaten fresh. Tart varieties such as Golden Star, Thayer, and Star King are good for cooking and garnishes.

## **Ordering Specifications**

#### **Common packaging:**

- 7-lb. flats holding 16-, 20-, 25-, or 30count
- 20-lb. suitcases holding 60-, 72-, or 98count
- Clamshells holding 2 pieces of fruit (16 clamshells per box)

#### **Grades:**

No U.S. grades given.

## **Receiving and Inspecting**

Look for firm, shiny-skinned fruit that is yellow-green to yellow in color. Some browning along the fins is natural and does not affect fruit quality. Carambola is often shipped before it is completely ripe and may exhibit some green coloring.



## **Storing and Handling**

Temperature/humidity recommendations for short-term storage of 7 days or less: 45-50 degrees F/7-10 degrees C 85-95% relative humidity

## **Retail display tips:** Water sprinkle: No

Top ice: No

## Ethylene production/sensitivities:

Produces ethylene: Yes–very low Sensitive to ethylene exposure: No

### Handling tips:

Handle ripe fruit with care to avoid damage to fins.

## Nutrition\*

Serving Size 1 Carambola (127g)

Amount Per Serving	<u>% Daily Value</u>
Calories 40	
Calories from Fat 0	
Total Fat Og	
Saturated Fat 0g	
Cholesterol Omg	0%
Sodium Omg	0%
Total Carbohydrate 10g.	
Dietary Fiber 3g	14%
Sugars 7g	
Protein 1g	
Vitamin A	15%
Vitamin C	45%
Calcium	0%
Iron	

\*These values have not been adopted or approved by FDA. They have been obtained from USDA's Handbook 8, or other databases developed by PMA and its members. While PMA believes use of non-FDA-approved data should not result in FDA regulatory action, such a result can never be assured. Consultation with company counsel is suggested before the data is used in conjunction with the marketing of specific products.



## Troubleshooting

# Browning; increased susceptibility to decay:

Carambolas are sensitive to chill injury if stored below 41 degrees F/5 degrees C. For short-term storage of 7 days or less, store carambola at 45-50 degrees F/7-10 degrees C.

## **Bruised fins:**

Fins may become bruised if ripe fruit is handled roughly. For best quality, keep handling to a minimum.



# Cherimoyas

## Availability

Some major production areas include:



## Variety/Type Descriptions

Also known as Custard Apple. Heartshaped fruit with embossed-like, dull green skin. Pulp is creamy white with large black seeds. Cherimoya flavor is similar to a cross between banana, papaya, and pineapple. Pulp only is edible. May be eaten as is, sliced or cubed and added to fruit salads, or pureed and served as a dessert topping. Cherimoyas are ripe and ready to eat when they yield to gentle pressure.

## **Ordering Specifications**

#### **Common packaging:**

Single-layer tray packs holding various counts

**Grades:** No U.S. grades given.

## **Receiving and Inspecting**

Good quality cherimoyas should be wellshaped and free of bruises. Ripe fruit yields to gentle pressure. Size of cherimoyas does not affect quality.



## **Storing and Handling**

## Temperature/humidity recommendations for short-term storage of 7 days or less:

60-65 degrees F/16-18 degrees C 85-95% relative humidity

#### **Retail display tips:**

Water sprinkle: No Top ice: No

## Ethylene production/sensitivities:

Produces ethylene: Yes–very high Sensitive to ethylene exposure: Yes

#### **Storing tips:**

Store ripe cherimoyas at 45-50 degrees F/ 7-10 degrees C.

#### Handling tips:

Cherimoyas bruise easily; handle with care. Cherimoyas are ripe and ready to eat when they yield to gentle pressure.

## Nutrition\*

Serving Size 1/4 Cherimoya (137g)

Amount Per Serving	<u>% Daily Value</u>
Calories 130	
Calories from Fat 5	
Total Fat 0.5g	
Saturated Fat	(Not Available)
Cholesterol Omg	0%
Sodium Omg	
Total Carbohydrate 33g.	11%
Dietary Fiber 3g	13%
Sugars 18g	
Protein 2g	
Vitamin A	0%
Vitamin C	20%
Calcium	
Iron	

\*These values have not been adopted or approved by FDA. They have been obtained from USDA's Handbook 8, or other databases developed by PMA and its members. While PMA believes use of non-FDA-approved data should not result in FDA regulatory action, such a result can never be assured. Consultation with company counsel is suggested before the data is used in conjunction with the marketing of specific products.





## Troubleshooting

## **Bruising:**

Cherimoyas bruise easily from rough handling. Handle product with care; do not drop shipping containers on the floor.

### Brown discolored skin; moldy stem:

These are indications of overripe fruit. Always inspect cherimoyas carefully upon arrival and use or display ripe fruit immediately.

#### **Black discoloration of skin:**

This is an indication of chill injury. In severe chill injury cases, flesh may also turn black. To prevent chill injury, do not store cherimoyas below 45 degrees F/7 degrees C.

# **Cherries, Sweet**

# Availability

Some major production areas include:

Yah	Jary Feb	Dary Mar	in bai	1 Mai	1 2004	' Juliy	AUG	Jest Ger	eniber Octô	pet tot	Pece	nibe
Ca	lifo	rnia	1	•	•	•						
Or	ego	n			•	•	•					
W	ashi	ingt	on		•	•	•					
Ch	ile										•	

## Variety/Type Descriptions

**Bing** – Large firm cherry with mahogany skin and flesh; sweet rich flavor.

Chelan – Firm, round, heart-shaped fruit.

**Lambert** – Dark red, heart-shaped cherry with sweet rich flavor.

**Lapins** – Mahogany red cherry that exhibits excellent firmness and flavor.

**Rainier** – Firmly-textured cherry; golden skin with pink-red blush and clearcolored flesh. Sweet delicate flavor.

**Sweetheart** – Bright red, heart-shaped cherry with mild, sweet flavor and outstanding firmness.

## **Ordering Specifications**

#### **Common packaging:**

11- to 20-lb. cartons or lugs 32-lb. crates

#### **Grades:**

U.S. No. 1 U.S. Commercial

NOTE: Differences between grades are based primarily on external appearance. Individual growing areas may also set their own grades.

#### Sizes:

9, 9.5, 10, 10.5, 11, 11.5, and 12 row

## **Equivalents**

80 cherries = 2 cups pitted and sliced 1 pound cherries =  $1\frac{1}{2}$  cups juice

# **Receiving and Inspecting**

Look for cherries that are plump with firm, smooth, and brightly colored skins. Avoid cherries with blemishes, rotted or mushy skins. Avoid those that appear either hard and light-colored, or soft, shriveled, and dull. Good quality cherries should have green stems intact.

## **Storing and Handling**

Temperature/humidity recommendations for short-term storage of 7 days or less: 32-36 degrees F/0-2 degrees C 90-98% relative humidity

### **Retail display tips:**

Water sprinkle: No Top ice: No

### **Ethylene production/sensitivities:**

Produces ethylene: Yes-very low Sensitive to ethylene exposure: No

#### **Storing tips:**

Maintain high humidity while storing cherries. Keep separated from foods with strong odors.

#### Handling tips:

Cherries bruise easily; handle with care.

## Nutrition\*

Serving Size 1 cup Cherries (140g)

Amount Per Serving <u>% Daily Value</u>
Calories 90
Calories from Fat 5
Total Fat 0g 0%
Saturated Fat (Not Available)
Cholesterol Omg 0%
Sodium Omg 0%
Total Carbohydrate 23g 8%
Dietary Fiber 3g 12%
Sugars 20g
Protein 2g
Vitamin A
Vitamin C 15%
Calcium
Iron

\*These values are based on the proposal published by FDA in the Federal Register of March 20, 2002. While PMA believes that use of these data should not result in FDA regulatory action, such a result can never be assured. Consultation with Company counsel is suggested before the data is used in conjunction with the marketing of specific products.



## Troubleshooting

### **Pitted skin:**

Pitting is the result of damage caused by rough handling. To prevent pitting, keep handling to a minimum and do not dump cherries from shipping containers.

#### Shriveling; dry, dark stem:

These are indications of moisture loss due to low humidity. For best quality, maintain humidity level of 90-98% during storage.

#### Loss of flavor; dull color:

These are indications of age. For best quality, inspect cherries carefully upon arrival and use soon after receiving.

# Hard, light-colored cherries with dry, acidic flavor:


These are indications of immature fruit; do not use.



# Coconuts

## **Availability**

Some major production areas include:



NOTE: Other major production areas include Costa Rica, Honduras, and Jamaica.

## Variety/Type Descriptions

Round fruit with a hard, thick brown shell covered with hair-like fibers. White meat inside is slightly sweet with a moist and slightly crunchy texture. A milk-like liquid is contained in the cavity inside. White meat and liquid are edible.

## **Ordering Specifications**

#### **Common packaging:**

24- and 30-count box40- and 50-count sacks

#### **Grades:**

Coconuts imported from Puerto Rico are designated Puerto Rico No. 1 and Puerto Rico No. 2.



## **Receiving and Inspecting**

Choose coconuts that are heavy for their size and "slosh" when shaken. Avoid coconuts with cracks or that appear wet around the eyes. Coconuts may be treated with a wax coating or filmwrapped to help prevent moisture loss.

## **Storing and Handling**

#### Temperature/humidity recommendations for short-term storage of 7 days or less:

32-36 degrees F/0-2 degrees C 90-98% relative humidity

#### **Retail display tips:**

Water sprinkle: No Top ice: No

#### **Ethylene production/sensitivities:**

Produces ethylene: No Sensitive to ethylene exposure: No

## Nutrition\*

Serving Size 0.5 ounce Coconut (14g)

Amount Per Serving	<u>% Daily Value</u>
Calories 50	
Calories from Fat 45	
Total Fat 4.5g	
Saturated Fat 4g	21%
Cholesterol Omg	
Sodium Omg	
Total Carbohydrate 2g	
Dietary Fiber 1g	
Sugars 1g	
Protein Og	
Vitamin A	
Vitamin C	
Calcium	
Iron	

\*These values have not been adopted or approved by FDA. They have been obtained from USDA's Handbook 8, or other databases developed by PMA and its members. While PMA believes use of non-FDA-approved data should not result in FDA regulatory action, such a result can never be assured. Consultation with company counsel is suggested before the data is used in conjunction with the marketing of specific products.



## Troubleshooting

### Mold:

Coconuts may become moldy if they are exposed to warm, humid conditions. For best quality, store coconuts at 32-36 degrees F/0-2 degrees C.

### Weight loss; milk inside dries up:

These are indications of moisture loss. To prevent moisture loss, keep coconuts cold and maintain a high humidity level. Film-wrapping coconuts may also help prevent moisture loss.

#### **Cracked shells:**

Exposing coconuts to extreme temperature fluctuations may cause shells to crack. To prevent cracking, do not store coconuts below 26 degrees F/ -3 degrees C. Rough handling may also cause cracking of shells. Handle coconuts with care; do not drop shipping containers on the floor.

# **Cranberries**

## Availability

Some major production areas include:

2322	Jary Feb	LUDIA NOT	en le	1 Mar	, Inue	t Juli	MIG	et set	ember Octé	pet Aou	eniber Decer
M	assa	ach	usei	lts				•	•	•	
Ne	W.	Jers	ey					•	•		
Or	ego	n						•	•	•	
W	ash	ingt	on					•	•	•	
W	isco	onsi	n							•	

NOTE: Other major production areas include Maine and Canada.

## Variety/Type Descriptions

Small round and firm berries with deep red to red-maroon color, white flesh, and distinct, tart flavor. Cranberries may be used cooked or uncooked in sauces, relishes, and baked goods.

## **Ordering Specifications**

#### **Common packaging:**

18-lb. cartons holding 24 12-oz. poly bags 20-lb. bulk cartons

#### **Grades:**

U.S. No. 1



# **Receiving and Inspecting**

Choose cranberries that are clean, firm, and well colored. Avoid cranberries that appear shriveled, soft, or decayed.

## **Storing and Handling**

### Temperature/humidity recommendations for short-term storage of 7 days or less:

45-50 degrees F/7-10 degrees C 85-95% relative humidity

#### **Retail display tips:**

Water sprinkle: No Top ice: No

### **Ethylene production/sensitivities:**

Produces ethylene: No Sensitive to ethylene exposure: No

## Nutrition\*

Serving Size 1 cup Cranberries (95g)

Amount Per Serving <u>% Daily Value</u>
Calories 45
Calories from Fat 0
Total Fat 0g 0%
Saturated Fat 0g 0%
Cholesterol Omg 0%
Sodium Omg 0%
Total Carbohydrate 12g 4%
Dietary Fiber 4g16%
Sugars 8g
Protein Og
Vitamin A
Vitamin C 20%
Calcium 0%
Iron

\*These values have not been adopted or approved by FDA. They have been obtained from USDA's Handbook 8, or other databases developed by PMA and its members. While PMA believes use of non-FDA-approved data should not result in FDA regulatory action, such a result can never be assured. Consultation with company counsel is suggested before the data is used in conjunction with the marketing of specific products.





## Troubleshooting

### **Rubbery texture; red flesh:**

These are indications of chill injury. To prevent chill injury, do not store fresh cranberries below 36 degrees F/2 degrees C.

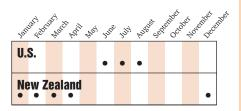
#### Softening; spoilage:

Rough handling may cause softening and spoilage of cranberries. Spoilage and shriveling may also occur if cranberries are held for extended periods of time, especially at temperatures above 50 degrees F/10 degrees C and/or humidity levels below 90%. For best quality, keep handling to a minimum and use or display cranberries soon after receiving.

# **Currants, Red/Black**

## **Availability**

Some major production areas include:



## Variety/Type Descriptions

**Red** – Tiny, glossy, semi-transparent, scarlet berries that grow on bushes. Commonly used fresh on salads, desserts, or eaten out of hand. Red currants are the signature flavor in Cumberland sauce.

**Black** – Deep purple, black berries generally used in jams, jellies, and liqueurs. Black currants have a highly characteristic aroma which provides the flavor for crème de cassis liqueur.

**White** – An albino form of the red currant. White currants have lower acidity levels, making them excellent to eat out of hand or use in salads and fruit cups.

## **Ordering Specifications**

**Common packaging:** 4/6-oz. packages

## **Receiving and Inspecting**

Fresh currants should be plump and firm. Avoid any broken fruit or leaking packages. Choose currants without hulls.

## **Storing and Handling**

#### Temperature/humidity recommendations for short-term storage of 7 days or less:

32-36 degrees F/0-2 degrees C 85-95% relative humidity

#### **Retail display tips:**

Water sprinkle: No Top ice: No

#### **Ethylene production/sensitivities:**

Produces ethylene: Yes–low Sensitive to ethylene: Yes–low



## Nutrition\*

Serving Size 1 cup Red Currants (112g)

Amount Per Serving	<u>% Daily Value</u>
Calories 60	
Calories from Fat 0	
Total Fat Og	0%
Saturated Fat Og	0%
Cholesterol Omg	0%
Sodium Omg	0%
Total Carbohydrate 15g.	
Dietary Fiber 5g	
Sugars 11g	
Protein 2g	
Vitamin A	
Vitamin C	80%
Calcium	
Iron	6%

\*These values have not been adopted or approved by FDA. They have been obtained from USDA's Handbook 8, or other databases developed by PMA and its members. While PMA believes use of non-FDA-approved data should not result in FDA regulatory action, such a result can never be assured. Consultation with company counsel is suggested before the data is used in conjunction with the marketing of specific products.

## Availability

Some major production areas include:

Yati	Jari Pebr	Dat A		i Mai	, Paule	t Juli	Ping	yst get	enibet Octô	pet Port	Dece Dece	mo
Ca	lifo	rnia	1				•	•	•	•	•	
Ch •	ina •	•	•	•	•	•	•	•	•	•	•	
ira ●	n.	•	•	•	•	•	•	•	•	•	•	
Pa	kis •	tan •	•	•	•				•	•	•	
Sa	udi	Ara	nbia				•	•	•	•	•	
Tu	nisi	a					•	•	•	•	•	

## Variety/Type Descriptions

**Deglet Noor** – Semi-dry, ambercolored date; medium-large size.

Halawy – Soft date with a sweet flavor.

Khadrawy – Soft, dark brown date.

**Zahidi** – Small, semi-dry date with egg shape and golden color.

## **Ordering Specifications**

#### **Common packaging:**

7-oz. plastic cups holding whole dates 8-oz. plastic cups holding pitted dates 15-lb. boxes

#### **Grades:**

Dates are subject to grade and size regulations through the Processed Products Inspection Service.



# **Receiving and Inspecting**

Good quality dates should be well colored and exhibit characteristics of the particular variety. Halawy and khadrawy varieties exhibit a soft texture; deglet noor and zahidi varieties are semi-dry and exhibit a firm texture. Avoid dates that show crystallization of sugars or physical defects such as insect damage.

## **Storing and Handling**

### Temperature/humidity recommendations for short-term storage of 7 days or less:

32-36 degrees F/0-2 degrees C 90-98% relative humidity

#### **Retail display tips:**

Water sprinkle: No Top ice: No

**Ethylene production/sensitivities:** Produces ethylene: No Sensitive to ethylene exposure: No

### **Storing tips:**

For long-term storage beyond 7 days, reduce humidity level to 65-70%.

## Nutrition\*

Serving Size 5 Dates (42g)

Amount Per Serving	<u>% Daily Value</u>
Calories 110	
Calories from Fat 0	
Total Fat Og	0%
Saturated Fat Og	
Cholesterol Omg	0%
Sodium Omg	0%
Total Carbohydrate 31g	g 10%
Dietary Fiber 3g	
Sugars 27g	
Protein 1g	
Vitamin A	
Vitamin C	
Calcium	
Iron	

\*These values have not been adopted or approved by FDA. They have been obtained from USDA's Handbook 8, or other databases developed by PMA and its members. While PMA believes use of non-FDA-approved data should not result in FDA regulatory action, such a result can never be assured. Consultation with company counsel is suggested before the data is used in conjunction with the marketing of specific products.



# Troubleshooting

#### **Discoloration; flavor loss; aroma loss:**

Dates may show discoloration or loss of flavor/aroma if stored in a warm area. Warm temperatures may also promote molding. For best quality, keep dates cold during storage. High humidity helps maintain preferred soft texture of dates; however, low temperatures are critical in maintaining flavor, aroma and general quality.

#### Sugaring on surface of dates:

Dates may exhibit a crystal-like sugar film resulting from exposure to warm temperatures and low humidity. Dates may also suffer moisture loss and shriveling if stored in a warm area with low humidity. For best quality, keep dates cold during storage (32-36 degrees F/0-2 degrees C and 90-98% humidity for 7 days or less).

# **Dried Fruits**

## **Availability**

505	Jary Feb	ruary Mar	en ne	1 410	<sup>3</sup> 3111	e sulla	PIDE	set set	ember Octô	pet Nove	Dece Dece	Til
Dr •	ied •	Apr	icot •	ts •	•	•	•	•	•	•	•	
Dr •	ied •	Fig:	s .	•	•	•	•	•	•	•	•	
Dr •	ied •	Pea	<b>ich</b> e	es	•	•	•	•	•	•	•	
Dr •	ied •	Pea	<b>rs</b>	•	•	•	•	•	•	•	•	
Dr •	ied •	Piu •	ms •	•	•	•	•	•	•	•	•	
Ra	isir •	IS	•	•	•	•	•	•	•	•	•	

## Variety/Type Descriptions

**Dried Apricots** – Varieties typically used for drying are Blenheim and Tilton.

**Dried Figs** – Calimyrna and Mission varieties are used for dried figs.

**Dried Peaches** – Freestone peaches are typically used for drying.

**Dried Pears** – Bartlett pears are typically used for drying.

**Dried Plums** – Dried plums used to be called prunes. Only specific plum varieties that will dry whole are used.

**Raisins** – Common types include natural seedless and golden seedless.

## **Ordering Specifications**

#### **Common packaging:**

Consumer cartons Film bags Plastic cups Bulk

**Grades:** 

No U.S. grades given.

## **Receiving and Inspecting**

Good quality dried fruits should be well colored. Avoid dried fruit that is darkened, moldy or insect damaged.

## **Storing and Handling**

Temperature/humidity recommendations for short-term storage of 7 days or less: 45-50 degrees F/7-10 degrees C

45-50 degrees F/7-10 degrees C 85-95% relative humidity

### **Retail display tips:**

Water sprinkle: No Top ice: No

#### **Ethylene production/sensitivities:**

Produces ethylene: No Sensitive to ethylene exposure: No

#### **Storage Tips:**

For long-term storage beyond 7 days, reduce humidity to 65-70%.

## Nutrition\*

#### **Dried Apricots**

Serving Size 12 halves Dried Apricot (42g)

Amount Per Serving	<u>% Daily Value</u>
Calories 110	
Calories from Fat 0	
Total Fat Og	
Saturated Fat Og	
Cholesterol Omg	0%
Sodium 0mg	
Total Carbohydrate 26g.	
Dietary Fiber 2g	
Sugars 18g	
Protein 2g	
Vitamin A	
Vitamin C	10%
Calcium	
Iron	10%

#### **Dried Figs**

Serving Size 2 Dried Figs (37g)

alue
0%
0%
0%
0%
8%
18%
0%
0%
4%
6%



#### **Dried Plums** Serving Size 5 Dried Plums (42g)

Amount Per Serving % Daily Value Calories 100
Calories from Fat 0
Total Fat 0g 0%
Saturated Fat Og 0%
Cholesterol Omg 0%
Sodium Omg 0%
Total Carbohydrate 26g 9%
Dietary Fiber 3g 12%
Sugars 18g
Protein 1g
Vitamin A 15%
Vitamin C 2%
Calcium 2%
Iron

#### Raisins

Serving Size 1/4 cup Raisins (41g)

Calories 120 Calories from Fat 0 Total Fat 0g
Total Fat Og0%Saturated Fat Og0%Cholesterol Omg0%Sodium Omg0%
Saturated Fat 0g         0%           Cholesterol 0mg         0%           Sodium 0mg         0%
Cholesterol Omg 0% Sodium Omg 0%
Sodium Omg 0%
Tatal Cambaharduata 22a 110/
Total Carbohydrate 33g11%
Dietary Fiber 2g7%
Sugars 27g
Protein 1g
Vitamin A 0%
Vitamin C 2%
Calcium 2%
Iron 4%

#### **Dried Peach**

Serving Size 3 halves Dried Peach (39g)

Amount Per Serving 9 Calories 90	<u>% Daily Value</u>
Calories from Fat 0	
Total Fat Og	0%
Saturated Fat Og	0%
Cholesterol Omg	0%
Sodium 0mg	0%
Total Carbohydrate 24g	
Dietary Fiber 3g	13%
Sugars 20g	
Protein 1g	
Vitamin A	15%
Vitamin C	
Calcium	
Iron	

#### **Dried Pear**

Serving Size 2 halves Dried Pear (35g)

<u>Amount Per Serving</u> Calories 90	<u>% Daily Value</u>
Calories from Fat 0	
outorroo nonirrat o	00/
Total Fat Og	
Saturated Fat 0g	
Cholesterol Omg	0%
Sodium Omg	0%
Total Carbohydrate 24g.	
Dietary Fiber 3g	11%
Sugars 18g	
Protein 1g	
Vitamin A	0%
Vitamin C	
Calcium	
Iron	4%

\*These values have not been adopted or approved by FDA. They have been obtained from USDA's Handbook 8, or other databases developed by PMA and its members. While PMA believes use of non-FDA-approved data should not result in FDA regulatory action, such a result can never be assured. Consultation with company counsel is suggested before the data is used in conjunction with the marketing of specific products.

## Troubleshooting

# Dark or brown discoloration; flavor loss; mold; insect damage:


These are signs of damage due to exposing dried fruits to high temperatures. For short-term storage of 7 days or less, store dried fruits at 45-50 degrees F/7-10 degrees C. For long-term storage, reduce humidity level to 65-70%.

# Sugaring on surface or in flesh of dried figs, dried plums, or raisins:

Storing figs, dried plums, or raisins in a warm area may cause sugar accumulation on the surface or in the flesh. For best quality, store dried figs, dried plums, and raisins between 45-50 degrees F/7-10 degrees C.

#### **Excessive drying:**

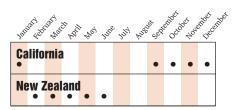
Storing dried fruits in a warm area with extremely low humidity may result in excessive drying. For best quality, maintain a relative humidity level of 85-95% for short-term storage of 7 days or less. For longer storage, reduce humidity level to 65-70%.



# Feijoas

## **Availability**

Some major production areas include:



## Variety/Type Descriptions

Also called Pineapple Guava. Ovalshaped fruit with thin, slightly bumpy skin. Skin color ranges from lime green to olive green. Creamy white flesh has a somewhat gritty or granular texture and contains tiny edible seeds. Feijoa flavor is similar to pineapple with a hint of spearmint. The flesh may be eaten uncooked (fruit salads, edible garnish) or cooked (stewed, jams, jellies). Feijoa skin is typically bitter in flavor and is generally not eaten.

## **Ordering Specifications**

#### **Common packaging:**

Single-layer tray packs holding various counts

#### **Grades:**

No U.S. grades given.

## **Receiving and Inspecting**

Good quality feijoas should be plump with lime green to olive green skin. Avoid product with blemishes or broken skin. Feijoas are ripe and ready to use when they give to gentle pressure.



## **Storing and Handling**

Temperature/humidity recommendations for short-term storage of 7 days or less: 45-50 degrees F/7-10 degrees C

45-50 degrees F/7-10 degrees C 85-95% relative humidity

### **Retail display tips:**

Water sprinkle: No Top ice: No

#### **Ethylene production/sensitivities:**

Produces ethylene: No Sensitive to ethylene: No

## Nutrition\*

Serving Size 3 Feijoas (150g)

Amount Per Serving % Daily Value
Calories 70
Calories from Fat 10
Total Fat 1g 2%
Saturated Fat 0g 0%
Cholesterol Omg 0%
Sodium Omg 0%
Total Carbohydrate 16g 5%
Dietary Fiber 6g 25%
Sugars 10g
Protein 2g
Vitamin A 0%
Vitamin C 50%
Calcium 2%
Iron

\*These values have not been adopted or approved by FDA. They have been obtained from USDA's Handbook 8, or other databases developed by PMA and its members. While PMA believes use of non-FDA-approved data should not result in FDA regulatory action, such a result can never be assured. Consultation with company counsel is suggested before the data is used in conjunction with the marketing of specific products.



## Troubleshooting

#### **Brown discoloration of skin:**

This is an indication of chill injury. In severe cases, flesh may discolor as well. To prevent chill injury, do not store feijoas below 41 degrees F/5 degrees C.





# Figs, Fresh

## Availability

A major production area includes:



NOTE: Another major production area is Arizona.

## Variety/Type Descriptions

**Calimyrna** – Large, pale-yellowskinned fig with nutty, sweet flavor. May be eaten fresh or cooked as an ingredient in chutney or preserves.

**Kadota** – Greenish-yellow skin; amber flesh.

**Mission** – Purple to black-skinned fig with pink flesh. May be eaten fresh or cooked.

# **Ordering Specifications**

**Common packaging:** Single or 2-layer tray packs

**Grades:** No U.S. grades given.

## **Receiving and Inspecting**

Fresh figs should be plump and fairly soft when ripe. Avoid figs that are damaged from rough handling.



## **Storing and Handling**

Temperature/humidity recommendations for short-term storage of 7 days or less: 32-36 degrees F/0-2 degrees C 90-98% relative humidity

**Retail display tips:** Water sprinkle: No Top ice: No

### **Ethylene production/sensitivities:**

Produces ethylene: Yes Sensitive to ethylene exposure: No

## **Storing tips:**

Fresh figs are very perishable; do not store longer than 7 days. Keep away from fruits and vegetables that are sensitive to ethylene and may be damaged by it.

#### Handling tips:

Fresh figs are delicate; handle with care.

## Nutrition\*

Serving Size 3 medium Figs (150g)

Amount Per Serving	<u>% Daily Value</u>
Calories 110	
Calories from Fat 0	
Total Fat Og	0%
Saturated Fat Og	
Cholesterol Omg	
Sodium Omg	
Total Carbohydrate 29g	
Dietary Fiber 5g	20%
Sugars 24g	
Protein 1g	
Vitamin A	
Vitamin C	
Calcium	6%
Iron	4%

\*These values have not been adopted or approved by FDA. They have been obtained from USDA's Handbook 8, or other databases developed by PMA and its members. While PMA believes use of non-FDA-approved data should not result in FDA regulatory action, such a result can never be assured. Consultation with company counsel is suggested before the data is used in conjunction with the marketing of specific products.



## Troubleshooting

#### Freeze damage:

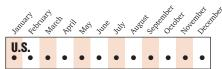
Fresh figs are susceptible to freeze damage. For best quality, do not store fresh figs below 28 degrees F/ -2 degrees C.

#### **External damage:**

Fresh figs are very delicate, especially when ripe and ready to eat. Rough handling may cause fresh ripe figs to burst. For best quality, keep handling to a minimum. Do not drop shipping containers on the floor.

# **Fresh-cut Fruits**

## Availability



## Variety/Type Descriptions

**Fruit Salad Mix** – blend of melon balls or chunks, grapes, and pineapple chunks

Grapes - proportioned clusters

Mango – slices

Melons - balls, chunks, slices

Papaya - slices

Pineapple - chunks, spears, wedges

## **Ordering Specifications**

#### **Common packaging:**

While specific packaging varies by supplier, some common types include:

#### **Consumer packs:**

Fruit salad mix/melons: Plastic containers and pouches; glass jars
Grapes: Pre-portioned: Loose-pack boxes
Mango and papaya slices: Glass jars
Pineapple: 12-, 16-, 40-, and 80-oz. film bags; 5-lb. plastic pouches

#### **Foodservice packs:**

Fruit salad mix/melons: Plastic containers and pouches; glass jars Grapes: Pre-portioned: Loose-pack boxes Pineapple: 5-lb. plastic pouches

#### **Grades:**

No mandatory U.S. grades given.

## **Receiving and Inspecting**

Fresh-cut fruits should be fresh and well colored. Avoid product that is discolored or slimy. Bags or containers should be intact. Avoid punctured or ripped containers. While fresh-cut fruits may be moist, they should not be wet. NOTE: Some fresh-cut fruits may extract juice during transportation resulting in some liquid in the bag or container. This is normal and does not affect overall quality of the fruit. Fresh-cut fruits should arrive cold. Warm product will deteriorate rapidly and valuable shelf life may be lost.

## **Storing and Handling**

## Temperature/humidity recommendations for short-term storage of 7 days or less:

32-36 degrees F/0-2 degrees C 90-98% relative humidity

#### **Retail display tips:**

Water sprinkle: No Top ice: No

#### **Ethylene production/sensitivities:**

Produces ethylene: No Sensitive to ethylene exposure: No


#### **Storing tips:**

Keep fresh-cut fruits cold during storage to help maintain freshness and shelf life.

#### Handling tips:

Handle fresh-cut containers with care to prevent punctures or rips. Always use good rotation practices; first items in should be used or displayed first. Pay attention to expiration and "sell by" dates as well as shelf life information stamped on individual packages or shipping containers, and use or display product accordingly. Discard product that is past its "sell by" or expiration date.

Retailers: Follow supplier guidelines for arranging fresh-cut packages during display to maintain proper air circulation.



## Nutrition

Refer to individual commodity pages for fresh cut fruit nutrition information.

## Troubleshooting

### Discoloration; slimy or wet product; foul odor:


These are indications of temperature abuse resulting from exposing fresh-cut items to warm temperatures. To maintain quality and shelf life, fresh-cut items must be kept cold at all times. Store fresh-cut fruit at 32-36 degrees F/ 0-2 degrees C and maintain a humidity level of 90-98%. Always pay attention to supplier "use by" recommendations and expiration dates.

NOTE: Fresh-cut fruits may extract juice during transportation resulting in some liquid in the bag or container. This is normal and should not affect the quality of the fruit.

# Gooseberries

# Availability

Some major production areas include:



## Variety/Type Descriptions

The grape-sized fruit of a spiny shrub native to Europe. Gooseberries may be light green, white, yellow, pink, deep crimson, or almost black. The most common variety found in the U.S. market is round, light green, and juicy. Gooseberries, a relative of the currant, are different from Cape Gooseberries which have a papery husk and tart, bitter flavor.

## **Ordering Specifications**

## Common packaging:

12-count

#### **Grades:** No U.S. grades given.

## **Receiving and Inspecting**

Look for plump berries with intact skin and no mold. Color should be consistent except for natural light-colored striations running from top to bottom.



## **Storing and Handling**

#### Temperature/humidity recommendations for short-term storage of 7 days or less: 32-34 degrees F/0-1 degree C

32-34 degrees F/0-1 degree C Relative humidity: 90-98%

## **Retail display tips:**

Water sprinkle: No Top ice: No

## Ethylene production/sensitivities:

Produces ethylene: Yes–low Produces ethylene: Yes–low

## Storing tips:

Gooseberries will keep in 32-34 degree F/0-1 degree C storage for up to two weeks. They may also be frozen after par-boiling in either whole form or as a puree.

## Nutrition\*

Serving Size 1 cup Gooseberries (150g)

Amount Per Serving 9	<u>% Daily Value</u>
Calories 70	
Calories from Fat 10	
Total Fat 1g	
Saturated Fat Og	0%
Cholesterol Omg	
Sodium Omg	
Total Carbohydrate 15g	
Dietary Fiber 6g	
Sugars 9g	
Protein 1g	
Vitamin A	
Vitamin C	
Calcium	4%
Iron	

\*These values have not been adopted or approved by FDA. They have been obtained from USDA's Handbook 8, or other databases developed by PMA and its members. While PMA believes use of non-FDA-approved data should not result in FDA regulatory action, such a result can never be assured. Consultation with company counsel is suggested before the data is used in conjunction with the marketing of specific products.



## Troubleshooting

Mold:

Gooseberries are susceptible to mold; keep dry and cool.



# Grapefruit

## **Availability**

Some major production areas include:

2300	Daty Febr	Dary Mar	in the	1 Ma	h yune	' SUIN	AUG	Jest Gert	ember octô	pet Aort	enhber Dece
Ar •	izor	1a/0	alii	orn	ia	•	•	•	•	•	•
Fic •	orid •	a	•	•	•			•	•	•	•
Te	xas	•	•	•					•	•	•

## Variety/Type Descriptions

NOTE: Grapefruit is usually classified as white or pink/red, and seeded or seedless. White and pink/red grapefruit are similar in flavor.

**Duncan** – Thin-skinned, juicy with white meat; contains a cluster of seeds in the center of the fruit.

**Flame** – Round, very smooth, thin rind, external red blush and dark red flesh, and few seeds.

**Golden** – Honey-colored meat, bright yellow skin, and few seeds.

**Marsh White** – Smooth, thin skin with white meat, and few seeds.

**Pink** – Reddish-pink meat, smooth, yellow rind with some pink tinge, and few seeds.

**Rio Red** – Fairly red meat with yellow rind, seedless.

**Ruby Red** – Red-tinged meat, smooth, yellow rind with some red blush, and few seeds.

**Star Ruby** – Deep red meat, yellow rind with red blush, seedless.



# **Ordering Specifications**

#### **Common packaging:**

- Arizona/California: 35-lb. cartons 17 ½-lb. cartons 10- to 12-lb. single-layer cartons
  - 5-, 8-, and 10-lb. bags

#### Florida:

4/5-bushel cartons 5-, 8-, 10- and 14-lb. bags Bins holding bulk and bagged product

Texas:

20- and 40-lb. cartons 5-, 8-, 10-, and 18-lb. bags Bins holding bulk or bagged fruit

#### **Grades:**

U.S. Fancy U.S. No. 1 U.S. No. 2 U.S. Combination U.S. No. 3

NOTE: Additional U.S. grades are given to Florida/Texas grapefruit. Not all grapefruit is graded. Ungraded grapefruit is called "unclassified." Differences between grades are based primarily on external appearance.

#### Sizes:

California: 27-, 32-, 36-, 40-, 48-, 56-, and 64-count

Florida: 27-, 32-, 36-, 40-, and 48-count

Texas: 23-, 27-, 32-, 36-, 40-, 48-, and 56-count

## **Equivalents**

1 medium grapefruit = 10-12 sections 1 medium grapefruit = 2/3 cup juice 1 medium grapefruit = 3-4 tablespoons grated peel

## **Receiving and Inspecting**

Look for grapefruit with smooth, blemish-free skins. It should be heavy for its size and well-shaped. Grapefruit may exhibit some regreening of the skin; this does not adversely affect internal fruit quality.





## **Storing and Handling**

### Temperature/humidity recommendations for short-term storage of 7 days or less:

45-50 degrees F/7-10 degrees C 85-95% relative humidity

### **Retail display tips:**

Water sprinkle: No Top ice: No

#### **Ethylene production/sensitivities:**

Produces ethylene: Yes–very low Sensitive to ethylene exposure: Yes

#### **Storing tips:**

Store grapefruit in a well-ventilated area.

#### Handling tips:

Keep cartons off the floor to prevent dampening from condensation of moisture in the room.

# Grapefruit

## Nutrition\*

Serving Size 1/2 medium Grapefruit (154g)

Amount Per Serving % Daily Value
Calories 60
Calories from Fat 0
Total Fat 0g 0%
Saturated Fat 0g 0%
Cholesterol Omg 0%
Sodium 0mg 0%
Total Carbohydrate 16g 5%
Dietary Fiber 6g 24%
Sugars 10g
Protein 1g
Vitamin A 15%
Vitamin C 110%
Calcium
Iron

\*Based on information published by FDA.

## Troubleshooting

# Pitting or browning of skin; watery breakdown of flesh:


These are indications of chill injury. To prevent chill injury, do not store grapefruit below 45 degrees F/ 7 degrees C.

#### Skin deterioration; flesh decay:

Exposure to ethylene may accelerate skin deterioration and increase grapefruit's susceptibility to decay. For best quality, keep grapefruit away from ethylene-producing fruits and ripening rooms.

#### Mold:

Grapefruit may show signs of mold if exposed to certain fungi and then stored at warm temperatures and high humidity. To prevent mold from spreading, remove affected fruit and handle grapefruit with care to avoid injury. Maintain short-term storage temperature of 45-50 degrees F/7-10 degrees C and a humidity level of 85-95%.




# Grapes

## **Availability**

Some major production areas include:

#### California:





#### Chile

Unite:										
January Feb	FUSIA Mat	in <sup>ba</sup>	1 May	' JUINE	July 1	ANG.	set set	eniber octé	pet Pove	Deces
Crims •			dles	<b>S</b> S						
Fanta	sy S	eed	lles	S						•
Flame	e Se	edi	ess							•
Periet •	tte									•
Red G	lob	e <b>.</b>	•							
Ribie	r 🖕	•								
Ruby	See	dle	SS							
Sugra	one	•								•
Thom	pso •	n Se	edl	ess						•

## Variety/Type Descriptions

#### Green:

**Calmeria** – Large, light green, elongated, seeded grape.

**Perlette Seedless** – Medium, light green color, nearly round, seedless grape.

**Sugraone** – Large, bright green, elongated, seedless grape.

**Thompson Seedless** – Medium to large, light green, cylindrical, seedless grape.

#### **Red:**

**Christmas Rose** – Large, dark red, oval, seeded grape.

**Crimson Seedless** – Medium-sized, blush-red, cylindrical, seedless grape.

**Emperor** – Large, dark red, oval, seeded grape.

**Flame Seedless** – Medium-sized, red, round, seedless grape.

**Red Globe** – Very large, red, round, seeded grape.



**Rouge** – Large, dark red, oval, seeded grape.

**Ruby Seedless** – Medium-sized, deep red, oval, seedless grape.

**Tudor Premium Red** – Large, red, oval, seedless grape.

#### **Blue-Black:**

**Autumn Royal** – Large, blue-black, oval, elongated, seedless grape.

**Beauty Seedless** – Medium-sized, bluish-black, oval, seedless grape.

**Fantasy Seedless** – Large, blue-black, oval, elongated, seedless grape.

**Marroo Seedless** – Medium to large, blue-black, nearly round, seedless grape.

**Niabell** – Medium, dark purple to black, round, seeded grapes.

**Ribier** – Large, dark blue-black, round seeded grape.

NOTE: Other grape varieties include Concord and Champagne.

# Grapes

## **Ordering Specifications**

#### **Common packaging:**

16- to 22-lb. cartons and lugs Containers holding pre-portioned bunched grapes

#### **Grades:**

U.S. Extra Fancy Table U.S. Fancy Table U.S. No. 1 Table U.S. Institutional Pack

NOTE: Not all grapes are graded. Ungraded grapes are called "unclassified."

## **Receiving and Inspecting**

Grape bunches should be well-colored with plump berries firmly attached to green pliable stems. Grapes should be consistent with the color and shape of the particular variety.

## **Storing and Handling**

#### Temperature/humidity recommendations for short-term storage of 7 days or less:

32-36 degrees F/0-2 degrees C 90-98% relative humidity

#### **Retail display tips:**

Water sprinkle: No Top ice: No

#### **Ethylene production/sensitivities:**

Produces ethylene: Yes–very low Sensitive to ethylene exposure: Yes

## Storing tips:

Maintain adequate air circulation during storage. Keep grapes away from ethylene-producing fruits and ripening rooms.

## Nutrition\*

Serving Size <sup>3</sup>/<sub>4</sub> cups Grapes (126g)

Amount Per Serving % Daily Value
Calories 90
Calories from Fat 0
Total Fat 0g 0%
Saturated Fat (Not Available)
Cholesterol Omg 0%
Sodium 15mg 1%
Total Carbohydrate 23g 8%
Dietary Fiber 1g 4%
Sugars 20g
Protein Og
Vitamin A
Vitamin C 2%
Calcium 2%
Iron

\*These values are based on the proposal published by FDA in the Federal Register of March 20, 2002. While PMA believes that use of these data should not result in FDA regulatory action, such a result can never be assured. Consultation with Company counsel is suggested before the data is used in conjunction with the marketing of specific products.

# Troubleshooting

### Shatter:

Detachment of berries from the cluster is called shatter. Shatter increases with rough or excessive handling. Shatter can be reduced by gentle handling and maintaining recommended temperature and relative humidity levels.

### **Moisture:**

Never wash grapes in preparation for the display. The natural protective layer created by the grapes, called bloom, will be removed. This allows for dehydration or water loss to occur. Once the bloom is removed, it dramatically increases the grape's susceptibility to mold and decay.

### Air circulation:

Grape lugs should be kept away from air blasts. Moving air has a drying effect on grapes. The rate of drying is directly related to the velocity of air.

### **Ethylene gas:**

Table grapes are not sensitive to ethylene. However, exposure to ethylene may be a secondary factor in shatter. Reduce the effects of ethylene exposure by maintaining cold temperatures and good air movement.

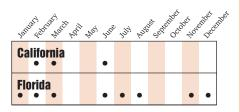
#### **Odor sensitivity:**

Never store odorous products with grapes; they absorb odors.

# Guavas

## **Availability**

Some major production areas include:



## Variety/Type Descriptions

Round to oblong-shaped fruit with light green to yellow edible skin. Flesh may be white, yellow, salmon, or red and contains tiny edible seeds. When ripe, guavas exhibit a distinct fruity aroma and sweet flavor. Guavas may be used cooked or uncooked.

### **Ordering Specifications**

#### **Common packaging:**

Single-layer tray packs Bulk cartons of various weights

**Grades:** No U.S. grades given.

### **Receiving and Inspecting**

Good quality guavas should be firm and free of bruises or decay. Ripe guavas should exhibit a fragrant aroma.



## **Storing and Handling**

Temperature/humidity recommendations for short-term storage of 7 days or less: 45 50 degrees E/7 10 degrees C

45-50 degrees F/7-10 degrees C 85-95% relative humidity

#### **Retail display tips:**

Water sprinkle: No Top ice: No

#### **Ethylene production/sensitivities:**

Produces ethylene: Yes Sensitive to ethylene exposure: Yes

### Nutrition\*

Serving Size 1 Guava (90g)

Amount Per Serving % Daily Value
Calories 45
Calories from Fat 5
Total Fat 0.5g 1%
Saturated Fat 0g 0%
Cholesterol Omg 0%
Sodium 0mg 0%
Total Carbohydrate 11g 4%
Dietary Fiber 5g19%
Sugars 5g
Protein 1g
Vitamin A 15%
Vitamin C 280%
Calcium 2%
Iron

\*These values have not been adopted or approved by FDA. They have been obtained from USDA's Handbook 8, or other databases developed by PMA and its members. While PMA believes use of non-FDA-approved data should not result in FDA regulatory action, such a result can never be assured. Consultation with company counsel is suggested before the data is used in conjunction with the marketing of specific products.



### Troubleshooting

#### **Increased decay:**

This is an indication of chill injury. To prevent chill injury, do not store guavas below 45 degrees F/7 degrees C.

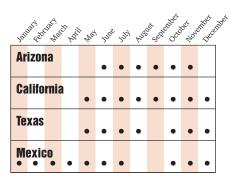
#### **Accelerated ripening:**

Guavas are sensitive to ethylene; exposure to the gas may cause accelerated ripening which is indicated by flesh softening and skin color changes from green to yellow. To prevent accelerated ripening, keep guavas away from ethylene-producing fruits and ripening rooms.

# **Honeydew Melons**

# Availability

Some major production areas include:



# Variety/Type Descriptions

Honeydew melons are characterized by a large, round shape and smooth, creamy yellow rind. Flesh is light green, juicy, and sweet. Orange-fleshed honeydew is also available; flavor is similar to cantaloupe.

### **Ordering Specifications**

#### **Common packaging:**

30-lb. cartons 2/3-cartons

#### **Grades:**

U.S. No. 1 U.S. Commercial U.S. No. 2

#### Sizes:

4-, 5-, 6-, 8-, 9-, 10-, and 12-count

### **Receiving and Inspecting**

Choose honeydew melons that are heavy for their size and well-shaped. Ripe honeydew melons are characterized by a creamy yellow rind, light green, juicy flesh, and a slightly soft blossom end. Honeydews are picked while they are still firm which is characterized by a whiter rind color with slight green tinge and a hard blossom end. (However, all honeydew melons should have a soluble solids content of 10% before they are harvested to ensure good flavor.) Firm melons may be softened by holding at room temperature.

## Storing and Handling

Temperature/humidity recommendations for short-term storage of 7 days or less: 60-65 degrees F/16-18 degrees C

60-65 degrees F/16-18 degrees C 85-95% relative humidity

#### **Retail display tips:**

Water sprinkle: No Top ice: No

#### **Ethylene production/sensitivities:**

Produces ethylene: Yes–medium Sensitive to ethylene exposure: Yes

#### **Storing tips:**

Riper honeydew melons may be stored at 45-50 degrees F/7-10 degrees C. Exposing firm honeydew melons to ethylene gas can help promote softening and color change from green to creamy yellow.

#### Handling tips:

Handle ripe honeydew melons with care to avoid bruising. Do not drop shipping containers on the floor.

### Nutrition\*

Serving Size <sup>1</sup>/10 medium Honeydew Melon (134g)

Amount Per Serving % Daily Valu	
Calories 50	
Calories from Fat 0	
Total Fat Og	0%
Saturated Fat Og	0%
Cholesterol Omg	
Sodium 35mg	
Total Carbohydrate 13g	4%
Dietary Fiber 1g	
Sugars 12g	
Protein 1g	
Vitamin A	
Vitamin C	45%
Calcium	0%
Iron	

\*Based on information published by FDA.



# Troubleshooting

# Pitted rind; reddish-tan discoloration of flesh; failure to ripen:


These are indications of chill injury. To prevent chill injury, do not store honeydews below 45 degrees F/ 7 degrees C.

#### Decay; flesh softening; off flavor:

This may be an indication of age or product that was held for an extended period of time. These symptoms may not appear until after honeydew is taken out of storage and held at room temperature. For best quality, inspect honeydews carefully and use ripe product shortly after receiving.

#### **Bruising:**

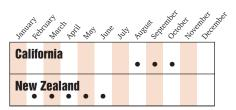
Honeydew melons may bruise if handled roughly. Handle melons with care; do not drop shipping containers on the floor.



# **Horned Melons**

# Availability

Some major production areas include:



## Variety/Type Descriptions

Small, oval-shaped melon with goldenyellow, spiked rind. Pulp is bright green with a jelly-like consistency and contains small edible white seeds. Pulp only is edible. Flavor of horned melon is a subtle combination of cucumber, banana, and lime. Horned melon is used uncooked. May be halved and served alone or as a dessert topping.

### **Ordering Specifications**

#### **Common packaging:**

Single-layer tray packs

**Grades:** No U.S. grades given.

### **Receiving and Inspecting**

Good quality horned melons should have yellow rinds; avoid melons with split or cracked rinds.



# **Storing and Handling**

#### Temperature/humidity recommendations for short-term storage of 7 days or less:

45-50 degrees F/7-10 degrees C 85-95% relative humidity

#### **Retail display tips:**

Water sprinkle: No Top ice: No

#### Ethylene production/sensitivities:

Produces ethylene: Yes–very low Sensitive to ethylene exposure: Yes

#### **Storing tips:**

Keep horned melons away from ethylene-producing fruits and ripening rooms.

#### Handling tips:

Handle horned melons with care to prevent bruising.

### Nutrition

Nutrition information for Horned Melons is not available in the data bases used by PMA.



### Troubleshooting

#### **Bruised or damaged rinds:**

Horned melons are susceptible to bruised or damaged rinds. To prevent bruising, handle melons with care. Store and display fruit in a single layer; do not stack.

# Pitted rind; water-soaked spots; softening:

These are indications of chill injury. To prevent chill injury, do not store horned melons below 45 degrees F/7 degrees C.


#### Accelerated yellowing; softening:

Horned melons are sensitive to ethylene; exposure to the gas may cause accelerated yellowing and softening. To prevent accelerated yellowing and softening, keep horned melons away from ethylene-producing fruits and ripening rooms.

# Kiwifruit

# Availability

Some major production areas include:



## Variety/Type Descriptions

**Hayward** – Predominant variety available. Plump, oblong fruit with thin, brown, fuzzy skin. Flesh is emerald green with tiny, edible, black seeds; flavor is mild and sweet.

**Gold Kiwifruit** – Smooth-skinned, more oblong in shape with a hard, pointed crown at one end. Interior flesh is golden yellow with black seeds. Flavor is more tropical, milder, and sweeter than green kiwifruit.

# **Ordering Specifications**

#### **Common packaging:**

Single-layer tray packs 3-layer tray packs Volume-fill containers 20-pound bags Loose-fill bins

#### **Grades:**

California: U.S. Fancy U.S. No. 1 U.S. No. 2

New Zealand: Class 1

Differences between grades are based primarily on external appearance.

#### Sizes:

25-, 27-, 28-, 30-, 33-, 36-, 39-, 42-, 45-, 46-, and 49-count

# **Receiving and Inspecting**

Kiwifruit should be plump with no wrinkles or signs of exterior damage. Unripe fruit will be firm to the touch; ripe fruit will give to gentle pressure.

### **Storing and Handling**

#### Temperature/humidity recommendations for short-term storage of 7 days or less:

32-36 degreesF/0-2 degrees C 90-98% humidity

#### **Retail display tips:**

Water sprinkle: No Top ice: No

#### **Ethylene production/sensitivities:**

Produces ethylene: Unripe: Yes–low Ripe: Yes–high

#### Sensitive to ethylene exposure:

Unripe: Yes Ripe: Yes

#### **Storing tips:**


Unripe kiwifruit is extremely sensitive to ethylene; exposure will accelerate softening and other physiological disorders.

### Nutrition\*

Serving Size 2 medium Kiwifruit (148g)

Amount Per Serving	<u>% Daily Value</u>
Calories 100	
Calories from Fat 10	
Total Fat 1g	
Saturated Fat	
Cholesterol Omg	0%
Sodium 0mg	0%
Total Carbohydrate 24g.	
Dietary Fiber 4g	16%
Sugars 16g	
Protein 2g	
Vitamin A	
Vitamin C	
Calcium	
Iron	

\*Based on information published by FDA.




# Troubleshooting

#### **Bruised or broken skin:**

Ripe kiwifruit may exhibit bruised or broken skin if handled roughly. Keep handling to a minimum and do not drop shipping containers on the floor.

#### Softening; shriveling; mold:

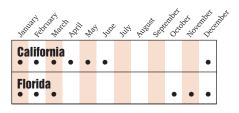
These are signs of spoilage due to accelerated ripening from exposure to ethylene gas. To prevent premature ripening, particularly in unripe kiwifruit, keep product away from ethyleneproducing fruits and ripening rooms.



# Kumquats

# Availability

Some major production areas include:



# Variety/Type Descriptions

Small oblong fruit with golden-orange peel. Flesh contains tiny white seeds. Kumquats are completely edible. Peel is sweet-tart; flesh is juicy and tart. Kumquats may be used cooked or uncooked. Can be used for preserves, marmalades, sauces, snacks, and garnishes.

# **Ordering Specifications**

#### **Common packaging:**

5-lb. bags 10-lb. bulk cartons

NOTE: Kumquats may be shipped with leaves and stems attached.

Grades:

No U.S. grades given.



# **Receiving and Inspecting**

Good quality kumquats should be firm and well-colored. Avoid fruit that is soft or shriveled.

### **Storing and Handling**

#### Temperature/humidity recommendations for short-term storage of 7 days or less:

45-50 degrees F/7-10 degrees C 85-95% relative humidity

#### **Retail display tips:**

Water sprinkle: No Top ice: No

#### **Ethylene production/sensitivities:**

Produces ethylene: No Sensitive to ethylene exposure: No

## Nutrition\*

Serving Size 7 Kumquats (133g)

Amount Per Serving <u>% Daily Value</u>
Calories 80
Calories from Fat 0
Total Fat 0g 0%
Saturated Fat 0g 0%
Cholesterol Omg 0%
Sodium 10mg 0%
Total Carbohydrate 22g 7%
Dietary Fiber 9g 35%
Sugars (Not Available)
Protein 1g
Vitamin A
Vitamin C 80%
Calcium 6%
Iron

\*These values have not been adopted or approved by FDA. They have been obtained from USDA's Handbook 8, or other databases developed by PMA and its members. While PMA believes use of non-FDA-approved data should not result in FDA regulatory action, such a result can never be assured. Consultation with company counsel is suggested before the data is used in conjunction with the marketing of specific products.



### Troubleshooting


#### **Chill injury:**

Kumquats are susceptible to chill injury if stored at low temperatures. To prevent chill injury, do not store below 41 degrees F/ 5 degrees C.

# Lemons

# Availability

Some major production areas include:



NOTE: Other major production areas include Florida, Texas, Australia, and New Zealand.

## Variety/Type Descriptions

Primary varieties are Eureka and Lisbon. Both have smooth, firm skins, juicy flesh, and few seeds. Other noted varieties include Bearss, Avon, Harney and Villafranco.

**Meyer** – Much sweeter than ordinary lemons. They have an attractive appearance, with yellowish-orange rind which is smooth, soft, and thin. The pulp is usually a dark yellow color, very juicy and tender.

# **Ordering Specifications**

#### **Common packaging:**

40-lb. cartons 10-lb. mini-pack cartons 8-lb. consumer cartons 2-, 3-, and 5-lb. bags

Meyer lemon: 10-lb. and 18-lb. bulk containers

#### **Grades:**

U.S. No. 1 U.S. Export No. 1 U.S. Combination U.S. No. 2

#### Sizes:

75-, 95-, 115-, 140-, 165-, 200-, and 235-count

# **Equivalents**

6 medium lemons = 1 cup juice 1 medium lemon = 3 tablespoons juice 1 medium lemon = 3 tablespoons grated peel

### **Receiving and Inspecting**

Lemons should be firm, heavy for size, and have thin smooth skins. Ripe lemons should also have a pleasant citrus fragrance. Avoid lemons with bruised, discolored, or wrinkled skins.

### **Storing and Handling**

#### Temperature/humidity recommendations for short-term storage of 7 days or less:

45-50 degrees F/7-10 degrees C 85-95% relative humidity

#### **Retail display tips:**

Water sprinkle: No Top ice: No

#### **Ethylene production/sensitivities:**


Produces ethylene: Yes–very low Sensitive to ethylene exposure: Yes

#### **Storing tips:**

Maintain adequate air ventilation during storage. Keep cartons off the floor to help prevent dampening of boxes from condensation of moisture in the room. Store lemons away from foods with strong odors and ethylene-producing fruits.

Meyer lemons will keep for up to 20 days if refrigerated.





### Nutrition\*

Serving Size 1 medium Lemon (58g)

<u>Amount Per Serving</u> Calories 15	<u>% Daily Value</u>
Calories from Fat 0	
Total Fat Og	0%
Saturated Fat Og	0%
Cholesterol Omg	0%
Sodium 5mg	
Total Carbohydrate 5g	
Dietary Fiber 1g	
Sugars 1g	
Protein Og	
Vitamin A	
Vitamin C	40%
Calcium	
Iron	0%

 $^{*}\mathrm{Based}$  on information published by FDA.

# Troubleshooting

#### Skin deterioration; flesh decay:

Exposure to ethylene may accelerate skin deterioration and increase lemon's susceptibility to decay. For best quality, keep lemons away from ethyleneproducing fruits and ripening rooms.

#### Pitting of skin; interior discoloration; loss of juice:

These are indications of chill injury. To prevent chill injury, do not store lemons below 45 degrees F/7 degrees C.

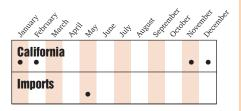
#### Decay or mold; shortened shelf life:

Storing lemons at high temperatures may promote product decay and shorten shelf life. For best quality, maintain short-term storage temperatures of 45-50 degrees F/ 7-10 degrees C. Decay may also result from cuts or scratches caused by rough handling. Handle lemons with care; do not drop shipping containers on the floor. To prevent mold from spreading, remove affected product immediately.

# Limequats

### **Availability**

Some major production areas include:



### Variety/Type Descriptions

A cross between a kumquat and lime, limequats are slightly smaller than a Mexican lime, have a smooth rind, and vary in color from light to deep yellow. Limequats are as juicy and acidic as limes, but with a sweet, aromatic rind.

### **Ordering Specifications**

**Common packaging:** 10-lb. bulk packs

# **Receiving and Inspecting**

Select smooth, glossy fruit that is firm and heavy for its size.

### **Storing and Handling**

#### Temperature/humidity recommendations for short-term storage of 7 days or less:

45-50 degrees F/7-10 degrees C 85-95% relative humidity

#### **Retail display tips:**

Water sprinkle: No Top ice: No

#### **Ethylene production/sensitivities:**

Produces ethylene: Yes–low Sensitive to ethylene: Yes–very low

#### **Storing tips:**

Will keep for two days at room temperature and in the refrigerator for up to two weeks.

### **Nutrition**

Nutrition information for Limequats is not available in the data bases used by PMA.



### Troubleshooting


#### **Shriveled skin:**

Avoid fruit with shriveled skin. This is an indication of aged fruit.



# Availability

Some major production areas include:



# Variety/Type Descriptions

**Key/Mexican** – Thin-skinned fruit with yellow-green color and sweet-tart flavor.

**Persian/Tahiti** – Thin, smooth, and shiny skin; brilliant green color and sweet-tart flavor.

# **Ordering Specifications**

#### **Common packaging:**

10-lb. cartons 40-lb. cartons

#### **Grades:**

U.S. No. 1 U.S. Combination U.S. No. 2

NOTE: Not all limes are graded. Ungraded limes are called "unclassified." Differences between grades are based primarily on external appearance.

#### Sizes:

28-, 36-, 42-, 48-, 54-, 63-, and 72-count

### **Equivalents**

1 medium lime = 2 tablespoons juice 1 medium lime = 2 teaspoons grated peel

# **Receiving and Inspecting**

Limes should be heavy for their size and firm with smooth, shiny skins. Persian/ Tahiti limes are bright green in color; Key/Mexican limes are more yellowgreen. Avoid limes that are light in weight, shriveled, spongy, or significantly discolored.

### **Storing and Handling**

#### Temperature/humidity recommendations for short-term storage of 7 days or less:

45-50 degrees F/7-10 degrees C 85-95% relative humidity

#### **Retail display tips:**

Water sprinkle: No Top ice: No

#### **Ethylene production/sensitivities:**

Produces ethylene: Yes–very low Sensitive to ethylene exposure: Yes

#### **Storing tips:**

Store limes in a well-ventilated area and away from direct sunlight. Keep cartons off the floor to prevent boxes from becoming damp.

#### Handling tips:

Handle limes with care to avoid bruising and internal decay.

### Nutrition\*

Serving Size 1 medium Lime (67g)

Amount Per Serving <u>% Daily Val</u>	
Calories 20	
Calories from Fat 0	
Total Fat Og	
Saturated Fat Og	0%
Cholesterol Omg	0%
Sodium 0mg	0%
Total Carbohydrate 7g	
Dietary Fiber 2g	
Sugars Og	
Protein Og	
Vitamin A	0%
Vitamin C	35%
Calcium	0%
Iron	0%

\*Based on information published by FDA.



# Troubleshooting

#### Pitting or discoloration of skin:

This is an indication of chill injury. To prevent chill injury, do not store limes below 45 degrees F/7 degrees C.

#### Skin deterioration; decay:

Limes are sensitive to ethylene; exposure to the gas may cause skin deterioration and increase the fruit's susceptibility to decay. To prevent damage from ethylene, keep limes away from ethylene-producing fruits and ripening rooms.

#### Shriveling; loss of juice:

Low humidity may cause limes to lose moisture. For best quality, maintain humidity level of 85-95%.

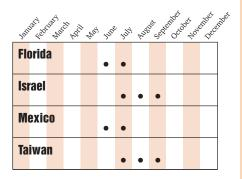
#### Pebbly brown or black skin:

This is an indication of bruising or decay caused by rough handling. Always handle limes with care; do not drop shipping containers on the floor.

# **Longans and Lychees**

# Availability

Some major production areas include:



### Variety/Type Descriptions

**Longan** – Round fruit that ranges in size from an olive to a plum. Fruit is covered by a thin, light brown shell. Pulp is juicy and translucent with a single large seed. Pulp texture is similar to a grape. Pulp only is edible; may be eaten fresh or cooked.

**Lychee** – Small round fruit covered by a thin, bumpy red to brown-colored shell. Pulp is gray-white and translucent with a single large seed. Pulp texture is similar to a grape. Pulp only is edible; sweet flavor is similar to grapes or cherries. May be eaten fresh or cooked.

### **Ordering Specifications**

**Common packaging:** 10-lb. bulk cartons

**Grades:** No U.S. grades given.

# **Receiving and Inspecting**

Look for heavy fruits. Avoid longans and lychees with cracked shells or those that are shriveled.



## **Storing and Handling**

#### Temperature/humidity recommendations for short-term storage of 7 days or less:

32-36 degrees F/0-2 degrees C 90-98% relative humidity

#### **Retail display tips:**

Water sprinkle: No Top ice: No

#### Ethylene production/sensitivities:

Produces ethylene: Yes–very low Sensitive to ethylene exposure: No

#### **Storing tips:**

To delay moisture loss and color change from red to brown, store lychees in a perforated plastic bag; keep humidity level high.

#### Handling tips:

Longans and lychees should not be peeled until just before they are served.

### Nutrition\*

#### Longans

Serving Size (cups unknown)Longan (140g)

Amount Per Serving % Daily Value
Calories 80
Calories from Fat 0
Total Fat 0g 0%
Saturated Fat (Not Available)
Cholesterol Omg 0%
Sodium Omg 0%
Total Carbohydrate 21g 7%
Dietary Fiber 2g 6%
Sugars 19g
Protein 2g
Vitamin A 0%
Vitamin C 200%
Calcium 0%
Iron



**Lychees** Serving Size 15 Lychees (144g)

Amount Per Serving Calories 100	<u>% Daily Value</u>
Calories from Fat 5	
Total Fat 0.5g	
Saturated Fat Og	
Cholesterol Omg	
Sodium Omg	
Total Carbohydrate 24g.	
Dietary Fiber 2g	
Sugars 22g	
Protein 1g	
Vitamin A	0%
Vitamin C	170%
Calcium	0%
Iron	

\*These values have not been adopted or approved by FDA. They have been obtained from USDA's Handbook 8, or other databases developed by PMA and its members. While PMA believes use of non-FDA-approved data should not result in FDA regulatory action, such a result can never be assured. Consultation with company counsel is suggested before the data is used in conjunction with the marketing of specific products.

### Troubleshooting

#### **Discoloration; decay:**

These are indications of chill injury. To prevent chill injury, do not store longans or lychees below 32 degrees F/ 0 degrees C.

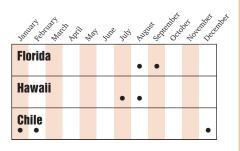
#### **Shriveling:**

Longans and lychees may lose moisture and shrivel if they are stored in an area with low humidity. To prevent moisture loss, maintain humidity level of 90-98%. Rough handling causing cracks in the skin may also lead to moisture loss and shriveling. Handle fruit with care; do not drop shipping containers on the floor.

# Loquats

# Availability

Some major production areas include:



# Variety/Type Descriptions

Round to slightly pear-shaped fruit; size similar to apricot. Yellow-orange skin with creamy to orange flesh with a single large seed. Loquat flavor is sweet and slightly acidic; similar to a cross between cherries, plums, and grapes. Texture is firm and juicy. Loquats may be eaten fresh or cooked. Although loquat skin is edible, peeling may be necessary if skin is quite fuzzy.

# **Ordering Specifications**

#### **Common packaging:**

Single-layer tray packs Bulk cartons

#### **Grades:**

No U.S. grades given.

### **Receiving and Inspecting**

Good quality loquats should be firm, free of any green color, and exhibit a sweet aroma.

# **Storing and Handling**

Temperature/humidity recommendations for short-term storage of 7 days or less: 32-36 degrees F/0-2 degrees C

90-98% relative humidity

#### **Retail display tips:**

Water sprinkle: No Top ice: No

#### **Ethylene production/sensitivities:**

Produces ethylene: Yes–very low Sensitive to ethylene exposure: No

#### Handling tips:

Loquats bruise easily and turn brown; handle with care.

### Nutrition\*

Serving Size 9 medium Loquats (144g)

Amount Per Serving	<u>% Daily Value</u>
Calories 70	
Calories from Fat 0	
Total Fat Og	
Saturated Fat Og	
Cholesterol Omg	
Sodium Omg	0%
Total Carbohydrate 17g.	
Dietary Fiber 2g	10%
Sugars 9g	
Protein 1g	
Vitamin A	45%
Vitamin C	
Calcium	
Iron	

\*These values have not been adopted or approved by FDA. They have been obtained from USDA's Handbook 8, or other databases developed by PMA and its members. While PMA believes use of non-FDA-approved data should not result in FDA regulatory action, such a result can never be assured. Consultation with company counsel is suggested before the data is used in conjunction with the marketing of specific products.



# Troubleshooting

#### **Bruising:**

Loquats bruise easily. To prevent bruising, keep handling to a minimum; do not drop shipping containers on the floor.

# Internal browning; weight loss; shriveling:

These are indications of damage caused by exposure to warm temperatures. For best quality, maintain storage temperature of 32-36 degrees F/0-2 degrees C.

#### Water-soaked and soft spots:

These are symptoms of freeze damage. To prevent freeze damage, do not store loquats below 30 degrees F/-1 degree C.

# **Mamey Sapotes**

## **Availability**

A major production area includes:



### Variety/Type Descriptions

Oval fruit with rough brown skin. Pink to salmon-colored flesh contains a single pit. Flesh only is edible; sweet flavor and smooth texture. A ripe mamey yields to gentle pressure. May be used fresh in fruit salads or pureed and used as an ingredient in beverages or frozen desserts.

### **Ordering Specifications**

#### **Common packaging:**

7- and 18-lb. cartons holding various counts.

#### **Grades:**

No U.S. grades given.

### **Receiving and Inspecting**

Choose firm fruit. Avoid damaged, bruised, or shriveled fruit. Mameys soften quickly and will give to gentle pressure when ready to use.



### **Storing and Handling**

#### Temperature/humidity recommendations for short-term storage of 7 days or less:

Unripe: 60-65 degrees F/16-18 degrees C 85-95% relative humidity Ripe: 45-50 degrees F/7-10 degrees C 85-95% relative humidity

#### **Retail display tips:**

Water sprinkle: No Top ice: No

#### **Ethylene production/sensitivities:**

Produces ethylene: Yes Sensitive to ethylene exposure: Yes

#### **Handling tips:**

Mameys are susceptible to bruising; handle fruit with care.

### Nutrition

Nutrition information for Mamey Sapote is not available in the data bases used by PMA.



### Troubleshooting

#### **Bruising:**

Mameys are susceptible to bruising; handle fruit with care and do not drop shipping containers on the floor.


# Water-soaked or soft spots; increased decay:

These are indications of chill injury. To prevent chill injury, do not store mameys below 45 degrees F/7 degrees C.

# Mandarins/Tangerines/Tangelos/Tangors

# Availability

Some major production areas include:



NOTE: Another major production area includes Japan.

### Variety/Type Descriptions

#### **Mandarins:**

**Afourer** – Oblate, medium sized fruit. Deep orange-colored skin. Easy to peel with an intensely rich flavor. Virtually seedless.

**Clementine** – There are numerous clementine varieties. Most offer a deep orange-colored skin which is easy to peel and an orange interior with virtually no seeds (seediness dependent on variety).

**Pixie** – A cross between a King mandarin and Dancy mandarin, fruit are small, firm, sweet, and juicy with a bumpy pale orange to yellowish-orange rind; short broad neck. They are easily peeled and almost always seedless. Also called a Pixie tangerine. Fruit should have a dull orange color and feel plump, uniform, and slightly soft to the touch.



**Satsuma** – Light orange (with some green) skin; easy to peel. Medium orange interior with no seeds; mild, sweet flavor.

#### **Tangerines:**

**Dancy** – Pebbly, red-orange skin; easy to peel. Deep orange interior with some seeds; sweet, mellow flavor.

**Fairchild** – Pebbly, deep orange skin; easy to peel. Bright orange interior with some seeds.

**Honey** – Smooth, yellow-orange skin; easy to peel. Deep orange interior with some seeds; sweet, rich flavor.

**Sunburst** – Smooth skin, deep red orange; easy to peel. Deep orange juicy interior with some seeds.

#### Tangelos (cross between a grapefruit and a tangerine):

**Minneola** – Large fruit with knob-like formation at the stem end. Deep redorange skin with a texture that ranges from smooth to slightly pebbled. Bright orange interior with few, if any, seeds and tart-sweet flavor.


**Orlando** – Flat, round, and rather large fruit with orange, slightly pebbled, tight-fitting skin. Light orange interior with few seeds.

# Tangor (cross between a mandarin and an orange):

**Royal** – Resembles an orange with rounder and larger shape than other tangerines. Deep, red-orange slightly rough skin; easy to peel. Light orange interior with some seeds; spicy, tartsweet flavor.

**Temple** – Medium-large fruit, averaging about 2<sup>3</sup>/<sub>4</sub> - 3 inches in diameter. The fruit is slightly flattened in shape and may have a short, wrinkled neck. Rind color at maturity is a deep reddish-orange. The flesh is a mild orange color. Seeds usually number between 15 and 20 per fruit.





## **Ordering Specifications**

#### **Common packaging:**

Arizona/California: 28- and 40-lb. cartons 5- and 8-lb. specialty cartons 3- and 5-lb. bags

Pixie: 18-lb. bulk containers

Florida:

43-lb. 4/5-bushel cartons 30-lb. ½-bushel cartons 3-, 4-, and 5-lb. bags

#### **Grades:**

Fancy Choice

Differences between grades are based primarily on external appearance.

NOTE: The above grades apply to all mandarins/tangerines/tangelos/tangors. Additional grades are given to Florida fruit.

#### Sizes:

California/Arizona: Medium, large, jumbo, mammoth, colossal, and super colossal

#### Florida:

64-, 80-, 100-, 120-, 150-, and 176count per 43-lb. carton

# Mandarins/Tangerines/Tangelos/Tangors

### **Equivalents**

5 medium Pixie mandarins = approximately 2 cups or 16 oz.

### **Receiving and Inspecting**

Look for fruit with peel color and texture that is characteristic of the particular variety. A good quality mandarin should also be heavy for its size. Avoid fruit with soft spots, water-soaked spots, or mold.

### **Storing and Handling**

#### Temperature/humidity recommendations for short-term storage of 7 days or less:

45-50 degrees F/7-10 degrees C 85-95% relative humidity

Pixie mandarin: 45-48 degrees F/7-8 degrees C

#### **Retail display tips:**

Water sprinkle: No Top ice: No

#### **Ethylene production/sensitivities:**

Produces ethylene: Yes–very low Sensitive to ethylene exposure: Yes

#### **Storing tips:**

Keep mandarins, tangerines, tangelos, and tangors away from ethyleneproducing fruits and ripening rooms.

#### **Handling tips:**

Handle fruit with care to prevent bruising. Do not drop containers on floor or dump fruit.



### Nutrition

#### Tangerine\*

Conting	Cino 1	modium	Tongorino	$(100_{c})$
Jei villg	PITC 1	meulum	Tangerine	(1028)

Amount Per Serving <u>% Daily Value</u>
Calories 50
Calories from Fat 5
Total Fat 0.5g 1%
Saturated Fat (Not Available)
Cholesterol 0mg 0%
Sodium 0mg 0%
Total Carbohydrate 13g 4%
Dietary Fiber 3g 12%
Sugars 8g
Protein 1g
Vitamin A 0%
Vitamin C 50%
Calcium 4%
Iron

\*These values are based on the proposal published by FDA in the Federal Register of March 20, 2002. While PMA believes that use of these data should not result in FDA regulatory action, such a result can never be assured. Consultation with Company counsel is suggested before the data is used in conjunction with the marketing of specific products.

#### Mandarin\*\*

Serving Size 1 medium Mandarin (84g)

Amount Per Serving	<u>% Daily Value</u>
Calories 35	
Calories from Fat 0	
Total Fat Og	0%
Saturated Fat Og	0%
Cholesterol Omg	0%
Sodium Omg	0%
Total Carbohydrate 9g	
Dietary Fiber 2g	
Sugars 7g	
Protein 1g	
Vitamin A	15%
Vitamin C	45%
Calcium	
Iron	

#### Tangelo\*\*

Serving Size 1 medium Tangelo (96g)

Amount Per Serving	<u>% Daily Value</u>
Calories 45	
Calories from Fat 0	
Total Fat Og	
Saturated Fat Og	
Cholesterol Omg	
Sodium Omg	
Total Carbohydrate 11g	
Dietary Fiber 2g	
Sugars 9g	
Protein 1g	
Vitamin A	
Vitamin C	
Calcium	
Iron	

\*\*These values have not been adopted or approved by FDA. They have been obtained from USDA's Handbook 8, or other databases developed by PMA and its members. While PMA believes use of non-FDA-approved data should not result in FDA regulatory action, such a result can never be assured. Consultation with company counsel is suggested before the data is used in conjunction with the marketing of specific products.

### **Troubleshooting**

#### Soft, spongy texture; increased decay:

These are indications of chill injury and old fruit. To prevent chill injury, do not store fruit below 38 degrees F/ 3 degrees C.

#### **Decay; loss of flavor:**

This is an indication of age. For best quality, inspect fruit carefully upon arrival; do not hold for extended periods of time.

#### **Bruising:**

Mandarins, tangerines, tangelos, and tangors are susceptible to bruising if handled roughly. To prevent bruising, keep handling to a minimum; do not drop containers on floor or dump fruit.

#### **Deterioration of flesh:**

Deterioration may occur if fruit is stored at high temperature. For best quality, store at 45-50 degrees F/7-10 degrees C.

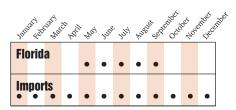
#### Accelerated deterioration of peel; increased incidence of decay:

These are indications of damage caused by exposure to ethylene. For best quality, keep fruit away from ethyleneproducing fruits and ripening rooms.

# Mangoes

# Availability

Some major production areas include:



# Variety/Type Descriptions

Primary varieties include Tommy Atkins and Keitt. Other varieties include Ataulfo, Hayden, Kent, and Van Dyke. Round to oval fruit; similar to pear in size. Juicy yellow-orange flesh surrounds a flat seed. Thin skin turns from green to yellow-green or yellow with red blush as the fruit ripens. Ripe mangoes yield to gentle pressure and emit a fruity aroma.

### **Ordering Specifications**

#### **Common packaging:**

Single-layer tray packs 40-lb. cartons

#### **Grades:**

No U.S. grades given.

#### Sizes:

6-, 10-, 12-, 14-, 16-, 18-, and 20-count

### **Receiving and Inspecting**

Choose mangoes that are well shaped and free of bruises or blemishes. Unripe mangoes should be fairly firm with green skin. Ripe mangoes should give to gentle pressure; skin color should range from greenish-yellow to yellow with red blush, depending on the specific variety. Avoid shriveled or discolored mangoes or those with soft spots.



## **Storing and Handling**

#### Temperature/humidity recommendations for short-term storage of 7 days or less:

Ripe: 45-50 degrees F/7-10 degrees C 85-95% relative humidity For ripening: 55-70 degrees F/ 13-21 degrees C 85-95% relative humidity

#### **Retail display tips:**

Water sprinkle: No Top ice: No

#### **Ethylene production/sensitivities:**

Produces ethylene: Yes–medium Sensitive to ethylene exposure: Yes

#### Handling tips:

Handle mangoes with care to avoid bruising or damaging the fruit; do not drop shipping containers on the floor.

### Nutrition\*

Serving Size 1/2 Mango (103g)

Amount Per Serving	<u>% Daily Value</u>
Calories 70	
Calories from Fat 0	
Total Fat Og	0%
Saturated Fat Og	
Cholesterol Omg	0%
Sodium Omg	0%
Total Carbohydrate 18g	6%
Dietary Fiber 2g	
Sugars 15g	
Protein 1g	
Vitamin A	80%
Vitamin C	50%
Calcium	
Iron	0%

\*These values have not been adopted or approved by FDA. They have been obtained from USDA's Handbook 8, or other databases developed by PMA and its members. While PMA believes use of non-FDA-approved data should not result in FDA regulatory action, such a result can never be assured. Consultation with company counsel is suggested before the data is used in conjunction with the marketing of specific products.



# Troubleshooting

# Accelerated softening or ripening of fruit:

Mangoes are sensitive to ethylene; exposure to the gas may cause premature softening or ripening of the fruit. To prevent premature softening or ripening, keep unripe mangoes away from ethylene-producing fruits or ripening rooms.

#### Pitting or gray discoloration of skin; uneven ripening:

These are indications of chill injury. Chill injury may also result in poor flavor. To prevent chill injury, do not store mangoes below 50 degrees F/10 degrees C.

#### **Ripening:**

- Hayden: turns yellow, with an orange or red blush when ripe.
- Tommy Atkins: turns red or yellow when ripe.
- Kent: turns yellow or remains green when ripe, with a few hints of color.
- Keitt: stays green when ripe, and may have a slight yellow blush.
- Ataulfo: remains yellow when ripe.

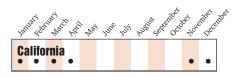
Source: Fresh Produce Association of the Americas



# Melogolds

# Availability

A major production area includes:



# Variety/Type Descriptions

A cross between a pummelo and a white grapefruit, melogolds can be over 6" in diameter. They have a smooth, yellowgreen rind. Flavor is slightly less sweet than a pummelo.

### **Ordering Specifications**

#### **Common packaging:** 14-count cartons

**Grades:** Choice Fancy

### **Receiving and Inspecting**

Melogolds should be aromatic with a firm rind that is bright yellow.

# **Storing and Handling**

#### Temperature/humidity recommendations for short-term storage of 7 days or less:

Store at 47-48 degrees F/8 degrees C 75-85% relative humidity

#### **Retail display tips:**

Water sprinkle: No Top ice: No

#### Ethylene production/sensitivities:

Produces ethylene: Yes—very low Sensitive to ethylene exposure: Yes

#### **Storing tips:**


Store melogolds in a well-ventilated area away from ethylene-producing fruits and ripening rooms.

#### Handling tips:

Keep cartons off the floor to prevent dampening from condensation of moisture in the room.

### **Nutrition**

Nutrition information for Melogolds is not available in the data bases used by PMA.




### Troubleshooting

#### Pitting or browning of skin; watery breakdown of flesh:

These are indications of chill injury. To prevent chill injury, do not store melogolds below 47 degrees F/ 8 degrees C.

#### Skin deterioration; flesh decay:

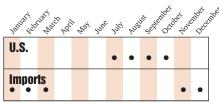
Exposure to ethylene may accelerate skin deterioration and increase melogold's susceptibility to decay. For best quality, keep melogolds away from ethylene-producing fruits and ripening rooms.





# Melons

### Availability



## Variety/Type Descriptions

**Casaba** – Large, round melon with yellow, slightly ridged rind. Creamy white flesh with sweet, juicy flavor.

**Crenshaw** – Large melon with round base and slightly pointed stem end. Smooth golden-green rind with goldenpink to creamy flesh; mild sweet flavor.

**Juan Canary** – Oblong-shaped melon with yellow rind. Creamy white flesh with sweet flavor.

**Persian** – Globular-shaped melon with mottled green and yellow rind. Pinkorange flesh with sweet, delicate flavor.

**Santa Claus** – Oblong-shaped melon with mottled green and yellow rind. Light green flesh with sweet flavor.

# **Ordering Specifications**

**Common packaging:** 30-lb. cartons

**Grades:** No U.S. grades given.

### **Receiving and Inspecting**

A good quality melon should be heavy for its size, well shaped, and exhibit rind and flesh colors that are characteristic of its variety. Most ripe melons will be fragrant and slightly soft at the blossom end.

# **Storing and Handling**

#### Temperature/humidity recommendations for short-term storage of 7 days or less:

60-65 degrees F/16-18 degrees C 85-95 % relative humidity

Juan Canary: 45-50 degrees F/ 7-10 degrees C 85-95% relative humidity

#### **Retail display tips:**

Water sprinkle: No Top ice: No

#### **Ethylene production/sensitivities:**

Produces ethylene: Yes Sensitive to ethylene exposure: Yes

#### **Storing Tips:**

Riper melons may be stored at 45-50 degrees F/7-10 degrees C.

#### **Handling Tips:**

Handle ripe melons with care to avoid bruising or damage.

### Nutrition\*

Serving Size 1/10 Casaba Melon (164g)

Amount Per Serving	<u>% Daily Value</u>
Calories 45	
Calories from Fat 0	
Total Fat 0g	0%
Saturated Fat Og	0%
Cholesterol Omg	0%
Sodium 20mg	
Total Carbohydrate 10g	
Dietary Fiber 1g	
Sugars 9g	
Protein 1g	
Vitamin A	
Vitamin C	
Calcium	0%
Iron	4%

\*These values have not been adopted or approved by FDA. They have been obtained from USDA's Handbook 8, or other databases developed by PMA and its members. While PMA believes use of non-FDA-approved data should not result in FDA regulatory action, such a result can never be assured. Consultation with company counsel is suggested before the data is used in conjunction with the marketing of specific products.



# Troubleshooting

#### Pitting of rind; decay; failure to ripen:

These may be indications of chill injury. To prevent chill injury, do not store melons below 45 degrees F/7 degrees C.

#### Decay; flesh softening; off flavor:

These may be indications of age or product that was held for an extended period of time. Often these symptoms will not appear until after melons are taken out of storage and held at room temperature. For best quality, inspect melons carefully and display or use shortly after receiving.

#### **Bruising:**

Melons may become bruised from rough handling. For best quality, handle fruit with care and do not drop shipping containers on the floor.

# Melons

### **Varieties**



Crenshaw:



Juan Canary:



Persion:



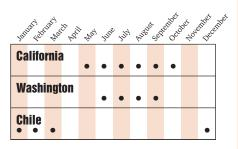
Santa Claus:





# Availability

Some major production areas include:



### Variety/Type Descriptions

August Red – Large size; skin is solid red.

**Fantasia** – Medium to large size; primarily red skin.

**Firebrite** – Medium size; creamy skin with a bright red blush.

July Red – Large size; skin has some red blush.

**Mayglo** – Small size; yellow flesh with a red blush.

**May Grand** – Small to medium size; skin has a maroon-red blush.

**Red Diamond** – Medium to large size; golden skin with a bright red blush.

**Red Jim** – Large size; skin has a deep red blush.

**September Red** – Medium to large size; skin has some red blush.

**Spring Red** – Medium size; creamy skin with a bright red blush.

**Summer Bright** – Medium to large size; skin has a red blush.

NOTE: When stored at 32 degrees F/0 degrees C, nectarine varieties differ in their average post-harvest life as follows:

- Early-season varieties (before July 1) 6 weeks
- Mid-season varieties (July-August) 4 weeks
- Late-season varieties (September and beyond) – 2 weeks

# **Ordering Specifications**

#### **Common packaging:**

Single-layer tray packs 2-layer tray packs 25-lb. volume-fill boxes

#### **Grades:**

U.S. Fancy U.S. Extra No. 1 U.S. No. 1 U.S. No. 2

NOTE: Not all nectarines are graded. Ungraded nectarines are called "unclassified."

#### Sizes:

48-, 56-, 64-, 72-, 80-, 88-, 96-, and 108-count

### **Equivalents**

- 1-lb. fresh nectarines = 3 medium nectarines
- 1-lb. fresh nectarines = 2 cups sliced
- 1-lb. fresh nectarines =  $1\frac{3}{4}$  cups diced
- 1-lb. fresh nectarines =  $1\frac{1}{2}$  cups pureed

### **Receiving and Inspecting**

Good quality nectarines should be plump and well-colored with smooth, unblemished skins. Avoid shriveled or rotting nectarines.



### **Storing and Handling**

#### Temperature/humidity recommendations for short-term storage of 7 days or less:

32-36 degrees F/0-2 degrees C 90-98% relative humidity

#### **Retail display tips:**

Water sprinkle: No Top ice: No

#### **Ethylene production/sensitivities:**

Produces ethylene: Yes–high (Unripe fruit produces less ethylene.) Sensitive to ethylene exposure: Yes; ethylene promotes ripening (softening).

#### **Storing tips:**

Do not store unripe nectarines between 36-46 degrees F/2-8 degrees C. This may cause chill injury and promote internal breakdown of the fruit (mealy texture, browning, and poor flavor).

To ripen nectarines, hold at 55-70 degrees F/13-21 degrees C. Store nectarines away from drafts to prevent dehydration and shriveling.

#### Handling tips:

Nectarines bruise easily; handle with care.

# **Nectarines**

### Nutrition\*

Serving Size 1 medium Nectarine (140g)

Amount Per Serving % Daily Value
Calories 70
Calories from Fat 5
Total Fat 0g 0%
Saturated Fat (Not Available)
Cholesterol 0mg 0%
Sodium 0mg 0%
Total Carbohydrate 17g 6%
Dietary Fiber 1g 4%
Sugars 13g
Protein 1g
Vitamin A 8%
Vitamin C 15%
Calcium 0%
Iron

\*These values are based on the proposal published by FDA in the Federal Register of March 20, 2002. While PMA believes that use of these data should not result in FDA regulatory action, such a result can never be assured. Consultation with Company counsel is suggested before the data is used in conjunction with the marketing of specific products.

### Troubleshooting

#### **Bruised skin or flesh:**

Nectarines may bruise from rough handling. To prevent bruising, keep handling to a minimum; do not drop shipping containers on the floor.

#### **Shriveling:**

Nectarines may lose moisture and shrivel if they are exposed to drafts. To maintain good quality, keep nectarines at a relative humidity of 85-95% during transport and storage.

#### Flesh browning; lack of juice; poor flavor; failure to ripen:

These are indications of chill injury. To ripen nectarines, store at 55-70 degrees F/13-21 degrees C. Otherwise, store ripe fruit at 32-36 degrees F/0-2 degrees C.

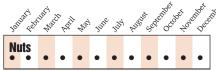
#### **Flesh breakdown:**

This is an indication of freeze injury. Flesh breakdown does not appear until after fruit thaws. To prevent freeze injury, do not store nectarines below 30 degrees F/-1 degree C.





### Availability



Some major production areas include:

#### Almonds: California

Brazil Nuts: Brazil

- Filberts: Oregon, Washington, and Turkey
- Macadamia Nuts: California, Australia, Guatemala, Hawaii, South Africa
- **Peanuts:** Alabama, Georgia, North Carolina, Oklahoma, Virginia
- Pecans: Georgia, New Mexico, Texas, Mexico

Pistachios: California, Turkey

#### Walnuts: California

NOTE: Other major production areas include Florida and South Carolina.



# Variety/Type Descriptions

Almond – The predominant variety in California is Nonpariel; others include Butte, Carmel, Fritz, Mission, Monterey, Neplus, and Price. Tear drop-shaped, cinnamon-brown kernel with medium to light brown shell. Almonds are available as in-shell, whole shelled, sliced, slivered, diced, and chopped.

**Brazil Nut** – Solid white kernel with three-sided dark brown, rough shell.

**Filbert** – Also called hazelnut. Small amber kernel with acorn-shaped brownish-orange, smooth shell.

**Macadamia Nut** – Marble-sized and golden-brown, macadamia nuts have an extremely hard shell. The meat is creamy, buttery, and sweet.

**Mixed Nuts** – Mixture of in-shell nuts including Almonds, Brazil Nuts, Filberts, Pecans, and Walnuts.

**Peanut** – Varieties include Virginia, Spanish, Valencia, and Runner. Small, oval-shaped kernel with light brown to pinkish-red paper cover. Hour-glassshaped shell usually holds 2 to 3 kernels, depending on the variety. Peanuts are available in-shell, shelled, or roasted.

**Pecan** – Medium-brown kernel with oval, light brown shell.

**Pistachio** – Small oval-shaped, thin tan shell that is split open at one end; kernel inside is greenish-tan. Some pistachios may be dyed red. Pistachios are available in-shell or shelled, salted or unsalted, and raw.

**Walnut** – Varieties include Eureka, Franquette, Hartley, and Payne. Hard, golden-yellow shell with slightly rough texture. Kernel inside ranges in color from extra light amber to amber. Walnuts are available in-shell, shelled as whole, half kernels, chopped, and in diced kernels of various sizes.



### **Ordering Specifications**

#### **Common packaging:**

In-shell nuts:

Bulk cartons of various weights Peanuts: Polypropulene tote bags and mesh bags

In-shell pistachios are available in cello packages and jars of various weights.

Shelled nuts:

Cans, cello packages, and jars of various weights Peanuts: Bulk cartons, tote bags, and burlap bags

#### **Grades:**

Almonds (in-shell): U.S. No. 1 U.S. No 1 Mixed U.S. No. 2 U.S. No. 2 Mixed

Almonds (shelled): U.S. Fancy U.S. Extra No. 1 U.S. No. 1 U.S. Select Sheller Run U.S. Standard Sheller Run U.S. No. 1 Whole and Broken U.S. No. 1 Pieces

Brazil Nuts (in-shell): U.S. No. 1

Mixed Nuts (in-shell almonds, Brazil nuts, filberts, pecans, walnuts): U.S. Extra Fancy U.S. Fancy U.S. Commercial or U.S. Select

Peanuts (in-shell Virginia): U.S. Jumbo Hand Picked U.S. Fancy Hand Picked Peanuts (shelled Spanish): U.S. No. 1 Spanish U.S. Spanish Splits U.S. No. 2 Spanish

Peanuts (shelled Virginia): U.S. Extra Large Virginia U.S. Medium Virginia U.S. No. 1 Virginia U.S. Virginia Splits U.S. No. 2 Virginia

Peanuts (shelled Runner): U.S. No. 1 Runner U.S. Runner Splits U.S. No. 2 Runner

Pistachios (in-shell): U.S. Fancy U.S. Extra No. 1 U.S. No. 1 U.S. Select

Pistachios (shelled): U.S. Fancy U.S. Extra No. 1 U.S. No. 1

Walnuts (in-shell): U.S. No. 1 U.S. No. 2 U.S. No. 3

Walnuts (shelled): U.S. No. 1 U.S. Commercial

NOTE: Not all nuts are graded. Ungraded nuts are called "unclassified."

#### Sizes:

Pistachios: Colossal = Less than 18 per ounce Extra Large = 18-20 per ounce Large = 21-25 per ounce Medium = 26-30 per ounce Small = More than 30 per ounce

### **Receiving and Inspecting**

Avoid nuts with moldy or rancid kernels.

In-shell nuts should be clean and free of severely damaged or cracked shells.

NOTE: Pistachio shells are naturally split open at one end.

Macademia nut shells should be smooth and light brown. Avoid shells with black spots or other blemishes. If shelled, macadamia nuts should smell fresh and show no signs of rancidity.

Peanuts must meet USDA specifications with regard to grading, foreign material, moisture, and aflotoxin.

### **Storing and Handling**

#### Temperature/humidity recommendations for short-term storage of 7 days or less:

32-36 degrees F/0-2 degrees C 90-98% relative humidity (if nuts are packaged in moisture-proof containers)

Macademia nuts: 55-60 degrees F/12-15 degrees C

NOTE: Reduce relative humidity to 60-65% for bulk nuts.

#### **Retail display tips:**

Water sprinkle: No Top ice: No

#### **Ethylene production/sensitivities:**

Produces ethylene: No Sensitive to ethylene exposure: No

#### **Storing tips:**

Nuts absorb moisture from the air easily and become soggy. Nuts stored in bulk containers should be frequently rotated for optimum freshness. Nuts absorb odors easily; keep away from foods with strong odors.

Store nuts in a well-ventilated area; keep shipping containers off the floor to prevent moisture absorption. Shelled nuts are more perishable than in-shell nuts.

### 57 Produce Marketing Association

### Nutrition\*

#### **Dried Almonds**

Serving Size 1 ounce Dried Almond (28g)

Calories 160         Calories from Fat 130         Total Fat 14g       22%         Saturated Fat 1g       6%         Cholesterol 0mg       0%         Sodium 0mg       0%         Total Carbohydrate 6g       2%         Dietary Fiber 3g       13%         Sugars 1g       Protein 6g         Vitamin A       0%         Vitamin C       0%         Galcium       8%         Iron       6%	Amount Per Serving	<u>% Daily Value</u>
Total Fat 14g22%Saturated Fat 1g6%Cholesterol 0mg0%Sodium 0mg0%Total Carbohydrate 6g2%Dietary Fiber 3g13%Sugars 1g13%Protein 6gVitamin AVitamin C0%Calcium8%	Calories 160	
Saturated Fat 1g6%Cholesterol 0mg0%Sodium 0mg0%Total Carbohydrate 6g2%Dietary Fiber 3g13%Sugars 1g13%Protein 6gVitamin AVitamin C0%Calcium8%	Calories from Fat 130	
Cholesterol 0mg0%Sodium 0mg0%Total Carbohydrate 6g2%Dietary Fiber 3g13%Sugars 1g13%Protein 6g0%Vitamin A0%Vitamin C0%Calcium8%	Total Fat 14g	
Sodium 0mg0%Total Carbohydrate 6g2%Dietary Fiber 3g13%Sugars 1gProtein 6gVitamin A0%Vitamin C0%Calcium8%	Saturated Fat 1g	
Sodium 0mg0%Total Carbohydrate 6g2%Dietary Fiber 3g13%Sugars 1gProtein 6gVitamin A0%Vitamin C0%Calcium8%	Cholesterol Omg	
Dietary Fiber 3g 13% Sugars 1g Protein 6g Vitamin A 0% Vitamin C 0% Calcium 8%		
Sugars 1gProtein 6gVitamin AO%Vitamin CO%Calcium8%	Total Carbohydrate 6g	
Protein 6g         0%           Vitamin A         0%           Vitamin C         0%           Calcium         8%	Dietary Fiber 3g	
Vitamin A	Sugars 1g	
Vitamin C 0% Calcium	Protein 6g	
Calcium 8%	Vitamin A	
	Vitamin C	
Iron	Calcium	
	Iron	

#### Brazil Nuts

Serving Size 1 ounce Brazil Nuts (28g)

Amount Per Serving	<u>% Daily Value</u>
Calories 200	
Calories from Fat 170	
Total Fat 19g	30%
Saturated Fat 8g	39%
Cholesterol (Not Available	e)
Sodium 0mg	0%
Total Carbohydrate 3g	
Dietary Fiber 2g	
Sugars 1g	
Protein 4g	
Vitamin A	0%
Vitamin C	0%
Calcium	4%
Iron	

#### Filberts

Serving Size 1 ounce Filberts (28g)

0	<u>% Daily Value</u>
Calories 180	
Calories from Fat 160	
Total Fat 17g	
Saturated Fat 1.5g	6%
Cholesterol Omg	0%
Sodium 0mg	0%
Total Carbohydrate 5g	
Dietary Fiber 3g	11%
Sugars 1g	
Protein 4g	
Vitamin A	0%
Vitamin C	
Calcium	
Iron	

# Nuts

#### Peanuts

Serving Size 1 ounce Peanuts (28g)

Calories from Fat 130         Total Fat 14g       21%         Saturated Fat 2g       10%         Cholesterol 0mg       0%         Sodium 5mg       0%         Total Carbohydrate 5g       2%         Dietary Fiber 2g       10%         Sugars 1g       Protein 7g         Vitamin A       0%         Calcium       2%         Iron       8%	<u>Amount Per Serving</u> Calories 160	<u>% Daily Value</u>
Saturated Fat 2g10%Cholesterol 0mg0%Sodium 5mg0%Total Carbohydrate 5g2%Dietary Fiber 2g10%Sugars 1gProtein 7gVitamin A0%Vitamin C0%Calcium2%	Calories from Fat 130	
Saturated Fat 2g10%Cholesterol 0mg0%Sodium 5mg0%Total Carbohydrate 5g2%Dietary Fiber 2g10%Sugars 1gProtein 7gVitamin A0%Vitamin C0%Calcium2%	Total Fat 14g	21%
Cholesterol 0mg0%Sodium 5mg0%Total Carbohydrate 5g2%Dietary Fiber 2g10%Sugars 1g9Protein 7g0%Vitamin A0%Vitamin C0%Calcium2%	e	
Sodium 5mg0%Total Carbohydrate 5g2%Dietary Fiber 2g10%Sugars 1gProtein 7gVitamin A0%Vitamin C0%Calcium2%		
Dietary Fiber 2g 10% Sugars 1g Protein 7g Vitamin A 0% Vitamin C 0% Calcium 2%		
Sugars 1gProtein 7gVitamin AO%Vitamin CCalcium2%	Total Carbohydrate 5g	
Protein 7g           Vitamin A         0%           Vitamin C         0%           Calcium         2%	Dietary Fiber 2g	10%
Vitamin A         0%           Vitamin C         0%           Calcium         2%	Sugars 1g	
Vitamin C	Protein 7g	
Calcium 2%	Vitamin A	0%
	Vitamin C	
Iron	Calcium	
	Iron	

#### Pecans

Serving Size 1 ounce Pecans (28g)

Amount Per Serving	<u>% Daily Value</u>
Calories 200	
Calories from Fat 180	
Total Fat 20g	31%
Saturated Fat 2g	
Cholesterol Omg	0%
Sodium Omg	0%
Total Carbohydrate 4g	
Dietary Fiber 2g	
Sugars 1g	
Protein 3g	
Vitamin A	0%
Vitamin C	
Calcium	(Not Available)
Iron	4%

#### **Pistachios**

Serving Size 1 ounce Pistachios (28g)

<u>Amount Per Serving</u> Calories 160	<u>% Daily Value</u>
Calories from Fat 110	
caronee nonnear 110	100%
Total Fat 13g	
Saturated Fat 1.5g	
Cholesterol Omg	
Sodium 0mg	0%
Total Carbohydrate 8g	
Dietary Fiber 3g	12%
Sugars 2g	
Protein 6g	
Vitamin A	4%
Vitamin C	
Calcium	
Iron	6%

#### Walnuts

Serving Size 1 ounce Walnuts (28g)

<u>Amount Per Serving</u> Calories 190	<u>% Daily Value</u>
Calories from Fat 170	
Total Fat 18g	
Saturated Fat 1.5g	
Cholesterol Omg	0%
Sodium Omg	
Total Carbohydrate 4g	
Dietary Fiber 2g	8%
Sugars 1g	
Protein 4g	
Vitamin A	0%
Vitamin C	0%
Calcium	
Iron	

\*These values have not been adopted or approved by FDA. They have been obtained from USDA's Handbook 8, or other databases developed by PMA and its members. While PMA believes use of non-FDA-approved data should not result in FDA regulatory action, such a result can never be assured. Consultation with company counsel is suggested before the data is used in conjunction with the marketing of specific products.

### Troubleshooting

# Loss of texture; mold; rancid or stale flavor; insect damage:

Although nuts are generally less susceptible to deterioration than fresh fruits and vegetables, they can suffer flavor or texture loss if they are stored in a warm area for an extended period of time. Storing nuts in an area with high humidity may also cause mold or rancid flavor. For long-term storage, hold nuts at 32-36 degrees F/0-2 degrees C and 60-65% relative humidity. Storing shelled nuts in vacuum-packed containers or freezing them will help maintain quality during long-term storage.


#### **Dried-out kernels:**

Nuts may lose moisture if stored in an area with extremely low humidity. For best quality, maintain humidity level of 60-65%.

#### **Off flavor:**

Nuts may absorb odors during storage. Keep away from foods with strong odors, especially during long-term storage.

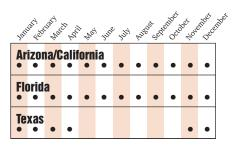
### **Varieties**



# Oranges

## **Availability**

Some major production areas include:



### Variety/Type Descriptions

**Cara Cara** – Flesh is reddish-pink and the taste has undertones of raspberries, strawberries, and sweet grapefruit. Also known as the Red Navel or Scarlet Navel orange.

**Hamlin** – Thin-skinned with juicy, sweet flavor and some seeds.

**Navel** – Juicy, sweet flavor; contains very few seeds. Easy to peel. Good for eating out of hand.

**Valencia** – Thin-skinned with juicy, sweet flavor and some seeds. Good for juicing and eating out of hand.

# **Ordering Specifications**

#### **Common packaging:**

Arizona/California: 20- and 40-lb. cartons 12- to 13-lb. consumer cartons 4-, 5-, 8-, and 10-lb. bags 5-lb. and 18-lb. bulk cartons

Florida: 4/5-bushel cartons 3-, 4-, 5-, 8-, 10-, and 14-lb. bags Bins holding bulk or bagged product

Texas: 20- and 40-lb. cartons 4-, 5-, 8-, 10-, and 18-lb. bags Bins holding bulk or bagged product 5-lb. and 18-lb. bulk cartons

#### **Grades:**

Fancy Choice

NOTE: Additional grades are given to Florida/Texas fruit. Not all oranges are graded. Ungraded oranges are called "unclassified." Differences between grades are based primarily on external appearance.

#### Sizes:

Arizona/California: 48-, 56-, 72-, 88-, 113-, 138-, and 163-count Florida: 64-, 80-, 100-, and 125-count Texas: 56-, 64-, 80-, 100-, 125-, and 144-count

### **Equivalents**

- 2-4 medium oranges = 1 cup juice
- 2 medium oranges = 1 cup bite-size pieces
- 1 medium orange = 10-12 segments 4 teaspoons grated peel
- Cara Cara orange: 3 oranges = approximately 2 cups or 16 oz.

### **Receiving and Inspecting**

All varieties should be firm, heavy for size, and have fine-textured skin. Skin color of a ripe orange ranges from orange to greenish-orange. Many oranges go through a regreening process on the tree in which the skin color begins to turn from orange back to green again. Regreening is a natural occurrence and does not affect the flavor quality of the orange.



#### Temperature/humidity recommendations for short-term storage of 7 days or less:

45-50 degrees F/7-10 degrees C 85-95% relative humidity

#### **Retail display tips:**

Water sprinkle: No Top ice: No

#### **Ethylene production/sensitivities:**

Produces ethylene: Yes–very low Sensitive to ethylene exposure: Yes

#### Storing tips:

Store oranges in a well-ventilated area; keep cartons off the floor to prevent boxes from becoming damp. Keep oranges separated from foods that absorb odors such as eggs, apples, cheese, or butter.



# Oranges

### Nutrition\*

Serving Size 1 medium Orange (154g)

Amount Per Serving	% Daily Value
Calories 80	70 Daily Value
Calories 80	
Calories from Fat 0	
Total Fat Og	
Saturated Fat 0g	
Cholesterol Omg	
Sodium Omg	
Total Carbohydrate 21g	
Dietary Fiber 7g	
Sugars 14g	
Protein 1g	
Vitamin A	
Vitamin C	130%
Calcium	
Iron	

\*These values are based on the proposal published by FDA in the Federal Register of March 20, 2002. While PMA believes that use of these data should not result in FDA regulatory action, such a result can never be assured. Consultation with Company counsel is suggested before the data is used in conjunction with the marketing of specific products.

## Troubleshooting

#### Pitting of skin; discoloration:

This may be an indication of chill injury. Oranges from Arizona and California are more susceptible to chill injury. To prevent damage from chilling, do not store oranges below 38 degrees F/ 3 degrees C.

#### Skin deterioration; flesh decay:

Exposure to ethylene may accelerate skin deterioration and increase oranges' susceptibility to decay. For best quality, keep oranges away from ethyleneproducing fruits and ripening rooms.

#### Mold:

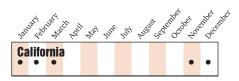
Molding may occur if orange containers are stored directly on the floor. To prevent molding, store orange containers off the floor to prevent them from becoming damp. Keep storage area well-ventilated. Do not hold oranges for long periods of time; the longer the oranges are stored, the greater the incidence of decay-causing fungi.



# Oroblancos

### **Availability**

A major production area is:



NOTE: Another production area is Israel.

# Variety/Type Descriptions

Fruit is a cross between a grapefruit and a pummelo. Sweet fruit flavor without the bitterness of grapefruit, oroblanco are slightly larger and have a thicker rind. They are nearly seedless.

## **Ordering Specifications**

#### **Common packaging:**

Single-layer 18-lb. cartons 5-lb. box of approximately five oroblancos

**Grades:** 

No U.S. grades given.

### **Receiving and Inspecting**

Select fruit heavy for size with smooth, uniformly yellow rinds. Avoid fruit with blemishes or soft spots, which may indicate bruised pulp.

## **Storing and Handling**

#### Temperature/humidity recommendations for short-term storage of 7 days or less:

47-48 degrees F/8 degrees C 85-95% relative humidity

#### **Retail display tips:**

Water sprinkle: No Top ice: No

#### Ethylene production/sensitivities:

Produces ethylene: Yes–very low Sensitive to ethylene exposure: Yes

#### **Storing tips:**

Store oroblancos in a well-ventilated place. Will keep refrigerated for up to one month if properly stored and temperature is kept at 47-48 degrees F/8 degrees C.

#### Handling tips:

Store cartons off the floor to prevent moisture accumulation.

### **Nutrition**

Nutrition information for Oroblancos is not available in the data bases used by PMA.



### Troubleshooting

#### Pitting or browning of skin; watery breakdown of flesh:

These are indications of chill injury. To prevent chill injury, do not store oroblanco below 47 degrees F/8 degrees C.

#### Skin deterioration; flesh decay:

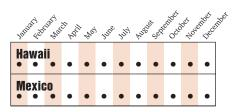
Exposure to ethylene may accelerate skin deterioration and increase fruit's susceptibility to decay. For best quality, keep oroblancos away from ethylene-producing fruits and ripening rooms.



# Papayas

## Availability

Some major production areas include:



# Variety/Type Descriptions

Varieties include Kapoho, Sunrise, and Waimanalo. All are pear-shaped with a smooth greenish-yellow skin that turns yellow-orange as the fruit ripens. Papaya flesh is juicy with a sweet, melon-peach flavor. Small black seeds fill the center cavity. Flesh color ranges from deeper orange for the Sunrise variety to peachcolored for the Kapoho variety. Some imported varieties exhibit red flesh color.

### **Ordering Specifications**

#### Common packaging:

10-lb. cartons

#### Grades:

No U.S. grades given.

All papayas shipped from Hawaii to the U.S. mainland are given a Hawaii No. 1 grade.

#### Sizes:

6-, 8-, 10-, and 12-count

### **Equivalents**

- 1 medium papaya = approximately <sup>1</sup>/<sub>4</sub> pounds
- 1 medium papaya = approximately 2 cups diced
- 1 medium papaya = approximately 1¼ to 1½ cups puree

### **Receiving and Inspecting**

Good quality papayas should be firm with unblemished skins, regardless of degree of ripeness. (Most papayas are shipped while still green to prevent damage from rough handling.) Avoid papayas with large dark spots on peel, or those that are soft, moldy, or leaking at the stem end.

# **Storing and Handling**

Temperature/humidity recommendations for short-term storage of 7 days or less: 60-65 degrees F/16-18 degrees C

#### Retail display tips:

85-95% relative humidity

Water sprinkle: No Top ice: No

#### Ethylene production/sensitivities:

Produces ethylene: Yes–medium Sensitive to ethylene exposure: Yes; ethylene promotes softening

#### **Handling Tips:**

A papaya is ripe and ready to eat when it yields to gentle palm pressure and the peel is approximately <sup>3</sup>/<sub>4</sub> yellow to yellow-orange in color. Handle papayas with care to avoid damage.

### Nutrition\*

Serving Size 1/2 medium Papaya (152g)

Amount Per Serving	<u>% Daily Value</u>
Calories 60	
Calories from Fat 0	
Total Fat Og	0%
Saturated Fat Og	0%
Cholesterol Omg	0%
Sodium Omg	
Total Carbohydrate 15g	
Dietary Fiber 3g	11%
Sugars 9g	
Protein 1g	
Vitamin A	
Vitamin C	160%
Calcium	
Iron	0%

\*These values have not been adopted or approved by FDA. They have been obtained from USDA's Handbook 8, or other databases developed by PMA and its members. While PMA believes use of non-FDA-approved data should not result in FDA regulatory action, such a result can never be assured. Consultation with company counsel is suggested before the data is used in conjunction with the marketing of specific products.





# Troubleshooting

#### Pitting of skin; decay; failure to ripen; off flavor:


These are indications of chill injury. To prevent chill injury, do not store papayas below 45 degrees F/7 degrees C.

#### Dark spots on skin:

Dark spots may be the result of damaged fruit due to rough handling. For best quality, handle papayas with care; do not drop shipping containers on the floor.

#### Skin discoloration; hard flesh areas:

This damage may be caused by excessive heat treatments (in temperature and/or duration) or a delay in cooling following heat treatments that are required for quarantine (insect control). For best quality, always inspect papayas carefully upon arrival.



# **Passion Fruit**

## **Availability**

Some major production areas include:

Sati	Jary Feb	LUDIA NOT	er re	1 120	1 June	t salt	Pind	of the set	ember octé	pet Not	eniber Dece	,filbe
Ca •	lifo	rnia	1			•	•	•	•	•	•	
Fic •	orid •	a			•	•	•	•	•	•	•	
Ne	ew Z	Zeal	anc	•	•							

NOTE: Another major production area is Columbia.

### Variety/Type Descriptions

Round to egg-shaped fruit with leathery, purple-brown skin. Skin darkens and becomes wrinkled and brittle as fruit ripens. Pulp has a jelly-like consistency with many crunchy seeds. Passion fruit flavor is sweet-tart and lemony. Pulp and seeds are edible; may be eaten alone or used as an ingredient in dessert toppings, sauces, beverages, and jams or jellies.

### **Ordering Specifications**

#### **Common packaging:**

Single-layer tray packs holding various counts Bulk cartons

#### **Grades:**

No U.S. grades given.



## **Receiving and Inspecting**

Good quality passion fruits should be large and heavy. Wrinkled or shriveled skin is a sign of ripe fruit and does not indicate poor quality. When ripe and ready to eat, passion fruit skin should be very wrinkled, brittle, and almost black.

### **Storing and Handling**

#### Temperature/humidity recommendations for short-term storage of 7 days or less:

45-50 degrees F/7-10 degrees C 85-95% relative humidity

#### **Retail display tips:**

Water sprinkle: No Top ice: No

#### **Ethylene production/sensitivities:**

Produces ethylene: Yes–high Sensitive to ethylene exposure: Yes

#### **Storing tips:**

Passion fruits are high producers of ethylene gas; keep separated from fruits and vegetables that are sensitive to ethylene and may be damaged by it.

### Nutrition\*

Serving Size 8 Passion Fruit (144g)

Amount Per Serving % Calories 140	Daily Value
Calories from Fat 10	
Total Fat 1g	
Saturated Fat 0g	
Cholesterol Omg	0%
Sodium 40mg	
Total Carbohydrate 34g	11%
Dietary Fiber 15g	60%
Sugars 19g	
Protein 3g	
Vitamin A	20%
Vitamin C	70%
Calcium	
Iron	15%

\*These values have not been adopted or approved by FDA. They have been obtained from USDA's Handbook 8, or other databases developed by PMA and its members. While PMA believes use of non-FDA-approved data should not result in FDA regulatory action, such a result can never be assured. Consultation with company counsel is suggested before the data is used in conjunction with the marketing of specific products.





### Troubleshooting

#### Water-soaked spots; accelerated decay:

These are indications of chill injury. To prevent chill injury, do not store passion fruit below 45 degrees F/7 degrees C.

# Peaches

# Availability

Some major production areas include:

January	ortuary March As	ill Ma	1 JUNE	- 13174	PIDE	and the set	ember Octó	pet Nove	Dece Dece	mbe
Calif	ornia	•	•	•	•	•	•			
Geor	gia	•	•	•						
Sout	h Caroli	ina	•	•	•	•				
Wasł	n <mark>ingt</mark> on			•	•	•				
Chile •	•							•	•	

### Variety/Type Descriptions

Peach shapes vary from round to somewhat oblong, with slight to prominent tips. Flavors range from sweet to slightly tart. Availability of specific varieties depends on the season. Seasons for individual varieties are short and often overlap. Common varieties include:

**Elegant Lady** – Medium to large freestone.

Fairtime – Large freestone.

**Flavor Crest** – Medium to large semifreestone.

Last Change – Large freestone.

O'Henry – Large freestone.

**Queen Crest** – Small to medium semifreestone.

**Red Top** – Medium freestone.

**Rich Lady** – Medium to large freestone.

**Spring Lady** – Small to medium freestone.

Summer Lady – Large freestone.

White Lady – Medium to large freestone.

NOTE: When stored at 32 degrees F/0 degrees C, peach varieties differ in their average postharvest life as follows:

- early-season varieties (before July 1)
   6 weeks
- mid-season varieties (July-August) 4 weeks
- late-season varieties (September and beyond) – 2 weeks

### **Ordering Specifications**

#### **Common packaging:**

Single-layer tray packs 2-layer tray packs 25- and 30-lb. volume-fill boxes

#### **Grades:**

U.S. Fancy U.S. Extra No. 1 U.S. No. 1 U.S. No. 2

NOTE: Not all peaches are graded. Ungraded peaches are called "unclassified." Differences between grades are based primarily on external appearance.

#### Sizes:

Western Sizes: 48-, 56-, 64-, 72-, 80-, 88-, 96-, and 108-count per 22-lb. carton

Eastern Sizes: 2, 2<sup>1</sup>/<sub>8</sub>, 2<sup>1</sup>/<sub>4</sub>, 2<sup>3</sup>/<sub>8</sub>, 2<sup>1</sup>/<sub>2</sub>, 2<sup>5</sup>/<sub>8</sub>, 2<sup>3</sup>/<sub>4</sub>, and 3-inch fruit diameter

### **Equivalents**

- 1 lb. peaches = 2 large or 3 medium size peaches
- 1 lb. peaches = 2 cups peeled and sliced
- 1 lb. peaches =  $1 \frac{2}{3}$  cups peeled and
- diced
- 1 lb. peaches = 1<sup>1</sup>/<sub>2</sub> cups peeled and pureed



# **Receiving and Inspecting**

Choose bright, fresh-looking peaches. Skin color should be creamy or yellow with varying degrees of red blush or mottling, depending on the variety. Ripe peaches should give to gentle palm pressure. Avoid bruised or discolored peaches. Green coloring indicates immaturity. Shriveling at the stem end or excessive softening are indications of overripe peaches.

### **Storing and Handling**

**Temperature/humidity recommendations for short-term storage of 7 days or less:** 32-36 degrees F/0-2 degrees C 90-98% relative humidity

#### **Retail display tips:**

Water sprinkle: No Top ice: No

#### **Ethylene production/sensitivities:**

Produces ethylene: Yes–high (Unripe fruit produces less ethylene.) Sensitive to ethylene exposure: Yes, ethylene promotes ripening (softening).

#### **Storing tips:**

Do not store unripe peaches between 36-46 degrees F/2-8 degrees C which may cause chill injury and promote internal breakdown (flesh browning, lack of juice, and poor flavor). To ripen peaches, hold at 55-70 degrees F/13-21 degrees C.

#### Handling tips:

Peaches bruise easily; handle with care.

# Peaches

### Nutrition\*

Serving Size 1 medium Peach (147g)

Amount Per Serving % Daily Value
Calories 70
Calories from Fat 0
Total Fat 0g 0%
Saturated Fat 0g 0%
Cholesterol Omg
Sodium Omg 0%
Total Carbohydrate 18g 6%
Dietary Fiber 2g 8%
Sugars 14g
Protein 1g
Vitamin A
Vitamin C 15%
Calcium 0%
Iron

\*These values are based on the proposal published by FDA in the Federal Register of March 20, 2002. While PMA believes that use of these data should not result in FDA regulatory action, such a result can never be assured. Consultation with Company counsel is suggested before the data is used in conjunction with the marketing of specific products.

### Troubleshooting

#### **Bruised skin:**

Rough handling may cause bruising. Handle peaches with care; do not drop shipping containers on the floor.

#### General deterioration; discoloration of flesh around stone:

Storing peaches at high temperature may cause deterioration or flesh discoloration. For best quality, store ripe fruit at 32-36 degrees F/0-2 degrees C. Do not hold ripe peaches for extended periods.

# Uneven ripening; shriveling; flavor loss:

These are indications of immature fruit. Always inspect peaches carefully after receiving. Green-tinged skin may also indicate immaturity. Mature peaches should exhibit a creamy or yellow background skin color.

#### Flesh breakdown upon thawing:

This is an indication of freeze injury. To prevent freeze injury, do not store peaches below 30 degrees F/-1 degree C.

# Flesh browning; mealy texture; poor flavor:

These are indications of chill injury. To ripen peaches, store at 55-70 degrees F/ 13-21 degrees C. Otherwise, store ripe fruit at 32-36 degrees F/0-2 degrees C for 7 days or less.



# Availability

Some major production areas include:



NOTE: Other major production areas include Michigan, New York, and Argentina.

### Variety/Type Descriptions

**Anjou** – Egg shape with thin light-green to yellow-green skin. Creamy, finetextured flesh with a spicy and sweet flavor. Skin color does not change as fruit ripens. Good for eating out of hand and salads.

**Anjou, Red** – Egg shape with red skin. Creamy, fine-textured flesh with a spicy and sweet flavor. Skin color does not change as fruit ripens. Good for eating out of hand and salads.

**Bartlett** – Bell-shaped fruit with thin skin that turns from green to yellow as fruit ripens. White, slightly granular, juicy flesh with sweet flavor. Good for eating out of hand, desserts, and salads. **Bartlett, Red** – Similar to Bartlett in shape and flavor; skin turns bright red when fully ripe. Good for eating out of hand, desserts, and salads.

**Bosc** – Symmetrical body with long, tapering neck. Skin is cinnamon-brown russet in color and flesh is tender and sweet. Good for eating out of hand as well as broiling, poaching, and baking.

**Comice** – Chubby shape with short neck and stem. Greenish yellow skin color with some red blush and juicy sweet flesh. Good for desserts and salads.

**Forelle** – Medium to small bell-shaped pear. Skin turns golden yellow to brilliant red blush and freckles as fruit ripens. Flesh is sweet and juicy. Good for eating out of hand.

**Packham** – Large rounded pear with a short neck. Skin remains green or greenyellow when ripe. Very similar to a Bartlett with slightly bumpier skin. Packhams used to be grown in the U.S., but most production is now imported.

**Seckel** – Small, elliptical-shaped fruit with skin color that ranges from dark maroon to olive green with maroon blush. Creamy flesh with sweet, aromatic, and spicy flavor. Good for desserts.

**Taylors Gold** – Chubby shape with short neck and stem. Fully russetted golden pear. Rich and sweet. Lightly perfumed. Tastes best as it turns golden yellow.



# **Ordering Specifications**

#### **Common packaging:**

45-lb. cartons or 4/5-bushel boxes 46-lb. cartons or 4/5-bushel boxes 23-lb. <sup>1</sup>/<sub>2</sub>-cartons/lugs

#### **Grades:**

Summer/Fall (primarily Bartlett): U.S. No. 1 U.S. Combination U.S. No. 2

Winter: U.S. Extra No. 1 U.S. No. 1 U.S. Combination U.S. No. 2

NOTE: Not all pears are graded. Ungraded pears are called "unclassified." Individual states may also set their own grades. Differences between grades are based primarily on external appearance.

#### Sizes:

70-, 80-, 90-, 100-, 110-, 120-, 135-, and 150-count

NOTE: Sizes are based on the number of pears that fit in a packing box designed to hold 44-45 pounds of pears.

# **Receiving and Inspecting**

Unripe – Pears should be fairly firm with no cuts or bruises.

Ripe – Pears should be slightly firm, but yield to gentle pressure at the stem end. Skin color should be consistent with variety.

# Pears

## **Storing and Handling**

#### Temperature/humidity recommendations for short-term storage of 7 days or less:

32-36 degrees F/0-2 degrees C 90-98% relative humidity

#### **Retail display tips:**

Water sprinkle: No Top ice: No

#### **Ethylene production/sensitivities:**

Produces ethylene: Yes-high (Unripe pears produce less ethylene.) Sensitive to ethylene exposure: Yes; ethylene accelerates ripening (change of skin color from green to yellow) and flesh softening.

#### **Storing tips:**

For long-term storage, pears should be held at approximately 32 degrees F/O degrees C with a humidity of 90-95%. Treating pears with ethylene (100 ppm) for 2 days will promote faster and more uniform ripening.

#### **Handling tips:**

Handle pears with care to prevent bruising. Do not drop shipping containers on the floor.

### Nutrition\*

Serving Size 1 medium Pear (166g)

Amount Per Serving % Daily Value
Calories 100
Calories from Fat 10
Total Fat 1g 2%
Saturated Fat (Not Available)
Cholesterol 0mg 0%
Sodium 0mg 0%
Total Carbohydrate 25g 8%
Dietary Fiber 4g16%
Sugars 17g
Protein 1g
Vitamin A 0%
Vitamin C 10%
Calcium 2%
Iron

\*Based on information published by FDA.

### Troubleshooting

#### **Bruising; scuffing; stem puncture:**

These are indications of improper handling. Handle pears with care; do not drop shipping containers on the floor.

#### Lack of flavor:

Improperly ripened fruit can result in low sugar or juice content. For best quality, ripen pears at 55-70 degrees F/ 13-21 degrees C.

#### Long ripening period:

Improper temperature control can also result in long ripening periods. Always store pears at the proper temperature.

#### **Off flavor:**

Overripe fruit may exhibit an off flavor. Check pears daily for ripeness.

#### **Shriveling:**

Low humidity may cause fruit to shrivel. Keep humidity level at 90-98%.


#### **Uneven ripeness:**

Storing pears at high temperatures may promote uneven ripening. To ripen pears, store at 55-70 degrees F/13-21 degrees C.

#### Water-soaked appearance:

This may be an indication of freeze injury. To prevent freeze injury, do not store pears below 29 degrees F/-1.5 degrees C.

# Varieties

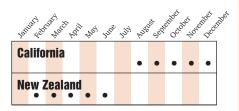


Produce Marketing Association

# **Pepino Melons**

# Availability

Some major production areas include:



# Variety/Type Descriptions

Round to oval-shaped fruit; smooth, pale yellow skin with dull purple stripes. Golden yellow, juicy flesh contains edible seeds and exhibits a mild, sweet flavor that is similar to a combination of cantaloupe and cucumber. Pepino melons are eaten fresh (alone or added to fruit salads.)

# **Ordering Specifications**

**Common packaging:** Single-layer tray packs

**Grades:** No U.S. grades given.

# **Receiving and Inspecting**

Choose melons with a sweet, honeysuckle-like aroma. Skin color of a ripe Pepino melon should be pale yellow with dull purple striping. Ripe melons should also give to gentle pressure like a ripe plum. Avoid soft or bruised fruit. Green skin color indicates unripe fruit.

### **Storing and Handling**

#### Temperature/humidity recommendations for short-term storage of 7 days or less:

45-50 degrees F/7-10 degrees C 85-95% relative humidity

#### **Retail display tips:**

Water sprinkle: No Top ice: No

#### **Ethylene production/sensitivities:**

Produces ethylene: Yes–very low Sensitive to ethylene exposure: No

### **Nutrition**

Nutrition information for Pepino Melons is not available in the data bases used by PMA.



## Troubleshooting

# Pitting; water-soaked spots; accelerated decay:

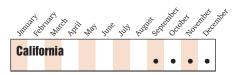
These are indications of chill injury. To prevent chill injury, do not store Pepino melons below 45 degrees F/7 degrees C.



# Persimmons

## **Availability**

A major production area is:



## Variety/Type Descriptions

**Fuyu** – Round, slightly squat-shaped fruit with green stem; similar in size to a baseball. Skin color ranges from pale orange to brilliant orange-red. The Fuyu persimmon exhibits a sweet, mild flavor and crisp, crunchy texture when ripe and ready to eat. Because of its firm texture, the Fuyu may be eaten raw like an apple or sliced into salads. The pulp may also be pureed and used as an ingredient in baked goods.

**Hachiya** – Heart-shaped fruit with smooth, brilliant orange-red skin. A ripe Hachiya persimmon exhibits a sweet and spicy flavor and very soft texture. Because of its soft texture, the Hachiya pulp is ideal for use as an ingredient in baked goods.

# **Ordering Specifications**

#### **Common packaging:**

Single and 2-layer tray packs Bulk cartons

Grades:

No U.S. grades given.

# **Receiving and Inspecting**

Choose well-shaped persimmons with good coloring. Some blemishing or discoloration of the skin is acceptable and does not affect eating quality. Avoid green or shriveled persimmons or those with broken skins.



# **Storing and Handling**

Temperature/humidity recommendations for short-term storage of 7 days or less:

32-36 degrees F/0-2 degrees C 90-98% relative humidity

#### **Retail display tips:**

Water sprinkle: No Top ice: No

#### Ethylene production/sensitivities:

Produces ethylene: Yes–very low Sensitive to ethylene exposure: Yes

#### **Storing tips:**

Keep persimmons away from ethyleneproducing fruits and ripening rooms. To ripen persimmons, hold at 60-65 degrees F/16-18 degrees C.

#### Handling tips:

Fuyu persimmons are slightly firm when ripe and ready to eat. Hachiya persimmons are very soft when ripe and ready to eat.

### Nutrition\*

Serving Size 1 Fuyu Persimmon (168g)

Amount Per Serving <u>% Daily Value</u>
Calories 120
Calories from Fat 0
Total Fat 0g 0%
Saturated Fat 0g 0%
Cholesterol Omg 0%
Sodium Omg 0%
Total Carbohydrate 31g 10%
Dietary Fiber 6g 24%
Sugars 25g
Protein 1g
Vitamin A 70%
Vitamin C 20%
Calcium 2%
Iron

\*These values have not been adopted or approved by FDA. They have been obtained from USDA's Handbook 8, or other databases developed by PMA and its members. While PMA believes use of non-FDA-approved data should not result in FDA regulatory action, such a result can never be assured. Consultation with company counsel is suggested before the data is used in conjunction with the marketing of specific products.





### Troubleshooting

#### Accelerated softening of flesh:

Persimmons are very sensitive to ethylene; exposure to the gas will cause accelerated softening of flesh. To prevent premature softening, keep persimmons away from ethyleneproducing fruits and ripening rooms.

#### Shriveling;

Persimmons may lose moisture and shrivel if held for long periods of time. For best quality, store ripe persimmons at 32-36 degrees F/0-2 degrees C and 90-98% relative humidity. Use or display ripe fruit quickly.

#### Water-soaked spots:

This is an indication of freeze injury. To prevent freeze injury, do not store persimmons below 28 degrees F/-2 degrees C.

# **Pineapples**

# Availability

Some major production areas include:

Sali	Daty Feb	Dary Mar	51 10 10 10	1 May	, Inue	Jul 14	PIDE	et set	ember Octô	pet tour	eniber Dece
Ha •	wa	ii •	•	•	•	•	•	•	•	•	•
Co •	sta	Ric	a	•	•	•	•	•	•	•	•
Ho •	ndı •	<b>iras</b>	•	•	•	•	•	•	•	•	•
M	exic •	:0	•	•	•	•	•	•	•	•	•

# Variety/Type Descriptions

**Smooth Cayenne** – Predominant variety sold commercially. Characterized by a dry, crisp shell and dark green crown leaves. Shell color of a ripe pineapple ranges from greenish-brown to golden brown. Shell color does not indicate ripeness or sugar content. Interior flesh is firm and light yellow with a sweet to sweet-tart flavor.

NOTE: Other varieties include Queen and Red Spanish.

# **Ordering Specifications**

#### **Common packaging:**

20-lb. single-layer cartons 40-lb. 2-layer cartons

#### **Grades:**

U.S. Fancy U.S. No. 1 U.S. No. 2

NOTE: Not all pineapples are graded. Ungraded pineapples are called "unclassified." Differences between grades are based primarily on external appearance.

#### Sizes:

6-, 8-, 10-, 12-, and 14-count per 40-lb. carton

NOTE: Counts 8 to 14 are most predominant for retail; counts 12 and 14 are typically ordered for foodservice.

# **Receiving and Inspecting**

Good quality pineapples should be heavy for their size, well shaped, and fresh looking with dark green crown leaves. Shells should be dry and crisp and range in color from greenish-brown to golden brown. Color of shell does not indicate ripeness or sugar content. Shell color is determined by the amount of sun exposure during growing. Pineapples with greenish-brown shells may be just as ripe and sweet as those with golden brown shells. Contrary to popular belief, pineapples do not ripen after harvesting. They are picked when fully ripe. A ripe pineapple should have a distinctive aroma and a soluble solids content of 12% or higher.

## **Storing and Handling**

#### Temperature/humidity recommendations for short-term storage of 7 days or less:

45-50 degrees F/7-10 degrees C 85-95% relative humidity

#### **Retail display tips:**

Water sprinkle: No Top ice: No

#### Ethylene production/sensitivities:

Produces ethylene: Yes–very low Sensitive to ethylene exposure: No

#### Handling tips:

Although pineapples have a toughlooking exterior, they can bruise easily. Handle fruit with care.





# Nutrition\*

Serving Size 2 slices-3" diameter, 3/4" thick Pineapple (112g)

	<u>ily Value</u>
Calories 60	
Calories from Fat 0	
Total Fat Og	0%
Saturated Fat Og	0%
Cholesterol Omg	0%
Sodium 10mg	0%
Total Carbohydrate 16g	5%
Dietary Fiber 1g	4%
Sugars 13g	
Protein 1g	
Vitamin A	0%
Vitamin C	25%
Calcium	2%
Iron	2%

\*Based on information published by FDA.

# Troubleshooting

#### Dull appearance; water-soaked flesh; dark core; rapid decay when removed from storage:

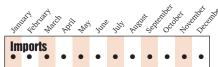
These are indications of chill injury. To prevent chill injury, do not store pineapples below 45 degrees F/ 7 degrees C.

#### Wet boxes:

This may be an indication of overripe or damaged fruit. Carefully inspect containers immediately after receiving. Handle pineapples with care; do not drop containers on the floor.

# **Plantains**

### Availability



NOTE: Some major production areas include Colombia, Ecuador, Mexico, and Venezuela.

### Variety/Type Descriptions

Banana-shaped fruit with thick greenish-yellow skin. Starchy flesh must be cooked. Plantains may be used at various stages of ripeness. In its green stage, a plantain tastes like a potato or squash. When cooked at this stage, it can be used as a side dish or as an ingredient in soups, meat dishes, and casseroles. When cooked in its soft, ripe stage, the plantain exhibits a sweet flavor and may be used in desserts.

### **Ordering Specifications**

**Common packaging:** 45- to 50-lb, cartons

Grades:

No U.S. grades given.

# **Receiving and Inspecting**

Choose plantains with uniform shapes. Avoid those with bruises or gouges. Plantains are often sold in their hard, green stage. Like bananas, the skin of the plantain will first turn yellow and then darken as the fruit ripens. Plantains with dark skins indicate ripe, sweet fruit that is ideal for use in a cooked dessert. Black-skinned fruit with mold around the stem end indicates old product and should be avoided.

### **Storing and Handling**

Temperature/humidity recommendations for short-term storage of 7 days or less:

60-65 degrees F/16-18 degrees C 85-95% relative humidity

#### **Retail display tips:**

Water sprinkle: No Top ice: No

#### Ethylene production/sensitivities:

Produces ethylene: Yes; ethylene production increases with ripening. Sensitive to ethylene exposure: Yes; ethylene promotes ripening.

#### **Storing tips:**

Plantains may be ripened with bananas in ripening rooms (60-65 degrees F/15-18 degrees C, 90-95% relative humidity, and 100 ppm ethylene for 2 to 3 days).

#### Handling tips:

Handle plantains with care to avoid skin discoloration and browning of pulp. Maintain a high humidity level to minimize water loss and skin browning.

### Nutrition\*

Serving Size 1 medium Plaintain (179g)

Amount Per Serving	<u>% Daily Value</u>
Calories 220	
Calories from Fat 5	
Total Fat 0.5g	
Saturated Fat 0g	
Cholesterol Omg	
Sodium 5mg	
Total Carbohydrate 57g	
Dietary Fiber 4g	
Sugars 10g	
Protein 2g	
Vitamin A	40%
Vitamin C	50%
Calcium	
Iron	

\*These values have not been adopted or approved by FDA. They have been obtained from USDA's Handbook 8, or other databases developed by PMA and its members. While PMA believes use of non-FDA-approved data should not result in FDA regulatory action, such a result can never be assured. Consultation with company counsel is suggested before the data is used in conjunction with the marketing of specific products.



# Troubleshooting

#### Black skin with mold around stem end:

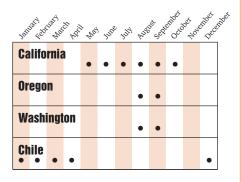
This is an indication of age. For best quality, inspect plantains carefully upon arrival. Do not hold for long periods of time once plantains become soft and ripe.

#### Dull skin color; failure to ripen:

These are indications of chill injury. To prevent chill injury, do not store plantains below 56 degrees F/13 degrees C.

# Availability

Some major production areas include:



# Variety/Type Descriptions

Plums range in shape from oblong to round and flavors vary from sweet to slightly tart. Availability of specific varieties depends on the season. Individual variety seasons are short and often overlap. Common plum varieties include:

**Angeleno** – Deep purple to black skin and amber flesh.

**Black Amber** – Deep black skin and amber flesh.

**Black Beaut** – Black skin with yellow to red flesh.

**Casselman** – Red and yellow skin with orange flesh.

**Fortune** – Bright red skin and yellow flesh.

**French Prune** – Elongated shape; mottled red skin and yellow flesh.

Friar – Deep black skin and amber flesh.

**Kelsey** – Greenish-yellow skin and yellow-white flesh.

Larry Ann – Bright red skin.

**Red Beaut** – Bright red skin with yellow flesh.

**Royal Diamond** – Deep red to black skin and amber flesh.

**Santa Rosa** – Purple-crimson skin and amber flesh.

**Simka** – Deep purple skin and yellow flesh.

# **Ordering Specifications**

**Common packaging:** 2-layer tray packs

28-lb. volume-fill containers

#### **Grades:**

U.S. Fancy U.S. No. 1 U.S. Combination U.S. No. 2

NOTE: Not all plums are graded. Ungraded plums are called "unclassified." Differences between grades are based primarily on external appearance.

#### Sizes:

20-, 25-, 30-, 35-, 40-, 45-, 50-, 55-, 60-, 65-, 70-, 80-, 90-, 100-, 120-, 140-, and 170- count

NOTE: Counts are based on the number of plums in a 10-lb. sample of fruit.

### **Equivalents**

1 lb. fresh plums = 6 medium-size plums

- 1 lb. fresh plums =  $2\frac{1}{2}$  cups sliced
- 1 lb. fresh plums = 2 cups diced
- 1 lb. fresh plums =  $1\frac{3}{4}$  cups pureed

### **Receiving and Inspecting**

Look for smooth, plump, and fairly firm plums with coloring that is consistent with the specific variety. Avoid plums with punctured or discolored skins or that appear shriveled, soft, or leaky.



## **Storing and Handling**

#### Temperature/humidity recommendations for short-term storage of 7 days or less:

32-36 degrees F/0-2 degrees C 90-98% relative humidity

#### **Retail display tips:**

Water sprinkle: No Top ice: No

#### **Ethylene production/sensitivities:**

Produces ethylene: Yes–high (Unripe fruit produces less ethylene.) Sensitive to ethylene exposure: Yes; ethylene promotes ripening (softening).

#### **Storing tips:**

To ripen plums, hold at 55-70 degrees F/13-21 degrees C. (Ethylene treatment at 100 ppm is required to ripen some plum varieties such as Casselman and Angeleno which produce very small quantities of ethylene on their own.) A ripe plum should give to gentle pressure at the tip end. Keep ripe plums away from fruits and vegetables that are sensitive to ethylene and may be damaged by the gas.

#### Handling tips:

Plums bruise easily; handle with care.

## Plums

### Nutrition\*

Serving Size 2 medium Plums (151g)

Amount Per Serving %	Daily Value
Calories 80	
Calories from Fat 0	
Total Fat Og	0%
Saturated Fat (N	ot Available)
Cholesterol Omg	0%
Sodium Omg	0%
Total Carbohydrate 21g	
Dietary Fiber 2g	
Sugars 13g	
Protein 1g	
Vitamin A	
Vitamin C	10%
Calcium	0%
Iron	

\*These values are based on the proposal published by FDA in the Federal Register of March 20, 2002. While PMA believes that use of these data should not result in FDA regulatory action, such a result can never be assured. Consultation with Company counsel is suggested before the data is used in conjunction with the marketing of specific products.

### Troubleshooting

#### Flesh browning; mealy texture:

This is an indication of chill injury. To prevent chill injury, do not store unripe plums between 36-46 degrees F/2-8 degrees C. To ripen plums, hold at 55-70 degrees F/13-21 degrees C. Store ripe fruit at 32-36 degrees F/0-2 degrees C.

#### Flesh browning; loss of flavor:

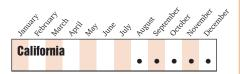
Plums may lose flavor or turn brown if they are held for extended periods of time. For best quality, keep storage time of ripe fruit to a minimum.



## Pomegranates

### Availability

A major production area is:



### Variety/Type Descriptions

Also called Chinese apples. Round fruit with a turret-like calyx; size similar to a small grapefruit. Pomegranate skin is red with a leathery texture. Inside, a shiny white membrane surrounds clusters of crimson-colored seeds. Only the seeds are edible and exhibit a juicy, crisp texture and tangy-sweet flavor. Seeds are eaten uncooked.

### **Ordering Specifications**

#### **Common packaging:**

6-pack tray, Euro-tray (18) 2-layer tray packs Bulk cartons

Grades:

No U.S. grades given.

### **Receiving and Inspecting**

Good-quality pomegranates should be large in size, well colored, and show no signs of deterioration.

### **Storing and Handling**

Temperature/humidity recommendations for short-term storage of 7 days or less: 32-36 degrees F/0-2 degrees C 90-98% relative humidity

#### **Retail display tips:**

Water sprinkle: No Top ice: No

#### **Ethylene production/sensitivities:**

Produces ethylene: No Sensitive to ethylene exposure: No

#### **Preparation tips:**

To prepare pomegranates for use, bend back the rind and pull out seeds. Do not cut pomegranates.

### Nutrition\*

Serving Size 1 Pomegranate (154g)

Amount Per Serving	<u>% Daily Value</u>
Calories 100	
Calories from Fat 0	
Total Fat Og	0%
Saturated Fat Og	0%
Cholesterol Omg	0%
Sodium Omg	0%
Total Carbohydrate 26g	
Dietary Fiber less than	1 gram 4%
Sugars 21g	
Protein 1g	
Vitamin A	0%
Vitamin C	15%
Calcium	0%
Iron	

\*These values have not been adopted or approved by FDA. They have been obtained from USDA's Handbook 8, or other databases developed by PMA and its members. While PMA believes use of non-FDA-approved data should not result in FDA regulatory action, such a result can never be assured. Consultation with company counsel is suggested before the data is used in conjunction with the marketing of specific products.



### Troubleshooting

## Rind pitting or discoloration; internal discoloration or decay:

These are indications of chill injury. To prevent chill injury, do not store pomegranates below 32 degrees F/0 degrees C.


#### Loss of juice:

Pomegranates may lose moisture if they are stored in an area with low humidity. For best quality, maintain a humidity level of 90-98%.

## **Prickly Pears**

### Availability

Some major production areas include:



### Variety/Type Descriptions

Also called cactus pear. Barrel-shaped fruit; size similar to an egg. Slightly prickly, firm skin ranges in color from green to dark red. Flesh inside is seedy and meaty and ranges in color from dark red to pale green, depending on the variety. Prickly pear flavor is sweet and similar to watermelon; texture is soft and slightly granular. Pulp only is edible; usually eaten as is or added to salads. May also be used as an ingredient in jellies, marmalades, or sauces.

### **Ordering Specifications**

#### **Common packaging:**

Tray packs Bulk cartons

#### **Grades:**

No U.S. grades given.

### **Receiving and Inspecting**

Good-quality prickly pears should be tender and well-colored. Avoid moldy fruit or fruit with soft spots. Prickly pears are ready to eat when they are slightly soft, but not mushy.

### **Storing and Handling**

Temperature/humidity recommendations for short-term storage of 7 days or less:

45-50 degrees F/7-10 degrees C 85-95% relative humidity

#### **Retail display tips:**

Water sprinkle: No Top ice: No

#### **Ethylene production/sensitivities:**

Produces ethylene: No Sensitive to ethylene exposure: No

#### Handling tips:

Prickly pears are susceptible to bruising; handle with care.

### Nutrition\*

Serving Size 1 Prickly Pear (103g)

Amount Per Serving	<u>% Daily Value</u>
Calories 40	
Calories from Fat 5	
Total Fat 0.5g	
Saturated Fat 0g	0%
Cholesterol Omg	0%
Sodium 5mg	
Total Carbohydrate 10g	
Dietary Fiber 4g	15%
Sugars (Not Available)	
Protein 1g	
Vitamin A	
Vitamin C	
Calcium	6%
Iron	

\*These values have not been adopted or approved by FDA. They have been obtained from USDA's Handbook 8, or other databases developed by PMA and its members. While PMA believes use of non-FDA-approved data should not result in FDA regulatory action, such a result can never be assured. Consultation with company counsel is suggested before the data is used in conjunction with the marketing of specific products.



### Troubleshooting

#### **Bruising:**

Prickly pears bruise easily. Handle with care and do not drop shipping containers on the floor.

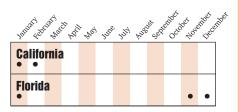
#### Brown discoloration of skin; water-soaked spots:

These are indications of chill injury. To prevent chill injury, do not store prickly pears below 41 degrees F/5 degrees C.

## Pummelos

### Availability

Some major production areas include:



### Variety/Type Descriptions

Also called Chinese grapefruit. Round to pear-shaped fruit; similar in appearance to grapefruit, but larger. Smooth skin ranges from greenish-yellow to yellow. A layer of white pulp just beneath the skin is very thick. Pummelo flesh is firm and varies in color from white to dark pink. Some pummelos contain seeds, others are seedless. Pummelo flavor is similar to grapefruit, but sweeter and less acidic. Juice content is typically less than a grapefruit. Pummelos may be halved or sectioned and eaten as is or added to fruit salads or desserts.

### **Ordering Specifications**

#### **Common packaging:**

10-, 25-, and 40-lb. cartons holding various counts.

#### **Grades:**

No U.S. grades given.

### **Receiving and Inspecting**

Good quality pummelos should have smooth skins that are free of mold, decay, or blemishes. Pummelo shape may vary from round to pear-shape.



### **Storing and Handling**

#### Temperature/humidity recommendations for short-term storage of 7 days or less:

45-50 degrees F/7-10 degrees C85-95% relative humidity

#### **Retail display tips:**

Water sprinkle: No Top ice: No

#### **Ethylene production/sensitivities:**

Produces ethylene: Yes–very low Sensitive to ethylene exposure: Yes

#### **Storing tips:**

Store pummelos in a well-ventilated placed. Keep away from ethylene-producing fruits and ripening rooms.

#### Handling tips:

Keep cartons off the floor to prevent moisture accumulation.

### Nutrition\*

Serving Size 1/4 Pummelo (152g)

Amount Per Serving % Daily Valu	<u>le</u>
Calories 60	
Calories from Fat 0	
Total Fat 0g 00	%
Saturated Fat (Not Available	e)
Cholesterol Omg 00	
Sodium Omg 09	%
Total Carbohydrate 15g 59	
Dietary Fiber 2g 60	%
Sugars 13g	
Protein 1g	
Vitamin A 00	%
Vitamin C 1500	%
Calcium 00	%
Iron	

\*These values have not been adopted or approved by FDA. They have been obtained from USDA's Handbook 8, or other databases developed by PMA and its members. While PMA believes use of non-FDA-approved data should not result in FDA regulatory action, such a result can never be assured. Consultation with company counsel is suggested before the data is used in conjunction with the marketing of specific products.



### Troubleshooting

#### Brown discoloration of skin; increased decay:

These are indications of chill injury. To prevent chill injury, do not store pummelos below 45 degrees F/ 7 degrees C.

# Quinces

### **Availability**

A major production area is:



### Variety/Type Descriptions

Pineapple quince and perfumed quince are the two most common varieties available:

**Pineapple** – Round to pear-shaped fruit; size similar to a large apple. Yellow skin and white flesh with a firm and rather dry texture. Pineapple-like flavor is somewhat acidic. Pineapple quince must be peeled, cored, and cooked (typically poached, stewed, baked, or braised).

**Perfumed** – Fruit is shaped like a minifootball with smooth yellow skin and white flesh. Flavor of the perfumed quince is tart. Perfumed quince must be peeled, cored, and cooked (often used in jams, jellies, marmalades, and syrups).

### **Ordering Specifications**

#### **Common packaging:**

2-layer tray packs Bulk cartons

**Grades:** No U.S. grades given.

### **Receiving and Inspecting**

Good quality quinces should be large and smooth. Minor bruising should not affect eating quality since quinces are cooked.



### **Storing and Handling**

Temperature/humidity recommendations for short-term storage of 7 days or less:

32-36 degrees F/0-2 degrees C 90-98% relative humidity

#### **Retail display tips:**

Water sprinkle: No Top ice: No

#### **Ethylene production/sensitivities:**

Produces ethylene: Yes–high Sensitive to ethylene exposure: Yes

#### **Storing tips:**

Quinces are high producers of ethylene; keep away from fruits and vegetables that may be damaged by the gas.

#### Handling tips:

Quinces bruise easily; handle with care.

### Nutrition\*

Serving Size 1 Quince (92g)

Amount Per Serving	<u>% Daily Value</u>
Calories 50	
Calories from Fat 0	
Total Fat Og	0%
Saturated Fat Og	0%
Cholesterol Omg	
Sodium Omg	
Total Carbohydrate 14g	
Dietary Fiber 2g	
Sugars 12g	
Protein Og	
Vitamin A	0%
Vitamin C	25%
Calcium	
Iron	4%

\*These values have not been adopted or approved by FDA. They have been obtained from USDA's Handbook 8, or other databases developed by PMA and its members. While PMA believes use of non-FDA-approved data should not result in FDA regulatory action, such a result can never be assured. Consultation with company counsel is suggested before the data is used in conjunction with the marketing of specific products.





### Troubleshooting

#### **Bruising:**

Quinces are very susceptible to bruising; handle product with care; do not drop shipping containers on the floor.

#### Water-soaked or soft spots:

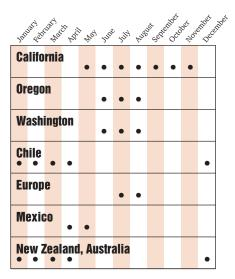
These are indications of freeze damage. To prevent freeze damage, do not store quinces below 30 degrees F/1 degree C.



## **Raspberries**

### Availability

Some major production areas include:



### Variety/Type Descriptions

Red raspberry varieties include Meeker, Willamette, Amity, Heritage, and Sweet Briar. Golden raspberries are also available in limited supplies. Due to varietal differences the appearance of red raspberries can vary from dull and dark to bright and shiny.

### **Ordering Specifications**

#### **Common packaging:**

- 5-lb. boxes holding 12 6-oz. or 9 8-oz. containers
- 6-lb. boxes holding 12 8-oz. containers 9-lb. boxes holding 24 6-oz. containers

#### **Grades:**

U.S. No. 1 U.S. No. 2

Note: Not all raspberries are graded. Ungraded berries are called "unclassified." Differences between grades are based primarily on external appearance.

### **Receiving and Inspecting**

Good quality raspberries should be dry, plum, and firm. Avoid moldy, soft, or leaky berries, or berries that break apart easily and don't hold their shape.

### **Storing and Handling**

Temperature/humidity recommendations for short-term storage of 7 days or less:

32-36 degrees F/0-2 degrees C 90-98% relative humidity

#### **Retail display tips:**

Water sprinkle: No Top ice: No

#### **Ethylene production/sensitivities:**

Produces ethylene: Yes-very low Sensitive to ethylene exposure: No

#### Handling tips:

Raspberries are highly perishable and should be used within 1-2 days after arrival. Handle berries with care to prevent damage.

### Nutrition\*


Serving Size 1 cup Raspberries (123g)

Amount Per Serving	<u>% Daily Value</u>
Calories 60	
Calories from Fat 5	
Total Fat 0.5g	
Saturated Fat Og	0%
Cholesterol Omg	0%
Sodium Omg	
Total Carbohydrate 14g	5%
Dietary Fiber 8g	33%
Sugars 6g	
Protein 1g	
Vitamin A	4%
Vitamin C	50%
Calcium	
Iron	4%

\*These values have not been adopted or approved by FDA. They have been obtained from USDA's Handbook 8, or other databases developed by PMA and its members. While PMA believes use of non-FDA-approved data should not result in FDA regulatory action, such a result can never be assured. Consultation with company counsel is suggested before the data is used in conjunction with the marketing of specific products.







### Troubleshooting

#### Leaking; deterioration:

Berries may leak or begin to deteriorate if they are mishandled. For best quality, handle berries with care; do not drop shipping containers on the floor.

#### **Decay:**

Raspberries may decay if they are allowed to stand at room temperature. Keep raspberries properly refrigerated until ready to use or display.

#### **Product breakdown:**


Raspberries are sensitive to even light freezing. To prevent this, do not store raspberries below 30 degrees F/ -1 degree C.



## **Strawberries**

### **Availability**

Some major production areas include:



NOTE: Other major production areas include New York, Pennsylvania, and Oregon.

### Variety/Type Descriptions

Fresh strawberries are not typically sold by variety, but rather according to their point of origin. California-grown varieties include Chandler, Selva, Seascape, and Camaroso.

### **Ordering Specifications**

#### **Common packaging:**

12-lb. flats holding 12 one-pint containers
9-lb. flats holding 8 16-oz. clamshells or 16 8-oz. clamshells
6-lb. bulk half-trays
6-lb. trays holding place-packed strawberries with stems

#### **Grades:**

U.S. No. 1 U.S. Combination U.S. No. 2

NOTE: Not all strawberries are graded. Ungraded berries are called "unclassified." Differences between grades are based primarily on external appearance.

### **Equivalents**

- 1 pint = approximately 12 large stemmed berries
- 1 pint = approximately 36 small berries
- 1 pint = approximately 3 ¼ cups whole medium berries
- 1 pint = approximately 2 ¼ cups sliced berries
- 1 pint = approximately 1 2/3 cups puree 1 cup whole strawberries =

approximately 4 ounces

### **Receiving and Inspecting**

Strawberries should be plump and firm with a bright red color and natural shine. Caps should be fresh, green, and intact. Avoid strawberries with green or white color, or those that appear mushy, shriveled, or leaky.

### **Storing and Handling**

#### Temperature/humidity recommendations for short-term storage of 7 days or less:

32-36 degrees F/0-2 degrees C 90-98% relative humidity

#### **Retail display tips:**

Water sprinkle: No Top ice: No

#### Ethylene production/sensitivities:

Produces ethylene: Yes–very low Sensitive to ethylene exposure: No

#### **Storing tips:**

Place strawberries in the cooler immediately upon receiving. Do not spray berries with water or remove caps during storage.

#### Handling tips:

Handle strawberries with care to prevent damage.

### Nutrition\*

Serving Size 8 medium Strawberries (147g)

Amount Per Serving <u>% Daily Value</u>
Calories 50
Calories from Fat 0
Total Fat 0g0%
Saturated Fat Og 0%
Cholesterol Omg 0%
Sodium Omg 0%
Total Carbohydrate 12g 4%
Dietary Fiber 4g16%
Sugars 8g
Protein 1g
Vitamin A
Vitamin C 160%
Calcium
Iron

\*These values are based on the proposal published by FDA in the Federal Register of March 20, 2002. While PMA believes that use of these data should not result in FDA regulatory action, such a result can never be assured. Consultation with Company counsel is suggested before the data is used in conjunction with the marketing of specific products.





### Troubleshooting

#### Loss of color or flavor; shriveling:

Strawberries may lose color and flavor or begin to shrivel if stored for long periods of time. For best quality, maintain proper storage temperatures and use strawberries soon after receiving.

#### Internal breakdown:

Strawberries may begin to deteriorate if they are sprayed before or during storage, or if the green caps are removed prior to rinsing. For best quality, do not spray berries during storage. (Berries should not be rinsed until just before they are used. Remove green caps after berries are rinsed to help preserve the strawberry flavor and prevent internal breakdown.)

#### **Decay:**

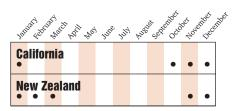
Delays in cooling strawberries soon after harvest or handling strawberries at temperatures above 36 degrees F/2 degrees C will accelerate the growth of gray mold. In addition to maintaining proper temperatures, shippers may use 15% carbon dioxide-enriched air during transportation to delay decay incidence on strawberries. For best quality, always inspect strawberries carefully upon arrival.



## **Tamarillos**

### Availability

Some major production areas include:



### Variety/Type Descriptions

Egg-shaped fruit with pointed end. Smooth skin is glossy and ranges in color from golden-yellow to scarlet. Golden apricot-colored flesh contains seeds; flavor is somewhat bitter, tart, and tomato-like. Tamarillo texture is meaty. Tamarillos must be peeled and are best when cooked (sauces, chutneys, relishes).

### **Ordering Specifications**

#### Common packaging:

Single-layer tray packs Bulk cartons

**Grades:** No U.S. grades given.

### **Receiving and Inspecting**

Good quality tamarillos should be firm and heavy. Tamarillos are generally sold with stems attached. A ripe tamarillo should yield to gentle pressure and emit a fragrant aroma.

### **Storing and Handling**

**Temperature/humidity recommendations for short-term storage of 7 days or less:** 45-50 degrees F/7-10 degrees C 85-95% relative humidity

#### **Retail display tips:** Water sprinkle: No

Top ice: No

#### Ethylene production/sensitivities:

Produces ethylene: Yes–very low Sensitive to ethylene exposure: No

#### Handling tips:

Handle tamarillos with care to avoid bruising.

### **Nutrition**

Nutrition information for Tamarillos is not available in the data bases used by PMA.





### Troubleshooting

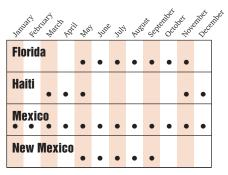
#### Pitting of skin; discoloration:

These are indications of chill injury. To prevent chill injury, do not store tamarillos below 45 degrees F/7 degrees C.

## **Tamarinds**

### Availability

Some major production areas include:



NOTE: Other major production areas include Jamaica and Granada.

### Variety/Type Descriptions

Also called tamarindo. Brittle brown shells shaped like plump string beans. Pulp inside is soft and brown; contains medium-sized seeds. Pulp flavor is a cross between apricots and dates and is also somewhat lemony. Texture is soft and slightly dry. Pulp may be eaten uncooked or used as an ingredient in chutneys and curried dishes.

### **Ordering Specifications**

**Common packaging:** Bulk cartons Film bags

**Grades:** No U.S. grades given.

### **Receiving and Inspecting**

Good quality tamarind pods should be whole with few cracks. Avoid crumbled product.



### **Storing and Handling**

#### Temperature/humidity recommendations for short-term storage of 7 days or less:

45-50 degrees F/7-10 degrees C 85-95% relative humidity

#### **Retail display tips:**

Water sprinkle: No Top ice: No

#### **Ethylene production/sensitivities:**

Produces ethylene: No Sensitive to ethylene exposure: No

#### **Storing tips:**

For best quality, place tamarinds in vented plastic bags or boxes with plastic liners during storage.

#### Handling tips:

Tamarind pods are brittle and can crack easily. Keep handling to a minimum.


### Nutrition\*

Serving Size 25 Tamarinds (50g)

Amount Per Serving	<u>% Daily Value</u>
Calories 120	
Calories from Fat 0	
Total Fat Og	0%
Saturated Fat 0g	0%
Cholesterol Omg	0%
Sodium 15mg	
Total Carbohydrate 31g	
Dietary Fiber 3g	10%
Sugars (Not Available)	
Protein 1g	
Vitamin A	
Vitamin C	
Calcium	4%
Iron	

\*These values have not been adopted or approved by FDA. They have been obtained from USDA's Handbook 8, or other databases developed by PMA and its members. While PMA believes use of non-FDA-approved data should not result in FDA regulatory action, such a result can never be assured. Consultation with company counsel is suggested before the data is used in conjunction with the marketing of specific products.





### Troubleshooting

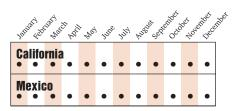
#### **Cracked or crumbled pods:**

Tamarind pods are brittle and very susceptible to cracking or crumbling. Keep handling to a minimum; do not stack or pile product. Maintain humidity level of 85-95% during storage.

## Tomatillos

### Availability

Some major production areas include:



### Variety/Type Descriptions

Small round fruit covered with a parchment-like green husk. Fruit resembles a green Cherry tomato. Green flesh contains tiny seeds; solid texture. Tomatillo flavor is lemony and slightly acidic. Husks must be removed before using. Tomatillos may be used cooked (stews, casseroles) or uncooked (chopped into salads, guacamole, cold soups, and sandwiches).

### **Ordering Specifications**

#### **Common packaging:**

10-lb. bulk cartons Prepackaged containers

**Grades:** No U.S. grades given.

### **Receiving and Inspecting**

Good quality tomatillos should be firm and dry with clean, close-fitting husks. Avoid soft tomatillos or those that exhibit black discoloration or mold.



### **Storing and Handling**

Temperature/humidity recommendations for short-term storage of 7 days or less: 45-50 degrees F/7-10 degrees C 85-95% relative humidity

#### **Retail display tips:** Water sprinkle: No

Top ice: No

#### Ethylene production/sensitivities:

Produces ethylene: No Sensitive to ethylene exposure: No

#### Storing tips:

Keep tomatillos dry and well ventilated during storage.

#### Handling tips:

Handle tomatillos with care to minimize bruising.

### Nutrition\*

Serving Size 2 medium Tomatillos (68g)

Amount Per Serving	<u>% Daily Value</u>
Calories 20	
Calories from Fat 5	
Total Fat 0.5g	
Saturated Fat 0g	
Cholesterol Omg	
Sodium Omg	
Total Carbohydrate 4	lg 1%
Dietary Fiber 1g	5%
Sugars (Not Availa	ible)
Protein 1g	
Vitamin A	
Vitamin C	
Calcium	
Iron	

\*These values have not been adopted or approved by FDA. They have been obtained from USDA's Handbook 8, or other databases developed by PMA and its members. While PMA believes use of non-FDA-approved data should not result in FDA regulatory action, such a result can never be assured. Consultation with company counsel is suggested before the data is used in conjunction with the marketing of specific products.



### Troubleshooting


#### Pitting; discoloration; increased decay:

These are all indications of chill injury. To prevent chill injury, do not store tomatillos below 45 degrees F/ 7 degrees C.

## Tomatoes

### **Availability**

Some major production areas include:



### Variety/Type Descriptions

Although there are many varieties of tomatoes, they are generally sold according to type. The most common types include:

**Cherry** – Small round shape with shiny red skin and firm flesh.

**Grape** – Small oblong shape with shiny red skin, firm flesh, and concentrated flavor. Also known as Bryan or baby Romas. Originally propagated in China, grape tomatoes are now widely cultivated. Flavor is more concentrated and sugar content higher than in conventional varieties.

**Roma** – Plump, oblong shape with shiny red skin and firm flesh.

**Round/Globe** – Round shape with shiny red skin and firm flesh.

**Teardrop** – Small, pear-shaped tomatoes 1-1½" long with a crisp, sweet flavor. Also called poire-joli or pear tomatoes. Red teardrops are bright orange-red, yellow teardrops are yellow with an under-blush of green.

NOTE: Tomatoes are generally designated as vine ripes or mature greens. Vine ripe tomatoes are picked at stages 2, 3, and sometimes 4 of ripeness. Mature green tomatoes are picked at stages 1 or 2 of ripeness.



### **Ripening Progression**

- Stage 1/Green Tomato surface is completely green; shade of green may vary from light to dark.
- Stage 2/Breakers Definite break of color from green to yellow-tan, pink, or red on 10% or less of tomato surface.
- Stage 3/Turning Yellow-tan, pink, or red color shows on over 10% but not more than 30% of tomato surface.
- Stage 4/Pink Pink or red color shows on over 30% but not more than 60% of tomato surface.
- Stage 5/Light Red Pinkish-red or red color shows on over 60% but not more than 90% of tomato surface.
- Stage 6/Red Red color shows on over 90% of tomato surface.

### **Ordering Specifications**

#### **Common packaging:**

Vine Ripes/Mature Greens: 2 to 3-layer place pack lugs 25-lb. bulk containers

Romas: 25-lb. bulk containers

Cherry: Flats holding 12 one-pint baskets

Greenhouse: 15-lb. single-layer flats

Grape: 4 7-oz. 4 2.5-lb. clamshells 6 1-lb. clamshells 12 1-pint clamshells


Teardrop: 12 6-oz. packages

#### **Grades:**

U.S. No. 1 U.S. Combination U.S. No. 2 U.S. No. 3

Greenhouse tomatoes: U.S. No. 1 U.S. No. 2

NOTE: Not all tomatoes are graded. Ungraded tomatoes are called "unclassified." Differences between grades are based primarily on external appearance. Round/Globe



#### Sizes:

As of November 6, 2000, new size specifications for Central and South Florida growers only are:

6X7 (formerly Medium) =  $2^{-9}/_{32}$  to  $2^{-19}/_{32}$  inches.

6X6 (formerly Large) =  $2^{-17}/_{32}$  to  $2^{-29}/_{32}$  inches.

5X6 (formerly Extra large) =  $2-\frac{25}{32}$ 



7x7**	Small**	<b>2-</b> <sup>4</sup> / <sub>32</sub>	2-%/32
6x7	Medium	2- <sup>8</sup> /32	2-17/32
6x6	Large	<b>2-</b> <sup>16</sup> / <sub>32</sub>	2-25/32
5x6	Extra Large	<b>2-</b> <sup>24</sup> / <sub>32</sub>	

\*Old size designations may still be given to tomatoes that are not inspected by the USDA.

\*\*Under a federal marketing order, Florida does not ship small tomatoes.

### **Receiving and Inspecting**

Good quality tomatoes should have bright, shiny skins (regardless of degree of ripeness) and firm flesh. Avoid tomatoes that are soft or mushy, lacking in color, or have blemishes or growth cracks. Inspect tomatoes immediately upon arrival to ensure that the degree of ripeness, size, and quantity is consistent with order specifications.

## **Tomatoes**

### **Storing and Handling**

#### Temperature/humidity recommendations for short-term storage of 7 days or less:

Ripe and mature green: 60-65 degrees F/16-18 degrees C 85-95% relative humidity

#### **Retail display tips:**

Water sprinkle: No Top ice: No

#### **Ethylene production/sensitivities:**

Produces ethylene: Mature green: Yes–low Ripe: Yes–medium

Sensitive to ethylene exposure: Mature green: Yes Ripe: No

#### **Storing tips:**

To delay ripening of mature green tomatoes, store at 55-60 degrees F/ 13-16 degrees C. Tomatoes are very susceptible to chill injury and should not be stored below 50 degrees F/ 10 degrees C. If ripe tomatoes must be placed in a cooler, wrap boxes in thermal blankets and store near the cooler door to reduce the possibility of chill injury. Keep unripe tomatoes out of direct sunlight.

#### Handling tips:

Tomatoes are delicate and can bruise easily which may promote spoiling. Handle tomatoes with care; do not drop containers on the floor or dump tomatoes. Store and display tomatoes stem-end up to help preserve quality.

### Nutrition\*

Serving Size 1 medium Tomato (148g)

Amount Per Serving	<u>% Daily Value</u>
Calories 35	
Calories from Fat 5	
Total Fat 0.5g	
Saturated Fat	(Not Available)
Cholesterol Omg	0%
Sodium 5mg	0%
Total Carbohydrate 7g	
Dietary Fiber 1g	
Sugars 4g	
Protein 1g	
Vitamin A	20%
Vitamin C	40%
Calcium	
Iron	

\*These values are based on the proposal published by FDA in the Federal Register of March 20, 2002. While PMA believes that use of these data should not result in FDA regulatory action, such a result can never be assured. Consultation with Company counsel is suggested before the data is used in conjunction with the marketing of specific products.

### Troubleshooting

### Decay; softening; loss of flavor; failure of mature greens to ripen properly:

These are indications of chill injury. To prevent chill injury, do not store tomatoes below 50 degrees F/ 10 degrees C. Moisture accumulation on or in containers during storage may also promote product decay. Store containers off the floor to keep them from getting damp. Maintain moderate air circulation and inspect tomatoes daily during storage.

#### **Bruising:**

Tomatoes bruise easily and may eventually spoil. To prevent bruising and possible spoilage, handle tomatoes with care; do not drop shipping containers on the floor.

#### **Uneven color development:**

Exposing tomatoes to temperatures above 86 degrees F/30 degrees C for longer than a few hours will result in uneven color development of mature green or breaker tomatoes.



## Watermelons

### Availability

Some major production areas include:

yan	Jary Feb	Dary Nat	in ng	1 12	' JUNE	2 JUN	PIDE	yst get	eniber Octó	pet to the	Decet	ğ
Ca	lifo	rnia	1		•	•	•	•				
Fie	orid	a	•	•	•	•	•	•	•	•	•	
Ge	org	ia			•	•	•					
Te	xas			•	•	•	•	•	•	•	•	
M	exi(	CO •	•	•	•					•	•	

### Variety/Type Descriptions

Many types of watermelon are grown throughout the United States. The most common types sold commercially include:

**Icebox** – Round shape with dark or light green rind. Juicy red or yellow flesh with seeds.

**Picnic** – Large round or oblong shape. Rind color ranges from light to dark green, with or without stripes. Red juicy flesh with seeds.

**Seedless** – Oval to round shape. Light green rind with dark green stripes. Juicy red or yellow flesh with a few tiny white edible seeds.

**Yellow** – Oblong to long shape. Light green rind with mottled stripes. Juicy yellow to bright orange flesh.

### **Ordering Specifications**

#### **Common packaging:**

35- to 85-lb. cartons holding various counts Bulk bins

#### **Grades:**

U.S. Fancy U.S. No. 1 U.S. No. 2

#### Sizes:

Picnic: 15-45 pounds Ice Box: 5-15 pounds Seedless: 10-25 pounds Yellow: 10-30 pounds

### **Receiving and Inspecting**

A good quality watermelon should exhibit shape and rind color that is characteristic of its variety. All varieties should be firm and symmetrical. Watermelons should be ripe upon arrival. They do not ripen after harvesting. Ripe indicators include a dull rind, dried stem, and yellowish underside where the melon touched the ground. A ripe watermelon will also produce a distinct hollow sound when thumped. Immaturity is indicated by a shiny rind and a white, pale green, or light yellow underside.

### **Storing and Handling**

#### Temperature/humidity recommendations for short-term storage of 7 days or less:

45-50 degrees F/7-10 degrees C 85-95% relative humidity

#### **Retail display tips:**

Water sprinkle: No Top ice: No

#### **Ethylene production/sensitivities:**


Produces ethylene: No Sensitive to ethylene exposure: Yes

#### **Storing tips:**

Keep watermelon away from ethyleneproducing fruits and ripening rooms.

#### Handling tips:

Handle watermelon with care to prevent external or internal bruising.





### Nutrition\*

Serving Size 1/18 medium Watermelon (259g)

Amount Per Serving	<u>% Daily Value</u>
Calories 100	
Calories from Fat 0	
Total Fat Og	
Saturated Fat Og	
Cholesterol Omg	
Sodium 10mg	
Total Carbohydrate 25g.	
Dietary Fiber 2g	
Sugars 23g	
Protein 1g	
Vitamin A	
Vitamin C	
Calcium	
Iron	

\*These values are based on the proposal published by FDA in the Federal Register of March 20, 2002. While PMA believes that use of these data should not result in FDA regulatory action, such a result can never be assured. Consultation with Company counsel is suggested before the data is used in conjunction with the marketing of specific products.

### Troubleshooting

#### Pitting of rind; off flavor; loss of color:

These are indications of chill injury. To prevent chill injury, do not store watermelon below 41 degrees F/5 degrees C.

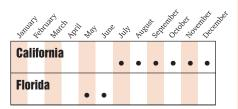
#### Mealy or soft flesh:

Watermelon is extremely sensitive to ethylene gas; exposure will promote softening of flesh. For best quality, keep watermelon separated from ethyleneproducing fruits. Do not store near ripening rooms.

## White Sapotes

### Availability

Some major production areas include:



### Variety/Type Descriptions

Round fruit; size similar to an orange or grapefruit. Skin color ranges from bright green to bright yellow; flesh is creamcolored with a few flat seeds. White sapote flavor is sweet and mild. Flavor of specific varieties varies from fruity to coconut or caramel-like. Texture of a ripe Sapote is soft and somewhat juicy. Flesh only is edible; may be eaten plain or pureed and added to beverages or used as an ingredient in baked goods.

### **Ordering Specifications**

Common packaging:

9 10-lb. packs Single-layer tray packs

Grades:

No U.S. grades given.

### **Receiving and Inspecting**

White sapotes are best when received while still hard and allowed to ripen at room temperature.

NOTE: Sapotes ripen very quickly. A ripe sapote will give to gentle pressure.



### **Storing and Handling**

#### Temperature/humidity recommendations for short-term storage of 7 days or less:

Unripe: 60-65 degrees F/16-18 degrees C 85-95% relative humidity Ripe: 45-50 degrees F/7-10 degrees C 90-95% relative humidity

#### Retail display tips:

Water sprinkle: No Top ice: No

#### **Ethylene production/sensitivities:**

Produces ethylene: Yes Sensitive to ethylene exposure: Yes

#### Storing tips:

Exposure to ethylene gas may cause accelerated ripening and softening.

#### Handling tips:

White sapotes bruise easily; handle with care.

### Nutrition\*

Serving Size 1 Sapote (225g)

Amount Per Serving	<u>% Daily Value</u>
Calories 310	
Calories from Fat 15	
Total Fat 1.5g	
Saturated Fat 0g	
Cholesterol Omg	
Sodium 25mg	
Total Carbohydrate 76g	
Dietary Fiber 6g	
Sugars Og	
Protein 5g	
Vitamin A	15%
Vitamin C	
Calcium	10%
Iron	

\*These values have not been adopted or approved by FDA. They have been obtained from USDA's Handbook 8, or other databases developed by PMA and its members. While PMA believes use of non-FDA-approved data should not result in FDA regulatory action, such a result can never be assured. Consultation with company counsel is suggested before the data is used in conjunction with the marketing of specific products.



### Troubleshooting

#### **Bruising:**

White sapote skin is very thin and susceptible to bruising. To prevent bruising, handle sapotes with care; do not drop shipping containers on the floor.


#### Brown discoloration of skin; increased decay:

These are indications of chill injury. To prevent chill injury, do not store white sapotes below 45 degrees F/7 degrees C.

# Artichokes

### **Availability**

Some major production areas include:



### Variety/Type Descriptions

**Big Heart** – Thornless, conical artichoke; green color with some purple tinge. Some frost damage may appear on petals during winter which is only a cosmetic defect. Good flavor and wide hearts.

**Desert Globe** – Conical to round in shape; green color. Thorns are less prominent with this variety. Some frost damage may appear on petals during winter, which is only a cosmetic defect. Good edible petals with well-developed hearts.

**Green Globe** – Globe-shaped in winter and spring; conical-shaped in summer and fall. Green color with some purple at the base in summer. Thorns are more prominent in summer and fall. Some frost damage may appear on petals during winter, which is only a cosmetic defect. Good edible petals with heavy hearts.

**Imperial Star** – Thornless; generally conical-shaped; seasonal variations will be rounded; glossy, green color; compact appearance. Winter harvests may show frost damage on outer petals. This is a cosmetic defect only. Frost tends to enhance the flavor.

### **Ordering Specifications**

#### **Common packaging:**

22-lb. cartons

#### **Grades:**

U.S. No. 1 U.S. No. 2

Differences between grades are based primarily on external appearance.

#### Sizes:

Small (2 inches or less in diameter) Medium (8 to 10 ounces each) Large (15 to 20 ounces each)

### **Receiving and Inspecting**

Artichokes should be heavy for their size, compact, and firm with soft green color. Shape and color will vary somewhat, depending on variety and season. During spring, artichokes will be globe-shaped; during the summer and fall, artichokes will be more conical with slightly flared petals. During winter, artichokes may exhibit a white blistered or bronze appearance due to exposure to frost. This cosmetic defect does not affect quality, and in fact, enhances the nutty flavor of the artichoke. Avoid artichokes that appear wilted, moldy, significantly discolored, or woody.

### **Storing and Handling**

#### **Temperature/humidity recommendation for short-term storage of 7 days or less:** 32-36 degrees F/0-2 degrees C

90-98% relative humidity

#### **Retail display tips:**

Water sprinkle: Ok Top Ice: Ok

#### Ethylene production/sensitivities:

Produces ethylene: No Sensitive to ethylene exposure: No

#### Handling tips:

Handle artichokes with care to avoid bruising.

#### **Preparation tips:**

Wash artichoke under running water. Pull off lower outer petals. Cut stems to 1 inch or less. Snip off tips of petals. Place in acidified water to preserve green color. Cook by boiling, steaming, microwaving, or sautéing.





### Nutrition\*

Serving Size 1 medium Artichoke (128g)

Amount Per Serving	<u>% Daily Value</u>
Calories 60	
Calories from Fat 0	
Total Fat Og	0%
Saturated Fat Og	0%
Cholesterol Omg	0%
Sodium 120mg	
Total Carbohydrate 13g	
Dietary Fiber 7g	
Sugars 3g	
Protein 4g	
Vitamin A	
Vitamin C	25%
Calcium	
Iron	10%

\*These values have not been adopted or approved by FDA. They have been obtained from USDA's Handbook 8, or other databases developed by PMA and its members. While PMA believes use of non-FDA-approved data should not result in FDA regulatory action, such a result can never be assured. Consultation with company counsel is suggested before the data is used in conjunction with the marketing of specific products.

### Troubleshooting

#### Wilting or molding:

Artichokes may wilt or become moldy if they are stored under improper temperature and humidity conditions. For best quality, maintain a storage temperature of 32-36 degrees F/0-2 degrees C and a humidity level of 90-98%.

#### Significant discoloration:

This may indicate damage resulting from rough handling. To prevent discoloration, handle artichokes with care.

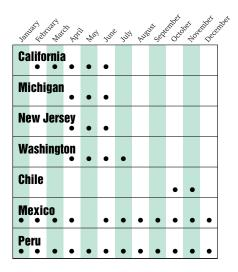
#### Woody appearance:

This may indicate over mature product. Be sure to inspect artichokes carefully upon arrival for best quality and freshness.

## Asparagus

### Availability

Some major production areas include:



### Variety/Type Descriptions

Asparagus is a member of the lily family. Commercial forms are actually the shoots of the immature plant. The two most common types are:

**Green** – Predominant type for fresh availability. Green stalks with some white at base. Green tips with some purple tinge.

**White** – Almost perfectly smooth and rounded at the tip, with no bract development visible. Spears are thicker, more tender, and have a more subtle flavor than green asparagus.

### **Ordering Specifications**

#### **Common packaging:**

28-lb. pyramid cartons holding bunches 12- to 15-lb. ½-pyramid cartons 30-lb. loose-fill pyramid cartons

#### **Grades:**

U.S. No. 1, U.S. No. 2

#### Sizes:

Washington:

Small  $= \frac{1}{4}$ " to  $\frac{3}{8}$ " Standard  $= \frac{3}{8}$ " and larger Large and Jumbo  $= \frac{7}{16}$ " and larger

#### Other areas:

Small  $- {}^{3}/{}_{16}$ " and larger Standard  $- {}^{5}/{}_{16}$ " and larger Large:  ${}^{7}/{}_{16}$ " and larger Extra Large  $- {}^{10}/{}_{16}$ " and larger Jumbo  $- {}^{13}/{}_{16}$ " and larger

### **Receiving and Inspecting**

Asparagus should be fresh and firm with compact tips. Spears should be straight and round, and should snap easily when bent. Contrary to popular belief, diameter of spears is not an indicator of quality. Spears with larger diameters are just as tender and flavorful as slender spears. Avoid asparagus with wilted appearance or spreading tips.

### **Storing and Handling**

## Temperature/humidity recommendation for short-term storage of 7 days or less:

32-36 degrees F/0-2 degrees C 90-98% relative humidity

#### **Retail display tips:**

Water sprinkle: Ok Top ice: No

#### Ethylene production/sensitivities:

Produces ethylene: No Sensitive to ethylene exposure: Yes

#### Storing tips:

To promote better shelf life, stand asparagus, butt-end down, in 1 inch water. Store away from ethyleneproducing fruits and ripening rooms.

### Nutrition\*

Serving Size 5 Asparagus Spears (93g)

Amount Per Serving <u>% Daily Value</u>
Calories 20
Calories from Fat 0
Total Fat 0g 0%
Saturated Fat Og 0%
Cholesterol Omg 0%
Sodium Omg 0%
Total Carbohydrate 4g 1%
Dietary Fiber 2g 8%
Sugars 2g
Protein 2g
Vitamin A 10%
Vitamin C 15%
Calcium
Iron

\*These values are based on the proposal published by FDA in the Federal Register of March 20, 2002. While PMA believes that use of these data should not result in FDA regulatory action, such a result can never be assured. Consultation with Company counsel is suggested before the data is used in conjunction with the marketing of specific products.



### Troubleshooting

#### Dull gray-green color; limp tips:

These are indications of chill injury. To prevent chill injury, do not store asparagus below 36 degrees F/2 degrees C.

#### **Tough spears:**

Asparagus is sensitive to ethylene; spears may become tough if exposed to the gas. For best quality, store asparagus away from ethylene-producing fruits and ripening rooms.

#### Decay; tough texture; loss of flavor:

Asparagus will deteriorate and lose flavor if stored at high temperatures. For best quality, maintain storage temperature of 32-36 degrees F/0-2 degrees C.

#### Dried up butt ends:

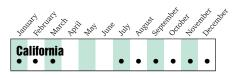
Asparagus butt ends may become dry if exposed to low humidity. For best quality, maintain humidity level of 90-98%. To help maintain quality, stand asparagus bunches, butt-end down, in shallow water. NOTE: Asparagus with white butt ends is less perishable than asparagus with green butt ends.



# **Australian Blue Squash**

### Availability

A major production area includes:



### Variety/Type Descriptions

Large pumpkin-shaped squash that is flattened at both ends. Exterior color is a gray/blue/green color and may even develop an orange tinge upon storing. Interior flesh is orange.

### **Ordering Specifications**

### **Common packaging:** 25-lbs.

Bulk

**Grades:** No U.S. grades given

### **Receiving and Inspecting**

Do not be alarmed by unusual divots in the skin. These are spots where the squash sealed itself.

### **Storing and Handling**

### Temperature/humidity recommendation for short-term storage of 7 days or less:

50-55 degrees F/10-12 degrees C 85-95% relative humidity

#### **Retail display tips:**

Water sprinkle: No Top ice: No

#### Ethylene production/sensitivities:

Produces ethylene: No Sensitive to ethylene exposure: No

#### **Storing tips:**

Store and handle like other hard-shelled squash in a dry, cool place.



### Nutrition\*

Serving Size ¾ cup cooked Australian Blue Squash (85g)

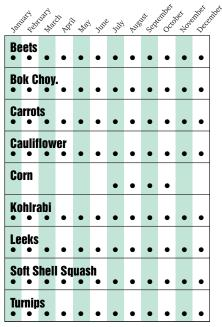
Amount Per Serving % Daily Value
Calories 30
Calories from Fat 0
Total Fat 0g 0%
Saturated Fat Og 0%
Cholesterol Omg 0%
Sodium 0mg 0%
Total Carbohydrate 7g 2%
Dietary Fiber 1g 4%
Sugars 3g
Protein 1g
Vitamin A 70%
Vitamin C 15%
Calcium 2%
Iron

\*These values have not been adopted or approved by FDA. They have been obtained from USDA's Handbook 8, or other databases developed by PMA and its members. While PMA believes use of non-FDA-approved data should not result in FDA regulatory action, such a result can never be assured. Consultation with company counsel is suggested before the data is used in conjunction with the marketing of specific products.



## **Baby Vegetables**

### Availability



NOTE: For major production areas, refer to specific commodity pages.

### Variety/Type Descriptions

Common baby vegetables available commercially include:

Beets - Gold, red, stripes

**Bok Choy** 

Carrots - French, round, white

Cauliflower - White, green, purple

Corn

Kohlrabi – Red, green

Leeks

**Soft-shell Squash** – Green and yellow zucchini, green and yellow summer, crookneck, pattypan, scallopini

#### Turnips

### **Ordering Specifications**

#### **Common packaging:**

Cartons holding 12 to 24 bunches Cartons holding 100-count baby corn 10-lb. cartons holding baby soft-shell squash

#### **Grades:**

No U.S. grades given.

### **Receiving and Inspecting**

Like their larger counterparts, baby vegetables should appear fresh and well colored. Green tops or blossoms should also be fresh and well colored. Avoid baby vegetables that show signs of shriveling, pitting, discoloration, or decay.

### **Storing and Handling**

### Temperature/humidity recommendation for short-term storage of 7 days or less:

Beets, Bok Choy, Carrots, Cauliflower, Corn, Kohlrabi, Leeks and Turnips: 32-36 degrees F/0-2 degrees C 90-98% relative humidity

Soft-Shell Squash: 45-50 degrees F/7-10 degrees C 85-95% relative humidity

#### **Retail display tips:**

Water sprinkle:

- Beets, Bok Choy, Carrots, Corn, Kohlrabi, Leeks, and Turnips – Ok
- Cauliflower, and Soft-Shell Squash No

#### Top ice:

- Beets, Carrots, Corn, Kohlrabi, Leeks and Turnips Ok
- Bok Choy, Cauliflower, and Soft-Shell Squash No

#### **Ethylene production/sensitivities:**

Produces ethylene: No

- Sensitive to ethylene exposure:
- Beets, Bok Choy, Carrots, Cauliflower, Leeks, Soft-Shell Squash, and Turnips – Yes
- Corn, Kohlrabi No



#### Storing tips:

Maintaining proper temperature and humidity conditions during storage is critical for baby vegetables because these items are more susceptible to water loss, chill, and freeze injuries, and physical damage than their larger counterparts. Because of their increased susceptibilities, baby vegetables should be used or displayed soon after receiving. Do not hold for a long period of time. Baby vegetables designated as sensitive to ethylene exposure should be kept away from ethylene-producing fruits and ripening rooms.

#### Handling tips:

Handle baby vegetables with care to prevent physical damage. Do not drop shipping containers on the floor.

### Nutrition

Refer to individual commodity pages for Baby Vegetables' nutrition information.

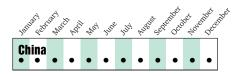
### Troubleshooting

Refer to specific commodity pages.

## **Bamboo Shoots**

### Availability

A major production area includes:



### Variety/Type Descriptions

The young shoots of a dozen or so edible varieties of bamboo are cut as soon as they emerge from the ground. White or ivory-colored, tender and cone-shaped, bamboo shoots are usually found in 4" lengths with the fibrous outer green and brown overlapping leaves removed. The Japanese word for bamboo shoots is takenoko.

### **Ordering Specifications**

#### **Common packaging:**

Water-packed: 127.5- or 8-oz. plastic tubs 2412-oz. packs Fresh: 2-kilogram cartons, bulk Dried: varying sized packages

#### **Grades:**

No U.S. grades given.

#### **Equivalents**

25 slices = 1 cup



### **Receiving and Inspecting**

Look for shoots with no blemishes, consistent color, and crisp texture.

### **Storing and Handling**

**Temperature/humidity recommendation for short-term storage of 7 days or less:** 38-40 degrees F/3-4 degrees C

#### **Retail display tips:**

Water Sprinkle: No Top Ice: No

#### **Ethylene production/sensitivities:**

Produces ethylene: No Sensitive to ethylene: No

### Nutrition\*

Serving Size 1 cup Bamboo Shoots (151g)

Amount Per Serving	<u>% Daily Value</u>
Calories 40	
Calories from Fat 0	
Total Fat Og	
Saturated Fat Og	0%
Cholesterol Omg	0%
Sodium 5mg	0%
Total Carbohydrate 8g	
Dietary Fiber 3g	13%
Sugars 2g	
Protein 4g	
Vitamin A	
Vitamin C	10%
Calcium	
Iron	

\*These values have not been adopted or approved by FDA. They have been obtained from USDA's Handbook 8, or other databases developed by PMA and its members. While PMA believes use of non-FDA-approved data should not result in FDA regulatory action, such a result can never be assured. Consultation with company counsel is suggested before the data is used in conjunction with the marketing of specific products.



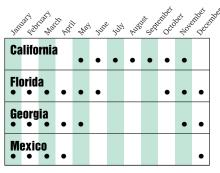
### Troubleshooting

Fresh bamboo shoots are available in the spring. Soft spots, mold, and dark coloring indicate decay caused by age.

## Beans, Snap

### Availability

Some major production areas include:



NOTE: Other major production areas include New York, Oregon, and Wisconsin.

### Variety/Type Descriptions

**Green** – Long, straight pods, green color. Pods should snap easily when bent.

**Yellow wax** – Long, straight pods; creamy to yellow color. Pods should snap easily when bent.

Green and yellow wax beans are also called string beans.

### **Ordering Specifications**

#### **Common packaging:**

15- to 22-lb. cartons30-lb. bushel containers

Beans, yellow wax: 10-lb bulk

#### **Grades:**

U.S. Fancy U.S. No. 1 U.S. Combination U.S. No. 2

Differences between grades are based primarily on external appearance.



### **Receiving and Inspecting**

Good quality snap beans should have long, straight pods and be well colored. They should also be free of decay or blemishes and snap easily when bent.

### **Storing and Handling**

## Temperature/humidity recommendation for short-term storage of 7 days or less:

45-50 degrees F/7-10 degrees C 85-95% relative humidity

#### **Retail display tips:**

Water sprinkle: No Top ice: No

#### **Ethylene production/sensitivities:**

Produces ethylene: No Sensitive to ethylene exposure: Yes

#### **Storing tips:**

Maintain moderate air circulation when storing beans. High air circulation may cause dehydration; low temperatures may cause chill injury. For best quality, keep storage time to a minimum, and separate beans from ethylene-producing fruits and ripening rooms.


### Nutrition\*

Serving Size <sup>3</sup>/<sub>4</sub> cup cut Beans, Snap (83g)

Amount Per Serving	<u>% Daily Value</u>
Calories 20	
Calories from Fat 0	
Total Fat Og	0%
Saturated Fat Og	0%
Cholesterol Omg	0%
Sodium Omg	0%
Total Carbohydrate 5g	
Dietary Fiber 3g	12%
Sugars 2g	
Protein 1g	
Vitamin A	
Vitamin C	10%
Calcium	
Iron	

\*These values are based on the proposal published by FDA in the Federal Register of March 20, 2002. While PMA believes that use of these data should not result in FDA regulatory action, such a result can never be assured. Consultation with Company counsel is suggested before the data is used in conjunction with the marketing of specific products.





### Troubleshooting

#### Pitting; russeting:

These are indications of chill injury. To prevent chill injury, do not store beans below 41 degrees F/5 degrees C.

#### Loss of green color:

Green beans may lose their color if exposed to ethylene gas. For best quality, store beans away from ethyleneproducing fruits and ripening rooms.

#### Wilting; shriveling:

Snap beans may wilt or shrivel if stored in areas with low humidity. For best quality, maintain humidity level of 85-95%.


#### **Decay:**

Storing beans at high temperatures combined with high humidity may promote rapid deterioration. Exposure to high temperatures may also cause rotting or mold. For best quality, maintain storage temperatures of 45-50 degrees F/7-10 degrees C.

## Beets

### Availability

Some major production areas include:



NOTE: Other major production areas include Colorado and Ohio.

### Variety/Type Descriptions

Dark purple-red round roots with purple-red tops and large, dark green leaves. Early or new-crop beets are usually sold with tops attached; latecrop beets are usually sold topped.

Some common varieties are Detroit, Ruby, Crosby, and Early Wonder.

### **Ordering Specifications**

#### **Common packaging:**

25- and 50-lb. sacks holding loose beets Cartons holding 12 or 24 bunches

#### **Grades:**

U.S. No. 1 U.S. No. 2

Differences between grades are based primarily on external appearance.

NOTE: Beets are graded as bunched, with short-trimmed tops, and topped.



### **Receiving and Inspecting**

Choose small to medium-size beets with firm, smooth skins and purple-red color. Tops should be clean, fresh, and tender. Avoid beets that are shriveled, soft, or have rough or flabby skins.

### **Storing and Handling**

### Temperature/humidity recommendation for short-term storage of 7 days or less:

32-36 degrees F/0-2 degrees C 90-98% relative humidity

#### **Retail display tips:**

Water sprinkle: Ok Top ice: Ok

#### Ethylene production/sensitivities:

Produces ethylene: No Sensitive to ethylene exposure: No

### Nutrition\*

Serving Size 1 Beet (82g)

Amount Per Serving	<u>% Daily Value</u>
Calories 35	
Calories from Fat 0	
Total Fat Og	0%
Saturated Fat 0g	0%
Cholesterol Omg	0%
Sodium 65mg	
Total Carbohydrate 8g	
Dietary Fiber 2g	
Sugars 5g	
Protein 1g	
Vitamin A	0%
Vitamin C	6%
Calcium	
Iron	

\*These values have not been adopted or approved by FDA. They have been obtained from USDA's Handbook 8, or other databases developed by PMA and its members. While PMA believes use of non-FDA-approved data should not result in FDA regulatory action, such a result can never be assured. Consultation with company counsel is suggested before the data is used in conjunction with the marketing of specific products.





### Troubleshooting

#### Sprouting; decay:

Beets may begin to sprout or decay if they are stored at high temperatures. For best quality, maintain storage temperature of 32-36 degrees F/0-2 degrees C. Low air circulation may also promote decay; be sure to maintain adequate air circulation while storing beets. Bunched beets are more perishable than topped beets.

#### Wilting:

Beets may begin to wilt if stored in an area with low humidity. For best quality, maintain humidity level of 90-98%.

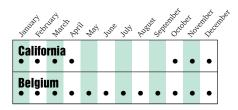
#### Rough, woody texture:

This may be an indication of age. For best quality, choose small to mediumsized beets with tender, fresh green tops. Small size usually indicates younger, more tender beets.

# **Belgian Endive**

### Availability

Some major production areas include:



### Variety/Type Descriptions

A relative of chicory, Belgian endive is characterized by an elongated head (approximately 5 inches) consisting of white, compact leaves with creamy yellow tips. Flavor is mild and slightly bitter.

### **Ordering Specifications**

#### **Common packaging:**

10-lb. wooden boxes

NOTE: Belgian endive is usually packed in layers that are separated by paper.

#### Grades:

No U.S. grades given. Imports are designated as Quality 1.



### **Receiving and Inspecting**

Look for uniformly shaped, firm heads with compact leaves. Avoid Belgian endive with open or green leaves.

### **Storing and Handling**

### Temperature/humidity recommendation for short-term storage of 7 days or less:

32-36 degrees F/0-2 degrees C 90-98% relative humidity

#### **Retail display tips:**

Water sprinkle: Ok Top ice: No

#### **Ethylene production/sensitivities:**

Produces ethylene: No Sensitive to ethylene exposure: Yes

#### Storing tips:

Store Belgian endive in a dark area away from light. Keep away from ethyleneproducing fruits and ripening rooms.


### Nutrition\*

Serving Size 1 cup Belgian Endive (43g)

Amount Per Serving 9	<u>% Daily Value</u>
Calories 10	
Calories from Fat 0	
Total Fat Og	0%
Saturated Fat 0g	0%
Cholesterol Omg	0%
Sodium 10mg	0%
Total Carbohydrate 2g	
Dietary Fiber 1g	5%
Sugars Og	
Protein 1g	
Vitamin A	20%
Vitamin C	
Calcium	
Iron	

\*These values have not been adopted or approved by FDA. They have been obtained from USDA's Handbook 8, or other databases developed by PMA and its members. While PMA believes use of non-FDA-approved data should not result in FDA regulatory action, such a result can never be assured. Consultation with company counsel is suggested before the data is used in conjunction with the marketing of specific products.

> 94 Produce Marketing Association



### Troubleshooting

#### **Open or green leaves:**

Belgian endive leaves may open or turn green if the product is exposed to sunlight. Always store Belgian endive in a dark area. For best quality, display product in its original shipping container.

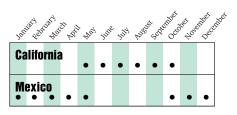
#### Leaf browning:

Storing Belgian endive in a warm area may promote browning of leaves. Exposure to ethylene may also cause leaf browning. For best quality, maintain storage temperature of 32-36 degrees F/ 0-2 degrees C. Keep Belgian endive away from ethylene-producing fruits and ripening rooms.

## **Bitter Melons**

### Availability

Some major production areas include:



### Variety/Type Descriptions

Member of the squash family. Cucumbershaped melon with bumpy greenishyellow skin. Flavor is mild and somewhat bitter. Flavor is most delicate when melon is green. As melon ripens, skin color turns yellowish-orange and flavor becomes stronger. Skin is edible; spongy pulp and seeds should be removed before using.

### **Ordering Specifications**

### **Common packaging:** 10-lb. bulk cartons

**Grades:** No. U.S. grades given.

### **Receiving and Inspecting**

Choose bitter melons with shiny, greenish-yellow skins. Avoid melons with brown spots.

### **Storing and Handling**

**Temperature/humidity recommendation for short-term storage of 7 days or less:** 45-48 degrees F/ 7-8 degrees 85-95% relative humidity

#### **Retail display tips:**

Water sprinkle: No Top ice: No

#### **Ethylene production/sensitivities:**

Produces ethylene: Yes–very low when ripe Sensitive to ethylene exposure: Yes

#### Storing tips:

Keep bitter melon away from ethyleneproducing fruits and ripening rooms.

### Nutrition\*

Serving Size 1 cup Bitter Melon pieces (93g)

Amount Per Serving	<u>% Daily Value</u>
Calories 15	
Calories from Fat 0	
Total Fat Og	0%
Saturated Fat Og	0%
Cholesterol Omg	0%
Sodium Omg	
Total Carbohydrate 3g	
Dietary Fiber 3g	10%
Sugars (Not Available)	)
Protein 1g	
Vitamin A	
Vitamin C	130%
Calcium	
Iron	

\*These values have not been adopted or approved by FDA. They have been obtained from USDA's Handbook 8, or other databases developed by PMA and its members. While PMA believes use of non-FDA-approved data should not result in FDA regulatory action, such a result can never be assured. Consultation with company counsel is suggested before the data is used in conjunction with the marketing of specific products.




### Troubleshooting

## Water-soaked appearance; pitting; accelerated decay:

These are indications of chill injury. To prevent chill injury, do not store bitter melons below 34-36 degrees F/ 1-2 degrees C.

#### Yellowing; loss of green color:

Bitter melons are sensitive to ethylene; exposure to the gas may cause yellowing and loss of green color. For best quality, keep bitter melons away from ethyleneproducing fruits and ripening rooms.

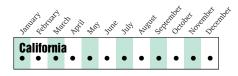




## **Black-eyed Peas**

### Availability

A major production area includes:



### Variety/Type Descriptions

Buff-colored, kidney-shaped bean with a black spot at the inner curve. Sold fresh or dried. Black-eyed peas require less soaking than other dried beans, and presoaked black-eyed peas are also available.

### **Ordering Specifications**

### Common packaging:

12 11-oz. bags or tubs

#### Grades:

No U.S. grades given.

### **Receiving and Inspecting**

Look for clean, unbroken skins with a fresh smell and no slime.

### **Storing and Handling**

#### Temperature/humidity recommendation for short-term storage of 7 days or less: 22.24 degrees E(0.1 degree C

32-34 degrees F/0-1 degree C

#### **Retail display tips:**

Water sprinkle: No Top ice: No

#### **Ethylene production/sensitivities:**

Produces ethylene: No Sensitive to ethylene: No

#### **Storing tips:**

Black-eyed peas will keep refrigerated for about two weeks. Pre-soaked beans may last longer, in consistent temperatures.




### Nutrition\*

Serving Size 1/2 cup Black-eyed Peas (47g)

Amount Per Serving % Daily Value
Calories 20
Calories from Fat 0
Total Fat 0g 0%
Saturated Fat 0g 0%
Cholesterol Omg 0%
Sodium Omg 0%
Total Carbohydrate 4g 1%
Dietary Fiber 1g 5%
Sugars (Not Available)
Protein 2g
Vitamin A 15%
Vitamin C 25%
Calcium 4%
Iron

\*These values have not been adopted or approved by FDA. They have been obtained from USDA's Handbook 8, or other databases developed by PMA and its members. While PMA believes use of non-FDA-approved data should not result in FDA regulatory action, such a result can never be assured. Consultation with company counsel is suggested before the data is used in conjunction with the marketing of specific products.



# **Bok Choy**

### Availability

Some major production areas include:



### Variety/Type Descriptions

Bulb-like base with thick white stalks and large, dark green leaves. Bok choy's mild flavor is similar to cabbage; texture is tender-crisp. Bok choy is normally cooked (stir-fried as a side dish or added to soups).

### **Ordering Specifications**

#### **Common packaging:**

30- to 70-lb. cartons and crates

**Grades:** 

No U.S. grades given.

### **Receiving and Inspecting**

Good quality bok choy should exhibit clean, crisp stalks and fresh-looking leaves. Avoid wilted or significantly discolored product.



### **Storing and Handling**

**Temperature/humidity recommendation for short-term storage of 7 days or less:** 32-36 degrees F/0-2 degrees C 90-98% relative humidity

#### **Retail display tips:**

Water sprinkle: Ok Top ice: No

#### **Ethylene production/sensitivities:**

Produces ethylene: No Sensitive to ethylene exposure: Yes

#### **Storing tips:**

Keep bok choy away from ethyleneproducing fruits and ripening rooms.

### Nutrition\*

Serving Size 1 cup shredded Bok Choy (70g)

Amount Per Serving	<u>% Daily Value</u>
Calories 10	
Calories from Fat 0	
Total Fat Og	0%
Saturated Fat 0g	0%
Cholesterol Omg	
Sodium 45mg	
Total Carbohydrate 2g	
Dietary Fiber less than	1 gram 3%
Sugars Og	
Protein 1g	
Vitamin A	40%
Vitamin C	50%
Calcium	
Iron	4%

\*These values have not been adopted or approved by FDA. They have been obtained from USDA's Handbook 8, or other databases developed by PMA and its members. While PMA believes use of non-FDA-approved data should not result in FDA regulatory action, such a result can never be assured. Consultation with company counsel is suggested before the data is used in conjunction with the marketing of specific products.



### Troubleshooting

#### Wilting:

Bok choy is susceptible to wilting if stored in an area with low humidity. For best quality, maintain humidity level of 90-98%.

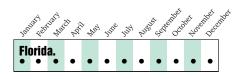
#### Yellowing:

Bok choy is sensitive to ethylene; exposure to the gas may cause yellowing and loss of green color. Damage from ethylene is increased if bok choy is stored in a warm area. To prevent damage from ethylene gas, keep bok choy away from ethylene-producing fruits and ripening rooms. Maintain storage temperature of 32-36 degrees F/ 0-2 degrees C.

## Boniatos

### Availability

A major production area includes:



### Variety/Type Descriptions

Boniato is a tropical sweet potato. It is an oval to elongated tuber with scruffy skin that ranges in color from reddishbrown to pink or purple. Flesh color varies from white to light yellow and exhibits a fluffier and drier texture than regular sweet potatoes. Boniato flavor is slightly sweet and chestnut-like. Boniatos may be cooked like white or regular sweet potatoes. Also called batata dulce or Cuban sweet potato.

### **Ordering Specifications**


#### **Common packaging:**

10- and 25-lb. bulk cartons 50-lb. bags

**Grades:** No U.S. grades given.

### **Receiving and Inspecting**

Choose hard boniatos that are free of soft spots. Avoid moldy, bruised, or sprouting product.



### Storing and Handling

#### **Temperature/humidity recommendation for short-term storage of 7 days or less:** 60-65 degrees F/16-18 degrees C

85-95% relative humidity

#### **Retail display tips:**

Water sprinkle: No Top ice: No

#### Ethylene production/sensitivities:

Produces ethylene: No Sensitive to ethylene exposure: Yes

#### Storing tips:

Store boniatos in a well-ventilated area. Keep boniatos away from ethyleneproducing fruits and ripening rooms.

### Nutrition

Nutrition information for Boniatos is not available in the data bases used by PMA.



### Troubleshooting

#### Decay; pitting; internal discoloration; hard core when boniatos are cooked:

These are indications of chill injury. To prevent chill injury, do not store boniatos below 54 degrees F/ 12 degrees C.

### Brown flesh discoloration; off flavor when cooked:

Boniatos are sensitive to ethylene; exposure to the gas may cause flesh discoloration and off flavors. For best quality, keep boniatos away from ethylene-producing fruits and ripening rooms.

#### Sprouting; pithiness:

Storing boniatos at high temperatures may cause sprouting or pithy texture. To maintain quality, store boniatos at 60-65 degrees F/16-18 degrees C.

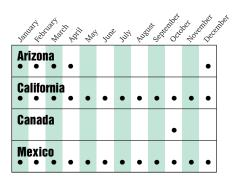
#### **Skin discoloration; mold:**

Exposing boniatos to high humidity may promote skin discoloration and mold. If boniatos must be held for longer than 7 days, reduce temperature to 55 degrees F/13 degrees C and humidity level to 85-90%.

## Broccoli

### Availability

Some major production areas include:



### Variety/Type Descriptions

**Calabrese** – Most predominant variety sold commercially. Light green stalks with compact bud clusters that are dark green with some purple tinge.

### **Ordering Specifications**

#### **Common packaging:**

23-lb. cartons or crate holding bunches

#### **Grades:**

U.S. Fancy U.S. No. 1 U.S. No. 2

NOTE: Not all broccoli is graded. Ungraded broccoli is called "unclassified." Differences between grades are based primarily on external appearance.

### **Receiving and Inspecting**

Good quality broccoli should have freshlooking, light green stalks of consistent thickness. Bud clusters should be compact and dark green with some purple tinge. When pulled apart, some bud clusters may appear yellow around the edges. This does not affect product quality; it simply means that the clusters were not exposed to sunlight during growing. Avoid broccoli with open, flowering, discolored, or water-soaked bud clusters and tough, woody stems.

### **Storing and Handling**

#### **Temperature/humidity recommendation for short-term storage of 7 days or less:** 32-36 degrees F/0-2 degrees C

90-98% relative humidity

#### **Retail display tips:**

Water sprinkle: Ok Top ice: Ok

#### **Ethylene production/sensitivities:**

Produces ethylene: No Sensitive to ethylene exposure: Yes

#### Storing tips:

Keep broccoli away from ethyleneproducing fruits and ripening rooms.

#### Handling tips:

Handle broccoli with care to avoid damage to bud clusters. To revive slightly wilted broccoli, apply ice directly to bunches or plunge in cold water, drain, and place in cooler.

### Nutrition\*

Serving Size 1 medium stalk Broccoli (148g)

Amount Per Serving	<u>% Daily Value</u>
Calories 45	
Calories from Fat 5	
Total Fat 0.5g	
Saturated Fat	(Not Available)
Cholesterol Omg	0%
Sodium 55mg	
Total Carbohydrate 8g	
Dietary Fiber 5g	20%
Sugars 3g	
Protein 5g	
Vitamin A	15%
Vitamin C	220%
Calcium	6%
Iron	

\*Based on information published by FDA.



### Troubleshooting

#### Yellow bud clusters; loss of buds:

Broccoli is sensitive to ethylene; exposure to the gas may cause bud clusters to turn yellow or drop off. Keep broccoli away from ethylene-producing fruits and ripening rooms.

### Discolored leaves; buds dropping off; softening of texture:

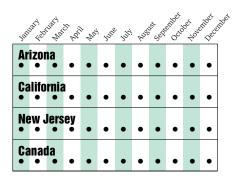
Holding broccoli for long periods of time may cause discoloration, loss of buds or general softening of the product. For best quality, use or display broccoli soon after receiving.



## Broccoli Raab

### Availability

Some major production areas include:



### Variety/Type Descriptions

This close relative to broccoli has medium to dark green leaves on slender, 6-9" stalks topped with small clusters of tiny buds and occasionally small yellow flowers. The entire plant can be eaten. The bitter, pungent flavor is prized in Italian and Chinese cuisines. Also known as rapini, rape, broccoli rabe, brocoletti di rape, brocoletto, cima di rapa, and choy sum.



### **Ordering Specifications**

**Common packaging:** 20-lb. masters, bulk packed

**Grades:** No U.S. grades given

### **Receiving and Inspecting**

Select firm, freshly-colored, smallstemmed broccoli raab with relatively few buds and open flowers. Avoid wilted or yellowed leaves or stems.

### **Storing and Handling**

#### **Temperature/humidity recommendation for short-term storage of 7 days or less:** 32-36 degrees F/0-2 degrees C

90-98% relative humidity

#### **Retail display tips:**

Water sprinkle: Ok Top ice: Ok

#### Ethylene production/sensitivities:

Produces ethylene: No Sensitive to ethylene: Yes

#### Storing tips:

Keep refrigerated and wrapped in a plastic bag for no more than five days.



### Nutrition\*

Serving Size 1 cup Broccoli Raab (113g)

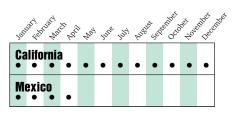
Amount Per Serving <u>% Daily Value</u>
Calories 20
Calories from Fat 0
Total Fat Og 0%
Saturated Fat 0g 0%
Cholesterol Omg 0%
Sodium 20mg 1%
Total Carbohydrate 4g 1%
Dietary Fiber 0g 0%
Sugars Og
Protein 3g
Vitamin A 250%
Vitamin C 120%
Calcium 2%
Iron

\*These values have not been adopted or approved by FDA. They have been obtained from USDA's Handbook 8, or other databases developed by PMA and its members. While PMA believes use of non-FDA-approved data should not result in FDA regulatory action, such a result can never be assured. Consultation with company counsel is suggested before the data is used in conjunction with the marketing of specific products.

## **Brussels Sprouts**

### Availability

Some major production areas include:



### Variety/Type Descriptions

Small, round heads with dark green, compact leaves. Brussels sprouts selection is based primarily on size and appearance.

### **Ordering Specifications**

#### **Common packaging:**

25-lb. volume-fill boxes 10-lb. cartons or flats holding 16 12-oz. cello bags

#### **Grades:**

U.S. No. 1 U.S. No. 2

NOTE: Not all brussels sprouts are graded. Ungraded product is called "unclassified." Differences between grades are based primarily on external appearance.

### **Receiving and Inspecting**

Choose brussels sprouts that are fresh in appearance with good green color. Texture should be firm, leaves compact, and butt ends clean. Avoid puffy, wilted, or yellow sprouts.



### **Storing and Handling**

#### **Temperature/humidity recommendation for short-term storage of 7 days or less:** 32-36 degrees F/0-2 degrees C

90-98% relative humidity

#### **Retail display tips:**

Water sprinkle: Ok Top ice: Ok

#### **Ethylene production/sensitivities:**

Produces ethylene: No Sensitive to ethylene exposure: Yes

#### **Storing tips:**

Keep brussels sprouts away from ethylene-producing fruits and ripening rooms.

#### Handling tips:

For best quality, brussels sprouts should be used shortly after receiving. Keep handling to a minimum to avoid bruising and decay.

### Nutrition\*

Serving Size 4 Brussels Sprouts (76g)

Amount Per Serving	<u>% Daily Value</u>
Calories 35	
Calories from Fat 0	
Total Fat Og	0%
Saturated Fat 0g	0%
Cholesterol Omg	0%
Sodium 20mg	
Total Carbohydrate 7g	
Dietary Fiber 3g	12%
Sugars 2g	
Protein 3g	
Vitamin A	15%
Vitamin C	
Calcium	
Iron	6%

\*These values have not been adopted or approved by FDA. They have been obtained from USDA's Handbook 8, or other databases developed by PMA and its members. While PMA believes use of non-FDA-approved data should not result in FDA regulatory action, such a result can never be assured. Consultation with company counsel is suggested before the data is used in conjunction with the marketing of specific products.





### Troubleshooting

#### Yellowing:

Brussels sprouts may turn yellow if exposed to ethylene gas. To prevent yellowing, keep away from ethyleneproducing fruits and ripening rooms.

#### **Decay:**

Brussels sprouts may decay if they are stored at high temperatures or in an area with low air circulation. For best quality, maintain storage temperature of 32-36 degrees F/0-2 degrees C and provide adequate air circulation.

#### Loss of color; black speckling of leaves:

This may be an indication of age. Do not hold brussels sprouts for long periods of time. For best quality, use or display soon after receiving.

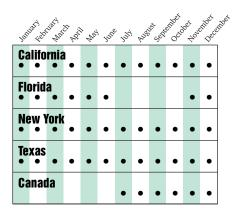
#### Wilting:

Brussels sprouts may wilt if stored in an area with low humidity. For best quality, maintain a humidity level of 90-98%.

## Cabbage

### Availability

Some major production areas include:



### Variety/Type Descriptions

**Green/Domestic** – Round head, light green compact leaves.

**Red** – Round head with compact, purplered leaves. Sweeter flavor than Domestic.

**Savoy** – Round to oblong head with loosely compact, crinkled leaves; pale green color.

### **Ordering Specifications**

#### **Common packaging:**

50-lb. cartons and sacks 40-lb. cartons 1¾-bushel crates

#### **Grades:**

U.S. No. 1 U.S. Commercial

NOTE: Not all cabbage is graded. Ungraded cabbage is called "unclassified." Differences between grades are based primarily on external appearance.

#### Sizes:

Medium Medium-large Large Jumbo

### **Receiving and Inspecting**

Good quality cabbage should be well formed, fairly even colored and heavy for its size. For Green and Red Cabbage, leaves should be very compact and fairly smooth. Savoy cabbage leaves should be crinkled and less compact. Avoid discolored or wilted cabbage.

### **Storing and Handling**

### Temperature/humidity recommendation for short-term storage of 7 days or less:

32-36 degrees F/0-2 degrees C 90-98% relative humidity

#### **Retail display tips:**

Water sprinkle: Ok Top ice: Ok

#### **Ethylene production/sensitivities:**

Produces ethylene: No Sensitive to ethylene exposure: Yes

#### **Storing tips:**

Keep cabbage away from ethyleneproducing fruits and ripening rooms. For best quality, whole heads should be stored untrimmed with wrapper leaves intact.

### **Nutrition**

#### **Green Cabbage**\* Serving Size <sup>1</sup>/<sub>12</sub> medium head Green Cabbage (88g)

Amount Per Serving	<u>% Daily Value</u>
Calories 25	
Calories from Fat 0	
Total Fat Og	
Saturated Fat 0g	
Cholesterol Omg	
Sodium 20mg	
Total Carbohydrate 5	
Dietary Fiber 2g	
Sugars 3g	
Protein 1g	
Vitamin A	
Vitamin C	
Calcium	
Iron	

\*Based on information published by FDA.





Green Cabbage

#### Red Cabbage\*\*

Serving Size 1 cup shredded Red Cabbage (70g)

Amount Per Serving	<u>% Daily Value</u>
Calories 20	
Calories from Fat 0	
Total Fat Og	0%
Saturated Fat 0g	
Cholesterol Omg	0%
Sodium 10mg	0%
Total Carbohydrate 4g	
Dietary Fiber 1g	
Sugars 3g	
Protein 1g	
Vitamin A	
Vitamin C	70%
Calcium	
Iron	

#### Savoy Cabbage\*\*

Serving Size 1 cup shredded Savoy Cabbage (70g)

Amount Per Serving	<u>% Daily Value</u>
Calories 20	
Calories from Fat 0	
Total Fat Og	0%
Saturated Fat 0g	0%
Cholesterol Omg	0%
Sodium 20mg	
Total Carbohydrate 4g	
Dietary Fiber 2g	
Sugars 2g	
Protein 1g	
Vitamin A	15%
Vitamin C	35%
Calcium	
Iron	

\*\*These values have not been adopted or approved by FDA. They have been obtained from USDA's Handbook 8, or other databases developed by PMA and its members. While PMA believes use of non-FDA-approved data should not result in FDA regulatory action, such a result can never be assured. Consultation with company counsel is suggested before the data is used in conjunction with the marketing of specific products.

## Cabbage

### Troubleshooting

#### Yellowing; loss of leaves:

Cabbage is sensitive to ethylene; leaves may turn yellow or drop off if exposed to the gas. Keep cabbage away from ethylene-producing fruits and ripening rooms.

#### Wilting:

Low humidity may cause rapid wilting in cabbage. For best quality, maintain humidity level of 90-98%. Avoid over trimming which may also promote moisture loss and wilting.

#### **Bruising; loose leaves:**

Cabbage may become bruised or lose leaves if it is handled roughly. For best quality, keep handling to a minimum. Do not drop shipping containers on the floor.



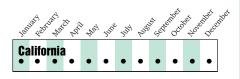
Savoy Cabbage



## **Cactus Leaves**

### Availability

A major production area includes:



### Variety/Type Descriptions

Also called cactus pad or nopales. Flat, broad green pads with tiny thorns. (Thorns are usually removed before cactus leaves are marketed.) Flavor is similar to a cross between green beans and bell pepper; texture is tender. Cactus leaves may be eaten cooked or uncooked (salads, Mexican-style dishes, egg dishes, stir-frys.) Thorns or eyes must be removed before preparing cactus leaves.

### **Ordering Specifications**

#### **Common packaging:**

Bulk cartons Cartons holding 12 8-oz. packages

**Grades:** No U.S. grades given.

### **Receiving and Inspecting**

Good quality cactus leaves should be green with a crisp-firm texture. Avoid pads that appear dry, limp, or soggy.

### Storing and Handling

## Temperature/humidity recommendation for short-term storage of 7 days or less:

45-50 degrees F/7-10 degrees C 85-95% relative humidity

#### **Retail display tips:**

Water sprinkle: No Top ice: No

#### Ethylene production/sensitivities:

Produces ethylene: No Sensitive to ethylene exposure: No

#### Storing tips:

Keep refrigerated and tightly wrapped for up to one week.

### Nutrition\*

Serving Size 1 cup Cactus Leaf slices (118g)

Amount Per Serving	<u>% Daily Value</u>
Calories 20	
Calories from Fat 0	
Total Fat Og	
Saturated Fat 0g	
Cholesterol Omg	
Sodium 25mg	
Total Carbohydrate 4g	
Dietary Fiber 3g	
Sugars (Not Available)	
Protein 2g	
Vitamin A	10%
Vitamin C	
Calcium	
Iron	

\*These values have not been adopted or approved by FDA. They have been obtained from USDA's Handbook 8, or other databases developed by PMA and its members. While PMA believes use of non-FDA-approved data should not result in FDA regulatory action, such a result can never be assured. Consultation with company counsel is suggested before the data is used in conjunction with the marketing of specific products.




### Troubleshooting

#### **Bronze discoloration:**

This is an indication of chill injury. To prevent chill injury, do not store cactus leaves below 41 degrees F/5 degrees C.

#### **Decayed cut stem end:**

Holding cactus leaves for long periods of time may promote decay of the cut stem end, particularly for product that has been damaged during harvesting. For best quality, inspect cactus leaves carefully upon arrival for any damage and store only briefly before using or display.

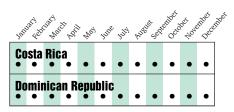




## Calabazas

### Availability

Some major production areas include:



### Variety/Type Descriptions

Round to oblong hard-shell squash. Rind color ranges from green to beige to orange and may be striped or speckled. Bright orange flesh is sweet and finetextured. Flesh only is edible; may be used in soups, stews, or casseroles.

### **Ordering Specifications**

#### **Common packaging:**

35-lb. cases 50-lb. sacks

**Grades:** No U.S. grades given.

### **Receiving and Inspecting**

Calabazas should be heavy for their size; rind should appear dull and stem should be firmly attached. Avoid squash with cracked rinds or soft spots.

### **Storing and Handling**

### Temperature/humidity recommendation for short-term storage of 7 days or less:

45-50 degrees F/7-10 degrees C 85-95% relative humidity

#### **Retail display tips:**

Water sprinkle: No Top ice: No

#### Ethylene production/sensitivities:

Produces ethylene: No Sensitive to ethylene exposure: Yes

#### **Storing tips:**

Keep calabazas away from ethyleneproducing fruits and ripening rooms.

### **Nutrition**

Nutrition information for Calabaza is not available in the data bases used by PMA.



### Troubleshooting

#### Water-soaked spots; pitted rind; accelerated incidence of decay:

These are indications of chill injury. To prevent chill injury, do not store calabaza below 45 degrees F/7 degrees C.

#### **Decay:**

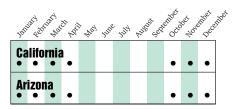
Storing calabaza in an area with high humidity over an extended period may promote decay. When storing calabaza for an extended period of time (longer than 7 days), reduce humidity level to 50-70%.



## **Cardoons/Cardonis**

### Availability

Some major production areas include:



### Variety/Type Descriptions

The stem is of a whitish hue; the leaves are very large, of a slightly grayish-green color on the upper surface, and almost white underneath. In several varieties, at the angle of each division, the leaves are armed with very finely pointed yellow or brown spines from about <sup>1</sup>/<sub>4</sub> inch to over <sup>1</sup>/<sub>2</sub> inch long. Leaf-stalks are very fleshy. The flowers, which usually have pointed scales, resemble those of the artichoke, but are smaller.

### **Ordering Specifications**

#### **Common packaging:**

Carton Wirebound box

#### Grades:

No U.S. grades given.

#### Sizes:

40-45-lb box 50-lb. box 35-lb. box

### **Receiving and Inspecting**

Look for rigid, pale-green stalks with white hearts.

### **Storing and Handling**

### Temperature/humidity recommendation for short-term storage of 7 days or less:

32-34 degrees F/0-1 degrees C 90-95% relative humidity

#### **Retail display tips:**

Water sprinkle: No Top ice: No

#### Ethylene production/sensitivities:

Produces ethylene: No Sensitive to ethylene exposure: Yes-very low

**Storing tips:** Keep damp and cool.



### Nutrition\*

Serving Size 1 cup chopped Cardoon (178g)

Amount Per Serving	<u>% Daily Value</u>
Calories 35	
Calories from Fat 0	
Total Fat Og	0%
Saturated Fat 0g	
Cholesterol Omg	
Sodium 300mg	13%
Total Carbohydrate 9g	
Dietary Fiber 3g	
Sugars 3g	
Protein 1g	
Vitamin A	
Vitamin C	
Calcium	10%
Iron	6%

\*These values have not been adopted or approved by FDA. They have been obtained from USDA's Handbook 8, or other databases developed by PMA and its members. While PMA believes use of non-FDA-approved data should not result in FDA regulatory action, such a result can never be assured. Consultation with company counsel is suggested before the data is used in conjunction with the marketing of specific products.

## Carrots

### Availability

Some major production areas include:



NOTE: Another production area is Texas.

### Variety/Type Descriptions

Although there are many varieties of carrots, they are generally sold according to size. Carrots are characterized by a firm, smooth exterior, orange to orangered color, and crunchy texture.

### **Ordering Specifications**

#### **Common packaging:**

1-, 2-, 5-, 10-, 25-, and 50-lb. bags holding medium or jumbo carrots 5-lb. bags holding baby-cut carrots

#### **Grades:**

U.S. Extra No. 1 U.S. No. 1 U.S. No. 1 Jumbo U.S. No. 2

#### Sizes:

Medium Jumbo Baby-cut (peeled and cut to size)



### **Receiving and Inspecting**

Good quality carrots should be wellshaped with firm, smooth exteriors. Color should be vibrant orange to orange-red. For best quality, tops should be closely trimmed since they tend to decay rapidly. Avoid flabby, soft, or wilted carrots or product that shows any mildew, decay, growth cracks, or splits.

### **Storing and Handling**

### Temperature/humidity recommendation

**for short-term storage of 7 days or less:** 32-36 degrees F/0-2 degrees C 90-98% relative humidity

#### **Retail display tips:**

Water sprinkle: Ok Top ice: Ok

#### **Ethylene production/sensitivities:**

Produces ethylene: No Sensitive to ethylene exposure: Yes

#### Storing tips:

Keep carrots away from ethyleneproducing fruits and ripening rooms. Carrots may also absorb odors; keep away from foods with strong odors.


### Nutrition\*

Serving Size 1 Carrot, 7" long, 1¼" diameter (78g)

Amount Per Serving	<u>% Daily Value</u>
Calories 35	
Calories from Fat 0	
Total Fat Og	0%
Saturated Fat Og	0%
Cholesterol Omg	
Sodium 40mg	
Total Carbohydrate 8g	
Dietary Fiber 2g	
Sugars 5g	
Protein 1g	
Vitamin A	270%
Vitamin C	10%
Calcium	
Iron	

\*These values are based on the proposal published by FDA in the Federal Register of March 20, 2002. While PMA believes that use of these data should not result in FDA regulatory action, such a result can never be assured. Consultation with Company counsel is suggested before the data is used in conjunction with the marketing of specific products.





### Troubleshooting

#### **Bitter flavor:**

Carrots may acquire a bitter flavor if exposed to ethylene gas. Store carrots away from ethylene-producing fruits and ripening rooms.

#### Wilting:

Carrots may wilt if stored in an area with low humidity. Bunched carrots are more perishable than topped carrots. Maintain a humidity level of 90-98% for best quality.

#### **Decay; sprouting:**

Carrots may begin to decay or sprout if stored at high temperatures. For best quality, maintain storage temperature of 32-36 degrees F/0-2 degrees C.

#### Cracks; flabby or discolored skin:

These are indications of freeze damage. To prevent freeze damage, do not store carrots below 30 degrees F/-1 degree C.

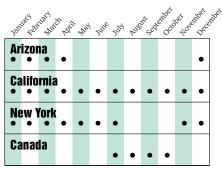
#### Yellow tips; soft spots:

These are signs of age and will result in a poor-flavored product. For best quality, inspect carrots carefully upon arrival.

## Cauliflower

### Availability

Some major production areas include:



NOTE: Other production areas include Oregon, Michigan, and Florida.

### Variety/Type Descriptions

White – Most predominant; creamy white curds with bright green jacket leaves.

**Green** – A hybrid of broccoli and cauliflower. Green cauliflower has the physical appearance of cauliflower and the chlorophyll (green pigment) of broccoli.

**Purple** – Purple cauliflower is a type of broccoli that is purple. It resembles cauliflower in overall appearance and does not require blanching. The purple head turns green when cooked.

### **Ordering Specifications**

#### **Common packaging:**

50- to 60-lb. cartons or crates 25- to 30-lb. cartons holding trimmed, film-wrapped heads.

#### Grades:

U.S. No. 1 U.S. Commercial

NOTE: Not all cauliflower is graded. Ungraded cauliflower is called "unclassified." Differences between grades are based primarily on external appearance.

#### Sizes:

6-, 9-, 12-, and 16-count

### **Receiving and Inspecting**

Good quality cauliflower should have creamy white, compact curds with bright green, fresh, and firmly attached jacket leaves. Some small leaves extending through curds do not affect quality. Green cauliflower should exhibit a bright lime green, compact curd. Size of head does not determine quality.

### **Storing and Handling**

### Temperature/humidity recommendation

**for short-term storage of 7 days or less:** 32-36 degrees F/0-2 degrees C 90-98% relative humidity

#### **Retail display tips:**

Water sprinkle: No Top ice: No

#### Ethylene production/sensitivities:

Produces ethylene: No Sensitive to ethylene exposure: Yes

#### **Storing tips:** Keep cauliflower away fr

Keep cauliflower away from ethyleneproducing fruits and ripening rooms.

#### Handling tips:

Handle cauliflower with care to prevent damage to curds.

### **Nutrition**

#### White Cauliflower\*

Serving Size <sup>1</sup>/<sub>6</sub> medium head White Cauliflower (97g)

Amount Per Serving	<u>% Daily Value</u>
Calories 25	
Calories from Fat 0	
Total Fat Og	0%
Saturated Fat Og	0%
Cholesterol Omg	0%
Sodium 30mg	
Total Carbohydrate 5g	
Dietary Fiber 2g	
Sugars 2g	
Protein 2g	
Vitamin A	0%
Vitamin C	100%
Calcium	
Iron	

\*Based on information published by FDA.



White Cauliflower

#### **Green Cauliflower\*\***

Serving Size 1/6 medium head Green Cauliflower (72g)

Amount Per Serving % Daily Value
Calories 20
Calories from Fat 0
Total Fat 0g 0%
Saturated Fat 0g 0%
Cholesterol Omg 0%
Sodium 15mg 1%
Total Carbohydrate 4g 1%
Dietary Fiber 2g 9%
Sugars (Not Available)
Protein 2g
Vitamin A 2%
Vitamin C 110%
Calcium 2%
Iron

\*\*These values have not been adopted or approved by FDA. They have been obtained from USDA's Handbook 8, or other databases developed by PMA and its members. While PMA believes use of non-FDA-approved data should not result in FDA regulatory action, such a result can never be assured. Consultation with company counsel is suggested before the data is used in conjunction with the marketing of specific products.

# Cauliflower

### Troubleshooting

## Gray-brown discoloration; curd softening; water-soaked appearance:

These are indications of freeze injury. To prevent freeze injury, do not store cauliflower below 31 degrees F/-0.5 degrees C.

#### Yellowing or loss of leaves:

Cauliflower is sensitive to ethylene; exposure to the gas may cause leaves to turn yellow or drop off. For best quality, store cauliflower away from ethyleneproducing fruits and ripening rooms.

## Decay; water-soaked appearance; spotting:

Storing cauliflower at high temperatures may cause decay and spotting. For best quality, store cauliflower at 32-36 degrees F/0-2 degrees C.

#### Wilted leaves:

Storing cauliflower in an area with low humidity may promote wilting. For best quality, maintain humidity level of 90-98%.

#### **Bruised heads:**

Cauliflower is susceptible to bruising; handle product with care and do not drop shipping containers on the floor.

Green Cauliflower

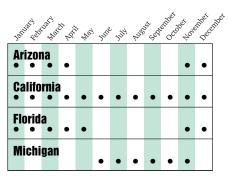
Purple Cauliflower





### Availability

Some major production areas include:



NOTE: Another major production area is Texas.

### Variety/Type Descriptions

**Green/Pascal** – Primary variety sold commercially. Light green color with long, straight stalks and crisp texture.

### **Ordering Specifications**

### **Common packaging:**

50- to 60-lb. cartons or crates

#### **Grades:**

U.S. Extra No. 1 U.S. No. 1 U.S. No. 2

NOTE: Not all celery is graded. Ungraded celery is called "unclassified." Differences between grades are based primarily on external appearance.

Sizes:

18-, 24-, 30-, 36-, and 48-count

### **Receiving and Inspecting**

Good quality celery should have straight stalks with rigid ribs. Ribs should snap crisply when bent. Inside surface of ribs should be clean and smooth. Leaves should be fresh, well-colored, and show no signs of wilting.

### Storing and Handling

## Temperature/humidity recommendation for short-term storage of 7 days or less:

32-36 degrees F/0-2 degrees C 90-98% relative humidity

#### **Retail display tips:**

Water sprinkle: Ok Top ice: Ok

#### Ethylene production/sensitivities:

Produces ethylene: No Sensitive to ethylene exposure: Yes

#### Storing tips:

Keep celery away from ethyleneproducing fruits and ripening rooms. Celery absorbs odors from other commodities such as apples and onions and should not be stored near them.

### Handling tips:

If discolored or damaged, ribs must be removed from stalk; do not pull rib out of bunch. Trace damaged rib down to the butt end and trim out with the point of a knife.

### Nutrition\*

Serving Size 2 medium stalks Celery (110g)

Amount Per Serving	<u>% Daily Value</u>
Calories 20	
Calories from Fat 0	
Total Fat Og	0%
Saturated Fat 0g	0%
Cholesterol Omg	
Sodium 100mg	
Total Carbohydrate 5g	
Dietary Fiber 2g	
Sugars 1g	
Protein 1g	
Vitamin A	
Vitamin C	15%
Calcium	
Iron	

\*These values are based on the proposal published by FDA in the Federal Register of March 20, 2002. While PMA believes that use of these data should not result in FDA regulatory action, such a result can never be assured. Consultation with Company counsel is suggested before the data is used in conjunction with the marketing of specific products.



### Troubleshooting

### Wilting:

Celery is susceptible to rapid wilting if exposed to high temperatures and low humidity. To maintain fresh product, store at 32-36 degrees F/0-2 degrees C with a humidity level of 90-98%. Adequate air circulation is also necessary to maintain good quality celery.

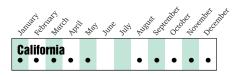
#### **Yellowing:**

Celery is sensitive to ethylene; exposure to the gas may cause yellowing. To prevent yellowing, keep celery away from ethylene-producing fruits and ripening rooms.

# **Celery Root**

### **Availability**

A major production area includes:



### Variety/Type Descriptions

Also called celeriac. Bulb-shaped root with rough brown skin and rootlets. Celery root texture is crisp and flavor is nutty and celery-like. Celery root may be used cooked or uncooked (soups, stews, stir-frys, salads). If used raw, celery root must be peeled first. If cooked, celery root may be cooked whole and then peeled.

### **Ordering Specifications**

#### **Common packaging:**

25-lb. 1-1/9-bushel crates 20-lb. crates Prepackaged containers

#### **Grades:**

No U.S. grades given.



### **Receiving and Inspecting**

Celery root should be firm with tender flesh. Avoid product with a spongy texture.

### **Storing and Handling**

## Temperature/humidity recommendation for short-term storage of 7 days or less:

32-36 degrees F/0-2 degrees C 90-98% relative humidity

#### **Retail display tips:**

Water sprinkle: No Top ice: No

#### **Ethylene production/sensitivities:**

Produces ethylene: No Sensitive to ethylene exposure: No

### Nutrition\*

Serving Size 1 cup Celery Root (113g)

Amount Per Serving	<u>% Daily Value</u>
Calories 45	
Calories from Fat 0	
Total Fat Og	0%
Saturated Fat Og	0%
Cholesterol Omg	
Sodium 115mg	
Total Carbohydrate 11g	
Dietary Fiber 3g	
Sugars 3g	
Protein 1g	
Vitamin A	0%
Vitamin C	15%
Calcium	6%
Iron	6%

\*These values have not been adopted or approved by FDA. They have been obtained from USDA's Handbook 8, or other databases developed by PMA and its members. While PMA believes use of non-FDA-approved data should not result in FDA regulatory action, such a result can never be assured. Consultation with company counsel is suggested before the data is used in conjunction with the marketing of specific products.





### Troubleshooting

#### Water-soaked spots; softening:

These are indications of freeze injury. To prevent freeze injury, do not store celery root below 30 degrees F/-1C.

#### **Decay:**

Celery root may decay if stored in a warm area with high humidity. To maintain quality, store celery root at 32-36 degrees F/0-2 degrees C with a humidity level of 90-98%.

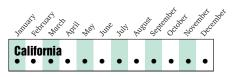
#### **Moisture loss:**

Celery root may lose moisture and shrivel if stored in an area with low humidity. To prevent moisture loss, maintain humidity level of 90-98% during storage.

# Chayotes

### Availability

A major production area includes:



NOTE: Other major production areas include Florida, Costa Rica, and Mexico.

### Variety/Type Descriptions

Pear-shaped squash with smooth, slightly ridged or wrinkled skin and smooth white flesh. Skin color ranges from light to dark apple green. Some varieties exhibit white skin. Chayote's flavor and texture is similar to cucumber and zucchini. May be used raw or cooked. Peeling is not necessary.

### **Ordering Specifications**

### Common packaging:

20- to 50-lb. cartons and crates 16- to 20-lb. single-layer tray packs holding various counts

### Grades:

No U.S. grades given.



### **Receiving and Inspecting**

Good quality chayotes should be firm and free of blemishes. Avoid soft or spongy squash. Smaller sizes are typically more tender.

### **Storing and Handling**

## Temperature/humidity recommendation for short-term storage of 7 days or less:

45-50 degrees F/7-10 degrees C 85-95% relative humidity

#### **Retail display tips:**

Water sprinkle: No Top ice: No

#### **Ethylene production/sensitivities:**

Produces ethylene: No Sensitive to ethylene exposure: Yes

### Storing tips:

Keep away from ethylene-producing fruits and ripening rooms.

### Nutrition\*

Serving Size 1 cup Chayote pieces (132g)

Amount Per Serving	<u>% Daily Value</u>
Calories 25	
Calories from Fat 0	
Total Fat Og	0%
Saturated Fat Og	0%
Cholesterol Omg	0%
Sodium 0mg	0%
Total Carbohydrate 6g	
Dietary Fiber 2g	
Sugars (Not Available)	
Protein 1g	
Vitamin A	
Vitamin C	15%
Calcium	
Iron	

\*These values have not been adopted or approved by FDA. They have been obtained from USDA's Handbook 8, or other databases developed by PMA and its members. While PMA believes use of non-FDA-approved data should not result in FDA regulatory action, such a result can never be assured. Consultation with company counsel is suggested before the data is used in conjunction with the marketing of specific products.





### Troubleshooting

### **Pitted skin:**

This is an indication of chill injury. To prevent chill injury, do not store chayotes below 45 degrees F/7 degrees C.

### Yellowing; softening:

Chayote squash is sensitive to ethylene; exposure of the gas may cause yellowing (loss of green color) and softening. To prevent ethylene damage, keep chayotes away from ethylene-producing fruits and ripening rooms.

### **Shriveling:**


Chayotes are susceptible to moisture loss if stored in an area with low humidity. To prevent moisture loss, maintain a humidity level of 85-95% during storage.

Handle chayotes with care. Abrasion of the skin resulting from rough handling can also cause moisture loss and shriveling.

## **Chinese Long Beans**

### Availability

Some major production areas include:



### Variety/Type Descriptions

Although Chinese long beans look like very long snap beans, they are actually related to black-eyed peas. Slender, long beans (up to 30 inches in length) with color ranging from light to dark green. Flavor is similar to snap beans; texture is somewhat crunchy and becomes more firm and chewy when beans are cooked. Chinese long beans are well-suited for stir-frys, braising, and stewing due to their ability to retain their firm texture.

### **Ordering Specifications**

#### **Common packaging:**

Bulk cartons or crates Prepackaged containers

**Grades:** No U.S. grades given.

### **Receiving and Inspecting**

Choose beans that are firm, very thin, and well colored. Avoid spongy beans.



### **Storing and Handling**

**Temperature/humidity recommendation for short-term storage of 7 days or less:** 36-38 degrees F/2-3 degrees C 85-95% relative humidity

#### **Retail display tips:**

Water sprinkle: No Top ice: No

#### **Ethylene production/sensitivities:**

Produces ethylene: No Sensitive to ethylene exposure: Yes

#### **Storing tips:**

Keep Chinese long beans away from ethylene-producing fruits and ripening rooms.

### Nutrition\*

Serving Size 1 cup Chinese Long Bean (91g)

Amount Per Serving	<u>% Daily Value</u>
Calories 45	
Calories from Fat 0	
Total Fat Og	0%
Saturated Fat Og	0%
Cholesterol Omg	
Sodium Omg	
Total Carbohydrate 8g	
Dietary Fiber 5g	
Sugars (Not Available)	
Protein 3g	
Vitamin A	15%
Vitamin C	30%
Calcium	
Iron	
11011	

\*These values have not been adopted or approved by FDA. They have been obtained from USDA's Handbook 8, or other databases developed by PMA and its members. While PMA believes use of non-FDA-approved data should not result in FDA regulatory action, such a result can never be assured. Consultation with company counsel is suggested before the data is used in conjunction with the marketing of specific products.



### Troubleshooting

### **Russeting:**

This is an indication of chill injury. To prevent chill injury, do not store Chinese long beans below 32 degrees F/ 0 degrees C.

### Yellowing (loss of green color):

Chinese long beans are sensitive to ethylene and may be damaged by the gas. For best quality, keep Chinese long beans separated from ethyleneproducing fruits and ripening rooms.

# Corn, Sweet

### Availability

Some major production areas include:

January February Mar	A A A	Ma	' JUITE	Jul 14	MUS	Set Set	ember Octé	pet Aou	Pecet
California	•	•	•	•	•	•	•	•	
Florida	•	•	•	•				•	•
Georgia		•	•	•		•	•	•	
New York				•	•	•	•		
Mexico	•	•						•	•

### Variety/Type Descriptions

Corn is generally sold according to color. Yellow corn is most predominant; white and bicolor (yellow and white kernels) corn is also available. Primary varieties are characterized by plump yellow or white kernels and well-colored green husks.

### **Ordering Specifications**

### **Common packaging:**

42-lb. crates holding 4, 41/2, or 5 dozen ears

#### **Grades:**

U.S. Fancy U.S. Fancy, Husked U.S. No. 1 U.S. No. 1, Husked U.S. No. 2

Differences between grades are based primarily on external appearance.

### **Storing and Handling**

#### Temperature/humidity recommendation for short-term storage of 7 days or less:

32-36 degrees F/0-2 degrees C 95% relative humidity

#### **Retail display tips:**

Water sprinkle: Ok Top ice: Ok

#### Ethylene production/sensitivities:

Produces ethylene: No Sensitive to ethylene exposure: No

#### Handling tips:

For best quality, corn should be used or displayed shortly after receiving.

### **Receiving and Inspecting**

Good quality corn should have fresh green husks with silk ends that are free of decay or worms. Ears should be evenly covered with plump, consistently-sized kernels. Avoid corn with discolored or dry-looking husks, stem ends, or kernels.

### Nutrition

#### Sweet Corn\*

Serving Size kernels from 1 med. ear Sweet Corn (90g)

Amount Per Serving <u>% Daily</u> Calories 90	<u>Value</u>
Calories from Fat 20	
Total Fat 2.5g	4%
Saturated Fat (Not Ava	
Cholesterol Omg	0%
Sodium Omg	0%
Total Carbohydrate 16g	
Dietary Fiber 2g	8%
Sugars 5g	
Protein 4g	
Vitamin A	2%
Vitamin C	10%
Calcium	0%
Iron	2%

\*These values are based on the proposal published by FDA in the Federal Register of March 20, 2002. While PMA believes that use of these data should not result in FDA regulatory action, such a result can never be assured. Consultation with Company counsel is suggested before the data is used in conjunction with the marketing of specific products.

#### Yellow Corn\*\*

Serving Size kernels from 1 med. ear Yellow Sweet Corn (90g)

Amount Per Serving	<u>% Daily Value</u>
Calories 80	
Calories from Fat 10	
Total Fat 1g	
Saturated Fat 0g	0%
Cholesterol Omg	0%
Sodium 15mg	
Total Carbohydrate 17g.	6%
Dietary Fiber 2g	10%
Sugars 5g	
Protein 3g	
Vitamin A	6%
Vitamin C	
Calcium	0%
Iron	



#### White Corn\*\*

Serving Size kernels from 1 ear White Sweet Corn (73g)

Amount Per Serving % Daily Value	<u>د</u>
Calories 60	
Calories from Fat 10	
Total Fat 1g 1%	ó
Saturated Fat 0g 0%	ó
Cholesterol 0mg 0%	ó
Sodium 10mg 0%	ó
Total Carbohydrate 14g 5%	ó
Dietary Fiber 2g 8%	ó
Sugars (Not Available)	
Protein 2g	
Vitamin A 0%	ó
Vitamin C 8%	ó
Calcium 0%	ó
Iron	ó

\*\*These values have not been adopted or approved by FDA. They have been obtained from USDA's Handbook 8, or other databases developed by PMA and its members. While PMA believes use of non-FDA-approved data should not result in FDA regulatory action, such a result can never be assured. Consultation with company counsel is suggested before the data is used in conjunction with the marketing of specific products.

### Troubleshooting

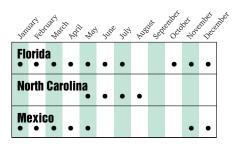
#### Loss of sweet flavor:

Decrease in sugar content may be an indication of age. Inspect corn carefully upon arrival for quality and use or display shortly after receiving. Storing sweet corn at high temperatures may also cause a decrease in sugar content. Store sweet corn at 32-36 degrees F/ 0-2 degrees C.

# Cucumbers

### Availability

Some major production areas include:



### Variety/Type Descriptions

**Green/Slicing** – Major field-grown type sold commercially. Characterized by a straight, plump shape with slightly tapered ends and smooth skin with an even dark green color.

**Hothouse/Greenhouse** – Elongated, seedless cucumber with mild flavor. Also know as English, French, or Frame.

### **Ordering Specifications**

#### **Common packaging:**

55-lb. 1<sup>1</sup>/<sub>9</sub>-bushel cartons

#### **Grades:**

Field-grown: U.S. Fancy U.S. Extra No. 1 U.S. No. 1 U.S. No. 1 Small U.S. No. 1 Large U.S. No. 2

Greenhouse: U.S. Fancy U.S. No. 1 U.S. No. 2

NOTE: Not all cucumbers are graded. Ungraded cucumbers are called "unclassified." Differences between grades are based primarily on external appearance.

#### Sizes:

Small Medium/Super Select Large

### **Receiving and Inspecting**

Good quality cucumbers should be firm, well-shaped, and have an even dark green color and uniform size. Cucumbers may be treated with an edible wax to prevent moisture loss and enhance appearance. Avoid cucumbers that are shriveled, yellow in color, or have soft spots.

### **Storing and Handling**

#### Temperature/humidity recommendation for short-term storage of 7 days or less:

45-50 degrees F/7-10 degrees C 85-95% relative humidity

#### **Retail display tips:**

Water sprinkle: No Top ice: No

#### **Ethylene production/sensitivities:**

Produces ethylene: Yes–very low Sensitive to ethylene exposure: Yes

#### Storing tips:

Keep cucumbers away from ethyleneproducing fruits and ripening rooms.


### Nutrition\*

Serving Size <sup>1</sup>/<sub>3</sub> medium Cucumber (99g)

Amount Per Serving <u>% Daily Value</u>
Calories 15
Calories from Fat 0
Total Fat 0g 0%
Saturated Fat 0g 0%
Cholesterol Omg 0%
Sodium Omg 0%
Total Carbohydrate 3g 1%
Dietary Fiber 1g 4%
Sugars 2g
Protein 1g
Vitamin A 4%
Vitamin C 10%
Calcium 2%
Iron

\*Based on information published by FDA.





### Troubleshooting

### Pitting; water-soaked spots; decay:

These are indications of chill injury. Often times, chill injured cucumbers will decay rapidly after they are brought out of storage. To prevent chill injury, do not store cucumbers below 45 degrees F/ 7 degrees C.

### Yellowing; softening:


Cucumbers are sensitive to ethylene and will turn yellow and soften if exposed to the gas. Storing cucumbers at high temperatures may also promote yellowing. For best quality, keep cucumbers away from ethylene-producing fruits and ripening rooms. Store at 45-50 degrees F/ 7-10 degrees C.

### Shriveling:

Storing cucumbers in an area with low humidity will promote shriveling. For best quality, maintain humidity level of 85-95%.

### Soft, sunken ends; loose seed cavity:


These are indications of over mature product. Be sure to inspect cucumbers carefully upon arrival.



# Daikon

### Availability

Some major production areas include:



### Variety/Type Descriptions

Also called Japanese or Oriental radish. Long, white, carrot-shaped root with crisp texture and distinct hot radish flavor. Available topped or with green leafy tops attached. Daikon may be cooked (added to soups or stir-frys) or uncooked (as an addition to salads or relishes).

### **Ordering Specifications**

#### **Common packaging:**

Bulk cartons or crates of various weights

#### Grades:

No U.S. grades given.

### **Receiving and Inspecting**

Good quality daikon should be firm and smooth with a somewhat shiny exterior appearance. Avoid flabby or limp product.

### Storing and Handling

## Temperature/humidity recommendation for short-term storage of 7 days or less:

32-36 degrees F/0-2 degrees C 90-98% relative humidity

#### **Retail display tips:**

Water sprinkle: No Top ice: No

#### Ethylene production/sensitivities:

Produces ethylene: No Sensitive to ethylene exposure: Yes

#### Storing tips:

Keep daikon separated from ethyleneproducing fruits and ripening rooms.

#### Handling tips:

Daikon radishes with tops attached are more perishable than topped radishes; keep storage time to a minimum.

### Nutrition\*

Serving Size ¼ piece Daikon/Oriental Radish (85g)

ue
%
%
%
%
%
%
%
%
%
%

\*These values have not been adopted or approved by FDA. They have been obtained from USDA's Handbook 8, or other databases developed by PMA and its members. While PMA believes use of non-FDA-approved data should not result in FDA regulatory action, such a result can never be assured. Consultation with company counsel is suggested before the data is used in conjunction with the marketing of specific products.



### Troubleshooting

#### Loss of firm texture:

Daikon radishes may lose moisture if they are stored in an area with low humidity. For best quality, keep daikon cold and maintain a humidity level of 90-98%.

#### Pithy or spongy texture:

This is a sign of age. Always inspect daikon radishes carefully upon arrival; do not hold for long periods of time.

#### Yellowing of tops:

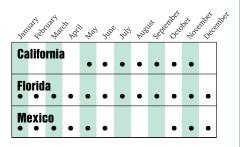
Daikon is sensitive to ethylene; exposure to the gas may cause yellowing of tops. To maintain good quality, keep daikon away from ethylene-producing fruits and ripening rooms.



# Eggplants

### Availability

Some major production areas include:



### Variety/Type Descriptions

The most common varieties of commercially-grown eggplants (standard and American) are large-fruited with shiny dark purple skin color. Product shape ranges from egg-shaped to globular.

NOTE: Specialty eggplants are also available. Japanese eggplant is small and slender with purple skin color. White eggplants range in size and shape from large and elongated to small and round. Italian eggplants are smaller than the more familiar deep purple, smooth skinned variety. Also known as baby eggplant, Italian eggplant has thinner skin, more delicate flesh, and a milder flavor.

### **Ordering Specifications**

#### **Common packaging:**

33-lb. 1-1/9-bushel cartons holding 18or 24-count Italian eggplant: 10-lb. bulk cartons of 4/6-oz. packages

#### **Grades:**

U.S. Fancy U.S. No. 1 U.S. No. 2

NOTE: Not all eggplants are graded. Ungraded product is called "unclassified." Differences between grades are based primarily on external appearance.

#### **Equivalents:**

1-lb. fresh = 3-4 cups chopped 1-lb. fresh = 1 <sup>3</sup>/<sub>4</sub> cups, cooked and cubed 1-lb. fresh = 1-pint frozen 1 medium eggplant = about 1 <sup>1</sup>/<sub>2</sub> pounds

## **Receiving and Inspecting**

Look for firm eggplants that are light for their size. Skin should be even-colored and free of blemishes. Avoid eggplants with soft spots or those that are flabby or shriveled.

### **Storing and Handling**

### Temperature/humidity recommendation for short-term storage of 7 days or less:

45-50 degrees F/7-10 degrees C 90-95% relative humidity

#### **Retail display tips:**

Water sprinkle: No Top ice: No

### Ethylene production/sensitivities:

Produces ethylene: No Sensitive to ethylene exposure: Yes

#### **Storing tips:**

Keep eggplants away from ethyleneproducing fruits and ripening rooms.

#### Handling tips:

Eggplants are very sensitive to bruising. Handle with care; do not drop shipping containers on the floor.

### Nutrition\*

Serving Size <sup>1</sup>/<sub>5</sub> average Eggplant (84g)

Amount Per Serving % Daily Value
Calories 20
Calories from Fat 0
Total Fat Og 0%
Saturated Fat 0g 0%
Cholesterol Omg 0%
Sodium 0mg 0%
Total Carbohydrate 5g 2%
Dietary Fiber 2g 8%
Sugars 3g
Protein 1g
Vitamin A 2%
Vitamin C 2%
Calcium 0%
Iron

\*These values have not been adopted or approved by FDA. They have been obtained from USDA's Handbook 8, or other databases developed by PMA and its members. While PMA believes use of non-FDA-approved data should not result in FDA regulatory action, such a result can never be assured. Consultation with company counsel is suggested before the data is used in conjunction with the marketing of specific products.





### Troubleshooting

#### Yellowish-brown skin discoloration; increased decay:

These are indications of chill injury. To prevent chill injury, do not store eggplants below 45 degrees F/ 7 degrees C.

#### Browning of pulp and seeds; accelerated decay:

Eggplant is sensitive to ethylene; exposure to the gas may cause pulp and seed discoloration, decay, and loss of calyx. For best quality, keep eggplants away from ethylene-producing fruits and ripening rooms.

#### Shriveled or flabby skin:

Eggplants may begin to shrivel if stored in an area with low humidity. To prevent shriveling, maintain humidity level of 90-95%.

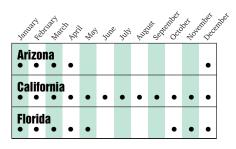
#### Skin or pulp decay:

Decay may result from bruising due to rough handling. Handle eggplants with care to prevent product damage; do not drop shipping containers on the floor.

## Endive/Escarole

### Availability

Some major production areas include:



### Variety/Type Descriptions

**Endive** – Also called chicory. Loose bunch of narrow leaves with very curly edges. Leaf color ranges from dark green on the outer edge to yellow-white in the center. Flavor ranges from mild at the center of bunch to slightly bitter at the outer leaves.

**Escarole** – Large, closely bunched heads of slightly crumpled green leaves that curve outward from the center of the head.

### **Ordering Specifications**

#### **Common packaging:**

Cartons, crates,  $1^{1/9}$  bushel containers, and  $\frac{1}{2}$  bushel containers holding primarily 12-, 18-, or 24-count

#### **Grades:**

U.S. No. 1

NOTE: Not all endive or escarole is graded. Ungraded endive/escarole is called "unclassified."



### **Receiving and Inspecting**

Look for endive/escarole that is fresh and crisp with well-colored leaves. Avoid wilted, flabby, dry, or yellow product, or bunches with dark butts or cracked ribs.

### **Storing and Handling**

## Temperature/humidity recommendation for short-term storage of 7 days or less:

32-36 degrees F/0-2 degrees C 90-98% relative humidity

#### **Retail display tips:**

Water sprinkle: Ok Top ice: Ok

#### **Ethylene production/sensitivities:**

Produces ethylene: No Sensitive to ethylene exposure: Yes

### **Storing tips:**

Keep endive/escarole away from ethylene-producing fruits and ripening rooms.

### Nutrition\*

Serving Size 1 cup chopped Endive/Escarole (50g)

Amount Per Serving	<u>% Daily Value</u>
Calories 10	
Calories from Fat 0	
Total Fat Og	0%
Saturated Fat 0g	0%
Cholesterol Omg	
Sodium 10mg	
Total Carbohydrate 2g	
Dietary Fiber 2g	6%
Sugars Og	
Protein 1g	
Vitamin A	
Vitamin C	
Calcium	
Iron	

\*These values have not been adopted or approved by FDA. They have been obtained from USDA's Handbook 8, or other databases developed by PMA and its members. While PMA believes use of non-FDA-approved data should not result in FDA regulatory action, such a result can never be assured. Consultation with company counsel is suggested before the data is used in conjunction with the marketing of specific products.

> **118** Produce Marketing Association



### Troubleshooting

#### Wilting:

Endive/escarole may wilt if it is stored in an area with low humidity. To prevent wilting, store endive/escarole at 32-36 degrees F/0-2 degrees C with a humidity level of 90-98%.


#### Yellowing:

Endive and escarole are sensitive to ethylene; exposure to the gas may cause yellow discoloration. To prevent yellowing, keep endive and escarole away from ethylene-producing fruits and ripening rooms.

## Fava Beans

### Availability

Some major production areas include:



### Variety/Type Descriptions

Large green pods holding pale green beans that resemble large lima beans. Fava beans must be shelled and the outer skin of each bean must be removed as well. Fava bean flavor is somewhat meaty and may exhibit a bitter aftertaste. Fava beans are generally cooked, although young beans may be served raw.

### **Ordering Specifications**

**Common packaging:** Bulk cartons

**Grades:** No U.S grades given.

### **Receiving and Inspecting**

Choose shiny, well-colored pods. Beans inside should be of uniform shape and size. Avoid beans that show signs of mold.

### **Storing and Handling**

**Temperature/humidity recommendation for short-term storage of 7 days or less:** 32-36 degrees F/0-2 degrees C 90-98% relative humidity

#### **Retail display tips:**

Water sprinkle: No Top ice: No

#### **Ethylene production/sensitivities:**

Produces ethylene: No Sensitive to ethylene exposure: Yes

#### **Storing tips:**

For best quality, do not store fava beans longer than 7 days. Keep fava beans away from ethylene-producing fruits and ripening rooms.

### Nutrition\*

Serving Size 1 each Fava Bean (8g)

Amount Per Serving	<u>% Daily Value</u>
Calories 5	
Calories from Fat 0	
Total Fat Og	0%
Saturated Fat 0g	0%
Cholesterol Omg	0%
Sodium Omg	
Total Carbohydrate 1g	
Dietary Fiber 0g	0%
Sugars Og	
Protein Og	
Vitamin A	0%
Vitamin C	
Calcium	
Iron	0%

\*These values have not been adopted or approved by FDA. They have been obtained from USDA's Handbook 8, or other databases developed by PMA and its members. While PMA believes use of non-FDA-approved data should not result in FDA regulatory action, such a result can never be assured. Consultation with company counsel is suggested before the data is used in conjunction with the marketing of specific products.





### Troubleshooting

#### Shriveling; softening:

Fava bean pods may lose water and shrivel or soften if stored at high temperatures. For best quality, store fava beans at 32-36 degrees F/0-2 degrees C with a humidity level of 90-98%.

#### Yellowing:

Fava bean pods are sensitive to ethylene; exposure to the gas may cause yellowing. Exposure to high temperatures may also cause yellowing. For best quality, keep fava bean pods cold and separate from ethyleneproducing fruits and ripening rooms.

# **Fiddlehead Ferns**

### Availability

Some major production areas include:



### Variety/Type Descriptions

The eastern fiddlehead fern is the immature form of the ostrich fern. Fiddleheads are tightly coiled, bright green, sweet flavored and about  $1\frac{1}{2}$ " – 2" in diameter. The taste is similar to asparagus, artichokes, and green beans. The western fiddlehead is the immature wood fern and more bitter with a dull green color and gelatinous texture.

### **Ordering Specifications**

#### **Common packaging:**

5-lb. bulk packages 12 4-oz. containers Pint clamshells

#### **Grades:**

No U.S. grades given.

### **Receiving and Inspecting**

Look for fiddleheads that are tightly coiled, bright green, and displaying no brown coloring or yellowing. Fresh fiddleheads should have an elastic tone.

### **Storing and Handling**

## Temperature/humidity recommendation for short-term storage of 7 days or less:

38-45 degrees F/3-7 degrees C 90-98% relative humidity

#### **Retail display tips:**

Water sprinkle: Ok Top ice: Ok

#### Ethylene production/sensitivities:

Produces ethylene: No Sensitive to ethylene exposure: Yes–low

### **Storing tips:**

Wrapped tightly, fiddlehead ferns can last for two weeks in refrigerated storage.

### Nutrition\*

Serving Size 4 oz. container Fiddlehead Fern (113g)

Amount Per Serving <u>% Daily Value</u>
Calories 40
Calories from Fat 0
Total Fat 0g 0%
Saturated Fat (Not Available)
Cholesterol Omg 0%
Sodium Omg 0%
Total Carbohydrate 6g 2%
Dietary Fiber (Not Available)
Sugars (Not Available)
Protein 5g
Vitamin A 80%
Vitamin C 50%
Calcium 4%
Iron

\*These values have not been adopted or approved by FDA. They have been obtained from USDA's Handbook 8, or other databases developed by PMA and its members. While PMA believes use of non-FDA-approved data should not result in FDA regulatory action, such a result can never be assured. Consultation with company counsel is suggested before the data is used in conjunction with the marketing of specific products.





### Troubleshooting

#### Brown coloring or yellowing:

Use fiddleheads quickly, as their freshness is short-lived. Fiddleheads freeze well if par-boiled and vacuum packed.

## **Fresh-cut Vegetables**

### Availability



### Variety/Type Descriptions

Bell Peppers - sliced, diced, rings, cups

**Broccoli** – florets, spears, diced, shredded, coin-cut, and broccoli-type slaw made of shredded broccoli, red cabbage, and carrots

**Cabbage** – crinkle-cut coins, flat coins, crinkle-cut sticks, sticks, shredded, sliced, diced, whole peeled, bias-cut

Cauliflower - florets

**Celery** – sticks, diced, sliced, trimmed stalks

Cucumbers - sliced

**Lettuce** – shredded, chopped, whole trimmed heads, cored and trimmed heads

Mushrooms - sliced

Onions - sliced, diced, whole, peeled

**Potatoes** – sliced, diced, shredded, sticks, whole, peeled

Radishes - sliced

Spinach – stemmed and washed

Tomatoes - diced

**Vegetable blends** – vegetable combinations including broccoli, cauliflower, carrots, celery, snap peas

### **Ordering Specifications**

### **Common packaging:**

While specific packaging varies by supplier, some common types include:

Consumer packs 3-, 4-, 8-, 12- and 14-oz. bags 1-, 2-, 3- and 5-lb. bags 10-, 15-, and 20-lb. loose-fill cartons

Foodservice packs 1-, 3-, 5- and 10-lb. bags

**Grades:** No mandatory U.S. grades given.

### **Receiving and Inspecting**

Fresh-cut vegetables should be fresh and well colored. Avoid product that is discolored, wilted, or slimy. Bags or containers should be intact. Avoid punctured or ripped containers. While fresh-cut vegetables may be slightly moist, they should not be wet. Fresh-cut vegetables should arrive cold. Warm product will deteriorate rapidly and valuable shelf life may be lost.

### **Storing and Handling**

## Temperature/humidity recommendation for short-term storage of 7 days or less:

32-36 degrees F/0-2 degrees C 90-98% relative humidity

#### **Retail display tips:**

Water sprinkle: No Top ice: No

#### **Ethylene production/sensitivities:**

Produces ethylene: No Sensitive to ethylene exposure: No

### Storing tips:

Keep fresh-cut vegetables cold during storage to help maintain freshness and shelf life.

### Handling tips:

Handle fresh-cut containers with care to prevent punctures or rips. Always use good rotation practices; first items in should be used or displayed first. Pay attention to expiration and "sell by" dates as well as shelf life information stamped on individual packages or shipping containers. Discard product that is past its "sell by" or expiration date.

Retailers: Follow supplier guidelines for arranging fresh-cut packages during display to maintain proper air circulation.



## Nutrition

Refer to individual commodity pages for Fresh-cut Vegetable nutrition information.

### Troubleshooting

#### Discoloration; slimy or wet product; foul odor:

These are indications of temperature abuse resulting from exposing fresh-cut vegetables to warm temperatures. To maintain quality and shelf life, fresh-cut vegetables must be kept cold at all times. Store fresh-cut vegetables at 32-36 degrees F/0-2 degrees C and maintain a humidity level of 90-98%. Storing freshcut vegetables in an area with low humidity or for an extended period of time may also increase brown discoloration. Keep humidity level high during storage and pay attention to supplier "sell by" or expiration dates.

### Dry or chalky-looking carrots or celery:

This is an indication of dehydration. For best quality, keep product cold and store in an area with high humidity. Handle packages with care to prevent punctures or rips.

Foodservice personnel: To restore texture and appearance of fresh-cut carrots or celery, plunge in ice water and drain thoroughly before using.

# Gai Choy/Chinese Mustard

### Availability

Some major production areas include:



### Variety/Type Descriptions

A mustard green that grows about 12" long, gai choy resembles bok choy, but has green stalks and a pungent flavor. Often called Chinese mustard, this nutritious green is sometimes referred to as chuk gaai choy, bamboo mustard cabbage, Chinese mustard cabbage, Indian mustard, or leaf mustard. The leaves of some varieties of gai choy are discarded while the stems are pickled, salted, or dried.

### **Ordering Specifications**

**Common packaging:** 10-lb. and 30-lb. bulk pack

### **Receiving and Inspecting**

Choose heads with firm, light green stems, and bright green leaves. Avoid yellowing, brown spots, and wilting in the leaves and stems that are not firm or have holes in them.

### **Storing and Handling**

#### **Temperature/humidity recommendation for short-term storage of 7 days or less:** 32-34 degrees F/0-2 degrees C

90-98% relative humidity

#### **Retail display tips:**

Water sprinkle: Ok Top ice: Ok

#### Ethylene production/sensitivities:

Produces ethylene: No Sensitive to ethylene: Yes

#### Storing tips:

Gai choy is sensitive to ethylene, so store away from ethylene-producing fruits and ripening rooms.

#### Handling tips:

Store unwashed gai choy in loosely wrapped plastic in the refrigerator for 3-5 days.

### Nutrition\*

Serving Size 1 cup Gai Choy/ Chinese Mustard (250g)

Amount Per Serving	<u>% Daily Value</u>
Calories 50	
Calories from Fat 0	
Total Fat Og	
Saturated Fat	(Not Available)
Cholesterol	(Not Available)
Sodium	(Not Available)
Total Carbohydrate 9g	
Dietary Fiber	(Not Available)
Sugars (Not Available	2)
Protein 3g	
Vitamin A	(Not Available)
Vitamin C	
Calcium	(Not Available)
Iron	

\*These values have not been adopted or approved by FDA. They have been obtained from USDA's Handbook 8, or other databases developed by PMA and its members. While PMA believes use of non-FDA-approved data should not result in FDA regulatory action, such a result can never be assured. Consultation with company counsel is suggested before the data is used in conjunction with the marketing of specific products.





### Troubleshooting

#### Loss of green color:

This is an indication of ethylene exposure. To maintain good color, keep gai choy away from ethylene-producing fruits and ripening rooms.

#### Wilting:

This is caused by lack of humidity. To maintain good quality, keep relative humidity at 90-98%.

# Gai Lan/Chinese Broccoli

### **Availability**

A major production area includes:



### Variety/Type Descriptions

A member of the broccoli family, gai lan has dark green leaves and slender graygreen stalks. The entire plant, from the stems to the fully opened flowers, is edible. Gai lan is usually harvested as the first flower buds begin to open. The flavor is earthy and slightly bitter, similar to broccoli. Also known as Chinese kale, gai lon, lai lam and Kai laam.

### **Ordering Specifications**

**Common packaging:** 

10-lb. bulk cartons

**Grades:** 

No U.S. grades given.

### **Receiving and Inspecting**

Choose gai lan that is firm with small stems and relatively few open flowers. Avoid brown spots, which can indicate decay.

### **Storing and Handling**

## Temperature/humidity recommendation for short-term storage of 7 days or less:

32-34 degrees F/0-2 degrees C 90-98% relative humidity

#### **Retail display tips:**

Water sprinkle: Ok Top ice: Ok

#### **Ethylene production/sensitivities:**

Produces ethylene: No Sensitive to ethylene: Yes

#### Storing tips:

Keep gai lan away from ethyleneproducing fruits and ripening rooms.





### Nutrition\*

Serving Size (cups unknown)Gai Lan/ Chinese Broccoli (80g)

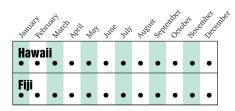
Amount Per Serving	<u>% Daily Value</u>
Calories 25	
Calories from Fat 0	
Total Fat Og	
Saturated Fat	(Not Available)
Cholesterol	(Not Available)
Sodium	
Total Carbohydrate 3g	
Dietary Fiber	(Not Available)
Sugars (Not Available	2)
Protein 2g	
Vitamin A	
Vitamin C	40%
Calcium	(Not Available)
Iron	(Not Available)

\*These values have not been adopted or approved by FDA. They have been obtained from USDA's Handbook 8, or other databases developed by PMA and its members. While PMA believes use of non-FDA-approved data should not result in FDA regulatory action, such a result can never be assured. Consultation with company counsel is suggested before the data is used in conjunction with the marketing of specific products.

# Galanga Root

### Availability

Some major production areas include:



### Variety/Type Descriptions

A rhizome of a ginger plant, galanga root has an aromatic, peppery-ginger flavor and is a key ingredient in Thai and Southeast Asian cuisine. Rhizomes can be from ½" to 2" in diameter, with light yellow skin showing pink sprouts and knobs. The flesh is pale white. There are three types of galanga root grown commercially in the world. Each varies slightly in heat and appearance. The most common one found in U.S. markets is also known as galangal, Thai ginger, galingale, and kha.



### **Ordering Specifications**

**Common packaging:** 10-lb. bulk cartons 12 8-oz. packages

**Grades:** No U.S. grades given.

### **Receiving and Inspecting**

Choose galanga root with unbroken skin and stiff, firm texture.

### **Storing and Handling**

## Temperature/humidity recommendation for short-term storage of 7 days or less:

48-55 degrees F/9-13 degrees C 65% relative humidity

### **Retail display tips:**

Water sprinkle: No Top ice: No

#### **Ethylene production/sensitivities:**

Produces ethylene: No Sensitive to ethylene: No

### Storing tips:

If kept at consistent temperature of 48-55 degrees F/9-13 degrees C and low humidity, galanga root will keep for up to one month. Galanga root can be frozen; wrap tightly first in foil or plastic wrap.

#### Handling tips:

Keep dry; moisture will cause mold or sprouting.



## Nutrition

Nutritional information for Galanga Root is not available in the data bases used by PMA.

### Troubleshooting


### Shriveling; softening:

Soft or shriveled galanga root may be caused by age or chill injury. Keep temperatures above 48 degrees F/9 degrees C and relative humidity at 65% for best quality.

# Garlic

### Availability

Some major production areas include:



### Variety/Type Descriptions

**Regular** – Firm, dry bulbs made up of tightly closed cloves covered with a smooth papery sheath or skin. Garlic color ranges from white to purple. Aroma and flavor ranges from mild to strong.

**Elephant** – Similar to regular garlic in appearance, but larger in size. Aroma and flavor is milder than regular garlic.

### **Ordering Specifications**

#### **Common packaging:**

5-, 10-, and 30-lb. bulk cartons Jars holding whole peeled or pureed garlic

#### **Grades:**

U.S. No. 1

NOTE: Not all garlic is graded. Ungraded garlic is called "unclassified."

#### Sizes:

Giant Jumbo Extra Jumbo Super Jumbo Colossal Super Colossal



### **Receiving and Inspecting**

Good quality garlic should consist of firm, plump bulbs with tightly closed cloves. Outside sheath or skin should be tight and unbroken. Avoid shriveled, soft, sprouting, or moldy bulbs.

### **Storing and Handling**

### Temperature/humidity recommendation for short-term storage of 7 days or less:

32-36 degrees F/0-2 degrees C 90-98% relative humidity

#### **Retail display tips:**

Water sprinkle: No Top ice: No

### **Ethylene production/sensitivities:**

Produces ethylene: No Sensitive to ethylene exposure: No

### **Storing tips:**

Maintain adequate air circulation during storage. For extended storage (longer than 7 days), reduce humidity to 65-75%.

### Nutrition\*

Serving Size 1 clove Garlic (4g)

<u>Amount Per Serving</u> Calories 5	<u>% Daily Value</u>
Calories from Fat 0	
Total Fat Og	0%
Saturated Fat Og	0%
Cholesterol Omg	0%
Sodium Omg	0%
Total Carbohydrate 1g	0%
Dietary Fiber 0g	0%
Sugars Og	
Protein Og	
Vitamin A	
Vitamin C	
Calcium	
Iron	0%

\*These values have not been adopted or approved by FDA. They have been obtained from USDA's Handbook 8, or other databases developed by PMA and its members. While PMA believes use of non-FDA-approved data should not result in FDA regulatory action, such a result can never be assured. Consultation with company counsel is suggested before the data is used in conjunction with the marketing of specific products.





### Troubleshooting

### Molding; sprouting; root growth:


Exposing garlic to high temperatures and high humidity may promote molding, sprouting, or root growth. For short-term storage of 7 days or less, garlic may be held at 32-36 degrees F/0-2 degrees C with a humidity of 90-98%. If garlic must be held for a longer period of time, reduce humidity to 65-75%. Maintaining adequate air circulation will also help prevent molding, sprouting, and root growth.



# Ginger Root

### Availability

Some major production areas include:



### Variety/Type Descriptions

Gnarled light brown tuber with golden to white flesh and sweet-peppery flavor.

### **Ordering Specifications**

#### **Common packaging:**

5-lb. bulk cartons and bags 10- and 30-lb. bulk cartons 12 3-oz. prepackaged bags

#### **Grades:**

No U.S. grades given.

### **Receiving and Inspecting**

Good quality ginger root should exhibit firm, well-shaped roots with fairly smooth, light brown skin and golden to white interior. Choose roots with minimal knots for best quality. Avoid shriveled or soft gingerroot.

### **Storing and Handling**

#### **Temperature/humidity recommendation for short-term storage of 7 days or less:** 60-65 degrees F/16-18 degrees C 85-95% relative humidity

### Retail display tips:

Water sprinkle: No Top ice: No

#### **Ethylene production/sensitivities:**


Produces ethylene: No Sensitive to ethylene exposure: No

### Nutrition\*

Serving Size 2 slices Ginger Root (4g)

Amount Per Serving	<u>% Daily Value</u>
Calories 5	
Calories from Fat 0	
Total Fat Og	0%
Saturated Fat Og	
Cholesterol Omg	0%
Sodium Omg	0%
Total Carbohydrate 1g	
Dietary Fiber 0g	0%
Sugars (Not Available)	
Protein Og	
Vitamin A	
Vitamin C	
Calcium	
Iron	0%

\*These values have not been adopted or approved by FDA. They have been obtained from USDA's Handbook 8, or other databases developed by PMA and its members. While PMA believes use of non-FDA-approved data should not result in FDA regulatory action, such a result can never be assured. Consultation with company counsel is suggested before the data is used in conjunction with the marketing of specific products.



### Troubleshooting

#### Shriveling; softening; moisture on skin:

These are indications of chill injury. To prevent chill injury, do not store ginger root below 55 degrees F/13 degrees C.

#### Mold; sprouting:

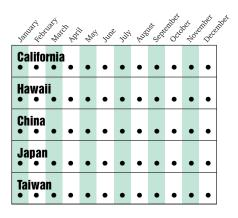
Storing ginger root at high temperatures or in high humidity may promote molding or sprouting. For best quality, maintain storage conditions of 60-65 degrees F/16-18 degrees C and a humidity level of 85-95%.



# Gobo Root/Burdock Cabbage

### Availability

Some major production areas include:



### Variety/Type Descriptions

A hairy taproot of the burdock plant which can grow up to 4 feet in length, but rarely more than 2" in diameter. Similar to salsify in appearance, gobo root has white flesh and a crisp texture, with a flavor close to artichokes or salsify.

### **Ordering Specifications**

#### **Common packaging:**

5-lb. bulk pack 22-lb. bulk pack

**Grades:** No U.S. grades given.

### **Receiving and Inspecting**

Choose firm roots that are approximately 1" in diameter and 18"-3' long. Gobo root is commonly sold mudcrusted to protect the roots from discoloration.

### **Storing and Handling**

## Temperature/humidity recommendation for short-term storage of 7 days or less:

38-40 degrees F/3-4 degrees C 90-98% relative humidity

#### **Retail display tips:**

Water sprinkle: No Top ice: No

#### **Ethylene production/sensitivities:**

Produces ethylene: No Sensitive to ethylene: No

#### Storing tips:

Scrub gobo root and place in acidulated water to prevent discoloring.

### Handling tips:

Peel each piece as it is used to prevent discoloration.

### Nutrition\*

Serving Size 1 cup Gobo Root/ Burdock Cabbage (118g)

Amount Per Serving	<u>% Daily Value</u>
Calories 80	
Calories from Fat 0	
Total Fat Og	0%
Saturated Fat 0g	
Cholesterol Omg	
Sodium 5mg	
Total Carbohydrate 20g	
Dietary Fiber 4g	
Sugars (Not Available)	
Protein 2g	
Vitamin A	
Vitamin C	
Calcium	
Iron	

\*These values have not been adopted or approved by FDA. They have been obtained from USDA's Handbook 8, or other databases developed by PMA and its members. While PMA believes use of non-FDA-approved data should not result in FDA regulatory action, such a result can never be assured. Consultation with company counsel is suggested before the data is used in conjunction with the marketing of specific products.





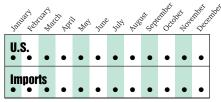
### Troubleshooting

### Softening; rubbery texture:

Soft, rubbery, or darkened gobo root indicates decay from age or temperature abuse. For best quality, maintain a storage temperature of 38-40 degrees F/ 3-4 degrees C and a relative humidity level of 90-98%.

# Greens, Bunched

### **Availability**



### Variety/Type Descriptions

**Beet** – Thin, red stems with flat, green leaves with thin, red ribs.

Collard – Flat, green, loaf-shaped leaves.

**Dandelion** – Thin, white stems with narrow, dark green, ragged-edged leaves.

**Mustard** – Long, narrow stems with large green, curly-edged leaves.

**Swiss Chard (green)** – Thick, white stems; large, dark green leaves with prominent red veins.

**Swiss Chard (red)** – Thick red stems; large, dark green leaves with prominent red veins.

**Turnip** – Long, narrow green stems with flat, green, and slightly fuzzy leaves.

### **Ordering Specifications**

#### **Common packaging:**

Bushel crates, baskets, and cartons holding 12 or 24 bunches

#### **Grades:**

Beet/Collard/Dandelion/Mustard/Turnip: U.S. No. 1

NOTE: Not all greens are graded. Ungraded greens are called "unclassified."

### **Receiving and Inspecting**

Choose greens that are clean and fresh. Avoid wilted or discolored greens.

### **Storing and Handling**

#### **Temperature/humidity recommendation for short-term storage of 7 days or less:** 32-36 degrees F/0-2 degrees C

90-98% relative humidity

#### **Retail display tips:**

Water sprinkle: Ok Top ice: No

#### Ethylene production/sensitivities:

Produces ethylene: No Sensitive to ethylene exposure: Yes

#### **Storing tips:**

Store greens away from ethyleneproducing fruits and ripening rooms. Keep away from strong drafts.

#### Handling tips:

Follow good rotation practices with greens; first shipments in should be displayed or used first.

### Nutrition\*

#### **Beet Greens**

Serving Size 1 cup Beet Greens (38g)

Amount Per Serving	<u>% Daily Value</u>
Calories 5	
Calories from Fat 0	
Total Fat Og	0%
Saturated Fat Og	
Cholesterol Omg	0%
Sodium 75mg	
Total Carbohydrate 2g	
Dietary Fiber 1g	
Sugars Og	
Protein 1g	
Vitamin A	45%
Vitamin C	20%
Calcium	4%
Iron	6%



#### **Collard Greens** Serving Size 1 cup Collard Greens (36g)

<u>Amount Per Serving</u> Calories 10	<u>% Daily Value</u>
Calories from Fat 0	
carorree from rat o	
Total Fat Og	0%
Saturated Fat Og	0%
Cholesterol Omg	0%
Sodium 5mg	0%
Total Carbohydrate 2g	
Dietary Fiber 1g	
Sugars Og	
Protein 1g	
Vitamin A	30%
Vitamin C	
Calcium	
Iron	0%

#### **Dandelion Greens**

Serving Size 1 cup Dandelion Greens (55g)

Amount Per Serving	<u>% Daily Value</u>
Calories 25	
Calories from Fat 0	
Total Fat Og	
Saturated Fat 0g	
Cholesterol Omg	
Sodium 40mg	
Total Carbohydrate 5g	
Dietary Fiber 2g	
Sugars 1g	
Protein 1g	
Vitamin A	150%
Vitamin C	30%
Calcium	10%
Iron	10%

## Greens, Bunched

#### **Mustard Greens**

Serving Size 1 cup Mustard Greens (56g)

Amount Per Serving	% Daily Value
Calories 15	
Calories from Fat 0	
Total Fat Og	0%
Saturated Fat 0g	0%
Cholesterol Omg	0%
Sodium 15mg	
Total Carbohydrate 3g	
Dietary Fiber 2g	
Sugars Og	
Protein 2g	
Vitamin A	60%
Vitamin C	
Calcium	6%
Iron	4%

#### **Swiss Chard**

Serving Size 1 cup Swiss Chard (36g)

Amount Per Serving	<u>% Daily Value</u>
Calories 5	
Calories from Fat 0	
Total Fat Og	0%
Saturated Fat Og	0%
Cholesterol Omg	0%
Sodium 75mg	
Total Carbohydrate 1g	0%
Dietary Fiber less than	n 1 gram 2%
Sugars Og	
Protein 1g	
Vitamin A	
Vitamin C	20%
Calcium	
Iron	4%

#### **Turnip Greens**

Serving Size 1 cup Turnip Greens (55g)

Amount Per Serving	<u>% Daily Value</u>
Calories 15	
Calories from Fat 0	
Total Fat Og	0%
Saturated Fat 0g	0%
Cholesterol Omg	
Sodium 20mg	
Total Carbohydrate 3g	
Dietary Fiber 2g	
Sugars 1g	
Protein 1g	
Vitamin A	80%
Vitamin C	60%
Calcium	10%
Iron	

\*These values have not been adopted or approved by FDA. They have been obtained from USDA's Handbook 8, or other databases developed by PMA and its members. While PMA believes use of non-FDA-approved data should not result in FDA regulatory action, such a result can never be assured. Consultation with company counsel is suggested before the data is used in conjunction with the marketing of specific products.

### Troubleshooting

#### **Color loss:**

Greens are sensitive to ethylene; exposure to the gas may cause loss of green color. For best quality, keep greens away from ethylene-producing fruits and ripening rooms.

#### Wilting:

Greens are susceptible to wilting if stored in an area with low humidity. Keep humidity level at 90-98% during storage for best quality.

#### Water-soaked spots:

This is an indication of freeze injury. To prevent freeze injury, do not store greens at 30 degrees F/-1 degree C or below. For best quality, maintain storage temperature of 32-36 degrees F/ 0-2 degrees C.



Beet:

Collard:






# **Hearts of Palm**

### Availability

Some major production areas include:



NOTE: Another major production area includes Costa Rica.

### Variety/Type Descriptions

The inner core of the cabbage palm stem, hearts of palm are ivory-colored, with the texture of firm artichoke hearts. Stalks are about 4" long and no wider than 1½". Usually found packed in water, hearts of palm are used in salads and side dishes. Fresh hearts of palm have a crunchy texture and nutty flavor.

### **Ordering Specifications**

#### **Common packaging:**

12 14.5-oz. to 14.8-oz. packages 10-lb. bulk 8 packages (4 bases and 4 hearts) in 12lb. carton

### **Receiving and Inspecting**

For fresh, look for firm, smooth surfaces and a fresh scent.

### **Storing and Handling**

## Temperature/humidity recommendation for short-term storage of 7 days or less:

40-45 degrees F/4-7 degrees C 90-98% relative humidity

#### **Retail display tips:**

Water sprinkle: No Top ice: No

### Ethylene production/sensitivities:

Produces ethylene: No Sensitive to ethylene: No


### Handling tips:

Fresh hearts of palm are extremely perishable. Use immediately or keep in water in the refrigerator for 2-3 days.



### Nutrition

Nutrition information for Hearts of Palm is not available in the data bases used by PMA.






## Herbs, Fresh

### **Availability**

Some major production areas include:



### Variety/Type Descriptions

**Anise** – Annual herb of the parsley family, cultivated chiefly for its fruits called aniseed, the flavor that resembles that of licorice. The plant, up to 2.5 feet tall, has long-stalked basal leaves and shorter-stalked stem leaves. Its small, yellowish-white flowers form loose umbels. The bulbs are edible.

**Basil** – Varieties include Cinnamon, Italian, Lemon, Opal, Spicy Globe, and Sweet. Slightly crinkled leaves that range from dark green to greenish-purple in color. Aromatic fragrance and sweetpungent flavor. Good for Italian-style dishes, soups, stews, poultry, and salads.

**Bay Leaves** – Long, narrow, dull green leaves with pungent aroma and flavor that mellows during cooking. Good for soups and stews, stuffing, poultry, game, and fish. Bay leaves should be discarded before serving.

**Chervil** – Small green frilly leaves with sweet flavor similar to parsley. Good for soups and stews, vegetables, and fish.

**Chives** – Sturdy, bright green grass-like strands with mild onion flavor. Good for all-purpose use.

**Cilantro** – Also called Chinese parsley or coriander. Leaf shape and color is similar to parsley. Distinctive, pungent flavor. Good for Mexican and Chinesestyle dishes.

**Dill** – Feathery, bright green leaves with a sweet and savory aroma and flavor. Good for fish, vegetable, and egg dishes.

**Fennel** – A pale-green, feathery-topped vegetable with celery-like stems and swollen bulb-like base of overlapping broad layers.

**Marjoram** – Member of the mint family. Tiny, bright green leaves with a mild flavor similar to oregano. Good for egg dishes, meat, seafood, poultry, and cooked vegetables.

**Mint** – Sweet flavor and fragrant aroma. Good with fresh fruit, desserts, or as a garnish for beverages. Mint is also used as a seasoning for lamb and other Middle Eastern-style dishes.

**Oregano** – Small, bright green leaves with spicy, pungent flavor. Good for Italian and Greek dishes as well as other meat, poultry, and vegetable dishes.

**Parsley, Curly** – Curly parsley has a sweet flavor and crunchy texture and is most often used as a garnish or chopped and used as an all-purpose seasoning.

**Parsley, Italian** – Flat leaves and slightly peppery, more strongly flavored leaves and stems distinguish this from curly parsley. Italian parsley is preferred in cooking.

**Rosemary** – Soft green, short spiky leaves with a fragrant aroma and mild, spicy flavor. Good for meat, poultry, and seafood dishes.

**Sage** – Gray-green, elongated leaves with a strong, musty flavor. Good for stuffing, meat, poultry, and seafood dishes.

**Savory** – Tiny green leaves, flavor ranges from sweet to tangy, depending on variety. Good for soups and stews, stuffing, pork, poultry, and veal dishes.

**Sorrel** – Pale green leaves that resemble spinach in appearance. Distinct lemony flavor. Good in sauces and soups. Leaves may also be cooked and served as a side dish or served fresh in salads.

**Tarragon** – Long, narrow leaves with sweet-savory aroma and flavor. Good in sauces, salads, fish, poultry, and vegetable dishes.

**Thyme** – Tiny round green leaves with spicy-pungent flavor. Good for stuffing, meat, poultry, and seafood dishes.



### **Ordering Specifications**

#### **Common packaging:**

Cartons holding 6 or 12 twist-tie bunches ¼-, ¼-, and 1-lb. film bags 1-, 1½-, 2-, 2½-, or 3-dozen count

#### **Grades:**

No U.S. grades given. Many suppliers follow specific guidelines for maintaining overall appearance, leaf shape, and color.

### Equivalents

1 tablespoon chopped fresh herb = 1 teaspoon dried herb

### **Receiving and Inspecting**

Good quality fresh herbs should exhibit color consistent with variety, hearty aroma, high leaf-to-stem ratio, and leaves that are firmly attached to stems. Avoid herbs with brown, black, or bruised leaves. Avoid herbs with limp leaves (except sage) or that are flowering.

# Herbs, Fresh

### **Storing and Handling**

#### **Temperature/humidity recommendation** for short-term storage of 7 days or less:

All except Basil: 32-36 degrees F/0-2 degrees C 90-98% relative humidity

Basil: 45-50 degrees F/7-10 degrees C 85-95% relative humidity

#### **Retail display tips:**

Water sprinkle: Ok Top ice: No

#### **Ethylene production/sensitivities:**

Produces ethylene: No Sensitive to ethylene exposure: Yes

#### Storing tips:

Keep fresh herbs away from ethyleneproducing fruits and ripening rooms.

#### **Handling tips:**

Fresh herb leaves may bruise; handle with care.

### Nutrition\*

#### Basil

Serving Size 1 tablespoon chopped Basil (3g)

Amount Per Serving	<u>% Daily Value</u>
Calories 0	
Calories from Fat 0	
Total Fat Og	
Saturated Fat 0g	
Cholesterol Omg	
Sodium Omg	
Total Carbohydrate 0g	
Dietary Fiber 0g	
Sugars (Not Available)	
Protein Og	
Vitamin A	
Vitamin C	
Calcium	
Iron	0%

#### Chives

Serving Size 1 tablespoon Chives (3g)

Amount Per Serving % Daily V	/alue
Calories 0	
Calories from Fat 0	
Total Fat Og	. 0%
Saturated Fat Og	. 0%
Cholesterol Omg	. 0%
Sodium Omg	. 0%
Total Carbohydrate 0g	. 0%
Dietary Fiber 0g	. 0%
Sugars Og	
Protein Og	
Vitamin A	. 2%
Vitamin C	. 2%
Calcium	. 0%
Iron	. 0%

#### Cilantro

Serving Size 1 tablespoon Cilantro (1g)

Amount Per Serving	<u>% Daily Value</u>
Calories 0	
Calories from Fat 0	
Total Fat Og	0%
Saturated Fat Og	0%
Cholesterol Omg	0%
Sodium Omg	0%
Total Carbohydrate 0g	0%
Dietary Fiber 0g	0%
Sugars Og	
Protein Og	
Vitamin A	
Vitamin C	0%
Calcium	0%
Iron	0%

<b>Oregano</b> Serving Size 1 tablespoon Oregano (6g)
Amount Per Serving Calories 5% Daily ValueCalories from Fat 00Total Fat 0g

## Produce Marketing Association

#### Parsley Serving Size 1 tablespoon chopped

Parsley (4g)

Amount Per Serving	<u>% Daily Value</u>
Calories 0	
Calories from Fat 0	
Total Fat Og	
Saturated Fat 0g	
Cholesterol Omg	
Sodium Omg	
Total Carbohydrate 0g	
Dietary Fiber 0g	
Sugars Og	
Protein Og	
Vitamin A	
Vitamin C	
Calcium	
Iron	

#### Rosemary

Serving Size 1 tablespoon Rosemary (2g)

<u>Amount Per Serving</u> Calories 5	<u>% Daily Value</u>
Calories from Fat 0	
Total Fat Og	0%
Saturated Fat Og	
Cholesterol Omg	
Sodium Omg	
Total Carbohydrate 0g	
Dietary Fiber 0g	
Sugars (Not Available)	
Protein Og	
Vitamin A	
Vitamin C	0%
Calcium	
Iron	0%

#### Sage

Serving Size 1 tablespoon Sage (2g)

Amount Per Serving	<u>% Daily Value</u>
Calories 0	
Calories from Fat 0	
Total Fat Og	
Saturated Fat	(Not Available)
Cholesterol	(Not Available)
Sodium Omg	
Total Carbohydrate 0g	
Dietary Fiber	(Not Available)
Sugars (Not Available	2)
Protein Og	
Vitamin A	
Vitamin C	
Calcium	
Iron	(Not Available)

# Herbs, Fresh

#### Tarragon

Serving Size 1 tablespoon Tarragon (6g)

Amount Per Serving % Daily Value
Calories 5
Calories from Fat 0
Total Fat 0g 0%
Saturated Fat (Not Available)
Cholesterol (Not Available)
Sodium 0mg 0%
Total Carbohydrate 0g 0%
Dietary Fiber (Not Available)
Sugars (Not Available)
Protein Og
Vitamin A 0%
Vitamin C 0%
Calcium 2%
Iron (Not Available)

#### Thyme

Serving Size 1 tablespoon Thyme (2g)

Amount Per Serving <u>% Daily Value</u>
Calories 0
Calories from Fat 0
Total Fat 0g 0%
Saturated Fat 0g 0%
Cholesterol Omg
Sodium Omg 0%
Total Carbohydrate 1g 0%
Dietary Fiber 0g 0%
Sugars (Not Available)
Protein Og
Vitamin A
Vitamin C 6%
Calcium 0%
Iron

\*These values have not been adopted or approved by FDA. They have been obtained from USDA's Handbook 8, or other databases developed by PMA and its members. While PMA believes use of non-FDA-approved data should not result in FDA regulatory action, such a result can never be assured. Consultation with company counsel is suggested before the data is used in conjunction with the marketing of specific products.

NOTE: Nutrition information for other Fresh Herbs is not available in the data bases used by PMA.

### **Troubleshooting**

#### Yellowing:

Fresh herbs are sensitive to ethylene; exposure to the gas may accelerate loss of green color, especially if herbs are also stored in a warm area. For best quality, keep fresh herbs away from ethylene-producing fruits and ripening rooms. Maintain storage temperature of 32-36 degrees F/0-2 degrees C for all herbs except basil (45-50 degrees F/7-10 degrees C).

#### Darkening (black color) of basil leaves:

This is an indication of chill injury. To prevent chill injury of basil, do not store below 45 degrees F/7 degrees C.




Produce Marketing Association

## Horseradishes

### Availability

Some major production areas include:



### Variety/Type Descriptions

Long, narrow root (resembles a tree root) with brown wrinkled skin, white flesh, and hot, pungent flavor.

### **Ordering Specifications**

### **Common packaging:**

5-, 10- and 50-lb. bulk cartons

#### **Grades:**

U.S. Fancy U.S. No. 1 U.S. No. 2

NOTE: Not all horseradish is graded. Ungraded horseradish is called "unclassified." Differences between grades are based primarily on external appearance.

### **Receiving and Inspecting**

Look for firm, well-shaped roots. Avoid horseradish that appears soft or shriveled.

### **Storing and Handling**

### Temperature/humidity recommendation

**for short-term storage of 7 days or less:** 32-36 degrees F/0-2 degrees C 90-98% relative humidity

### **Retail display tips:**

Water sprinkle: No Top ice: No

#### **Ethylene production/sensitivities:**

Produces ethylene: No Sensitive to ethylene exposure: No

### Storing tips:

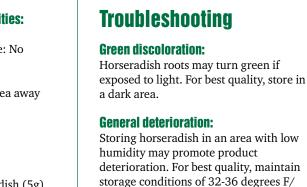
Store horseradish in a dark area away from direct light.

### Nutrition\*

Serving Size 1/2 piece Horseradish (5g)

Amount Per Serving	<u>% Daily Value</u>
Calories 5	
Calories from Fat 0	
Total Fat Og	0%
Saturated Fat 0g	0%
Cholesterol Omg	0%
Sodium Omg	0%
Total Carbohydrate 1g	0%
Dietary Fiber (	Not Available)
Sugars (Not Available)	
Protein Og	
Vitamin A	
Vitamin C	10%
Calcium	
Iron	0%

\*These values have not been adopted or approved by FDA. They have been obtained from USDA's Handbook 8, or other databases developed by PMA and its members. While PMA believes use of non-FDA-approved data should not result in FDA regulatory action, such a result can never be assured. Consultation with company counsel is suggested before the data is used in conjunction with the marketing of specific products.



90-98%.


0-2 degrees C and a humidity level of



## **Japanese Cucumbers**

### Availability

Some major production areas include:



### Variety/Type Descriptions

Slender, dark-green cucumber with ridged skin. 8-14 inches long; about  $1\frac{1}{2}$  inches in diameter.

### **Ordering Specifications**

**Common packaging:** 10-lb. and 30-lb. bulk

### **Receiving and Inspecting**

Look for cucumbers that are firm but not hard. They should not be pliable or have soft spots or shriveled ends. Color should be solid green with no yellowing.

### **Storing and Handling**

**Temperature/humidity recommendation for short-term storage of 7 days or less:** 52-55 degrees F/11-13 degrees C

### Retail display tips:

Water sprinkle: No Top ice: No

### Ethylene production/sensitivities:

Produces ethylene: Yes–very low Sensitive to ethylene: Yes

#### Storing tips:


Keep in a cool place when whole. Avoid overly cold temperatures.

### Nutrition\*

Serving Size 1 cup Japanese Cucumber (129g)

Calories 15 Calories from Fat 0 Total Fat 0g
Total Fat 0g       0%         Saturated Fat 0g       0%
Saturated Fat 0g 0%
Chalastanal Oma
Cholesterol 0mg 0%
Sodium Omg 0%
Total Carbohydrate 3g 1%
Dietary Fiber 2g 6%
Sugars 2g
Protein 2g
Vitamin A 6%
Vitamin C 10%
Calcium 0%
Iron

\*These values have not been adopted or approved by FDA. They have been obtained from USDA's Handbook 8, or other databases developed by PMA and its members. While PMA believes use of non-FDA-approved data should not result in FDA regulatory action, such a result can never be assured. Consultation with company counsel is suggested before the data is used in conjunction with the marketing of specific products.



### Troubleshooting

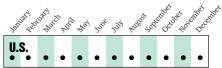
### Yellowing:

Japanese cucumbers are sensitive to ethylene and will turn yellow if exposed to the gas. For best quality, keep cucumbers away from ethyleneproducing fruits and ripening rooms.



## **Jerusalem Artichokes**

### Availability



NOTE: Some major production areas include California and Washington.

### Variety/Type Descriptions

Small, knobby tuber with thin brown skin and white flesh (no relationship to the globe artichoke). The Jerusalem artichoke exhibits a nutty flavor; texture is crisp when raw and becomes tender when cooked. Jerusalem artichokes may be used cooked as an alternative to potatoes or water chestnuts, or uncooked (in salads or on vegetable platters). Peeling is not necessary.

### **Ordering Specifications**

### **Common packaging:**

Cartons holding 12-oz. or 1-lb. film bags Bulk cartons

Grades:

No U.S. grades given.

### **Receiving and Inspecting**

Good quality Jerusalem artichokes should be hard with fairly smooth skins and no soft spots. Avoid product that appears shriveled or with green-tinged skin.

### Storing and Handling

#### **Temperature/humidity recommendation for short-term storage of 7 days or less:** 32-36 degrees F/0-2 degrees C 90-98% relative humidity

#### **Retail display tips:**

Water sprinkle: No Top ice: No

### Ethylene production/sensitivities:

Produces ethylene: No Sensitive to ethylene exposure: No

#### Storing tips:

Store Jerusalem artichokes in a dark area away from light.

### Nutrition\*

Serving Size 1 cup Jerusalem Artichoke (150g)

Amount Per Serving % Daily Value
Calories 110
Calories from Fat 0
Total Fat 0g 0%
Saturated Fat Og 0%
Cholesterol Omg 0%
Sodium 5mg 0%
Total Carbohydrate 26g
Dietary Fiber 2g 10%
Sugars 4g
Protein 3g
Vitamin A
Vitamin C 10%
Calcium 2%
Iron

\*These values have not been adopted or approved by FDA. They have been obtained from USDA's Handbook 8, or other databases developed by PMA and its members. While PMA believes use of non-FDA-approved data should not result in FDA regulatory action, such a result can never be assured. Consultation with company counsel is suggested before the data is used in conjunction with the marketing of specific products.



### Troubleshooting

### **Decay; shriveling:**

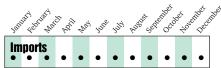
Storing Jerusalem artichokes in an area with low humidity may promote product decay and shriveling. Damage to the thin skin may also lead to product decay. For best quality, keep Jerusalem artichokes cold and store in an area with 90-98% humidity. Handle product with care to avoid damage to skins; do not drop shipping containers on the floor.

### **Green-tinged skin:**

Jerusalem artichokes may develop green-tinged skin if exposed to light. For best quality, store artichokes in a dark area.

## Jicamas

### **Availability**



### Variety/Type Descriptions

Resembles a turnip in appearance with round, slightly squat shape, light brown skin, and ivory flesh. Flavor is subtle and sweet; texture is crunchy and juicy. Jicama must be peeled before using. May be served raw or cooked. Jicama may be used as a substitute for waterchestnuts.

### **Ordering Specifications**

### **Common packaging:**

10- and 20-lb. bulk cartons

#### **Grades:**

No U.S. grades given.

### **Receiving and Inspecting**

Choose jicama with firm texture and smooth, unblemished skin. Avoid shriveled or moldy jicama.

### **Storing and Handling**

**Temperature/humidity recommendation for short-term storage of 7 days or less:** 60-65 degrees F/16-18 degrees C 85-95% relative humidity

#### **Retail display tips:**

Water sprinkle: No Top ice: No

#### **Ethylene production/sensitivities:**

Produces ethylene: No Sensitive to ethylene exposure: No

### Nutrition\*

Serving Size 1 cup Jicama (120g)

Amount Per Serving	<u>% Daily Value</u>
Calories 45	
Calories from Fat 0	
Total Fat Og	0%
Saturated Fat 0g	0%
Cholesterol Omg	0%
Sodium Omg	0%
Total Carbohydrate 11g	4%
Dietary Fiber 6g	
Sugars 3g	
Protein 1g	
Vitamin A	0%
Vitamin C	40%
Calcium	
Iron	4%

\*These values have not been adopted or approved by FDA. They have been obtained from USDA's Handbook 8, or other databases developed by PMA and its members. While PMA believes use of non-FDA-approved data should not result in FDA regulatory action, such a result can never be assured. Consultation with company counsel is suggested before the data is used in conjunction with the marketing of specific products.



### Troubleshooting

#### Decay; internal brown discoloration:

These are indications of chill injury. To prevent chill injury, do not store jicama below 55 degrees F/13 degrees C.

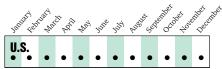
#### **Sprouting:**

Jicama may begin to sprout if exposed to high temperatures. For best quality, maintain storage temperature of 60-65 degrees F/16-18 degrees C.

#### Mold:

Jicama may show signs of mold if it becomes moist during storage. To prevent molding, keep product dry and maintain a humidity level of 85-95%.

### **Availability**



NOTE: Some major production areas include California, New Jersey, New York, South Carolina, and Virginia.

### Variety/Type Descriptions

Predominant varieties include Scotch and Blue.

**Scotch kale** – Characterized by yellowgreen leaves with curly edges and slightly wrinkled centers.

**Blue kale** – Characterized by bluegreen leaves with curly edges and flat centers.

**Flowering kale** – Characterized by large, ruffle-edged leaves that range in color from cream to violet to green. Flowering kale is often used for decorative purposes such as lining salad bars.

### **Ordering Specifications**

20-to 25-lb. crates, cartons, or bushel containers holding 24-count

### Common packaging:

U.S. No. 1 U.S. Commercial

NOTE: Not all kale is graded. Ungraded kale is called "unclassified." Differences between grades are based primarily on external appearance.

### **Receiving and Inspecting**

Good quality kale should exhibit crisp, fresh leaves that are well-colored. Avoid wilted kale. NOTE: During the winter months, kale leaves may exhibit some bronzing.

### **Storing and Handling**

## Temperature/humidity recommendation for short-term storage of 7 days or less:

32-36 degrees F/0-2 degrees C 90-98% relative humidity

#### **Retail display tips:**

Water sprinkle: Ok Top ice: No

#### Ethylene production/sensitivities:

Produces ethylene: No Sensitive to ethylene exposure: Yes

#### Storing tips:

Keep kale away from drafts to prevent dehydration.

#### Handling tips:

Maintain good rotation practices; first shipments in should be used or displayed first. To crisp kale before using, plunge in ice water and drain thoroughly.

### Nutrition\*

Serving Size 1 cup Kale (67g)

Amount Per Serving	<u>% Daily Value</u>
Calories 35	
Calories from Fat 0	
Total Fat Og	0%
Saturated Fat 0g	
Cholesterol Omg	0%
Sodium 30mg	
Total Carbohydrate 7g	
Dietary Fiber 1g	
Sugars 1g	
Protein 2g	
Vitamin A	120%
Vitamin C	130%
Calcium	10%
Iron	6%

\*These values have not been adopted or approved by FDA. They have been obtained from USDA's Handbook 8, or other databases developed by PMA and its members. While PMA believes use of non-FDA-approved data should not result in FDA regulatory action, such a result can never be assured. Consultation with company counsel is suggested before the data is used in conjunction with the marketing of specific products.



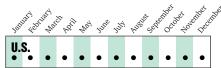
### Troubleshooting

### Wilting:

Kale is susceptible to wilting if it is stored in an area with low humidity or exposed to drafts. For best quality, maintain storage conditions of 32-36 degrees F/0-2 degrees C and a humidity level of 90-98%. Keep kale away from drafts.

# Kohlrabi

### **Availability**



### Variety/Type Descriptions

Light green or purple, globe-shaped root with green stems and flat leaves attached. Bulb flavor is somewhat sweet and similar to a turnip. Bulb may be used cooked or uncooked. Leaves must be cooked. Flavor of leaves is similar to collard greens or kale.

### **Ordering Specifications**

#### **Common packaging:**

Cartons holding 12, 18, or 24 bunches

**Grades:** No U.S. grades given.

### **Receiving and Inspecting**

Choose kohlrabi with smooth bulbs that are free of cracks or visible fibers. Attached leaves should be fresh, firm, and green. Small to medium bulbs are best.



### **Storing and Handling**

**Temperature/humidity recommendation for short-term storage of 7 days or less:** 32-36 degrees F/0-2 degrees C 90-98% relative humidity

#### **Retail display tips:**

Water sprinkle: Ok Top ice: Ok

#### **Ethylene production/sensitivities:**

Produces ethylene: No Sensitive to ethylene exposure: No

### Nutrition\*

Serving Size (cups unknown) Kohlrabi (70g)

Amount Dor Coming	% Daily Value
0	<u>% Daily value</u>
Calories 20	
Calories from Fat 0	
Total Fat Og	0%
Saturated Fat Og	0%
Cholesterol 0mg	0%
Sodium 15mg	
Total Carbohydrate 4g	
Dietary Fiber 3g	10%
Sugars 2g	
Protein 1g	
Vitamin A	0%
Vitamin C	
Calcium	
Iron	

\*These values have not been adopted or approved by FDA. They have been obtained from USDA's Handbook 8, or other databases developed by PMA and its members. While PMA believes use of non-FDA-approved data should not result in FDA regulatory action, such a result can never be assured. Consultation with company counsel is suggested before the data is used in conjunction with the marketing of specific products.



### Troubleshooting

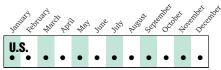
### Shriveling; tough texture:

Kohlrabi may shrivel or develop a tough texture if stored in an area with low humidity. For best quality, keep kohlrabi cold and maintain a humidity level of 90-98%.

### Freeze injury:

Kohlrabi is susceptible to freeze damage if stored at 30 degrees F/-1 degree C or below. For best quality, maintain storage temperature of 32-36 degrees F/ 0-2 degrees C.

### Availability



### Variety/Type Descriptions

Member of the green onion and shallot family. Characterized by a long thick stem and large, drooping tops that range in color from green to blue-green. Some specific varieties are shorter and thicker with more erect green tops. Leeks exhibit a mild onion-like flavor.

### **Ordering Specifications**

#### **Common packaging:**

24- to 30-lb. cartons holding 12 or 24 bunches

#### Grades:

No U.S. grades given.

### **Receiving and Inspecting**

Good quality leeks should have clean, blemish-free white bases with fresh green tops. Avoid leeks with bruised, ragged, or dry-looking tops and bulbed bases.



### **Storing and Handling**

#### **Temperature/humidity recommendation for short-term storage of 7 days or less:** 32-36 degrees F/0-2 degrees C

90-98% relative humidity

#### **Retail display tips:**

Water sprinkle: Ok Top ice: Ok

#### Ethylene production/sensitivities:

Produces ethylene: No Sensitive to ethylene exposure: Yes

#### Storing tips:

Store leeks away from foods that absorb odors. Keep away from ethyleneproducing fruits and ripening rooms.

### Nutrition\*

Serving Size 1 cup Leeks (89g)

Calories 50
- 1
Calories from Fat 0
Total Fat 0g 0%
Saturated Fat 0g 0%
Cholesterol Omg 0%
Sodium 20mg 1%
Total Carbohydrate 13g 4%
Dietary Fiber 2g 6%
Sugars 3g
Protein 1g
Vitamin A 2%
Vitamin C 20%
Calcium 6%
Iron 10%

\*These values have not been adopted or approved by FDA. They have been obtained from USDA's Handbook 8, or other databases developed by PMA and its members. While PMA believes use of non-FDA-approved data should not result in FDA regulatory action, such a result can never be assured. Consultation with company counsel is suggested before the data is used in conjunction with the marketing of specific products.



### Troubleshooting

### Wilting:

Leeks may wilt if they are stored in an area with low humidity. For best quality, maintain a humidity level of 90-98%.

#### Yellowing; rapid decay:

Storing leeks at high temperatures may cause yellowing and decay. Exposing leeks to ethylene may also cause yellowing and decay. For best quality, maintain storage temperature of 32-36 degrees F/0-2 degrees C. Keep leeks away from ethylene-producing fruits and ripening rooms.

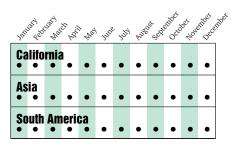
#### **Bulbed ends; woody texture:**

These are indications of age. For best quality, choose smaller-size leeks with fairly straight white bases.

## Lemongrass

### Availability

Some major production areas include:



### Variety/Type Descriptions

A perennial grass, lemongrass has a white, bulbous base with several narrow, pale yellowish-green stalks growing up from it. The stalks contain citrol, an oil found in the skin of lemons. A key ingredient in Thai and Southeast Asian cuisine, lemongrass imparts an aromatic, pungent lemon flavor to soups, teas, and sauces. Also known as citronella root. The powdered form is called sereh powder.

### **Ordering Specifications**

#### **Common packaging:**

12-count zip lock bags10-lb. bulk cartons12 2- or 3-count bunches

**Grades:** No U.S. grades given.

### **Receiving and Inspecting**

Stalks should be firm and green. Avoid yellow or brown wilting stalks.

### **Storing and Handling**

**Temperature/humidity recommendation for short-term storage of 7 days or less:** 38-40 degrees F/3-4 degrees C 90-98% relative humidity

#### **Retail display tips:**

Water sprinkle: Ok Top ice: No

#### **Ethylene production/sensitivities:**

Produces ethylene: No Sensitive to ethylene: No

#### **Storing tips:**

Wrap tightly in foil or plastic to prevent drying. Kept refrigerated, lemongrass will retain its freshness and pungency for up to 2 weeks. Lemongrass freezes well when wrapped tightly.

#### Handling tips:

Because of their fibrous texture, the tough outer leaves are removed from food prior to serving. When peeled, the tender inner leaves, which are greener, can be sliced very thin and included in stir-fries, sautéed, or baked dishes.



Serving Size 1 tablespoon Lemongrass (4g)

Amount Per Serving <u>% Daily Value</u> Calories 5
Caloritor o
Calories from Fat 0
Total Fat 0g 0%
Saturated Fat Og 0%
Cholesterol 0mg 0%
Sodium 0mg 0%
Total Carbohydrate 1g 0%
Dietary Fiber (Not Available)
Sugars (Not Available)
Protein Og
Vitamin A 0%
Vitamin C 0%
Calcium 0%
Iron 2%

\*These values have not been adopted or approved by FDA. They have been obtained from USDA's Handbook 8, or other databases developed by PMA and its members. While PMA believes use of non-FDA-approved data should not result in FDA regulatory action, such a result can never be assured. Consultation with company counsel is suggested before the data is used in conjunction with the marketing of specific products.

### Troubleshooting


Avoid lemongrass with any brown on its base.



# Lettuce, Boston/Bibb

### Availability

Some major production areas include:



### Variety/Type Descriptions

Also known as Butterhead, this headtype lettuce is characterized by light green, flexible leaves and a mild flavor.

### **Ordering Specifications**

### **Common packaging:**

22-lb. 1 1/9 bushel crates 10- to 20-lb. cartons or crates

### **Grades:**

U.S.	Fan	cy
U.S.	No.	1
U.S.	No.	2

Differences between grades are based primarily on external appearance.

### **Receiving and Inspecting**

Heads should appear fresh with evencolored leaves that exhibit a soft, buttery texture. Avoid lettuce that appears wilted or shows signs of discoloration or decay. Avoid heads with dark butts, yellow-tipped leaves, or leaves showing cracked ribs.

### Storing and Handling

#### **Temperature/humidity recommendation for short-term storage of 7 days or less:** 32-36 degrees F/0-2 degrees C

90-98% relative humidity

#### **Retail display tips:**

Water sprinkle: Ok Top ice: No

#### Ethylene production/sensitivities:

Produces ethylene: No Sensitive to ethylene exposure: Yes

### Storing tips:

Keep Boston/Bibb lettuce away from ethylene-producing fruits and ripening rooms.

#### Handling tips:

Follow good rotation practices; first shipments received should be used or displayed first.

### Nutrition\*

Serving Size 12 medium leaves Lettuce, Boston/Bibb (90g)

Amount Per Serving <u>% Daily Value</u>
Calories 10
Calories from Fat 0
Total Fat 0g0%
Saturated Fat 0g 0%
Cholesterol Omg
Sodium Omg 0%
Total Carbohydrate 2g 1%
Dietary Fiber less than 1 gram 4%
Sugars 1g
Protein 1g
Vitamin A 15%
Vitamin C 10%
Calcium 2%
Iron

\*These values have not been adopted or approved by FDA. They have been obtained from USDA's Handbook 8, or other databases developed by PMA and its members. While PMA believes use of non-FDA-approved data should not result in FDA regulatory action, such a result can never be assured. Consultation with company counsel is suggested before the data is used in conjunction with the marketing of specific products.





### Troubleshooting

#### **Russet spotting on leaves:**

Boston/Bibb lettuce is sensitive to ethylene; exposure to the gas may cause russet (brown) spotting of the leaves or loss of green color. To prevent russet spotting, keep lettuce away from ethylene-producing fruits and ripening rooms.

#### Wilting:

Wilting may occur if lettuce is stored in an area with low humidity. For best quality, maintain a humidity level of 90-98%.

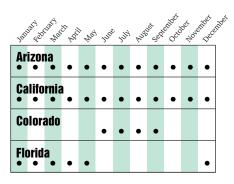
#### Yellow leaves:

This is an indication of freeze damage. To prevent freeze damage, do not store lettuce below 31 degrees F/-0.5 degrees C.

# Lettuce, Iceberg

### Availability

Some major production areas include:



### Variety/Type Descriptions

Iceberg lettuce is characterized by compact heads, light green color, crisp texture, and delicate flavor.

### **Ordering Specifications**

#### **Common packaging:**

20- to 50-lb. cartons

#### **Grades:**

U.S. Fancy U.S. No. 1 U.S. No. 2

Differences between grades are based primarily on external appearance.

#### Sizes:

18-, 24-, and 30-count

#### **Equivalents:**

- 1 medium head Iceberg =  $1 \frac{1}{2}$  pounds
- 1 medium head Iceberg =  $2 \frac{1}{2}$  quarts shredded lettuce
- 1 medium head Iceberg = 3-4 rafts
- 1 medium head Iceberg =  $2\frac{1}{2}$  to 3
- quarts chunked
- 1 medium head Iceberg = 4-6 wedges 1 medium head Iceberg =  $2\frac{1}{2}$  quarts
- torn pieces

### **Receiving and Inspecting**

Heads should be springy-firm and give slightly to gentle pressure. Some browning of the core end is natural and occurs from oxidation after lettuce has been harvested and trimmed. Avoid lettuce that appears wilted, discolored, or with dried or translucent-looking outer leaves.

### **Storing and Handling**

#### **Temperature/humidity recommendation for short-term storage of 7 days or less:** 32-36 degrees F/0-2 degrees C

90-98% relative humidity

#### **Retail display tips:**

Water sprinkle: Ok Top ice: No

#### **Ethylene production/sensitivities:**

Produces ethylene: No Sensitive to ethylene exposure: Yes

#### **Storing tips:**

Keep lettuce away from drafts to prevent dehydration. Store lettuce away from ethylene-producing fruits and ripening rooms.

#### Handling tips:

Follow good rotation practices; first shipments received should be used or displayed first.

### Nutrition\*

Serving Size 1/6 medium head Lettuce, Iceberg (87g)

Amount Per Serving	<u>% Daily Value</u>
Calories 15	
Calories from Fat 0	
Total Fat Og	
Saturated Fat 0g	
Cholesterol Omg	
Sodium 10mg	
Total Carbohydrate 3g	
Dietary Fiber less than	n 1 gram 4%
Sugars 2g	-
Protein 1g	
Vitamin A	
Vitamin C	
Calcium	
Iron	

\*Based on information published by FDA.





### Troubleshooting

#### Wilting:

Lettuce may wilt if it is exposed to drafts or stored at warm temperatures. To prevent wilting, keep lettuce away from any drafts and store at 32-36 degrees F/ 0-2 degrees C.

#### **Russet spotting:**

Lettuce may exhibit russet (brown) spotting if exposed to ethylene gas. To avoid russet spotting, keep lettuce away from ethylene-producing fruits and ripening rooms.

### **Rapid deterioration:**

Storing lettuce at high temperatures may promote rapid deterioration. Rough handling may bruise leaves, which can also promote product deterioration. For best quality, maintain proper storage temperatures and handle lettuce with care.


#### Dried, translucent outer leaves:

This is an indication of freeze damage. To prevent freeze damage, do not store lettuce below 31 degrees F/ -0.5 degrees C.

# Lettuce, Leaf

### Availability

Some major production areas include:



### Variety/Type Descriptions

Loosely bunched curly leaves with crisp texture. Both green and red leaf lettuce are available. Red leaf lettuce is characterized by green leaves with redtinged edges.

### **Ordering Specifications**

#### **Common packaging:**

10- to 25-lb. baskets, cartons, or crates

### Grades:

U.S. Fancy U.S. No. 1 U.S. No. 2

Differences between grades are based primarily on external appearance.

### **Receiving and Inspecting**

Good quality leaf lettuce should be fresh, crisp, and well-colored. Avoid lettuce that appears wilted or show signs of spotting or decay. Avoid leaf lettuce with yellow leaves or with leaves showing cracked ribs.

### **Storing and Handling**

## Temperature/humidity recommendation for short-term storage of 7 days or less:

32-36 degrees F/0-2 degrees C 90-98% relative humidity

### **Retail display tips:**

Water sprinkle: Ok Top ice: No

#### **Ethylene production/sensitivities:**

Produces ethylene: No Sensitive to ethylene exposure: Yes

### Storing tips:

Keep leaf lettuce away from ethyleneproducing fruits and ripening rooms.

### Handling tips:

Follow good rotation practices; first shipments received should be used or displayed first.

### Nutrition\*

Serving Size 1 cup Lettuce, Leaf (57g)

Amount Per Serving	<u>% Daily Value</u>
Calories 10	
Calories from Fat 0	
Total Fat 0g	0%
Saturated Fat 0g	
Cholesterol Omg	
Sodium 20mg	
Total Carbohydrate 3g	
Dietary Fiber 1g	
Sugars 1g	
Protein 1g	
Vitamin A	
Vitamin C	
Calcium	
Iron	0%

\*Based on information published by FDA.





### Troubleshooting

#### **Russet spotting:**

Leaf lettuce may exhibit russet (brown) spotting if exposed to ethylene. To prevent russet spotting, keep lettuce away from ethylene-producing fruits and ripening rooms.

### **Deterioration:**

Storing leaf lettuce at high temperatures may promote rapid deterioration. Rough handling of the product may also promote deterioration of bruised leaves. To maintain quality, store lettuce at 32-36 degrees F/0-2 degrees C and always handle with care.

### Wilting:

Storing leaf lettuce in an area with low humidity may promote wilting. For best quality, maintain a humidity level of 90-98%.

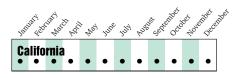
#### **Dried translucent leaves:**

This is an indication of freeze damage. To prevent freeze damage, do not store lettuce below 31 degrees F/ -0.5 degrees C.

# Lettuce, Romaine

## Availability

A major production area includes:



## Variety/Type Descriptions

Head-type lettuce consisting of long, loaf-shaped, narrow leaves. Leaf color ranges from dark green outer leaves to greenish-yellow inner leaves. Very crisp texture.

## **Ordering Specifications**

### **Common packaging:**

22- to 40-lb. crates, cartons, 2/3 cartons, and bushel cartons holding 24-count.

### **Grades:**

U.S. No. 1

NOTE: Not all romaine is graded. Ungraded romaine is called "unclassified."

## **Receiving and Inspecting**

Good quality romaine should be fresh, crisp, and well-colored. Avoid romaine that appears wilted or has damaged leaves.



## **Storing and Handling**

#### **Temperature/humidity recommendation for short-term storage of 7 days or less:** 32-36 degrees F/0-2 degrees C

90-98% relative humidity

## **Retail display tips:**

Water sprinkle: Ok Top ice: No

### **Ethylene production/sensitivities:**

Produces ethylene: No Sensitive to ethylene exposure: Yes

### **Storing tips:**

Keep romaine away from drafts to prevent dehydration. Store away from ethylene-producing fruits and ripening rooms.

### Handling tips:

Follow good rotation practices; first shipments received should be displayed or used first. Because of its shape, romaine can be easily damaged; always handle with care. To crisp romaine before using, plunge in ice water and drain thoroughly.

## Nutrition\*

Serving Size 1 cup Lettuce, Romaine (56g)

Amount Per Serving	<u>% Daily Value</u>
Calories 10	
Calories from Fat 0	
Total Fat Og	0%
Saturated Fat 0g	0%
Cholesterol Omg	0%
Sodium Omg	0%
Total Carbohydrate 1g	
Dietary Fiber less than	1 gram 4%
Sugars Og	
Protein 1g	
Vitamin A	30%
Vitamin C	20%
Calcium	
Iron	4%

\*These values have not been adopted or approved by FDA. They have been obtained from USDA's Handbook 8, or other databases developed by PMA and its members. While PMA believes use of non-FDA-approved data should not result in FDA regulatory action, such a result can never be assured. Consultation with company counsel is suggested before the data is used in conjunction with the marketing of specific products.





## Troubleshooting

### **Russet spotting:**

Russet (brown) spotting may occur if romaine is exposed to ethylene gas. To prevent russet spotting, keep romaine away from ethylene-producing fruits and ripening rooms.

### Wilting:

Exposure to strong drafts or low humidity may cause dehydration and wilting. Keep romaine away from drafts such as those caused by cooler fans. Maintain a humidity level of 90-98%.

### **Decay:**

Rough handling of romaine may promote bruising and decay. Handle romaine with care; do not drop shipping containers on the floor.

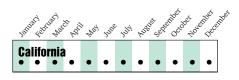
### **Dried translucent leaves:**

This is an indication of freeze damage. To prevent freeze damage, do not store romaine lettuce below 31 degrees F/ -0.5 degrees C.

# Lettuce and Greens, Baby/Specialty

## Availability

A major production area includes:



## Variety/Type Descriptions

### Lettuce:

**Bronze leaf** – Dark bronze ruffled leaves.

**Canasta** – Blistered pale green leaves with vibrant rose-colored mottling.

**Cocarde** – Arrowhead-shaped, lobed leaves; bronze color.

**Green Leaf** – Long, curly, dark green leaves.

**Green Oak** – Deeply lobed, lime green leaves.

**Green Romaine** – Crisp sweet leaves with crunchy midribs.

**Little Gem** – Green leaves; appearance similar to a cross between romaine and butter lettuce.

**Lolla Rossa** – Small round leaves with ruffled edges; leaf color is red with frosty green interior. Texture is soft.

**Manoa** – Ruffled, bright yellow-green leaves with crunchy, sweet flavor.

**Red Butter** – Boston-type lettuce with bright red color.

**Red Iceberg** – Round flat leaves with red to burgundy color and somewhat leathery texture.

**Red Leaf** – Long curly leaves with red or bronze tips.

**Red Oak Leaf** – Narrow lobed leaves resembling an oak leaf; dark red color.

**Red Perella** – Crisp leaves with delicate flavor.

**Red Romaine** – Oval-shaped leaves with crunchy midribs; color ranges from green to bronze to deep red.

**Ruby Red Leaf** – Puckered leaves; bright, cherry red color with some green at the base of the leaves.

**Sangria** – Boston-type lettuce leaves with red to pinkish blush.

**Tango** – Deeply cut leaves resemble a cross between endive and green leaf lettuce; leaves are dark green.

## **Greens:**

**Arugula** – Smooth, small notched leaves with dark green color. Arugula exhibits a delicate, peppery flavor.

**Frisee** – Feathery leaves that are pencilthin and somewhat scraggly. Frisee is ivory-yellow in color.

**Mache** – Small round leaves; deep shiny green color. Leaf size ranges from 2 to 4 inches long and ¾ inch wide. Mache flavor is mild and nutty; texture is delicate.

Mizuna – Notched, feathery leaves.

**Red Mustard** – Dark purple-red leaves with light green undersides. Red mustard flavor is spicy and somewhat hot.

**Tatsoi** – Thick, dark green, and spoonshaped leaves with white midribs. Tatsoi flavor is similar to spicy cabbage.

## **Ordering Specifications**

### **Common packaging:**

Cartons holding 24 to 30 heads/ bunches.

**Grades:** No U.S. grades given.

## **Receiving and Inspecting**

Baby lettuce and greens should be clean and fresh with well-colored leaves. Avoid product that appears wilted, discolored, or decayed.





## **Storing and Handling**

# Temperature/humidity recommendation for short-term storage of 7 days or less:

32-36 degrees F/0-2 degrees C 90-98% relative humidity

## **Retail display tips:**

Water sprinkle: Ok Top ice: No

## Ethylene production/sensitivities:

Produces ethylene: No Sensitive to ethylene exposure: Yes

### Storing tips:

Keep baby lettuce and greens away from ethylene-producing fruits and ripening rooms. Store away from strong drafts.

### Handling tips:

Baby lettuce and greens should only be lightly sprinkled to help maintain freshness. Excessive water sprinkling may promote breakdown of delicate leaves. Follow good rotation practices; first shipments in should be used or displayed first.

# Lettuce and Greens, Baby/Specialty

## Nutrition\*

### Arugula

Serving Size 1 cup Arugula (20g)

Amount Per Serving	<u>% Daily Value</u>
Calories 5	
Calories from Fat 0	
Total Fat Og	
Saturated Fat 0g	
Cholesterol Omg	
Sodium 5mg	
Total Carbohydrate 1g.	
Dietary Fiber 0g	
Sugars (Not Available	e)
Protein 1g	
Vitamin A	10%
Vitamin C	
Calcium	
Iron	

### Manoa

Serving Size 1 cup Manoa (56g)

Amount Per Serving	<u>% Daily Value</u>
Calories 10	
Calories from Fat 0	
Total Fat Og	
Saturated Fat Og	
Cholesterol Omg	
Sodium 0mg	
Total Carbohydrate 1g	
Dietary Fiber less than	1 gram 3%
Sugars (Not Available)	
Protein 1g	
Vitamin A	15%
Vitamin C	15%
Calcium	
Iron	

\*These values have not been adopted or approved by FDA. They have been obtained from USDA's Handbook 8, or other databases developed by PMA and its members. While PMA believes use of non-FDA-approved data should not result in FDA regulatory action, such a result can never be assured. Consultation with company counsel is suggested before the data is used in conjunction with the marketing of specific products.

NOTE: Nutrition information for other Specialty Lettuce/Greens is not available in the data bases used by PMA.

## **Troubleshooting**

#### **Russet/brown spotting:**

Baby lettuce and greens are sensitive to ethylene; exposure to the gas may cause russet or brown spotting. To prevent damage from ethylene, keep baby lettuce and greens away from ethyleneproducing fruits and ripening rooms.

### Wilting:


Baby lettuce and greens are susceptible to wilting if stored in an area with low humidity. Storing lettuce and greens in an area with high air circulation or strong drafts may also promote wilting. For best quality, keep lettuce and greens cold, maintain a humidity level of 90-98%, and keep away from drafts.

### Leaf breakdown; deterioration:

Storing baby lettuce and greens in a warm area may promote product deterioration. Rough handling and excessive water sprinkling may also contribute to leaf breakdown. For best quality, maintain storage temperature of 32-36 degrees F/0-2 degrees C. Handle lettuce and greens with care and water sprinkle lightly.

### Yellow or dried out, translucent leaves:

This is an indication of freeze damage. To prevent freeze damage, do not store baby lettuce and greens below 31 degrees F/-0.5 degree C.




Produce Marketing Association

# Lo Bok

## Availability

Some major production areas include:



## Variety/Type Descriptions

Lo Bok is also known as the Chinese radish. They are a carrot-shaped vegetable whose texture is similar to the Japanese daikon. Some varieties have a greenish tinge to the crown. Flavors vary: spring and summer radishes are hotter and have a less strong taste; fall and winter radishes are milder in heat but deeper flavor.

## **Ordering Specifications**

### **Common packaging:**

10- and 25-lb. bulk cartons or crates

### **Grades:**

No U.S. grades given.

# **Receiving and Inspecting**

Choose firm, smooth roots with a shiny exterior appearance. Avoid roots with a dull exterior appearance or those that appear flabby or limp.

## **Storing and Handling**

# Temperature/humidity recommendation for short-term storage of 7 days or less:

32-36 degrees F/0-2 degrees C 90-98% relative humidity

### **Retail display tips:**

Water sprinkle: No Top ice: No

## **Ethylene production/sensitivities:**

Produces ethylene: No Sensitive to ethylene exposure: No

## Nutrition

Nutrition information for Lo Bok is not available in the data bases used by PMA.



# Troubleshooting

## Flabby texture; flavor loss:

Lo bok is susceptible to losing moisture, which may cause a loss of firm texture and flavor. For best quality, keep lo bok cold and maintain a humidity level of 90-98% during storage. Do not store lo bok for extended periods of time; use or display soon after receiving.

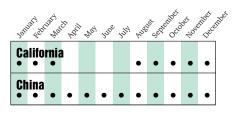
## Freeze injury:

Lo bok is susceptible to freeze injury if stored below 30 degrees F/-1 degree C. For best quality, maintain storage temperature of 32-36 degrees F/0-2 degrees C and a humidity level of 90-98%.

# **Lotus/Lily Root**

## Availability

Some major production areas include:



## Variety/Type Descriptions

The underwater root of the water lily or lotus plant, lotus root can be up to 4 feet long and looks like a solid-link chain in 8" lengths, each link about 3" wide. Also called ling gaw, lotus root has reddishbrown skin over white flesh. Flavor is like fresh coconut and jicima; texture is crisp. When cut crosswise, root shows a symmetrical pattern of holes. Also known as hasu no, leen ngua, and bhain.

## **Ordering Specifications**

### **Common packaging:**

Loose pack in 44-lb. boxes (from China), primarily, and 10-lb. boxes Loose pack in 55- to 62-lb. boxes (from California)

## **Receiving and Inspecting**

Look for firm roots with consistent color. Avoid rubbery roots or ones with soft spots.



## **Storing and Handling**

# Temperature/humidity recommendation for short-term storage of 7 days or less:

Keep refrigerated at 32-34 degrees F/ 0-1 degree C 90-98% relative humidity

### **Retail display tips:**

Water sprinkle: No Top ice: No

### **Ethylene production/sensitivities:**

Produces ethylene: No Sensitive to ethylene: No

## **Storing tips:**

Fresh lotus root will last in the refrigerator for several days. Towards the end of the fresh season (March from California) shelf-life shortens to only a few days. Keep refrigerated at 32-34 degrees F/ 0-1 degrees C.

## **Nutrition\***

Serving Size 1 cup Lotus/Lily Root (85g)

Amount Per Serving <u>% Daily Value</u>
Calories 50
Calories from Fat 0
Total Fat 0g 0%
Saturated Fat 0g 0%
Cholesterol Omg 0%
Sodium 35mg 1%
Total Carbohydrate 15g 5%
Dietary Fiber 4g16%
Sugars Og
Protein 2g
Vitamin A
Vitamin C 60%
Calcium 4%
Iron

\*These values have not been adopted or approved by FDA. They have been obtained from USDA's Handbook 8, or other databases developed by PMA and its members. While PMA believes use of non-FDA-approved data should not result in FDA regulatory action, such a result can never be assured. Consultation with company counsel is suggested before the data is used in conjunction with the marketing of specific products.





## Troubleshooting


## Darkening skin:

Dark spots on skin, darker overall color, and mold may indicate decay caused from age or from inconsistent temperature during storage.

# Malangas

## Availability

Some major production areas include:



## Variety/Type Descriptions

Curved or club-shaped tuber with thin, shaggy brown skin and creamy, yellow or pinkish-colored flesh. Malanga flavor is nutty and potato-like. Must be peeled and cooked; may be used as a potato substitute.

The most common variety is white or malanga blanca. A less common variety is pink (malanga lila) and yellow (malanga amarilla). All are based on flesh color.

# **Ordering Specifications**

## **Common packaging:**

Bulk cartons or crates Plastic woven or burlap sacks

## Grades:

No U.S. grades given.

# **Receiving and Inspecting**

Choose hard tubers with light-colored skins. Avoid moldy, soft, or shriveled product.

## **Storing and Handling**

# Temperature/humidity recommendation for short-term storage of 7 days or less:

45-50 degrees F/7-10 degrees C 85-95% relative humidity

## Retail display tips:

Water sprinkle: No Top ice: No

## **Ethylene production/sensitivities:**

Produces ethylene: No Sensitive to ethylene exposure: Yes

## Nutrition

Nutrition information for Malangas is not available in the data bases used by PMA.



## Troubleshooting

# Water soaked or soft spots; accelerated decay:

These are indications of chill injury. To prevent chill injury, do not store malanga below 45 degrees F/ 7 degrees C.


## Decay:

Malanga may show signs of decay if stored in a warm area with high humidity. For best quality, store malanga at 45-50 degrees F/7-10 degrees C with a humidity level of 85-95%.

# Mushrooms

## Availability

Some major production areas include:



## Variety/Type Descriptions

**Agaricus (White)** – The most widely available variety. Ranges in size from small to jumbo and in color from creamy white to light brown. Exhibits a mild, woodsy flavor when raw; flavor intensifies when cooked. Mature agaricus (open veils and darker caps) exhibit a richer flavor. May be used raw or cooked.

**Chanterelle** – Trumpet-like shape with golden to yellow-orange color and rich, meaty, and slightly almond-like flavor. Chanterelle mushrooms should be cooked.

**Crimini (Italian Brown)** – Similar in appearance to Agaricus. Naturally dark cap ranges in color from light tan to brown. Flavor is deeper, denser, and more earthy than Agaricus. May be used raw or cooked.

**Enoki** – Fragile, flower-like mushroom that grows in clusters. Characterized by long, slender stems and tiny creamy white caps. Enoki mushrooms exhibit a mild flavor and slightly crunchy texture. Enoki mushrooms are best when served raw.

**Morel** – Thick, short stem with spongelike cap. Morels exhibit a dark brown color and rich, meaty flavor. Morels should be cooked.

**Oyster** – Short-stemmed with large fluted cap that ranges in color from brown to gray. Oyster mushrooms exhibit a mild flavor when cooked. Texture is delicate and velvety. May be used raw or cooked. **Porcini** – Thick beige stem with large white to red-brown cap and nutty flavor. Porcini mushrooms should be cooked.

**Portabella** – Large, heartier version of the Agaricus and Crimini with meat-like flavor and substantial texture. Portabellas are generally cooked.

Shiitake (Oak, Chinese or Black

**Forest)** – Broad, umbrella-shaped caps with wide open veils and tan gills. Shiitakes exhibit a rich, woodsy flavor; texture becomes meaty when cooked. Shiitakes are best when cooked.

**Woodear** – Brown mushroom with floppy cap and short stem. Mild yet rich flavor. Woodears are best when cooked.

## **Ordering Specifications**

## **Common packaging:**

Agaricus/Crimini: 5- and 10-lb. containers Enoki: Cases holding 12 to 24 bags (3- to 5-oz. each) Shiitake: 3- and 5-lb. containers Portabella: 5-lb. containers Oyster: 3-, 4-, and 5-lb. containers

## **Grades:**

U.S. No. 1 U.S. No. 2

NOTE: Not all mushrooms are graded. Ungraded mushrooms are called "unclassified." Differences between grades are based primarily on external appearance.

## Sizes:

(Agaricus/White): Small – up to  $1\frac{1}{4}$ " Medium –  $1\frac{1}{4}$ " to  $1\frac{3}{4}$ " Large –  $1\frac{3}{4}$ " and over

Counts per pound: (Agaricus/White): Small – approximately 89 Medium – approximately 43 Large – approximately 23





## Equivalents

- 1 pound white mushrooms = 6 cups raw sliced
- 1 pound white mushrooms = 3<sup>3</sup>/<sub>4</sub> cups raw chopped
- 1 pound white mushrooms = 2½ cups cooked sliced
- 1 pound white mushrooms = 2 cups cooked diced

## **Receiving and Inspecting**

Mushrooms should have a fresh, wellshaped appearance, firm texture, and be free of spots. Size and color do not affect quality. Open veils are not a sign of poor quality. Open veils on certain varieties such as Agaricus simply indicate a more mature mushroom with a richer and deeper taste. Avoid mushrooms that show signs of deterioration, mold, or that appear slimy.

# Mushrooms

## **Storing and Handling**

## Temperature/humidity recommendation

**for short-term storage of 7 days or less:** 32-36 degrees F/0-2 degrees C 90-98% relative humidity

### **Retail display tips:**

Water sprinkle: No Top ice: No

## **Ethylene production/sensitivities:**

Produces ethylene: No Sensitive to ethylene exposure: No

### Storing tips:

Store mushrooms in original containers; do not store in plastic bags. Keep fresh mushrooms away from foods with strong odors.

### Handling tips:

Handle fresh mushrooms with care to avoid bruising.

## Nutrition

### Agaricus\*

Serving Size 5 medium Mushroom, Agaricus (84g)

<u>Amount Per Serving</u> Calories 20	<u>% Daily Value</u>
Calories from Fat 0	
Total Fat Og	0%
Saturated Fat Og	0%
Cholesterol Omg	0%
Sodium 0mg	0%
Total Carbohydrate 3g	
Dietary Fiber 1g	
Sugars Og	
Protein 3g	
Vitamin A	0%
Vitamin C	
Calcium	0%
Iron	

\*Based on information published by FDA.

#### Crimini\*\*

Serving Size 1 each Mushroom, Crimini (14g)

Amount Per Serving	<u>% Daily Value</u>
Calories 5	
Calories from Fat 0	
Total Fat Og	0%
Saturated Fat Og	0%
Cholesterol Omg	
Sodium Omg	0%
Total Carbohydrate 1g	0%
Dietary Fiber 0g	
Sugars Og	
Protein Og	
Vitamin A	
Vitamin C	
Calcium	0%
Iron	0%

### Enoki\*\*

Serving Size 1 each Mushroom, Enoki (3g)

Amount Per Serving	<u>% Daily Value</u>
Calories 0	
Calories from Fat 0	
Total Fat Og	0%
Saturated Fat Og	0%
Cholesterol Omg	0%
Sodium Omg	0%
Total Carbohydrate 0g	0%
Dietary Fiber 0g	0%
Sugars (Not Available)	
Protein Og	
Vitamin A	
Vitamin C	0%
Calcium	0%
Iron	0%

**Ovster\*\*** Serving Size 1 each Mushroom, Oyster (15g) Amount Per Serving % Daily Value Calories 5 Calories from Fat 0 Total Fat 0g ..... 0% Saturated Fat ..... (Not Available) Cholesterol Omg ..... 0% Sodium Omg ..... 0% Total Carbohydrate 1g......0% Dietary Fiber 0g ..... 0% Sugars (Not Available) Protein 1g Vitamin A ...... 0% Vitamin C ..... 0% Calcium ..... 0% 

**Portabella**\*\* Serving Size (cups unknown) Mushroom, Portabella (84g)

Amount Per Serving % Daily Value
Calories 20
Calories from Fat 0
Total Fat 0g 0%
Saturated Fat 0g 0%
Cholesterol Omg 0%
Sodium 5mg 0%
Total Carbohydrate 4g 1%
Dietary Fiber 1g 5%
Sugars 2g
Protein 2g
Vitamin A 0%
Vitamin C 0%
Calcium 0%
Iron

### Shiitake\*\*

Serving Size (cups unknown) Mushroom, Shiitake (84g)

Amount Per Serving 9	<u>% Daily Value</u>
Calories 30	
Calories from Fat 0	
Total Fat Og	0%
Saturated Fat Og	0%
Cholesterol Omg	0%
Sodium 20mg	
Total Carbohydrate 5g	
Dietary Fiber less than 1	gram 4%
Sugars 1g	
Protein 2g	
Vitamin A	0%
Vitamin C	
Calcium	0%
Iron	

# Mushrooms

#### Woodear\*\*

Serving Size (cups unknown) Mushroom, Woodear (84g)

Amount Per Serving <u>% Daily Value</u>
Calories 20
Calories from Fat 0
Total Fat 0g 0%
Saturated Fat 0g 0%
Cholesterol Omg 0%
Sodium 0mg 0%
Total Carbohydrate 4g 1%
Dietary Fiber less than 1 gram 4%
Sugars 1g
Protein 2g
Vitamin A 0%
Vitamin C 4%
Calcium 0%
Iron 6%

\*\*These values have not been adopted or approved by FDA. They have been obtained from USDA's Handbook 8, or other databases developed by PMA and its members. While PMA believes use of non-FDA-approved data should not result in FDA regulatory action, such a result can never be assured. Consultation with company counsel is suggested before the data is used in conjunction with the marketing of specific products.

## Troubleshooting

### Dark spotting; slimy texture:


These are all indications of improper storage conditions. For best quality, maintain storage temperature of 32-36 degrees F/0-2 degrees C. Do not sprinkle mushrooms with water or place in plastic bags.

### **Dehydration; general deterioration:**

Fresh mushrooms may exhibit dehydration or general deterioration if they are stored in an area with low humidity. For best quality, maintain humidity level of 90-98%.

## **Bruising:**


Rough handling may cause bruising of mushrooms. Keep handling to a minimum. Do not stack heavy produce on top of fresh mushrooms.



# Napa/Pe-Tsai

# Availability

Some major production areas include:



## Variety/Type Descriptions

Also called Chinese cabbage. Oblong head with tightly packed, pale green to white crinkled leaves. Napa's mild flavor is similar to a cross between cabbage, iceberg lettuce, and celery. Texture is tender-crisp. Napa may be used cooked or uncooked.

## **Ordering Specifications**

## **Common packaging:**

Bulk cartons and crates of various weights.

### **Grades:**

No U.S. grades given.



# **Receiving and Inspecting**

Good quality napa should exhibit wellshaped heads with fresh-looking leaves, be fairly even-colored, and heavy for its size. Avoid wilted or discolored product.

## **Storing and Handling**

# Temperature/humidity recommendation for short-term storage of 7 days or less:

32-36 degrees F/0-2 degrees C 90-98% relative humidity

## **Retail display tips:**

Water sprinkle: Ok Top ice: No

## Ethylene production/sensitivities:

Produces ethylene: No Sensitive to ethylene exposure: Yes

## Storing tips:

Keep napa away from ethyleneproducing fruits and ripening rooms.

## Nutrition\*

Serving Size 1 cup chopped Napa/Pe-Tsai (76g)

Amount Per Serving	<u>% Daily Value</u>
Calories 10	
Calories from Fat 0	
Total Fat Og	0%
Saturated Fat Og	0%
Cholesterol Omg	0%
Sodium 5mg	0%
Total Carbohydrate 2g	
Dietary Fiber 2g	
Sugars (Not Available)	
Protein 1g	
Vitamin A	20%
Vitamin C	35%
Calcium	
Iron	

\*These values have not been adopted or approved by FDA. They have been obtained from USDA's Handbook 8, or other databases developed by PMA and its members. While PMA believes use of non-FDA-approved data should not result in FDA regulatory action, such a result can never be assured. Consultation with company counsel is suggested before the data is used in conjunction with the marketing of specific products.





# Troubleshooting

## Water-soaked or soft spots:

These are indications of freeze damage. To prevent freeze damage, do not store napa below 31 degrees F/-0.5 degrees C.

## Wilting:

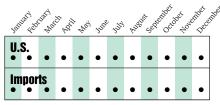
Napa is susceptible to moisture loss if stored in an area with low humidity. For best quality, keep napa cold and maintain a humidity level of 90-98%. Keep napa away from strong drafts.

### Yellowing; separation of leaves:

Napa is sensitive to ethylene and may be damaged by the gas. To maintain good quality, keep napa away from ethyleneproducing fruits and ripening rooms.

# Okra

## Availability



NOTE: Some major production areas include California, Florida, and Mexico.

## Variety/Type Descriptions

Slightly curved, carrot-shaped pod with shallow ridges and fuzzy, green exterior. Pods range in size from 2-7 inches.

## **Ordering Specifications**

## **Common packaging:**

Bushel baskets, crates, cartons, and hampers of various weights

## **Grades:**

U.S. No. 1

NOTE: Not all okra is graded. Ungraded okra is called "unclassified."

## **Receiving and Inspecting**

Good quality okra pods should be clean, fresh-looking, tender, and well-shaped. Avoid misshapen or decayed pods.



## **Storing and Handling**

**Temperature/humidity recommendation for short-term storage of 7 days or less:** 45-50 degrees F/7-10 degrees C 85-95% relative humidity

## **Retail display tips:**

Water sprinkle: No Top ice: No

## Ethylene production/sensitivities:

Produces ethylene: Yes–very low Sensitive to ethylene exposure: Yes

### Storing tips:

Okra is very perishable; use or display soon after receiving. Keep okra away from ethylene-producing fruits and ripening rooms.

## Handling tips:

Handle okra with care to avoid bruising.


## Nutrition\*

Serving Size 1 cup Okra (100g)

Amount Per Serving	<u>% Daily Value</u>
Calories 35	
Calories from Fat 0	
Total Fat Og	0%
Saturated Fat 0g	0%
Cholesterol Omg	0%
Sodium 10mg	
Total Carbohydrate 8g	
Dietary Fiber 3g	13%
Sugars 2g	
Protein 2g	
Vitamin A	15%
Vitamin C	35%
Calcium	
Iron	

\*These values have not been adopted or approved by FDA. They have been obtained from USDA's Handbook 8, or other databases developed by PMA and its members. While PMA believes use of non-FDA-approved data should not result in FDA regulatory action, such a result can never be assured. Consultation with company counsel is suggested before the data is used in conjunction with the marketing of specific products.





## Troubleshooting

# Pitting; discoloration; water-soaked spots; decay:

These are indications of chill injury. To prevent chill injury, do not store okra below 45 degrees F/7 degrees C.

# Yellow discoloration; tough texture; rapid decay:

Storing okra at high temperatures may cause rapid deterioration and discoloration. For best quality, maintain short-term storage temperature of 45-50 degrees F/7-10 degrees C. Use or display okra soon after receiving.

## Shriveling:

Exposing okra to low humidity will cause product shriveling. For best quality, maintain humidity level of 85-95%.

### Black discoloration:

Okra is very susceptible to bruising and will turn black. For best quality, keep handling to a minimum; do not drop shipping containers on the floor.


### Yellowing; loss of green color:

Okra is sensitive to ethylene; exposure to the gas may cause yellowing and loss of green color. Keep okra away from ethylene-producing fruits and ripening rooms.

# Onions, Dry

# Availability

Some major production areas include:





# Variety/Type Description

Dry onions are typically divided into two categories:

**Storage** – Generally available August – March. Characterized by multiple layers of thick, dark skin, intense flavor, and higher percentage of solids. Storage onions may be red, white, or yellow in color.

**Spring/Summer** – Generally available April – August. Characterized by thin, light-colored skin and a sweet, mild flavor due to a higher water and sugar content. Because of their thin skins, spring/ summer onions are more susceptible to bruising. Spring/summer onions may be red, white, or yellow in color.

## **Ordering Specifications**

## Common packaging:

40- and 50-lb. cartons 5-, 10-, 25-, and 50-lb. bags

## **Grades:**

U.S. No. 1 U.S. Combination U.S. No. 2

NOTE: Not all onions are graded. Ungraded onions are called "unclassified." Differences between grades are based primarily on external appearance.

## Sizes:

Colossal Jumbo Large Medium Pre-pack Small Creamer/boiler

## **Receiving and Inspecting**

Good quality dry onions should be firm and hard with short, tight necks and dry papery skins. Slightly loose outer skin is common and should not affect quality. Avoid onions that show mold, decay, or blemishes.





# **Storing and Handling**

# Temperature/humidity recommendation for short-term storage of 7 days or less:

60-65 degrees F/16-18 degrees C 85-95% relative humidity

## **Retail display tips:**

Water sprinkle: No Top ice: No

## Ethylene production/sensitivities:

Produces ethylene: No Sensitive to ethylene exposure: No

## **Storing tips:**

For extended storage, hold dry onions at 32-36 degrees F/0-2 degrees C. Maintain good air ventilation during storage; keep onions out of direct sunlight. Store dry onions away from foods that absorb odors.

## Handling tips:

Handle onions with care to prevent bruising or decay. Spring/summer onions are especially susceptible to bruising due to high water and sugar content.

# **Onions, Dry**

## **Nutrition**

### **Onion**\*

Serving Size 1 medium whole Onion (148g)

Amount Per Serving	<u>% Daily Value</u>
Calories 60	
Calories from Fat 0	
Total Fat Og	
Saturated Fat Og	
Cholesterol Omg	0%
Sodium 5mg	
Total Carbohydrate 14g	
Dietary Fiber 3g	12%
Sugars 9g	
Protein 2g	
Vitamin A	0%
Vitamin C	20%
Calcium	
Iron	

\*Based on information published by FDA.

#### **Red Onion\*\***

Serving Size 1 medium whole Onion, Red (110g)

Amount Per Serving	<u>% Daily Value</u>
Calories 40	
Calories from Fat 0	
Total Fat Og	0%
Saturated Fat Og	0%
Cholesterol Omg	0%
Sodium 0mg	0%
Total Carbohydrate 9g	
Dietary Fiber 2g	
Sugars 7g	
Protein 1g	
Vitamin A	0%
Vitamin C	10%
Calcium	
Iron	

#### White Onion\*\*

Serving Size 1 medium whole Onion, White (110g)

Amount Per Serving	<u>% Daily Value</u>
Calories 40	
Calories from Fat 0	
Total Fat Og	0%
Saturated Fat Og	
Cholesterol Omg	0%
Sodium Omg	
Total Carbohydrate 9g	
Dietary Fiber 2g	
Sugars 7g	
Protein 1g	
Vitamin A	
Vitamin C	10%
Calcium	
Iron	

#### **Yellow Onion\*\***

Serving Size 1 medium whole Onion, Yellow (110g)

Amount Per Serving	<u>% Daily Value</u>
Calories 40	
Calories from Fat 0	
Total Fat Og	0%
Saturated Fat 0g	0%
Cholesterol Omg	0%
Sodium Omg	0%
Total Carbohydrate 9g	
Dietary Fiber 2g	8%
Sugars 7g	
Protein 1g	
Vitamin A	0%
Vitamin C	10%
Calcium	
Iron	

\*\*These values have not been adopted or approved by FDA. They have been obtained from USDA's Handbook 8, or other databases developed by PMA and its members. While PMA believes use of non-FDA-approved data should not result in FDA regulatory action, such a result can never be assured. Consultation with company counsel is suggested before the data is used in conjunction with the marketing of specific products.

## Troubleshooting

#### Sprouting; decay; mold:

Dry onions may show signs of sprouting, decay, or mold if they are stored at high temperatures or high humidity. To maintain quality, keep short-term storage temperature of 60-65 degrees F/ 16-18 degrees C and a humidity level of 85-95%. Be sure onions are stored in a well-ventilated area. For extended storage (longer than 7 days), hold onions at 32-36 degrees F/0-2 degrees C and 60-65% relative humidity.

#### Water-soaked spots:

This is an indication of freeze damage. To prevent freezing injury, do not store dry onions below 30 degrees F/-1 degree C.

#### **Green spots:**

Dry onions may develop green spots if they are exposed to sunlight. For best quality, keep onions in a dark area out of sunlight.

#### **Bruising:**

Rough handling may cause bruising, especially with spring/summer onions. To prevent bruising, keep handling to a minimum; do not drop shipping containers on the floor.






# Onions, Green

## Availability

Some major production areas include:



## Variety/Type Descriptions

Green onions are harvested while bulbs are small and white and tops are green. They are generally not sold by variety.

## **Ordering Specifications**

## **Common packaging:**

10- to 30-lb. cartons holding 12, 24, 35, or 48 bunches

Iceless green onions: 2 x 24 bunches, 4 x 12 bunches, 4 x 2 lb. loose, 48-count bunch liner

## **Grades:**

U.S. No. 1 U.S. No. 2

NOTE: Not all green onions are graded. Ungraded green onions are called "unclassified." Differences between grades are based primarily on external appearance.



# **Receiving and Inspecting**

Look for green onions that are crisp with fresh, tender green tops and slightly bulbed white ends. Avoid onions with discolored, decaying, or wilted tops.

## **Storing and Handling**

# Temperature/humidity recommendation for short-term storage of 7 days or less:

32-36 degrees F/0-2 degrees C 90-98% relative humidity

## **Retail display tips:**

Water sprinkle: Ok Top ice: No

## **Ethylene production/sensitivities:**

Produces ethylene: No Sensitive to ethylene exposure: Yes

## Storing tips:

Keep green onions separated from foods that absorb odors. Green onions are very perishable; do not store for long periods of time. Keep green onions separated from ethylene-producing fruits and ripening rooms.

## Nutrition\*

Serving Size ¼ cup chopped Onion, Green (25g)

Amount Per Serving	<u>% Daily Value</u>
Calories 10	
Calories from Fat 0	
Total Fat Og	0%
Saturated Fat Og	0%
Cholesterol Omg	0%
Sodium 10mg	0%
Total Carbohydrate 2g	
Dietary Fiber 1g	4%
Sugars 1g	
Protein Og	
Vitamin A	
Vitamin C	
Calcium	
Iron	0%

\*These values are based on the proposal published by FDA in the Federal Register of March 20, 2002. While PMA believes that use of these data should not result in FDA regulatory action, such a result can never be assured. Consultation with Company counsel is suggested before the data is used in conjunction with the marketing of specific products.





## Troubleshooting

## Yellow or decayed tops:

Storing green onions at high temperatures may cause tops to decay or turn yellow. Exposure to ethylene gas may also cause yellowing and decay. For best quality, maintain storage temperature of 32-36 degrees F/0-2 degrees C; do not store green onions near ethyleneproducing fruits or ripening rooms.

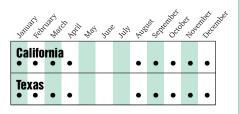
### **General deterioration:**

Green onions are very perishable; do not store for long periods of time.

# **Parsley Root**

## Availability

Some major production areas include:



## Variety/Type Descriptions

Resembles a small parsnip with feathery, green leaves.

## **Ordering Specifications**

**Common packaging:** Bulk 12-count

# **Receiving and Inspecting**

Look for firm, creamy-beige roots topped with leaves of fresh, green appearance. Avoid product that is yellowing or wilting.

## **Storing and Handling**

# Temperature/humidity recommendation for short-term storage of 7 days or less:

32-36 degrees F/0-2 degrees C 90-98% relative humidity

### **Retail display tips:**

Water sprinkle: No Top ice: No

## Ethylene production/sensitivities:

Produces ethylene: Yes–very low Sensitive to ethylene exposure: Yes–low

**Storing tips:** Keep refrigerated.



## Nutrition\*

Serving Size 1 cup Parsley Root (129g)

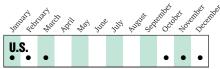
Amount Per Serving	<u>% Daily Value</u>
Calories 15	
Calories from Fat 5	
Total Fat 1g	
Saturated Fat Og	0%
Cholesterol Omg	0%
Sodium 105mg	4%
Total Carbohydrate 3g	
Dietary Fiber 2g	6%
Sugars Og	
Protein 3g	
Vitamin A	0%
Vitamin C	0%
Calcium	0%
Iron	0%

\*These values have not been adopted or approved by FDA. They have been obtained from USDA's Handbook 8, or other databases developed by PMA and its members. While PMA believes use of non-FDA-approved data should not result in FDA regulatory action, such a result can never be assured. Consultation with company counsel is suggested before the data is used in conjunction with the marketing of specific products.



# Parsnips

## **Availability**



## Variety/Type Descriptions

White, smooth-skinned root with carrotlike shape; ranges in length from 5-10 inches. Parsnips are generally available trimmed.

## **Ordering Specifications**

## **Common packaging:**

25-lb. <sup>1</sup>/<sub>2</sub>-bushel cartons or crates 12-lb. cartons holding 12 1-lb. bags 20-lb. sacks

### **Grades:**

U.S. No. 1 U.S. No. 2

Differences between grades are based primarily on external appearance.

NOTE: Not all parsnips are graded. Ungraded parsnips are called "unclassified."

## **Receiving and Inspecting**

Choose parsnips that are clean, firm, and have smooth white skins. Parsnip tops should be well trimmed. Avoid misshapen parsnips or those that exhibit growth cracks, bruises, cuts, or discoloration.

## Storing and Handling

# Temperature/humidity recommendation for short-term storage of 7 days or less:

32-36 degrees F/0-2 degrees C 90-98% relative humidity

### **Retail display tips:**

Water sprinkle: No Top ice: No

## Ethylene production/sensitivities:

Produces ethylene: No Sensitive to ethylene exposure: Yes

## Storing tips:

Keep parsnips away from ethyleneproducing fruits and ripening rooms.

## Nutrition\*

Serving Size 1 cup Parsnips (133g)

Amount Per Serving	<u>% Daily Value</u>
Calories 100	
Calories from Fat 0	
Total Fat Og	
Saturated Fat 0g	
Cholesterol Omg	
Sodium 15mg	
Total Carbohydrate 24g	
Dietary Fiber 7g	
Sugars 6g	
Protein 2g	
Vitamin A	
Vitamin C	40%
Calcium	
Iron	4%

\*These values have not been adopted or approved by FDA. They have been obtained from USDA's Handbook 8, or other databases developed by PMA and its members. While PMA believes use of non-FDA-approved data should not result in FDA regulatory action, such a result can never be assured. Consultation with company counsel is suggested before the data is used in conjunction with the marketing of specific products.



## Troubleshooting

## **Decay; brown discoloration:**

Parsnips may discolor and begin to decay if they are stored in warm areas. For best quality, store parsnips at 32-36 degrees F/0-2 degrees C.

## Loss of weight or crisp texture; color loss:

Parsnips may become limp, lose weight, or lose color if they are stored in an area with low humidity. For best quality, maintain humidity level of 90-98% during storage.


### **Bitter flavor:**

Parsnips may develop a bitter flavor if exposed to ethylene gas. For best quality, keep parsnips away from ethyleneproducing fruits and ripening rooms.

# Peas, Snap/Snow

## **Availability**

Some major production areas include:



NOTE: Other major production areas include New York, Oregon, and Wisconsin.

## Variety/Type Descriptions

**Snow** – Most commonly available fresh pea. Flat green pods with small, immature peas inside. Pods are edible and may be eaten fresh or cooked. Destringing pods is not necessary.

**Green** – Large, bright green pods that bulge away from round, mature peas inside. Only peas are edible. Fresh green peas must be cooked.

**Snap** – Similar in appearance to green peas, but slightly smaller in size. Pods are edible but should be destringed. Snap peas may be eaten fresh or cooked.

## **Ordering Specifications**

### **Common packaging:**

30-lb. crates, bushel crates, and 1-1/9bushel crates 10-lb. cartons

### **Grades:**

U.S. No. 1 U.S. Fancy

Differences between grades are based primarily on external appearance.

NOTE: Not all peas are graded. Ungraded peas are called "unclassified."



## **Receiving and Inspecting**

Pods of all types should exhibit good green coloring with a soft, velvety touch. Green peas should have well-filled pods with large, round peas inside. Snap and snow peas should exhibit firm pods. Snap peas may be slightly darker and smaller than snow peas.

## **Storing and Handling**

# Temperature/humidity recommendation for short-term storage of 7 days or less:

32-36 degrees F/0-2 degrees C 90-98% relative humidity

### **Retail display tips:**

Water sprinkle: No Top ice: No

### **Ethylene production/sensitivities:**

Produces ethylene: No Sensitive to ethylene exposure: Yes

### Storing tips:

Keep peas away from ethyleneproducing fruits and ripening rooms.

## Nutrition\*

**Green Peas** Serving Size 1 cup Peas, Green (145g)

<u>Amount Per Serving</u> <u>9</u> Calories 120	<u>% Daily Value</u>
Calories from Fat 5	
Total Fat 0.5g	
Saturated Fat 0g	0%
Cholesterol Omg	
Sodium 5mg	0%
Total Carbohydrate 21g	
Dietary Fiber 7g	30%
Sugars 8g	
Protein 8g	
Vitamin A	20%
Vitamin C	100%
Calcium	
Iron	10%







## **Snow Peas**

Serving Size 1 cup Peas, Snow (63g)

Amount Per Serving	<u>% Daily Value</u>
Calories 25	
Calories from Fat 0	
Total Fat Og	0%
Saturated Fat Og	0%
Cholesterol Omg	
Sodium Omg	0%
Total Carbohydrate 5g	
Dietary Fiber 2g	
Sugars 3g	
Protein 2g	
Vitamin A	
Vitamin C	
Calcium	
Iron	

\*These values have not been adopted or approved by FDA. They have been obtained from USDA's Handbook 8, or other databases developed by PMA and its members. While PMA believes use of non–FDA-approved data should not result in FDA regulatory action, such a result can never be assured. Consultation with company counsel is suggested before the data is used in conjunction with the marketing of specific products.

## Troubleshooting

### Shriveling; wilting:

Peas may shrivel or wilt if stored in an area with low humidity. For best quality, maintain a humidity level of 90-98%.

### Loss of flavor:

Storing peas at high temperatures may cause a decrease in sugar content and loss of flavor. To prevent loss of flavor, store peas at 32-36 degrees F/0-2 degrees C.

NOTE: Shelled peas are more perishable than peas in pods.


### Yellowing:

Exposure to ethylene gas may cause peas to lose their green color. To prevent yellowing, keep peas away from ethyleneproducing fruits and ripening rooms.

# Peppers, Chili

## Availability

Some major production areas include:



## Variety/Type Descriptions

Many varieties of chili peppers are available for commercial use. These include:

**Anaheim** – Long, green tapered pods. Flavor ranges from mildly pungent to hot, depending on the growing region. May be used whole, stuffed with cheese or meat, or chopped up and used in salsas, salad dressings, and tomatobased dishes.

**Banana** – Sweet and mild, these peppers are long, yellow, and juicy. Sometimes called yellow wax peppers, banana peppers should not be confused with Hungarian wax peppers, a hotter chili.

**Cherry Hot Pepper** – Round pepper with scarlet to deep red color. Mediumsweet flavor with heat level ranging from mild to medium. These peppers are often pickled. May also be used fresh in salads, salsas, and cooked dishes.

**Cubanelle** – Sweet and mild, these peppers look like elongated bell peppers. Usually pale to medium yellow, Cubanelles are harvested before they are fully ripe and red.

**Fresno (red and green)** – Small, gradually tapering pod with mediumthick flesh. These peppers are very hot. Red peppers may be sweeter in flavor than green. Fresh Fresno chilies may be chopped and used in cooked and uncooked dishes.

Habanero (red, green, and orange) – Small pepper that ranges in shape from that of a bell pepper to teardrop-shaped. These peppers are extremely hot and should be used sparingly. May be used in hot Mexican and Sichuan Chinese dishes. **Hungarian Wax** – A large yellow chili, 3-5" long and up to  $1\frac{1}{2}$ " wide, these peppers are mild to medium-hot. Similar in appearance to, but hotter than banana chilies.

Jalapeno – Small, pointed pepper that ranges in color from bright green to greenish-black. These peppers are extremely hot and should be used sparingly. May be chopped and used in cooked or uncooked dishes.

**Pasilla** – These peppers are the dried form of chilaca chilies; although fresh chilacas are also sometimes called pasillas. They are 5-6" long and 1-1½" wide. Rich flavored and medium hot, it is traditional in mole sauce. Pasillas (dried) are dark raisin brown. Fresh, ripe pasillas are dark brown.

**Poblano** – May also be mistakenly called Pasilla in some markets. Elongated bell pepper shape with pointed end; dark green, shiny color. These peppers exhibit a mild to mediumhot flavor and may be used whole for stuffing.

**Serrano (green and red)** – Small, tapering pepper; very hot; may be used in sauces, relishes, and Mexican-style dishes.

**Yellow** – There are many varieties of yellow chili peppers. These peppers vary in degree of hotness, depending on specific variety. May be chopped and used fresh in cooked and uncooked dishes.

Other varieties include Jalapeno Staffin, Red Cayenne, Red Hot, and Thai.

## **Ordering Specifications**

**Common packaging:** 8- to 10-lb. bulk cartons Prepackaged containers

**Grades:** No U.S. grades given.



## **Receiving and Inspecting**

Generally speaking, chili peppers should be smooth, shiny, well colored, and firm. Avoid peppers that appear shriveled or decayed. Dry lines or striations across the skin indicate a hotter pepper. These lines are not an indication of poor quality.

## **Storing and Handling**

# Temperature/humidity recommendation for short-term storage of 7 days or less:

45-50 degrees F/7-10 degrees C 85-95% relative humidity Pasilla: 55-60 degrees F/ 13-16 degrees C

## **Retail display tips:**

Water sprinkle: No Top ice: No

## Ethylene production/sensitivities:

Produces ethylene: No Sensitive to ethylene exposure: Yes

## **Storing tips:**

Keep chili peppers away from ethyleneproducing fruits, ripening rooms, and strong drafts.

# Peppers, Chili

## Nutrition\*

### Banana

Serving Size 1 each Pepper, Banana (46g)

Amount Per Serving Calories 10	<u>% Daily Value</u>
Calories from Fat 0	
Total Fat Og	0%
Saturated Fat Og	
Cholesterol Omg	0%
Sodium 5mg	0%
Total Carbohydrate 2g	
Dietary Fiber 2g	6%
Sugars (Not Available)	
Protein 1g	
Vitamin A	4%
Vitamin C	60%
Calcium	0%
Iron	

#### Hungarian

Serving Size 1 each Pepper, Hungarian (27g)

Amount Per Serving	<u>% Daily Value</u>
Calories 10	
Calories from Fat 0	
Total Fat Og	
Saturated Fat Og	0%
Cholesterol Omg	0%
Sodium Omg	0%
Total Carbohydrate 2g	
Dietary Fiber (Not Avai	lable)
Sugars (Not Available)	
Protein Og	
Vitamin A	
Vitamin C	40%
Calcium	0%
Iron	0%

#### Jalapeno

Serving Size 1 each Pepper, Jalapeno (14g)

Amount Per Serving	<u>% Daily Value</u>
Calories 5	
Calories from Fat 0	
Total Fat Og	0%
Saturated Fat Og	0%
Cholesterol Omg	0%
Sodium Omg	0%
Total Carbohydrate 1g	0%
Dietary Fiber 0g	0%
Sugars (Not Available)	
Protein Og	
Vitamin A	0%
Vitamin C	10%
Calcium	0%
Iron	0%

#### Serrano

Serving Size 1 each Pepper, Serrano (6g)

Amount Per Serving Calories 0	<u>% Daily Value</u>
Calories from Fat 0	
Guiorreo rronn r ur o	
Total Fat Og	
Saturated Fat 0g	
Cholesterol Omg	
Sodium Omg	
Total Carbohydrate 0g	
Dietary Fiber 0g	
Sugars (Not Available)	
Protein Og	
Vitamin A	
Vitamin C	
Calcium	
Iron	0%

\*These values have not been adopted or approved by FDA. They have been obtained from USDA's Handbook 8, or other databases developed by PMA and its members. While PMA believes use of non-FDA-approved data should not result in FDA regulatory action, such a result can never be assured. Consultation with company counsel is suggested before the data is used in conjunction with the marketing of specific products.

## **Troubleshooting**

#### **Discoloration:**


Chili peppers are sensitive to ethylene; exposure to the gas will cause a color change in the peppers. For best quality, store chili peppers away from ethyleneproducing fruits and ripening rooms.

#### Pitting; accelerated decay:

These are indications of chill injury. To prevent chill injury, most chilies should not be stored below 45 degrees F/ 7 degrees C.

#### **Shriveling:**

Chili peppers may shrivel if exposed to strong drafts. For best quality, store peppers away from areas with drafts or high air circulation.

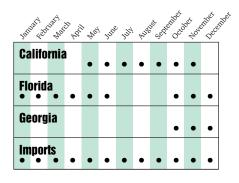


**Produce** Marketing Association

# Peppers, Sweet

## **Availability**

Some major production areas include:



## Variety/Type Descriptions

Sweet peppers, also called bell peppers, are generally sold by color. All sweet peppers are green at the immature state. As the peppers mature, they turn color. The most predominant color for a mature sweet pepper is red, although other colors available include gold, purple, orange, and brown. All sweet peppers are characterized by their bright skin color and fairly sweet flavor. Because the sugar content increases as a sweet pepper matures, colored peppers tend to be sweeter than green peppers.

## **Ordering Specifications**

## **Common packaging:**

15- to 35-lb. bushel cartons or crates

### Grades:

U.S. Fancy U.S. No. 1 U.S. No. 2

NOTE: Not all sweet peppers are graded. Ungraded peppers are called "unclassified." Differences between grades are based primarily on external appearance.



### Sizes:

Small Medium Large Extra Large/Jumbo

## **Receiving and Inspecting**

Good quality sweet peppers should be firm, fresh-looking, and brightly colored. Avoid peppers that appear shriveled, dull-looking, or pitted.

## **Storing and Handling**

## Temperature/humidity recommendation

for short-term storage of 7 days or less: 45-50 degrees F/7-10 degrees C 85-95% relative humidity

## **Retail display tips:**

Water sprinkle: No Top ice: No

## Ethylene production/sensitivities:

Produces ethylene: No Sensitive to ethylene exposure: No

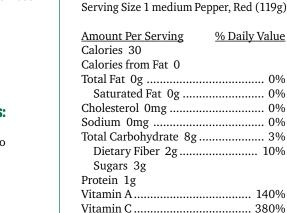
## Nutrition

### **Bell Pepper\***

Serving Size 1 medium Pepper, Bell (148g)

Amount Per Serving	<u>% Daily Value</u>
Calories 30	
Calories from Fat 0	
Total Fat Og	0%
Saturated Fat Og	0%
Cholesterol Omg	0%
Sodium Omg	0%
Total Carbohydrate 7g	
Dietary Fiber 2g	
Sugars 4g	
Protein 1g	
Vitamin A	
Vitamin C	190%
Calcium	
Iron	

\*Based on information published by FDA.



**Red Pepper\*\*** 

\*\*These values have not been adopted or approved by FDA. They have been obtained from USDA's Handbook 8, or other databases developed by PMA and its members. While PMA believes use of non-FDA-approved data should not result in FDA regulatory action,

% Daily Value

# such a result can never be assured. Consultation with company counsel is suggested before the data is used in conjunction with the marketing of specific products.

# Troubleshooting

## Pitting; decay; darkening of seeds:

These are indications of chill injury. To prevent chill injury, do not store sweet peppers below 42 degrees F/ 6 degrees C.

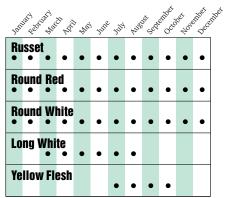
## **Bruising:**

Mechanical damage caused by rough handling can result in bruised product. For best quality, handle sweet peppers with care; do not drop shipping containers on the floor.

Produce Marketing Association

# Potatoes

## Availability



NOTE: Some major production areas include California, Colorado, Idaho, Maine, North Dakota, Oregon, Washington, and Wisconsin.

## Variety/Type Descriptions

**Russet** – Most widely used variety. Oblong shape with netted brown skin and white flesh. Good choice for baking, roasting, mashing, and frying.

**Long White** – Oval shape with thin, light tan skin and firm, waxy texture. Good choice for boiling, salads, stews, soups, and roasting.

**Round Red** – Round shape with smooth, light red skin, creamy white flesh, and firm, waxy texture. Good choice for potato salads, roasting, boiling, and frying.

**Round White** – Round shape with smooth, light tan skin and waxy texture. Good choice for salads, roasting, mashing, and steaming.

**Yellow Flesh** – Round to oval shape with buttery flavor. Good choice for baking, mashing, and roasting.

NOTE: Specialty types are also available in more limited supplies. One type is blue/purple potatoes which range in color from dark blue or lavender to white and have a nutty flavor. These potatoes are best prepared in the microwave to preserve the color.

## **Ordering Specifications**

### **Common packaging:**

100-lb. sacks 50-lb. cartons or sacks 5- and 10-lb. bags

## **Grades:**

U.S. Extra No. 1 U.S. No. 1 U.S. Commercial U.S. No. 2

NOTE: Not all potatoes are graded. Ungraded potatoes are called "unclassified." Differences between grades are based primarily on external appearance.

### Sizes:

- A 1<sup>7</sup>/<sub>8</sub> inch and larger (40% of size A potatoes are over 2<sup>1</sup>/<sub>2</sub> inches or 6 ounces)
- B 11/2 21/4 inches
- (may be called new potatoes) Baby – 1½ inch and smaller (usually packed in pint baskets or tubs)


Consumer Packs – 1<sup>7</sup>/<sub>8</sub> inches or 4-ounce minimum (packed in bags)

Carton Counts (based on 50-pound carton):

Count <u>Size</u>	# of potatoes <u>in carton</u>	Average weight <u>of potato</u>
50	49-52	16.0 oz.
60	58-60	13.0 oz.
70	66-72	11.5 oz.
80	78-82	10.0 oz.
90	90-95	9.0 oz.
100	100-105	8.0 oz.
110	108-115	7.3 oz.
120	118-130	6.5 oz.

## **Receiving and Inspecting**

All potato varieties should be uniformly sized, fairly clean, firm, and smooth. Avoid potatoes with wrinkled skins, soft dark spots, cut surfaces, or green appearance.



## **Storing and Handling**

### Temperature/humidity recommendation for short-term storage of 7 days or less:

45-50 degrees F/7-10 degrees C 85-95% relative humidity

## **Retail display tips:**

Water sprinkle: No Top ice: No

## Ethylene production/sensitivities:

Produces ethylene: No Sensitive to ethylene exposure: Yes

### **Storing tips:**

Store potatoes in a dark, well-ventilated area. Keep away from ethyleneproducing fruits and ripening rooms.

# Potatoes

## Nutrition\*

Serving Size 1 medium Potato (148g)

Amount Per Serving <u>% Daily Value</u>
Calories 40
Calories from Fat 0
Total Fat 0g 0%
Saturated Fat 0g 0%
Cholesterol 0mg 0%
Sodium 10mg 0%
Total Carbohydrate 7g 2%
Dietary Fiber 4g16%
Sugars 2g
Protein 3g
Vitamin A 0%
Vitamin C 40%
Calcium 2%
Iron

\*These values are based on the proposal published by FDA in the Federal Register of March 20, 2002. While PMA believes that use of these data should not result in FDA regulatory action, such a result can never be assured. Consultation with Company counsel is suggested before the data is used in conjunction with the marketing of specific products.

## Troubleshooting

### Shriveling; sprouting; decay:


Potatoes may begin to decay, shrivel, or sprout if they are stored at high temperatures. Low air circulation can also promote decay. Store potatoes at 60-65 degrees F/16-18 degrees C; maintain adequate air circulation. For long-term storage (beyond 7 days), hold potatoes at 45-50 degrees F/7-10 degrees C.

### Sweet flavor; flesh darkens when cooked:

These are indications of chill injury. (Cold temperatures cause potato starch to convert to sugar which results in a sweet flavor.) To prevent chill injury, do not store potatoes below 42 degrees F/ 6 degrees C.

### **Green-tinged skin:**

Potatoes may turn green if they are exposed to light. Store potatoes in a dark area for best quality.



# Pumpkins

## Availability

Some major production areas include:



## Variety/Type Descriptions

Depending on variety, pumpkins range in shape and size from tiny and squat to large and round. Weights range from less than 1 lb. to 25 lbs. each. Although most pumpkins are used for decorative purposes, the pulp may be cooked like hard-shell squash and used for pies.

## **Ordering Specifications**

### **Common packaging:**

25-lb. <sup>1</sup>/<sub>2</sub>-bushel cartons or crates 50-lb. cartons, crates or sacks Bulk bins

### **Grades:**

U.S. No. 1 U.S. No. 2

Differences between grades are based primarily on external appearance.

## **Receiving and Inspecting**

Choose clean, well-shaped pumpkins with no cracks in the rind. Avoid pumpkins with soft spots or decay.

## **Storing and Handling**

**Temperature/humidity recommendation for short-term storage of 7 days or less:** 60-65 degrees F/16-18 degrees C 85-95% relative humidity

## **Retail display tips:**

Water sprinkle: No Top ice: No

### **Ethylene production/sensitivities:**

Produces ethylene: No Sensitive to ethylene exposure: Yes

## **Storing tips:**

Keep pumpkins away from ethyleneproducing fruits and ripening rooms. For long-term storage (more than 7 days), reduce humidity level to 65-70%. Maintain adequate air circulation during storage.

## Nutrition\*

Serving Size 1 cup Pumpkin cubes (116g)

Amount Per Serving	<u>% Daily Value</u>
Calories 30	
Calories from Fat 0	
Total Fat Og	0%
Saturated Fat Og	0%
Cholesterol Omg	
Sodium Omg	
Total Carbohydrate 8g	
Dietary Fiber less than 1	l gram 2%
Sugars 5g	-
Protein 1g	
Vitamin A	35%
Vitamin C	15%
Calcium	
Iron	6%

\*These values have not been adopted or approved by FDA. They have been obtained from USDA's Handbook 8, or other databases developed by PMA and its members. While PMA believes use of non-FDA-approved data should not result in FDA regulatory action, such a result can never be assured. Consultation with company counsel is suggested before the data is used in conjunction with the marketing of specific products.





## Troubleshooting

## **Decay:**

Pumpkins are susceptible to chill injury and will decay if stored at low temperatures. Often the decay will not be apparent until after pumpkins are removed from storage. To prevent chill injury, do not store pumpkins below 50 degrees F/10 degrees C. High humidity may also promote decay. For short-term storage of 7 days or less, store pumpkins at 60-65 degrees F/16-18 degrees C with a humidity level of 85-95%. For longer storage, reduce humidity level to 65-70%.

### Weight loss; pulp deterioration:

Storing pumpkins in an area with very low humidity may cause weight loss or pulp deterioration. For best quality, keep humidity level at 65-70% for long-term storage and 85-95% for short-term storage.


### **Flesh softening:**

Pumpkins are sensitive to ethylene; exposure to the gas may cause softening of the flesh. For best quality, keep pumpkins away from ethyleneproducing fruits and ripening rooms.

# Radicchio

## Availability

Some major production areas include:



## Variety/Type Descriptions

Compact head consisting of maroon-red leaves. Radicchio shape is similar to that of a Brussels sprout. Leaves turn from bright green to deep maroon-red as the radicchio plant matures and growing temperatures become colder. Radicchio flavor is distinct and slightly bittersweet. May be used raw in salads.

## **Ordering Specifications**

## **Common packaging:**

7-lb. cartons or lugs

**Grades:** No U.S. grades given.

## **Receiving and Inspecting**

Choose radicchio with well-shaped heads and compact leaves. Leaves should be dark maroon-red with white veins.

## Storing and Handling

### **Temperature/humidity recommendation for short-term storage of 7 days or less:** 32-36 degrees F/0-2 degrees C

90-98 % relative humidity

### **Retail display tips:**

Water sprinkle: Ok Top ice: No

## Ethylene production/sensitivities:

Produces ethylene: No Sensitive to ethylene exposure: Yes

## Storing tips:

Keep radicchio away from ethyleneproducing fruits and ripening rooms. Store radicchio in a dark area away from light.

## Nutrition\*

Serving Size 10 Radicchio leaves (80g)

Amount Per Serving % Daily Value
Calories 20
Calories from Fat 0
Total Fat 0g 0%
Saturated Fat 0g 0%
Cholesterol Omg 0%
Sodium 20mg 1%
Total Carbohydrate 4g 1%
Dietary Fiber less than 1 gram 3%
Sugars (Not Available)
Protein 1g
Vitamin A
Vitamin C 10%
Calcium
Iron

\*These values have not been adopted or approved by FDA. They have been obtained from USDA's Handbook 8, or other databases developed by PMA and its members. While PMA believes use of non-FDA-approved data should not result in FDA regulatory action, such a result can never be assured. Consultation with company counsel is suggested before the data is used in conjunction with the marketing of specific products.



## **Troubleshooting**

## Loss of maroon-red color:

Radicchio may lose its color if exposed to sunlight. For best quality, store radicchio in a dark area away from direct sunlight.

# Loss of leaves; decrease in color intensity:

Exposure to ethylene may cause radicchio leaves to fall off and lose their intense maroon color. To maintain good quality, keep radicchio away from ethylene-producing fruits and ripening rooms.

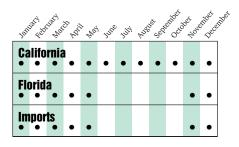
# Water-soaked appearance; sloughing off of the outer leaf tissue:

These are indications of freeze injury. To prevent freeze injury, do not store radicchio below 31 degrees F/-0.5 degrees C.

# Radishes

## Availability

Some major production areas include:



## Variety/Type Descriptions

**Red Globe** – Most predominant type sold commercially. Round shape, bright red color with crisp white flesh.

**Black** – These radishes resemble turnips in shape and texture of flesh. The flavor is pungent, slightly turniplike. Black skin covers crisp white flesh. Also called winter radish.

**Daikon** – See individual commodity.

**White** – Round shape, white color with crisp white flesh.

## **Ordering Specifications**

### **Common packaging:**

15- to 35-lb. cartons or crates holding 24 or 48 bunches 25- to 40-lb. bulk bags (topped) Cartons holding 6-oz., 8-oz., 1-lb., and 5-lb. bags (topped) 10-lb. bulk packages

### **Grades:**

U.S. No. 1 U.S. Commercial

NOTE: Differences between grades are based primarily on external appearance.



# **Receiving and Inspecting**

Good quality radishes should be bright in color with firm, well-formed roots and crisp, white flesh. Attached tops should be green and fresh. Avoid radishes that appear dry, wilted, spongy, rough-skinned, or with external damage.

## **Storing and Handling**

# Temperature/humidity recommendation for short-term storage of 7 days or less:

32-36 degrees F/0-2 degrees C 90-98% relative humidity

### **Retail display tips:**

Water sprinkle: No Top ice: No

### **Ethylene production/sensitivities:**

Produces ethylene: No Sensitive to ethylene: Yes

### Storing tips:

Store radishes away from ethyleneproducing fruits and ripening rooms. Bunched radishes are more perishable because the green tops tend to break down faster than the actual root.

## Nutrition\*

Serving Size 7 Radishes (85g)

Amount Per Serving % Daily Value Calories 15
Calories from Fat 0
Total Fat 0g 0%
Saturated Fat Og 0%
Cholesterol Omg 0%
Sodium 25mg 1%
Total Carbohydrate 3g 1%
Dietary Fiber 0g0%
Sugars 2g
Protein 1g
Vitamin A 0%
Vitamin C 30%
Calcium 2%
Iron0%

\*Based on information published by FDA.





## Troubleshooting

## Top or root growth; softening:

Storing radishes at high temperatures may promote top or root growth and softening. For best quality, store radishes at 32-36 degrees F/0-2 degrees C with a humidity level of 90-98%.

### Pithy or spongy texture:

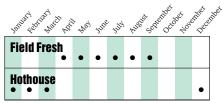
This is an indication of age. Always inspect radishes carefully upon arrival to ensure good quality product. Do not hold radishes for long periods of time.

### Yellowing tops:

Exposure to ethylene may promote yellowing of green tops. To prevent yellowing, keep bunched radishes away from ethylene-producing fruits and ripening rooms.

# Rhubarb

## Availability



NOTE: Some major production areas include Washington, Oregon, Michigan, and California.

## Variety/Type Descriptions

## Field Fresh Rhubarb (field

**grown)** – Long, straight, smooth stalks; dark red to greenish-red in color. When cooked, cherry rhubarb exhibits a slightly stringy but tender texture and tart flavor. Only rhubarb stalks are edible; remove and discard leaves before using. Cherry rhubarb must be cooked and is most often used like a fruit in pies, preserves, and sauces.

## Hothouse Rhubarb (greenhouse

**grown)** – Long, straight, smooth stalks; bright red to pink color with satin-like sheen. Flavor of strawberry rhubarb is milder than cherry rhubarb. When cooked, strawberry rhubarb exhibits a tender texture and is not stringy. Only the stalks are edible; remove and discard leaves before using. Strawberry rhubarb must be cooked and is most often used like a fruit in pies, preserves, and sauces.

## **Ordering Specifications**

## Common packaging:

Bulk cartons holding bunched or loose rhubarb Film bags

## **Grades:**

Field grown: U.S. Fancy U.S. No. 1 U.S. No. 2

NOTE: Not all field grown rhubarb is graded. Ungraded rhubarb is called "unclassified."

# **Receiving and Inspecting**

Rhubarb stalks should be straight, firm, and smooth. Avoid limp or discolored rhubarb. Hothouse rhubarb will have a yellow leaf tip. Field fresh leaf tip is green.

## **Storing and Handling**

# Temperature/humidity recommendation for short-term storage of 7 days or less:

32-36 degrees F/0-2 degrees C 90-98% relative humidity

## **Retail display tips:**

Water sprinkle: No Top ice: No

## Ethylene production/sensitivities:

Produces ethylene: No Sensitive to ethylene exposure: No

## **Storing tips:**

Maintain adequate air circulation during storage.

## Handling tips:

Do not trim rhubarb during storage or display. Trimming may cause product to lose moisture and become limp.

## Nutrition\*

Serving Size <sup>1</sup>/<sub>2</sub> cup diced Rhubarb (61g)

Amount Per Serving	<u>% Daily Value</u>
Calories 15	
Calories from Fat 0	
Total Fat Og	0%
Saturated Fat Og	0%
Cholesterol Omg	0%
Sodium Omg	0%
Total Carbohydrate 3g	
Dietary Fiber 1g	4%
Sugars 2g	
Protein 1g	
Vitamin A	
Vitamin C	
Calcium	
Iron	0%

\*These values have not been adopted or approved by FDA. They have been obtained from USDA's Handbook 8, or other databases developed by PMA and its members. While PMA believes use of non-FDA-approved data should not result in FDA regulatory action, such a result can never be assured. Consultation with company counsel is suggested before the data is used in conjunction with the marketing of specific products.





## Troubleshooting

## Mold:

Rhubarb may become moldy if it is stored in a warm area with low air circulation. For best quality, store rhubarb at 32-36 degrees F/0-2 degrees C and maintain adequate air circulation.

## Loss of firm texture:

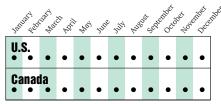
Rhubarb may become limp if it is stored in an area with low humidity. To maintain quality, keep rhubarb cold and store in an area with 90-98% humidity. To revive slightly limp rhubarb, plunge stalks in ice water until they become rigid. Drain thoroughly and refrigerate. Do not trim rhubarb; trimming may promote moisture loss.

### Water-soaked or soft spots:

These are indications of freeze damage. To prevent freeze damage, do not store rhubarb below 28 degrees F/ -2 degrees C.

# Rutabagas

## Availability



NOTE: Other major production areas include: California, Georgia, Michigan, New Jersey, Oregon, South Carolina, and Mexico.

## **Variety/Type Descriptions**

Round to top-shaped root vegetable with creamy white to pinkish-red skin and white flesh.

## **Ordering Specifications**

### **Common packaging:**

50-lb. bushel cartons or bags 25-lb. <sup>1</sup>/<sub>2</sub>-bushel cartons or bags

### **Grades:**

U.S. No. 1 U.S. No. 2

## **Receiving and Inspecting**

Choose rutabagas that are clean, well shaped, heavy for their size, and fairly smooth. Avoid product that shows signs of shriveling, flabbiness, or growth cracks.

## **Storing and Handling**

**Temperature/humidity recommendation for short-term storage of 7 days or less:** 32-36 degrees F/0-2 degrees C 90-98% relative humidity

### **Retail display tips:**

Water sprinkle: Ok Top ice: No

### **Ethylene production/sensitivities:**

Produces ethylene: No Sensitive to ethylene exposure: Yes–low

### **Storing tips:**

Keep rutabagas away from ethyleneproducing fruits and ripening rooms. Maintain adequate air circulation during storage.

## Nutrition\*

Serving Size <sup>1</sup>/<sub>2</sub> cup Rutabaga cubes (70g)

Amount Per Serving	<u>% Daily Value</u>
Calories 25	
Calories from Fat 0	
Total Fat Og	0%
Saturated Fat 0g	0%
Cholesterol Omg	0%
Sodium 15mg	
Total Carbohydrate 6g	
Dietary Fiber 2g	
Sugars 4g	
Protein 1g	
Vitamin A	
Vitamin C	30%
Calcium	
Iron	

\*These values have not been adopted or approved by FDA. They have been obtained from USDA's Handbook 8, or other databases developed by PMA and its members. While PMA believes use of non-FDA-approved data should not result in FDA regulatory action, such a result can never be assured. Consultation with company counsel is suggested before the data is used in conjunction with the marketing of specific products.



## Troubleshooting

### Shriveling; loss of color:

Rutabagas may shrivel and lose color if stored in an area with low humidity. For best quality, maintain storage conditions of 32-36 degrees F/0-2 degrees C and a humidity level of 90-98%.

## **Decay:**

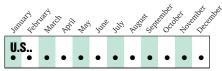
Rutabagas may show signs of decay if they are stored in a warm area. Rough handling may also bruise the vegetable, which may promote decay. For best quality, keep product cold and handle with care. Do not drop shipping containers on the floor.

# Water-soaked spots; light brown discoloration of flesh:

These are signs of severe freeze damage. For best quality, do not store rutabagas below 30 degrees F/-1 degree C.

# **Salad Mixes**

## Availability



## Variety/Type Descriptions

**Coleslaw** – Combination of shredded green and red cabbage and shredded carrots.

**European-style mixes** – Various combinations of chopped iceberg, romaine, endive, escarole, radicchio, butter, and leaf lettuce.

**Iceberg lettuce mixes** – Chopped iceberg lettuce combined with shredded carrots and red cabbage. Other salad mixes may include a combination of iceberg lettuce, romaine, shredded carrots, and shredded red cabbage.

**Mesclun mixes** – Combination of a variety of specialty/baby lettuces and greens such as red or green oak leaf, red or green leaf, red or green romaine, little gem, lollo rossa, tango, mache, frisee, mizuna, and radicchio.

**Salad kits** – Various combinations of chopped lettuce and greens along with prepackaged dressing and croutons.

## **Ordering Specifications**

### **Common packaging:**

20-lb. cartons holding consumer packs including 5-, 6-, 8-, 10- and 14-oz. bags 20-lb. cartons holding foodservice packs including 1-, 2-, 3- and 5-lb. bags 3-lb. cartons holding bulk product

### **Grades:**

No U.S. grades given.

## **Receiving and Inspecting**

Salad mixes should appear fresh and well colored. Avoid product that is discolored, wilted, or slimy. Bags should be intact with no punctures or rips. Salad mixes should arrive cold. Warm product will deteriorate rapidly and valuable shelf life may be lost. Bulk mixes should be moist but not wet.

## **Storing and Handling**

# Temperature/humidity recommendation for short-term storage of 7 days or less:

32-36 degrees F/0-2 degrees C 90-98% relative humidity

## **Retail display tips:**

Water sprinkle: Ok Packaged salad mixes – No Bulk mesclun mixes – Light mist Top ice: No

## **Ethylene production/sensitivities:**

Produces ethylene: No Sensitive to ethylene exposure: Yes

## **Storing tips:**

Salad mixes must be kept cold during storage to maintain quality and shelf life. Follow good rotation practices; first shipments in should be used or displayed first. Pay attention to "sell by" and expiration dates as well as shelf life information stamped on individual bags or cartons; use or display product accordingly. Discard any product that is past its "sell by" or expiration date.

## Handling tips:

Handle individual bags with care to avoid puncture or rips. Retailers: Bulk salad mix displays may be lightly misted; avoid excessive water sprinkling. Follow supplier guidelines for arranging salad mix packages during display to maintain adequate air circulation.

## Nutrition\*

Serving Size 1 cup Mixed Salad Greens (55g)

Amount Per Serving	<u>% Daily Value</u>
Calories 10	
Calories from Fat 0	
Total Fat Og	0%
Saturated Fat Og	0%
Cholesterol Omg	0%
Sodium 15mg	
Total Carbohydrate 2g	
Dietary Fiber 1g	
Sugars Og	
Protein 1g	
Vitamin A	30%
Vitamin C	
Calcium	
Iron	4%

\*These values have not been adopted or approved by FDA. They have been obtained from USDA's Handbook 8, or other databases developed by PMA and its members. While PMA believes use of non-FDA-approved data should not result in FDA regulatory action, such a result can never be assured. Consultation with company counsel is suggested before the data is used in conjunction with the marketing of specific products.





## Troubleshooting

# Discoloration; slimy appearance; foul odor:

These are indications of temperature abuse. For best quality, salad mixes must be kept cold during storage. Maintain storage temperature of 32-36 degrees F/ 0-2 degrees C and a humidity level of 90-98%. Salad mixes may also appear discolored due to oxidation. To prevent oxidation, handle bags with care to avoid rips or punctures that allow air to seep in.

Foodservice personnel: If bags are only partially used, be sure to squeeze out any air before resealing the bags to prevent possible oxidation.

### **Breakdown of lettuce leaves:**

Excessive water sprinkling of bulk displays may cause a general deterioration of the delicate leaves. Mist bulk displays lightly to maintain freshness but avoid excessive water sprinkling.

## Yellowing:

Salad mixes are sensitive to ethylene; exposure to the gas may cause yellowing, especially if mixes are stored at room temperature. For best quality, keep salad mixes away from ethyleneproducing fruits and ripening rooms. Maintain storage temperature of 32-36 degrees F/0-2 degrees C.

# Salsify

## Availability

A major production area includes:



## Variety/Type Descriptions

Also called oyster plant. There are two types of salsify:

**Black** – Stick-like root with brownblack skin and cream-colored flesh. Black salsify is fleshier than white salsify and easier to peel.

**White** – Irregular parsnip-shaped root with pale, tan-colored skin and off-white flesh. Skin is covered with tiny rootlets.

Both types exhibit a mild flavor that is similar to oysters and artichoke hearts; texture is crisp and carrot-like. Salsify requires cooking (steamed or braised and added to soups and stews). Only the flesh is edible.

## **Ordering Specifications**

### **Common packaging:**

Bulk cartons Cartons holding 4-lb. film bags

**Grades:** 

No U.S. Grades given.

## **Receiving and Inspecting**

Choose firm, medium-sized roots. Avoid flabby or soft product. White salsify may be sold in bunches with tops attached.

## **Storing and Handling**

# Temperature/humidity recommendation for short-term storage of 7 days or less:

32-36 degrees F/0-2 degrees C 90-98% relative humidity

### **Retail display tips:**

Water sprinkle: No Top ice: No

### **Ethylene production/sensitivities:**

Produces ethylene: No Sensitive to ethylene exposure: No

### **Storing tips:**

Refrigerate unwashed in plastic bag for up to one week. Freezing is not recommended. Maintain high humidity to keep salsify from drying out.

## Nutrition\*

Serving Size 1/2 cup slices Salsify (67g)

Amount Per Serving % Daily Value
Calories 50
Calories from Fat 0
Total Fat Og 0%
Saturated Fat 0g 0%
Cholesterol Omg 0%
Sodium 15mg 1%
Total Carbohydrate 12g 4%
Dietary Fiber 2g
Sugars 2g
Protein 2g
Vitamin A
Vitamin C 8%
Calcium 4%
Iron

\*These values have not been adopted or approved by FDA. They have been obtained from USDA's Handbook 8, or other databases developed by PMA and its members. While PMA believes use of non-FDA-approved data should not result in FDA regulatory action, such a result can never be assured. Consultation with company counsel is suggested before the data is used in conjunction with the marketing of specific products.





## Troubleshooting

## **Shriveling:**

Salsify may become dehydrated and shriveled if stored in an area with low humidity. For best quality, keep salsify cold and maintain humidity level of 90-98%.

### Water-soaked or soft spots:

These are indications of freeze damage. To prevent freeze damage, do not store salsify below 30 degrees F/-1 degree C.

# **Shallots**

# Availability

Some major production areas include:



# Variety/Type Descriptions

Small, onion-like bulb consisting of a cluster of cloves covered with a golden to reddish-brown papery outer skin. Golden-pink flesh is milder and slightly sweeter than that of an onion.

## **Ordering Specifications**

## Common packaging:

5-lb. bulk bags 10- and 40-lb. bulk cartons Cartons holding 3-oz. mesh bags

### **Grades:**

No U.S. grades given.



# **Receiving and Inspecting**

Good quality shallots should have uniform shapes, firm texture, and be free of blemishes. Avoid shallots that appear soft, shriveled, or moldy.

## **Storing and Handling**

# Temperature/humidity recommendation for short-term storage of 7 days or less:

32-36 degrees F/0-2 degrees C 90-98% relative humidity

### **Retail display tips:**

Water sprinkle: Ok Top ice: No

## **Ethylene production/sensitivities:**

Produces ethylene: No Sensitive to ethylene exposure: Yes

## **Storing tips:**

Maintain good air ventilation during storage.


## Nutrition\*

Serving Size 3 tablespoons chopped Shallots (30g)

Amount Per Serving <u>% Daily Value</u>
Calories 20
Calories from Fat 0
Total Fat 0g 0%
Saturated Fat Og 0%
Cholesterol Omg 0%
Sodium 0mg 0%
Total Carbohydrate 5g 2%
Dietary Fiber 0g 0%
Sugars 1g
Protein 1g
Vitamin A 8%
Vitamin C 4%
Calcium
Iron

\*These values have not been adopted or approved by FDA. They have been obtained from USDA's Handbook 8, or other databases developed by PMA and its members. While PMA believes use of non-FDA-approved data should not result in FDA regulatory action, such a result can never be assured. Consultation with company counsel is suggested before the data is used in conjunction with the marketing of specific products.





## Troubleshooting

## Decay; mold:

Shallots may begin to decay or show signs of mold if they are stored in an area with high humidity or low air circulation. For best quality, keep shallots cold (32-36 degrees F/0-2 degrees C) during storage. Maintain adequate air circulation during storage as well.

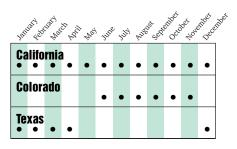
# Water-soaked appearance; softening of texture:

These are indications of freeze injury. To prevent freeze injury, do not store shallots below 31 degrees F/-0.5 degrees C.

# Spinach

## Availability

Some major production areas include:



## Variety/Type Descriptions

**Savoy (Curly Leaf)** – Preferred type for fresh applications. Characterized by dark green, crinkled leaves.

**Flat Leaf** – Dark green, slightly crinkled leaves. Used primarily for processing.

## **Ordering Specifications**

### **Common packaging:**

Cartons and wire-bound crates holding 24 bunches Cartons holding 10-oz. and 2 ½-lb. cell

bags

### **Grades:**

Spinach leaves: U.S. Extra No. 1 U.S. No. 1 U.S. Commercial

Bunches Spinach: U.S. No. 1 U.S. No. 2

NOTE: Differences between grades are based primarily on external appearance.

## **Receiving and Inspecting**

Good quality spinach should have clean, fresh, and fairly crisp leaves with good green coloring. Avoid wilted spinach or spinach with long stems.

## **Storing and Handling**

#### **Temperature/humidity recommendation for short-term storage of 7 days or less:** 32-36 degrees F/0-2 degrees C

90-98% relative humidity

### **Retail display tips:**

Water sprinkle: Ok Top ice: No

### **Ethylene production/sensitivities:**

Produces ethylene: No Sensitive to ethylene exposure: Yes

### Storing tips:

Store fresh spinach away from ethyleneproducing fruits and ripening rooms.

## Nutrition\*

### Spinach

Serving Size 1 cup chopped Spinach (30g)

Amount Per Serving % Daily Value
Calories 5
Calories from Fat 0
Total Fat Og 0%
Saturated Fat 0g 0%
Cholesterol 0mg 0%
Sodium 25mg 1%
Total Carbohydrate 1g 0%
Dietary Fiber less than 1 gram 3%
Sugars Og
Protein 1g
Vitamin A 40%
Vitamin C 15%
Calcium 2%
Iron 4%



## Savoy Spinach

Serving Size 1 cup Spinach, Savoy (70g)	
---	--

<u>Amount Per Serving</u> Calories 20	<u>% Daily Value</u>
Calories from Fat 0	
Total Fat Og	0%
Saturated Fat 0g	
Cholesterol Omg	
Sodium 20mg	
Total Carbohydrate 4g	
Dietary Fiber 2g	
Sugars 2g	
Protein 1g	
Vitamin A	15%
Vitamin C	35%
Calcium	
Iron	

\*These values have not been adopted or approved by FDA. They have been obtained from USDA's Handbook 8, or other databases developed by PMA and its members. While PMA believes use of non-FDA-approved data should not result in FDA regulatory action, such a result can never be assured. Consultation with company counsel is suggested before the data is used in conjunction with the marketing of specific products.

## Troubleshooting

### **Rapid deterioration:**

Spinach is very perishable and will quickly deteriorate if exposed to high temperatures. For best quality, store at 32-36 degrees F/0-2 degrees C.

### Wilting:

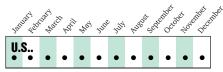
Spinach may begin to wilt if stored in an area with low humidity. For best quality, keep spinach cold and maintain a humidity level of 90-98% during storage.

### Yellowing:

Exposure to ethylene may accelerate loss of green color of spinach leaves. To prevent yellowing, keep spinach away from ethylene-producing fruits and ripening rooms.

# **Sprouts**

## **Availability**



## Variety/Type Descriptions

**Alfalfa** – Delicate white sprouts with tiny green tops. Nut-like flavor and crisp texture.

**Daikon Radish** – Bright green tops; hot flavor.

**Mung Bean** – Thick, ivory-colored sprouts with golden-yellow ends; crunchy texture.

**Onion** – Delicate sprout with onion flavor.

**Pumpkin** – Sprouts generally come from hulled pumpkin seeds.

**Soybean** – Larger than mung bean sprouts with a stronger flavor.

**Spicy** – Resemble alfalfa sprouts in appearance, but slightly larger. Crisp texture and spicy flavor.

**Stir-fry** – Combination of sprouted azuki, lentil, and mung beans.

**Sunflower** – Sprouted from sunflower seeds. Flavor is similar to alfalfa sprouts; crunchy texture.

## **Ordering Specifications**

### **Common packaging:**

Cartons holding 9 to 12 individual containers weighing 4- to 6-oz. each. 1- to 5-lb. bags Bulk boxes of various weights

### **Grades:**

No U.S. grades given.

## **Receiving and Inspecting**

All sprouts should be brightly colored with a fresh appearance and crisp texture. Avoid sprouts that are slimy, decayed, or discolored.

## Storing and Handling

### **Temperature/humidity recommendation for short-term storage of 7 days or less:** 32-36 degrees F/0-2 degrees C

90-98% relative humidity

### **Retail display tips:**

Water sprinkle: No Top ice: No

### Ethylene production/sensitivities:

Produces ethylene: No Sensitive to ethylene exposure: Yes

## Storing tips:

Keep sprouts away from drafts. Store away from ethylene-producing fruits and ripening rooms.

## Nutrition\*

Serving Size 1 cup Sprouts, Alfalfa (33g)

Amount Per Serving % Daily Value
Calories 10
Calories from Fat 0
Total Fat 0g 0%
Saturated Fat 0g0%
Cholesterol 0mg 0%
Sodium 0mg 0%
Total Carbohydrate 1g 0%
Dietary Fiber less than 1 gram 3%
Sugars Og
Protein 1g
Vitamin A 2%
Vitamin C 4%
Calcium 2%
Iron

Serving Size 1 cup Sprouts, Radish (38g)

Amount Per Serving	<u>% Daily Value</u>
Calories 15	
Calories from Fat 10	
Total Fat 1g	
Saturated Fat 0g	0%
Cholesterol Omg	0%
Sodium 0mg	0%
Total Carbohydrate 1g	0%
Dietary Fiber less than 1 g	gram 4%
Sugars (Not Available)	
Protein 1g	
Vitamin A	
Vitamin C	20%
Calcium	
Iron	



Serving Size 1 cup Sprouts, Mung Bean (104g)

<u>Amount Per Serving</u>	<u>% Daily Value</u>
Calories 30	
Calories from Fat 0	
Total Fat Og	0%
Saturated Fat 0g	
Cholesterol Omg	
Sodium 5mg	
Total Carbohydrate 6g	
Dietary Fiber 2g	
Sugars 2g	
Protein 3g	
Vitamin A	0%
Vitamin C	
Calcium	
Iron	

Serving Size 1 cup Sprouts, Soybean (70g)

<u>Amount Per Serving</u> Calories 90	<u>% Daily Value</u>
Calories from Fat 40	
Total Fat 4.5g	
Saturated Fat 0.5g	
Cholesterol Omg	
Sodium 10mg	
Total Carbohydrate 7g	
Dietary Fiber less than	1 gram 3%
Sugars 2g	-
Protein 9g	
Vitamin A	
Vitamin C	
Calcium	
Iron	

\*These values have not been adopted or approved by FDA. They have been obtained from USDA's Handbook 8, or other databases developed by PMA and its members. While PMA believes use of non-FDA-approved data should not result in FDA regulatory action, such a result can never be assured. Consultation with company counsel is suggested before the data is used in conjunction with the marketing of specific products.

# **Sprouts**



### **Dried out sprouts:**

Sprouts are susceptible to dehydration. For best quality, maintain a humidity level of 90-98% and do not expose sprouts to drafts.

### Rotting; slimy appearance:

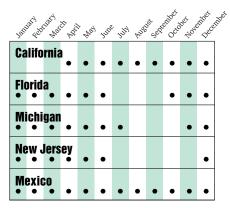
Sprouts may begin to rot or develop a slimy appearance if they are stored at high temperatures. For best quality, maintain storage temperature of



# Squash, Hard-Shell

# Availability

Some major production areas include:



NOTE: Other major production areas include Arizona, Colorado, Oregon, and New Zealand.

## Variety/Type Descriptions

Hard-shell squash types are generally larger than soft shell types. They have hard, inedible rinds. The flesh only is edible and must be cooked. Major types include:

**Acorn** – Acorn-shaped with deep furrows. Green to yellow-gold hard rind, and yellow flesh with slightly sweet flavor and somewhat dry consistency.

**Banana** – Large, cylindrical-shaped squash with pointed ends. Hard, creamy yellow to pale orange rind.

**Buttercup** – Flat, round squash with turban-shaped top. Hard rind is dark green with some gray flecks or stripes. Orange flesh is slightly sweet with a somewhat dry consistency.

**Butternut** – Large squash with an elongated, bell shape. Hard, tan-colored rind and yellow-orange flesh.

**Delicata** – Cylindrical squash with longitudinal grooves, delicata is sweet, buttery, and mellow. Usually 6-8" in length and 3" in diameter, delicata has a light yellow skin with dark green striations. Also called sweet potato squash and bohemian squash.

**Golden Nugget Squash** – Small, round, hard-shelled squash with an orange colored shell that has ridges. Flesh is bright orange. Vegetable resembles a tiny pumpkin. Some varieties may have a greenish-grey crust near stem end. May have a green circle around the stem end.

**Hubbard** – Large round squash with tapered ends. Hard rind color may vary from orange to golden to green to blue-gray.

**Kaboucha** – Includes many varieties, some of the most common being delica, hoku, Tokyo, Ibisu or ebisu, orange, and red kuri. Kaboucha are generally dark green with paler uneven stripes. Flesh is pale orange, smooth, and sweet. Pumpkin-shaped in varying sizes, the most common are 2-3 pounds. Also called Japanese pumpkin.

**Spaghetti** – Large, oblong-shaped squash with yellow, semi-hard rind. Stringy yellow flesh separates into spaghetti-like strands after it is cooked.

**Turban** – Vivid orange rind striped with cream, green, or white, and a turban shape distinguish these squashes. Turban squashes are 2-15" in diameter; rind is bumpy, flavor bland. Often used for decoration or soup tureen.

## **Ordering Specifications**

### **Common packaging:**

35- to 50-lb. bushel containers, cartons, and crates 20-lb. and 25-lb. bulk boxes Bulk bins

### **Grades:**

U.S. No. 1 U.S. No. 2

Differences between grades are based primarily on external appearance.



Turban

## **Receiving and Inspecting**

Look for squash that is heavy for its size, has a hard rind, and intact skin with no bruises, cuts, or dents. (Spaghetti squash rind is semi-hard.) All rind colors should have a dull appearance and be consistent with the specific squash type. Avoid hard-shell squash that is light in weight or has a shiny, tender rind.

## **Storing and Handling**

# Temperature/humidity recommendation for short-term storage of 7 days or less:

60-65 degrees F/16-18 degrees C 85-95% relative humidity Delicata: 50 degrees F/10 degrees C Golden Nugget: 50-55 degrees F/10-13 degrees C (dry) Kaboucha: 50-55 degrees F/10-13 degrees C

## **Retail display tips:**

Water sprinkle: No Top ice: No

## Ethylene production/sensitivities:

Produces ethylene: No Sensitive to ethylene exposure: Yes

### **Storing tips:**

Keep hard-shell squash away from ethylene-producing fruits and ripening rooms.

# Squash, Hard-Shell

## Nutrition\*

#### Acorn

Serving Size 1 cup Squash, Acorn cubes (140g)

Amount Per Serving	<u>% Daily Value</u>
Calories 60	
Calories from Fat 0	
Total Fat Og	
Saturated Fat 0g	0%
Cholesterol Omg	0%
Sodium 0mg	
Total Carbohydrate 15g	
Dietary Fiber 2g	
Sugars 3g	
Protein 1g	
Vitamin A	10%
Vitamin C	
Calcium	
Iron	6%

#### Banana

Serving Size 1 cup Squash, Banana (113g)

Amount Per Serving	<u>% Daily Value</u>
Calories 40	
Calories from Fat 0	
Total Fat Og	0%
Saturated Fat Og	0%
Cholesterol Omg	0%
Sodium Omg	0%
Total Carbohydrate 9g	
Dietary Fiber 1g	
Sugars 4g	
Protein 1g	
Vitamin A	90%
Vitamin C	20%
Calcium	
Iron	

#### Butternut

Serving Size 1 cup Squash, Butternut cubes (140g)

Amount Per Serving	<u>% Daily Value</u>
Calories 60	
Calories from Fat 0	
Total Fat Og	0%
Saturated Fat Og	0%
Cholesterol Omg	0%
Sodium 5mg	0%
Total Carbohydrate 16g	5%
Dietary Fiber 5g	
Sugars 4g	
Protein 1g	
Vitamin A	220%
Vitamin C	50%
Calcium	
Iron	6%

#### Hubbard

Serving Size 1 cup Squash, Hubbard cubes (116g)

Amount Per Serving	<u>% Daily Value</u>
Calories 45	
Calories from Fat 5	
Total Fat 0.5g	
Saturated Fat Og	0%
Cholesterol Omg	0%
Sodium 10mg	
Total Carbohydrate 10g.	
Dietary Fiber 3g	14%
Sugars 3g	
Protein 2g	
Vitamin A	130%
Vitamin C	20%
Calcium	
Iron	

#### Spaghetti

Serving Size 1 cup Squash, Spaghetti cubes (101g)

Amount Per Serving % Daily Value
Calories 30
Calories from Fat 5
Total Fat 0.5g 1%
Saturated Fat 0g 0%
Cholesterol Omg 0%
Sodium 15mg 1%
Total Carbohydrate 7g 2%
Dietary Fiber 2g 6%
Sugars (Not Available)
Protein 1g
Vitamin A 2%
Vitamin C 4%
Calcium 2%
Iron

\*These values have not been adopted or approved by FDA. They have been obtained from USDA's Handbook 8, or other databases developed by PMA and its members. While PMA believes use of non-FDA-approved data should not result in FDA regulatory action, such a result can never be assured. Consultation with company counsel is suggested before the data is used in conjunction with the marketing of specific products.

## Troubleshooting

### **Decay:**

Rapid decay may be an indication of chill injury. Oftentimes, hard-shell squash will not exhibit any signs of decay until after it has been removed from storage. To prevent chill injury, do not store hard-shell squash below 50 degrees F/10 degrees C. Storing hardshell squash in an area with high humidity for longer than 7 days may also cause decay. For long-term storage, maintain humidity level of 65-70%.

#### **Discoloration of rind:**


Hard-shell squash is sensitive to ethylene; exposure to the gas may cause green rinds to turn yellow. For best quality, do not store hard-shell squash near ethyleneproducing fruits or ripening rooms.

#### Excess weight loss; flesh deterioration:

Storing hard-shell squash in an area with extremely low humidity may cause weight loss and internal deterioration. For best quality, maintain a humidity level of 85-95% for 7 days or less. For longer storage, reduce humidity level to 65-70%.

#### Shiny, tender rind:

This is an indication of immature squash. To ensure best quality, always inspect shipments carefully upon arrival.

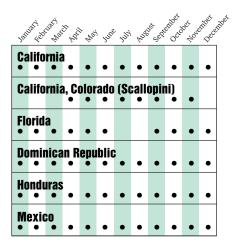


Produce Marketing Association

# Squash, Soft-Shell

## **Availability**

Some major production areas include:



## Variety/Type Descriptions

Crookneck – Cylindrical shape with bulb end, creamy yellow rind, white flesh, and seeds. May be used raw or cooked.

**Opo squash** – A long, thin, light green soft shell squash that originates from tropical Southeast Asia. Flesh is similar to a zucchini: flavor is mild. Also known as pul qua, long melon, and bottle gourd.

**Pattypan** – Round, squat shape with scalloped edges. Light green or yellow color with white flesh and seeds. Completely edible either raw or cooked.

Scallopini – A cross between pattypan squash and zucchini, it is shaped like a top with emerald green skin. Skin has no bitterness; the flesh is sweet and smooth.

Straightneck – Cylindrical shape, creamy yellow rind, white flesh, and seeds. Completely edible either raw or cooked.

**Zucchini** – Cylindrical shape, dark green shiny rind with some light speckling, white flesh, and seeds. Completely edible either raw or cooked.

# **Ordering Specifications**

### **Common packaging:**

10- to 42-lb. bushel containers, crates, and lugs

### **Grades:**

U.S. No. 1 U.S. No. 2

NOTE: Not all soft-shell squash is graded. Ungraded soft-shell squash is called "unclassified." Differences between grades are based primarily on external appearance.

## Sizes:

Crookneck/Straightneck/Zucchini: Small Medium Large

Pattypan: Small Medium Large Jumbo

## **Receiving and Inspecting**

Soft-shell squash should be firm with shiny, tender rinds. Shape and rind color should be consistent with type. Avoid squash that shows signs of injury, pitting, or dull rind. Generally speaking, smaller sizes are more tender and flavorful.



# **Storing and Handling**

### Temperature/humidity recommendation for short-term storage of 7 days or less:

45-50 degrees F/7-10 degrees C 85-95% relative humidity

## **Retail display tips:**

Water sprinkle: No Top ice: No

## **Ethylene production/sensitivities:**

Produces ethylene: No Sensitive to ethylene exposure: Yes

## Storing tips:

Keep soft-shell squash away from ethylene-producing fruits and ripening rooms.

Opo squash, kept refrigerated, will last one week.

Pattypan Crookneck Zucchini

Produce Marketing Association

## Squash, Soft-Shell

### **Nutrition**

#### Squash, Summer\*

Serving Size 1 medium Squash, Summer (196g)

Amount Per Serving	<u>% Daily Value</u>
Calories 40	
Calories from Fat 0	
Total Fat Og	
Saturated Fat 0g	
Cholesterol Omg	
Sodium Omg	
Total Carbohydrate 8g	
Dietary Fiber 4g	
Sugars 4g	
Protein 2g	
Vitamin A	10%
Vitamin C	60%
Calcium	
Iron	

\*Based on information published by FDA.

#### Crookneck\*\*

Serving Size 1 cup sliced Squash, Crookneck (130g)

Amount Per Serving	<u>% Daily Value</u>
Calories 25	
Calories from Fat 0	
Total Fat 0g	0%
Saturated Fat Og	0%
Cholesterol Omg	0%
Sodium 0mg	
Total Carbohydrate 5g	
Dietary Fiber 2g	10%
Sugars 3g	
Protein 1g	
Vitamin A	
Vitamin C	
Calcium	
Iron	4%

#### Opo\*\*

Serving Size 1 cup Squash, Opo (129g)

Amount Per Serving	<u>% Daily Value</u>
Calories 15	
Calories from Fat 0	
Total Fat Og	0%
Saturated Fat Og	
Cholesterol Omg	0%
Sodium 0mg	0%
Total Carbohydrate 5g	
Dietary Fiber 0g	0%
Sugars Og	
Protein 2g	
Vitamin A	0%
Vitamin C	
Calcium	4%
Iron	0%

#### Straightneck\*\*

Serving Size 1 cup Squash, Straightneck (130g)

Amount Per Serving Calories 25	<u>% Daily Value</u>
Calories from Fat 0	
Total Fat Og	0%
Saturated Fat 0g	0%
Cholesterol Omg	0%
Sodium Omg	0%
Total Carbohydrate 5g	
Dietary Fiber 2g	
Sugars 3g	
Protein 1g	
Vitamin A	
Vitamin C	20%
Calcium	
Iron	

#### Zucchini\*\*

Serving Size ½ medium Squash, Zucchini (98g)

Amount Per Serving	<u>% Daily Value</u>
Calories 15	
Calories from Fat 0	
Total Fat Og	0%
Saturated Fat Og	0%
Cholesterol Omg	0%
Sodium Omg	
Total Carbohydrate 3g	
Dietary Fiber 1g	
Sugars 2g	
Protein 1g	
Vitamin A	
Vitamin C	
Calcium	
Iron	

\*\*These values have not been adopted or approved by FDA. They have been obtained from USDA's Handbook 8, or other databases developed by PMA and its members. While PMA believes use of non-FDA-approved data should not result in FDA regulatory action, such a result can never be assured. Consultation with company counsel is suggested before the data is used in conjunction with the marketing of specific products.

### **Troubleshooting**

#### **Pitted rind:**

Soft-shell squash is very susceptible to chill injury. To prevent chill injury, do not store squash below 45 degrees F/7 degrees C. Do not display soft-shell squash on ice.

#### Dull rind; dried or discolored stem end:

These are indications of age. For best quality, always inspect shipments carefully upon arrival. Do not hold softshell squash for long periods of time.

#### **Yellowing:**


Exposure to ethylene may accelerate loss of green color. To prevent yellowing, keep soft-shell squash away from ethylene-producing fruits and ripening rooms.



## **Sweet Potatoes**

## Availability

Some major production areas include:



NOTE: Other major production areas include Texas and Mississippi.

## Variety/Type Descriptions

Varieties include beauregard, garnet, hernandez, and jewel. The sweet potato is a root vegetable with an oblong to elongated shape. The smooth skin may vary in color from pale yellow to deep purple to vivid orange, depending on the particular variety. Flesh color ranges from light yellow to pink, red, or orange.

Flesh consistency ranges: firm and somewhat dry for light-colored sweet potatoes; soft and moist for orange-colored sweet potatoes. Orange sweet potatoes tend to have a sweeter flavor than lighter-colored sweet potatoes.

## **Ordering Specifications**

#### **Common packaging:**

10-, 20-, and 40-lb. cartons and crates 3- and 5-lb. bags

#### Grades:

U.S. Extra No. 1 U.S. No. 1 U.S. No. 1 Medium U.S. Commercial U.S. No. 2

NOTE: Not all sweet potatoes are graded. Ungraded sweet potatoes are called "unclassified." Differences between grades are based primarily on external appearance. Individual states may set their own grades.

#### **Equivalents**

3 medium sweet potatoes = 1 pound

## **Receiving and Inspecting**

Good quality sweet potatoes should be firm and well-shaped with clean, smooth skins. Avoid sweet potatoes with bruises, soft spots, or signs of decay.

## Storing and Handling

## Temperature/humidity recommendation for short-term storage of 7 days or less:

60-65 degrees F/16-18 degrees C 85-95% relative humidity

#### **Retail display tips:**

Water sprinkle: No Top ice: No

#### Ethylene production/sensitivities:

Produces ethylene: No Sensitive to ethylene exposure: Yes

#### **Storing tips:**

Store sweet potatoes in a well-ventilated area. Cured sweet potatoes (held in controlled storage after harvesting to improve shelf life) may be stored for longer periods of time than uncured sweet potatoes. Keep sweet potatoes away from ethylene-producing fruits and ripening rooms.

#### Handling tips:

Handle sweet potatoes with care to prevent bruising or damage. Do not drop shipping containers on the floor.


## Nutrition\*

Serving Size 1 medium, 5" long, 2" diameter Sweet Potato (130g)

Amount Per Serving % Daily Value
Calories 140
Calories from Fat 0
Total Fat 0g 0%
Saturated Fat 0g 0%
Cholesterol Omg 0%
Sodium 45mg 2%
Total Carbohydrate 32g11%
Dietary Fiber 4g16%
Sugars 7g
Protein 2g
Vitamin A 440%
Vitamin C 30%
Calcium 2%
Iron

\*These values are based on the proposal published by FDA in the Federal Register of March 20, 2002. While PMA believes that use of these data should not result in FDA regulatory action, such a result can never be assured. Consultation with Company counsel is suggested before the data is used in conjunction with the marketing of specific products.





## Troubleshooting

#### Decay; pitting; internal discoloration; hard core when potato is cooked:

These are indications of chill injury. To prevent chill injury, do not store sweet potatoes below 54 degrees F/12 degrees C.

## Brown flesh discoloration; off flavor when cooked:

Sweet potatoes are sensitive to ethylene; exposure to the gas may cause discoloration and off flavors when the product is cooked. For best quality, keep sweet potatoes away from ethyleneproducing fruits and ripening rooms.

#### **Sprouting; pithiness:**

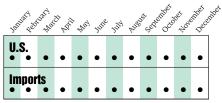
Storing sweet potatoes at high temperatures may cause sprouting or a pithy texture. For best quality, store sweet potatoes at 60-65 degrees F/16-18 degrees C.

#### Skin discoloration; mold:

Exposing sweet potatoes to high humidity may promote skin discoloration and mold. For long-term storage beyond 7 days, maintain humidity levels of 85-90% at 55 degrees F/13 degrees C.

## Taro Root

## **Availability**



NOTE: Some major production areas include California, Hawaii, Brazil, China, Columbia, and Dominican Republic.

## Variety/Type Descriptions

Barrel-shaped root; size similar to rutabaga or turnip. Brown, shaggy skin with ring patterns and some rootlets. Smooth flesh ranges in color from white to creamy to slightly gray. Flesh may exhibit some dark speckling. Flavor and texture is similar to potatoes and waterchestnuts. Taro root must be peeled and cooked (baked, boiled, steamed, or stir-fried).

## **Ordering Specifications**

#### **Common packaging:**

Bulk cartons Burlap sacks Prepackaged containers

**Grades:** No U.S. grades given.



## **Receiving and Inspecting**

Good quality taro root should be firm, dry, and plump. Avoid product with cuts, mold, or soft spots.

### **Storing and Handling**

## Temperature/humidity recommendation for short-term storage of 7 days or less:

60-65 degrees F/16-18 degrees C 85-95% relative humidity

#### **Retail display tips:**

Water sprinkle: No Top ice: No

#### **Ethylene production/sensitivities:**

Produces ethylene: No Sensitive to ethylene exposure: No

#### Storing tips:

Maintain good air circulation during storage.

### Nutrition\*

Serving Size 1 cup Taro Root slices (104g)

Amount Per Serving	<u>% Daily Value</u>
Calories 120	
Calories from Fat 0	
Total Fat Og	0%
Saturated Fat Og	0%
Cholesterol Omg	
Sodium 10mg	
Total Carbohydrate 28	
Dietary Fiber 4g	
Sugars 1g	
Protein 2g	
Vitamin A	
Vitamin C	
Calcium	4%
Iron	4%

\*These values have not been adopted or approved by FDA. They have been obtained from USDA's Handbook 8, or other databases developed by PMA and its members. While PMA believes use of non-FDA-approved data should not result in FDA regulatory action, such a result can never be assured. Consultation with company counsel is suggested before the data is used in conjunction with the marketing of specific products.



## Troubleshooting

#### **Decay:**


Cuts or other physical damage may promote product decay. To prevent decay, order taro roots that have been cured after harvest to promote healing of wounds caused by harvesting.

#### Water-soaked or soft spots; increased decay:

These are indications of chill injury. To prevent chill injury, do not store taro roots below 50 degrees F/10 degrees C.

## Turnips

## Availability



NOTE: Other major production areas include: California, Michigan, New Jersey, Oregon, South Carolina, and Mexico.

## Variety/Type Descriptions

Round to top-shaped root vegetable with creamy white to pinkish-red skin and white flesh. Turnips are available as bunched, short-trimmed, or topped. Turnips may be used cooked in stews or uncooked (sliced or cubed and added to salads).

## **Ordering Specifications**

#### **Common packaging:**

50-lb. bushel cartons or bags 25-lb. ½-bushel cartons or bags

#### Grades:

U.S. No. 1 U.S. No. 2

## **Receiving and Inspecting**

Choose turnips that are clean, well shaped, heavy for their size, and fairly smooth. Avoid product that shows signs of shriveling, flabbiness, or growth cracks. Bunched turnips should exhibit fresh tops with no signs of decay, discoloration, or wilting.

## Storing and Handling

## Temperature/humidity recommendation for short-term storage of 7 days or less:

32-36 degrees F/0-2 degrees C 90-98% relative humidity

#### **Retail display tips:**

Water sprinkle: No Top ice: No

#### **Ethylene production/sensitivities:**

Produces ethylene: No Sensitive to ethylene exposure: Yes–low

#### Storing tips:

Keep turnips away from ethyleneproducing fruits and ripening rooms. Maintain adequate air circulation during storage.

## Nutrition\*

Serving Size <sup>1</sup>/<sub>2</sub> cup Turnip cubes (65g)

Amount Per Serving % Daily Value
Calories 20
Calories from Fat 0
Total Fat 0g 0%
Saturated Fat 0g 0%
Cholesterol Omg 0%
Sodium 45mg 2%
Total Carbohydrate 4g 1%
Dietary Fiber 1g 5%
Sugars 2g
Protein 1g
Vitamin A
Vitamin C 25%
Calcium 2%
Iron

\*These values have not been adopted or approved by FDA. They have been obtained from USDA's Handbook 8, or other databases developed by PMA and its members. While PMA believes use of non-FDA-approved data should not result in FDA regulatory action, such a result can never be assured. Consultation with company counsel is suggested before the data is used in conjunction with the marketing of specific products.



## Troubleshooting

#### Shriveling; loss of color:

Turnips may shrivel and lose color if stored in an area with low humidity. For best quality, maintain storage conditions of 32-36 degrees F/0-2 degrees C and a humidity level of 90-98%.

#### Decay:

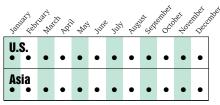
Turnips may show signs of decay if they are stored in a warm area. Rough handling may also bruise the vegetable, which may promote decay. For best quality, keep product cold and handle with care. Do not drop shipping containers on the floor.

## Water-soaked spots; light brown discoloration of flesh:

These are signs of severe freeze damage. For best quality, do not store turnips below 30 degrees F/-1 degree C.

## Waterchestnuts

## Availability



## Variety/Type Descriptions

Small brown, bulb-shaped roots with white flesh. Flavor of raw waterchestnuts is similar to a cross between tart apple and jicama; flavor of cooked product is nutty. Waterchestnut texture is crisp. Waterchestnuts must be scrubbed well and peeled before using. May be used raw or cooked.

## **Ordering Specifications**

#### **Common packaging:**

Bulk cartons Film bags Prepackaged containers

**Grades:** No U.S. grades given.

## **Receiving and Inspecting**

Good quality waterchestnuts should be very hard. Some external dirt is acceptable. Avoid soft or shriveled waterchestnuts.

## **Storing and Handling**

**Temperature/humidity recommendation for short-term storage of 7 days or less:** 32-36 degrees F/0-2 degrees C 90-98% relative humidity

#### **Retail display tips:**

Water sprinkle: No Top ice: No

#### Ethylene production/sensitivities:

Produces ethylene: No Sensitive to ethylene exposure: No

#### **Storing tips:**

To help maintain moisture and reduce water loss, place waterchestnuts in vented plastic bags during storage.

## **Nutrition**

Nutrition information for Waterchestnuts is not available in the data bases used by PMA.



## Troubleshooting

#### Shriveled or dried out bulbs:

Waterchestnuts may lose moisture and dry out if they are stored in an area with low humidity. For best quality, keep waterchestnuts cold and maintain a humidity level of 90-98%. To help reduce water loss, place waterchestnuts in vented plastic bags during storage.


#### Mold:

Waterchestnuts may become moldy if stored in a warm area. For best quality, maintain storage temperature of 32-36 degrees F/0-2 degrees C.

## Watercress

## Availability

Some major production areas include:



## Variety/Type Descriptions

Dark green, heart-shaped leaves clustered on long thin stalks. Spicy flavor and soft to slightly crunchy texture. Watercress may be used raw in salads or sandwiches or as a garnish.

## **Ordering Specifications**

#### Common packaging:

Cartons holding 12 or 24 bunches

#### Grades:

No U.S. grades given.

## **Receiving and Inspecting**

Good quality watercress should be freshlooking and well-colored. Avoid watercress that appears wilted, bruised, or yellowed.

## Storing and Handling

## Temperature/humidity recommendation for short-term storage of 7 days or less:

32-36 degrees F/0-2 degrees C 90-98% humidity

#### **Retail display tips:**

Water sprinkle: Ok Top ice: No

#### Ethylene production/sensitivities:

Produces ethylene: No Sensitive to ethylene exposure: Yes

#### Storing tips:

Keep watercress away from ethyleneproducing fruits or ripening rooms.

## Nutrition\*

Serving Size 1 cup chopped Watercress (34g)

Amount Per Serving	<u>% Daily Value</u>
Calories 5	
Calories from Fat 0	
Total Fat Og	
Saturated Fat Og	
Cholesterol Omg	
Sodium 15mg	
Total Carbohydrate 0g	
Dietary Fiber 0g	
Sugars Og	
Protein 1g	
Vitamin A	
Vitamin C	
Calcium	
Iron	

\*These values have not been adopted or approved by FDA. They have been obtained from USDA's Handbook 8, or other databases developed by PMA and its members. While PMA believes use of non–FDA-approved data should not result in FDA regulatory action, such a result can never be assured. Consultation with company counsel is suggested before the data is used in conjunction with the marketing of specific products.



## Troubleshooting

#### Wilting:

Watercress is susceptible to wilting due to moisture loss. To prevent wilting, keep watercress cold and maintain a humidity level of 90-98%.

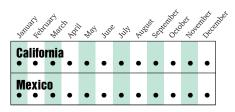
#### Yellowing; slimy texture:

Watercress is very perishable and can be damaged from temperature abuse and rough handling. For best quality, maintain storage temperature of 32-36 degrees F/0-2 degrees C and keep handling to a minimum.

## Winter Melons (Dong Qua)

## Availability

Some major production areas include:



## Variety/Type Descriptions

A large, frost-green muskmelon native to tropical areas of Asia, winter melon has a bitter cucumber flavor and a smooth green rind. Grown on vines, it varies in sizes and even shapes. Most found in the market are round and less than 10 lbs. The flesh is cream colored with a slightly fibrous texture. Also called a wax gourd or ash gourd, winter melons have large cavities full of seeds.



## **Ordering Specifications**

**Common packaging:** 40-lb. bulk

**Grades:** No U.S. grades given.

### **Receiving and Inspecting**

Look for consistent color on skin, with even texture and "dusting." The melon should be firm and heavy for size.

## **Storing and Handling**

## Temperature/humidity recommendation for short-term storage of 7 days or less:

55 degrees F/12 degrees C Low relative humidity

#### **Retail display tips:**

Water sprinkle: No Top ice: No

#### **Ethylene production/sensitivities:**

Produces ethylene: No Sensitive to ethylene: No

#### **Storing tips:**

Winter melon may last several months if kept in a cool, dry, dark area. After cutting, wrap in plastic wrap and keep refrigerated.






## Nutrition

Nutrition information for Winter Melons is not available in the data bases used by PMA.

# Yu Choy/Flowering Cabbage

## **Availability**



## Variety/Type Descriptions

This member of the Asian cabbage family is similar in appearance to broccoli raab. Rounded leaves are dark green on long, slender stalks. The entire plant, including the small yellow flowers, is edible. Flavor is tangy and slightly bitter. Also known as yu choy sum, yu choy sin, yow choy, and Chinese cabbage.

## **Ordering Specifications**

**Common packaging:** 10-lb. bulk packs

#### Grades:

No U.S. grades given.

## **Receiving and Inspecting**

Look for firm stalks and dark leaves. Avoid bunches with brown spots or rubbery stalks.

### **Storing and Handling**

## Temperature/humidity recommendation for short-term storage of 7 days or less:

34-36 degrees F/1-2 degrees C 90-98% relative humidity

#### **Retail display tips:**

Water sprinkle: Ok Top ice: Ok

#### **Ethylene production/sensitivities:**

Produces ethylene: No Sensitive to ethylene: Yes

#### Storing tips:

Store unwashed yu choy wrapped loosely in plastic in refrigerator for up to one week.

#### Handling tips:

Thoroughly wash yu choy to remove any grit.



## Nutrition\*

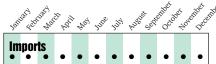
Serving Size 1 cup Yu Choy (85g)

<u>Amount Per Serving</u>	<u>% Daily Value</u>
Calories 20	
Calories from Fat 0	
Total Fat Og	0%
Saturated Fat	(Not Available)
Cholesterol	(Not Available)
Sodium	(Not Available)
Total Carbohydrate 3g	
Dietary Fiber	(Not Available)
Sugars (Not Available	2)
Protein 2g	
Vitamin A	(Not Available)
Vitamin C	(Not Available)
Calcium	(Not Available)
Iron	(Not Available)

\*These values have not been adopted or approved by FDA. They have been obtained from USDA's Handbook 8, or other databases developed by PMA and its members. While PMA believes use of non-FDA-approved data should not result in FDA regulatory action, such a result can never be assured. Consultation with company counsel is suggested before the data is used in conjunction with the marketing of specific products.

## Yucas

## Availability



NOTE: Some major production areas include Mexico, the Caribbean, Central America, and South America.

## Variety/Type Descriptions

Also called cassava. Thick elongated root with woody pinkish-brown skin and dense white flesh. RAW YUCA CONTAINS CYANIDE AND MUST BE COOKED BEFORE EATING. Yuca exhibits a creamy texture and mild flavor when cooked. Peeled and cooked, it may be added to soups, stews, sauces, or used as a potato substitute.

## **Ordering Specifications**

#### Common packaging:

10-, 25- and 50-lb. bulk cartons

**Grades:** No U.S. grades given.

## **Receiving and Inspecting**

Good quality yuca roots should be free of cracks and exhibit white flesh. Avoid roots with yellow flesh.

## **Storing and Handling**

**Temperature/humidity recommendation for short-term storage of 7 days or less:** 60-65 degrees F/16-18 degrees C 85-95% relative humidity

#### **Retail display tips:**

Water sprinkle: No Top ice: No

#### **Ethylene production/sensitivities:**

Produces ethylene: No Sensitive to ethylene exposure: No

**Storing tips:** Keep yuca in a well-ventilated area.

## Nutrition\*

Serving Size <sup>1</sup>/<sub>2</sub> cup Yuca (103g)

<u>Amount Per Serving</u> Calories 160	<u>% Daily Value</u>
Calories from Fat 0	
Total Fat Og	0%
Saturated Fat Og	0%
Cholesterol Omg	0%
Sodium 15mg	
Total Carbohydrate 39g.	13%
Dietary Fiber 2g	
Sugars 1g	
Protein 1g	
Vitamin A	
Vitamin C	35%
Calcium	
Iron	

\*These values have not been adopted or approved by FDA. They have been obtained from USDA's Handbook 8, or other databases developed by PMA and its members. While PMA believes use of non-FDA-approved data should not result in FDA regulatory action, such a result can never be assured. Consultation with company counsel is suggested before the data is used in conjunction with the marketing of specific products.




## Troubleshooting

#### Cracked skin; yellow flesh:

These are signs of age. Always inspect yuca immediately after receiving. For best quality, do not hold roots for long periods; use or display quickly.

#### Gray discoloration; internal streaking:

These are indications of chill injury. To prevent chill injury, do not store yuca below 41 degrees F/5 degrees C.





Fruit						
Commodity	Sensitive to ethylene exposure	Produces ethylene	Ripens after harvest	Water sprinkle okay	Top ice okay	Page number for additional information
Apples	X	X	Ì			5
Apricots	X	X	X			7
Asian Pears	Х	X	X			8
Atemoyas	Х	X	X			9
Avocados	X	X	X			10
Bananas	Х	Х	X			12
Bananas, specialty	X	Х	X			13
Berries, specialty		X				14
Blackberries		X				15
Blood Oranges	X	X				16
Blueberries		X				17
Breadfruit	X	X	X			18
Cantaloupe	X	X	X		X	19
Carambolas/Star Fruit		X				20
Cherimoyas	X	X	X			21
Cherries, Sweet		X				22
Coconuts						23
Cranberries						24
Currants	X	X				25
Dates						26
Dried Fruits						27
Feijoas						29
Figs		X				30
Fresh-cut Fruits						31
Gooseberries	X	X				32
Grapefruit	x	X				33
Grapes	X	X				35
Guavas	X	X	X			37
Honeydew Melons	X	X				38
Horned Melons	x	X				39
Kiwifruit	X	X	X			40
Kumquats						41
Lemons	x	X				42
Limequats	X	X				43

Fruit						
Commodity	Sensitive to ethylene exposure	Produces ethylene	Ripens after harvest	Water sprinkle okay	Top ice okay	Page number for additional information
Limes	x	X				44
Longans and Lychees		Х				45
Loquats		X				46
Mamey Sapotes	X	X				47
Mandarins/Tangerines/ Tangelos/Tangors	x	x				48
Mangoes	X	X				50
Melogolds	X	X				51
Melons	X	X				52
Nectarines	X	X	X			54
Nuts						56
Oranges	X	X				59
Oroblancos	X	X				61
Papayas	X	X	X			62
Passion Fruit	X	X	X			63
Peaches	X	X	X			64
Pears	X	X	X			66
Pepino Melons		X				68
Persimmons	X	X				69
Pineapples		X				70
Plaintains	X	X	X			71
Plums	X	X	X			72
Pomegranates						74
Prickly Pears						75
Pummelos	X	X				76
Quinces	X	X				77
Raspberries		X				78
Strawberries		X				79
Tamarillos		X				80
Tamarinds						81
Tomatillos						82
Tomatoes	x	X	X			83
Watermelons	X					85
White Sapotes	X	X				86

Veget	lahla	ne 🖉			. A .	Contraction of the second
Commodity	Sensitive to ethylene exposure	Produces ethylene	Ripens after harvest	Water sprinkle okay	Top ice okay	Page number for additional information
Artichokes	Í			X	X	87
Asparagus	X			X		88
Australian Blue Squash						89
Baby Vegetables	x see page reference for details			<b>X</b> see page reference for details	<b>X</b> see page reference for details	90
Bamboo Shoots						91
Beans, snap	X					92
Beets				X	X	93
Belgian Endive	X			X		94
Bitter Melons	X	X				95
Black-eyed Peas						96
Bok Choy	X			X		97
Boniatos	X					98
Broccoli	X			X	X	99
Broccoli Raab	X			X	X	100
Brussels Sprouts	X			X	X	101
Cabbage	X			X	X	102
Cactus Leaves						104
Calabazas	X					105
Cardoons/ Cardonis	x					106
Carrots	X			X	X	107
Cauliflower	X					108
Celery	X			X	X	110
Celery Root						111
Chayotes	X					112
Chinese Long Beans	X					113
Corn, sweet				X	X	114
Cucumbers	X	X				115
Daikon	x					116
Eggplants	x					117
Endive/ Escarole	x			X	X	118
Fava Beans	X					119



Veget	ahla	oc 🖌				
Commodity	Sensitive to ethylene exposure	Produces ethylene	Ripens after harvest	Water sprinkle okay	Top ice okay	Page number for additional information
Fiddlehead Ferns	X			Х	X	120
Fresh-cut Vegetables						121
Gai Choy/Chinese Mustard	X			X	X	122
Gai Lan/Chinese Broccoli	X			X	X	123
Galanga Root						124
Garlic						125
Ginger Root						126
Gobo Root/ Burdock Cabbage						127
Greens, bunched	X			X		128
Hearts of Palm						130
Herbs, fresh	X			X		131
Horseradishes						134
Japanese Cucumbers	X	X				135
Jerusalem Artichokes						136
Jicamas						137
Kale	X			X		138
Kohlrabi				X	X	139
Leeks	X			X	X	140
Lemongrass				X		141
Lettuce, Boston/Bibb	X			X		142
Lettuce, Iceberg	X			X		143
Lettuce, Leaf	X			X		144
Lettuce, Romaine	X			X		145
Lettuce and Greens, Baby/Specialty	x			X		146
Lo Bok						148
Lotus/Lily Root						149
Malangas	X					150
Mushrooms						151
Napa	X			X		154
Okra	X	X				155
Onions, Dry						156
Onions, Green	X			X		158

Veget		es 🧸			6	
Commodity	Sensitive to ethylene exposure	Produces ethylene	Ripens after harvest	Water sprinkle okay	Top ice okay	Page number for additional information
Parsley Root	X	Х				159
Parsnips	X					160
Peas, Snap/Snow	X					161
Peppers, Chili	X					162
Peppers, Sweet						164
Potatoes	X					165
Pumpkins	X					167
Radicchio	X			X		168
Radishes	X					169
Rhubarb						170
Rutabagas	X			X		171
Salad Mixes	<b>X</b> see page reference for details			<b>X</b> see page reference for details		172
Salsify						173
Shallots	X			X		174
Spinach	X			X		175
Sprouts	X					176
Squash, Hard-Shell	X					178
Squash, Soft-Shell	X					180
Sweet Potatoes	X					182
Taro Root						183
Turnips	X					184
Waterchestnuts						185
Watercress	X			X		186
Winter Melons (Dong Qua)						187
Yu Choy/ Flowering Cabbage	X			x	х	188
Yucas						189

PMA has also created an eye-catching, quick-reference poster and pocket guide that includes optimal storage temperatures, relative humidity levels, and information on ethylene-producing and ethylene-sensitive commodities. To obtain a copy, please see the enclosed order form.

196 Produce Marketing Association

## A

Acorn Squash 178
Afourer Mandarins 48
Agaricus (White) Mushrooms 151
Alfalfa Sprouts176
Almonds 56
Anaheim Chili Peppers 162
Angeleno Plums 72
Anise 131
Anjou Pears, Green 66
Anjou Pears, Red 66
Apples 5, 191
Apricots 7, 191
Apricots, Dried 27
Artichokes
Arugula 146
Asian Pears8, 191
Asparagus (Green and White) 88, 193
Ataulfo Mangoes 50
Atemoyas9, 191
August Red Nectarines 54
Australian Blue Squash 89, 193
Autumn Royal Grapes 35
Avocados 10, 191

## B

Baby Vegetables 90, 193
Bacon Avocados 10
Bamboo Shoots 91, 193
Banana Chili Peppers 162
Bananas 12, 191
Bananas, Specialty 13, 191
Banana Squash 178
Bartlett Pears 66
Basil 131
Bay Leaves 131
Beans, Snap 92, 193
Beauty Seedless Grapes 35
Beet Greens 128
Beets 93, 193
Beets, Baby 90
Belgian Endive 94, 193
Bell Peppers 164
Berries, Specialty 14, 191
Big Heart Artichokes 87
Bing Cherries 22
Bitter Melons 95, 193
Black Amber Plums 72

Black Beaut Plums 72	2
Blackberries 15, 191	L
Black-eyed Peas 96, 193	3
Black Radishes 169	)
Blenheim Apricots 7	7
Blood Oranges 16, 191	L
Blueberries 17, 191	L
Blue Kale 138	3
Bok Choy	3
Bok Choy, Baby 90	)
Boniatos 98, 193	3
Bosc Pears	5
Boston/Bibb Lettuce 142, 194	1
Boysenberries 14	1
Braeburn Apples 5	5
Brazil Nuts 56	5
Breadfruit 18, 191	L
Broccoli 99, 193	3
Broccoli Raab 100, 193	3
Bronze Leaf Lettuce 146	5
Brussels Sprouts 101, 193	3
Bunched Greens128, 194	1
Burdock Cabbage/Gobo Root 127, 194	1
Burro Bananas 13	3
Buttercup Squash 178	3
Butternut Squash 178	3

### C

Cabbage (Green and Red)	102, 193
Cactus Leaves	104, 193
Cactus Pears (Prickly Pears)	75
Calabazas	105, 193
Calabrese Broccoli	
Calimyrna Figs	30
Calmeria Grapes	35
Canasta Lettuce	146
Cantaloupe	19, 191
Cara Cara Oranges	59
Carambolas/Star Fruit	20, 191
Cardoons/Cardonis	106, 193
Carrots	107, 193
Carrots, Baby	90
Casaba Melons	52
Cassavas (Yuca)	189
Casselman Plums	72

Castlebrite Apricots 7
Cauliflower
(White, Green, Purple) 108, 193
Cauliflower, Baby 90
Cavendish Bananas 12
Celeriac111
Celery (Green/Pascal) 110, 193
Celery Root 111, 193
Chanterelle Mushrooms 151
Chayotes 112, 193
Chelan Cherries 22
Cherimoyas 21, 191
Cherokee Blackberries 15
Cherries, Sweet
Cherry Hot Peppers 162
Cherry Tomatoes
Chervil 131
Chester Blackberries 15
Chinese Apple 74
Chinese Broccoli/Gai Lan123, 194
Chinese Grapefruit
Chinese Long Beans 113, 193
Chinese Mustard/Gai Choy 122, 194
Chives 131
Christmas Rose Grapes 35
Cilantro 131
Clementine Mandarins 48
Cocarde Letttuce 146
Coconuts
Coleslaw 172
Collard Greens 128
Comice Pears
Corn, Sweet 114, 193
Corn, Baby
Cranberries
Crenshaw Melons 52
Crimini (Italian Brown)
Mushrooms 151
Crimson Seedless Grapes 35
Crispin/Mutsu Apples 5
Crookneck Squash 180
Cubanelle Chili Peppers 162
Cucumbers, Green 115, 193
Currants, Red/Black/White25, 191
Custard Apple 21

## D

Daikon 116, 193
Daikon Radish Sprouts176
Dancy Tangerines 48
Dandelion Greens 128
Dates
Deglet Noor Dates
Delicata Squash 178
Desert Globe Artichokes 87
Dill 131
Dried Fruits 27, 191
Duncan Grapefruit 33

### E

Eggplants 117, 193
Elegant Lady Peaches 64
Elephant Garlic 125
Emperor Grapes 35
Empire Apples 5
Endive 118, 193
Endive 118, 193 Enoki Mushrooms 151
Enoki Mushrooms 151

## F

Fairchild Tangerines 48
Fairtime Peaches 64
Fantasia Nectarines 54
Fantasy Seedless Grapes 35
Fava Beans 119, 193
Feijoas
Fennel 131
Fiddlehead Ferns120, 194
Figs, Dried 27
Figs, Fresh 30, 191
Filbert Nuts 56
Firebrite Nectarines54
Flame Grapefruit
Flame Seedless Grapes 35
Flat Leaf Spinach 175
Flavor Crest Peaches64
Flowering Cabbage/Yu Choy 188, 195
Flowering Kale 138
Forelle Pears 66
Fortune Plums72
French Prune Plums 72
Fresh-cut Fruits 31, 191

## G

### H

Habanero Chili Peppers

(Red, Green and Orange) 162
Hachiya Persimmons 69
Halawy Dates 26
Hamlin Oranges 59
Hass Avocados 10
Hayden Mangoes 50
Hayward Kiwifruit 40
Hearts of Palm130, 194

198
Produce Marketing Association

Herbs, Fresh 131, 194	1
Honeycrisp Apples	5
Honeydew Melons	1
Honey Tangerines 48	3
Horned Melons	1
Horseradishes	4
Hothouse/Greenhouse Cucumbers 115	5
Hubbard Squash 178	3
Hungarian Wax Chili Peppers 162	2

## 

Iceberg Lettuce1	43, 194
Iceberg Lettuce Mixes	172
Icebox Watermelons	85
Idared Apples	5
Imperial Star Artichokes	87
Improved Flaming Gold Apricots	-

### J

Jalapeno Chili Peppers 162
Japanese Cucumbers135, 194
Jerusalem Artichokes 136, 194
Jicamas 137, 194
Jonagold Apples 5
Jonagold Apples 5 Jonathan Apples 5
0 11

## K

Kaboucha Squash	178
Kadota Figs	
Kale	. 138, 194
Katy Apricots	7
Keitt Mangoes	50
Kelsey Plums	
Kent Mangoes	50
Key/Mexican Limes	
Khadrawy Dates	
Kotata Blackberries	15
Kiwifruit	40, 191
Kohlrabi	. 139, 194
Kohlrabi, Baby	
Kumquats	41, 191

### L

Lambert Cherries	22
Lapins Cherries	22
Larry Ann Plums	72

Last Change Peaches	64
Leaf Lettuce	144, 194
Leeks	140, 194
Leeks, Baby	90
Lemongrass	141, 194
Lemons	42, 191
Lettuce and Greens,	
Baby/Specialty	146, 194
Lettuce, Boston/Bibb	142, 194
Lettuce, Iceberg	143, 194
Lettuce, Leaf	144, 194
Lettuce, Romaine	145, 194
Limequats	43, 191
Limes	44, 192
Lisbon Lemons	42
Little Gem Lettuce	146
Lo Boks	148, 194
Loganberries	14
Lolla Rossa Lettuce	146
Longans	45, 192
Long White Potatoes	165
Loquats	46, 192
Lotus/Lily Root	149, 194
Lychees	45, 192

## Ň

Macadamia Nuts 56
Mache 146
Malangas150, 194
Mamey Sapotes 47, 192
Mandarins 48, 192
Mangoes 50, 192
Manoa Lettuce 146
Manzano Bananas 13
Marion Blackberries 15
Marjoram 131
Marroo Seedless Grapes 35
Marsh White Grapefruit
Mayglo Nectarines 54
May Grand Nectarines 54
McIntosh Apples 5
Melogolds 51, 192
Melons 52, 192
Mesclun MIxes 172
Meyer Lemons 42
Minneola Tangelos 48
Mint 131
Mission Figs 30

56
146
151
16
176
194
28

## N

4, 194
59
4, 192
5
35
13
104
6, 192

## 0

	<i>C</i> <b>1</b>
O'Henry Peaches	
Okra	155, 194
Ollalie Blackberries	15
Onions, Dry	156, 194
Onions, Green	158, 194
Onion Sprouts	176
Opo Squash	180
Oranges	59, 192
Oregano	131
Orlando Tangelos	48
Oroblancos	61, 192
Oyster Mushrooms	151

## 6 **P**

Packham Pears	
Papayas	
Parsley, Curly	131
Parsley, Italian	131
Parsley Root	
Parsnips	160, 195
Pasilla Chili Peppers	162
Passion Fruit	63, 192
Patterson Apricots	7
Pattypan Squash	180
Peaches	64, 192
Peaches, Dried	
Peanuts	

Pears 66, 192
Pears, Dried 27
Peas, Snap/Snow 161, 195
Pecans
Pepino Melons 68, 192
Peppers, Chili 162, 195
Peppers, Sweet 164, 195
Perfection Apricots7
Perfumed Quinces77
Perlette Seedless Grapes
Persian Melons 52
Persian/Tahiti Limes
Persimmons 69, 192
Pe-Tsai/Napa154, 194
Picnic Watermelons 85
Pineapple Guava 29
Pineapple Quinces
Pineapples 70, 192
Pineapples70, 192Pinkerton Avocados10
Pinkerton Avocados 10
Pinkerton Avocados10Pink Grapefruit33
Pinkerton Avocados10Pink Grapefruit33Pistachios56
Pinkerton Avocados10Pink Grapefruit33Pistachios56Pixie Mandarins48
Pinkerton Avocados10Pink Grapefruit33Pistachios56Pixie Mandarins48Plantains71, 192Plums72, 192
Pinkerton Avocados10Pink Grapefruit33Pistachios56Pixie Mandarins48Plantains71, 192Plums72, 192Plums, Dried27
Pinkerton Avocados10Pink Grapefruit33Pistachios56Pixie Mandarins48Plantains71, 192Plums72, 192Plums, Dried27Poblano Chili Peppers162
Pinkerton Avocados10Pink Grapefruit33Pistachios56Pixie Mandarins48Plantains71, 192Plums72, 192Plums, Dried27
Pinkerton Avocados10Pink Grapefruit33Pistachios56Pixie Mandarins48Plantains71, 192Plums72, 192Plums, Dried27Poblano Chili Peppers162Pomegranates74, 192Plorcini Mushrooms151
Pinkerton Avocados10Pink Grapefruit33Pistachios56Pixie Mandarins48Plantains71, 192Plums72, 192Plums, Dried27Poblano Chili Peppers162Pomegranates74, 192Porcini Mushrooms151Portabella Mushrooms151
Pinkerton Avocados10Pink Grapefruit33Pistachios56Pixie Mandarins48Plantains71, 192Plums72, 192Plums, Dried27Poblano Chili Peppers162Pomegranates74, 192Plorcini Mushrooms151
Pinkerton Avocados10Pink Grapefruit33Pistachios56Pixie Mandarins48Plantains71, 192Plums72, 192Plums, Dried27Poblano Chili Peppers162Pomegranates74, 192Plorcini Mushrooms151Portabella Mushrooms151Potatoes165, 195Prickly Pears75, 192
Pinkerton Avocados10Pink Grapefruit33Pistachios56Pixie Mandarins48Plantains71, 192Plums72, 192Plums, Dried27Poblano Chili Peppers162Pomegranates74, 192Porcini Mushrooms151Portabella Mushrooms151Potatoes165, 195Prickly Pears76, 192
Pinkerton Avocados10Pink Grapefruit33Pistachios56Pixie Mandarins48Plantains71, 192Plums72, 192Plums, Dried27Poblano Chili Peppers162Pomegranates74, 192Plorcini Mushrooms151Portabella Mushrooms151Potatoes165, 195Prickly Pears75, 192

## Q

Queen Crest Peaches	64
Quinces 77, 2	192

## R

Radicchio	168, 195
Radishes	169, 195
Rainier Cherries	22
Raisins, Dried	27
Raspberries	78, 192
Red Bananas	13
Red Beaut Plums	72
Red Butter Lettuce	146

Red Delicious Apples 5
Red Diamond Nectarines
Red Globe Grapes
Red Globe Radishes 169
Red Iceberg Lettuce
Red Jim Nectarines
Red Leaf Lettuce
Red Oak Leaf Lettuce
Red Perella Lettuce
Red Romaine Lettuce
Red Top Peaches
Reed Avocados
Rhubarb 170, 195
Ribier Grapes
Rich Lady Peaches
Rio Red Grapefruit
Romaine Lettuce
Roma Tomatoes
Rome Apples
Rosemary 131
Rouge Grapes
Round/Globe Tomatoes
Round Red Potatoes 165
Round White Potatoes
Royal Diamond Plums
Royal Tangors
Ruby Red Grapefruit
Ruby Red Graperiut
Ruby Seedless Grapes
Russet Potatoes
Rutabagas 171, 195
Папарадаз 1/1, 175

## S

Sage	131
Salad Mixes	172, 195
Salsify (Black and White)	173, 195
Sangria Lettuce	146
Santa Claus Melons	52
Santa Rosa Plums	72
Satsuma Mandarin	48
Savory	131
Savoy, Cabbage	102
Savoy, Curly Leaf, Spinach	175
Satsuma Mandarins	48
Scallopini Squash	180
Scotch Kale	138
Seckel Pears	66
Seedless Watermelons	85

September Red Nectarines 54
Serrano Chili Peppers
(Green and Red) 162
Shallots 174, 195
Shiitake (Oak, Chinese or
Black Forest) Mushrooms 151
Simka Plums 72
Smooth Cayenne Pineapples 70
Snap Peas 161, 195
Snow Peas 161, 195
Sorrel 131
Soybean Sprouts176
Spaghetti Squash 178
Spicy Sprouts176
Spinach 175, 195
Spring Lady Peaches 64
Spring Red Nectarines 54
1 0
Sprouts 176, 195
Sprouts 176, 195
Sprouts 176, 195 Squash, Hard-Shell 178, 195
Sprouts         176, 195           Squash, Hard-Shell         178, 195           Squash, Soft-Shell         180, 195
Sprouts       176, 195         Squash, Hard-Shell       178, 195         Squash, Soft-Shell       180, 195         Squash, Soft-Shell, Baby       90
Sprouts       176, 195         Squash, Hard-Shell       178, 195         Squash, Soft-Shell       180, 195         Squash, Soft-Shell, Baby       90         Star Fruit/Carambola       20, 191
Sprouts
Sprouts176, 195Squash, Hard-Shell178, 195Squash, Soft-Shell180, 195Squash, Soft-Shell, Baby90Star Fruit/Carambola20, 191Star Ruby Grapefruit33Stir-Fry Sprouts176
Sprouts176, 195Squash, Hard-Shell178, 195Squash, Soft-Shell180, 195Squash, Soft-Shell, Baby90Star Fruit/Carambola20, 191Star Ruby Grapefruit33Stir-Fry Sprouts176Straightneck Squash180
Sprouts       176, 195         Squash, Hard-Shell       178, 195         Squash, Soft-Shell       180, 195         Squash, Soft-Shell, Baby       90         Star Fruit/Carambola       20, 191         Star Ruby Grapefruit       33         Stir-Fry Sprouts       176         Straightneck Squash       180         Strawberries       79, 192
Sprouts176, 195Squash, Hard-Shell178, 195Squash, Soft-Shell180, 195Squash, Soft-Shell, Baby90Star Fruit/Carambola20, 191Star Ruby Grapefruit33Stir-Fry Sprouts176Straightneck Squash180Strawberries79, 192Sugraone Grapes35
Sprouts176, 195Squash, Hard-Shell178, 195Squash, Soft-Shell180, 195Squash, Soft-Shell, Baby90Star Fruit/Carambola20, 191Star Ruby Grapefruit33Stir-Fry Sprouts176Straightneck Squash180Strawberries79, 192Sugraone Grapes35Summer Bright Nectarines54
Sprouts176, 195Squash, Hard-Shell178, 195Squash, Soft-Shell180, 195Squash, Soft-Shell, Baby90Star Fruit/Carambola20, 191Star Ruby Grapefruit33Stir-Fry Sprouts176Straightneck Squash180Strawberries79, 192Sugraone Grapes35Summer Bright Nectarines54Summer Lady Peaches64
Sprouts176, 195Squash, Hard-Shell178, 195Squash, Soft-Shell180, 195Squash, Soft-Shell, Baby90Star Fruit/Carambola20, 191Star Ruby Grapefruit33Stir-Fry Sprouts176Straightneck Squash180Strawberries79, 192Sugraone Grapes35Summer Bright Nectarines54Summer Lady Peaches64Sunburst Tangerines48
Sprouts176, 195Squash, Hard-Shell178, 195Squash, Soft-Shell180, 195Squash, Soft-Shell, Baby90Star Fruit/Carambola20, 191Star Ruby Grapefruit33Stir-Fry Sprouts176Straightneck Squash180Strawberries79, 192Sugraone Grapes35Summer Bright Nectarines54Sunburst Tangerines48Sunflower Sprouts176

## T

Tamarillos	80, 192
Tamarinds	
Tangelos	48, 192
Tangerines	48, 192
Tango Lettuce	146
Tangors	
0	
Taro Root	2
8	
Taro Root	
Taro Root Tarragon	

Teardrop Tomatoes	83
Temple Tangors	48
Texas Brazo Blackberries	15
Thompson Seedless Grapes	35
Thyme	131
Tilton Apricots	7
Tomatillos 82,	192
Tomatoes 83,	192
Tommy Atkins Mangoes	50
Tudor Premium Red Grapes	35
Turban Squash	178
Turnip Greens	128
Turnips184,	195
Turnips, Baby	90

## V

Valencia Oranges	59
Van Dyke Mangoes	50

## W

Waldo Blackberries 15
Walnuts 56
Waterchestnuts 185, 195
Watercress 186, 195
Watermelons 85, 192
Whiteheart Breadfruit 18
White Lady Peaches
White Radishes 169
White Sapotes 86, 192
Winter Melons (Dong Qua) 187, 195
Woodear Mushrooms 151

## Y

Yellow Chili Peppers	162
Yellow Flesh Potatoes	165
Yellow Watermelons	. 85
Yellow Wax Beans, Snap	. 92
Yu Choy/Flowering Cabbage 188,	195
Yucas	195

## Z

Zahidi Dates	. 26
Zucchini Squash	180
Zutano Avocados	. 10

## **Instructions for Fresh Produce Manual on CD**

This CD contains PDF (Portable Document Format) files of each commodity found in the November 2002 edition of PMA's *Fresh Produce Manual*.

#### **License Agreement:**

Opening the package subjected you to the enclosed license agreement and will constitute use of the product according to the terms thereof.

#### You Will Need Adobe Acrobat:

You will need the free Adobe Acrobat Reader on your computer in order to access the files. If you do not have this program or need to upgrade your current version, please go to <u>www.adobe.com/</u> <u>prodindex/acrobat/readstep.html</u> and install it for free.

The free Adobe® Acrobat® Reader allows you to view, navigate, and print PDF files across all major computing platforms. Acrobat Reader is the free viewing companion to Adobe Acrobat 4.0.

If you already have Adobe Acrobat Reader, simply place the CD in your CD-Rom drive and close it. The program should launch automatically in about 20 seconds, and open to the Introduction page of Fresh Produce Manual on CD with a list of bookmarks on the left.

#### How to Select a Commodity:

The commodities are separated into two sections: a Fruit Section and a Vegetable Section. In each of these sections, there are PDF files named by the individual commodity. For instance, in the Fruit Section, you'll find information on watermelons, in the Vegetable Section, you'll find information on artichokes.

To select a commodity, click on the "+" sign to the left of the fruit or vegetable sections so it becomes a "-" sign, and then click on the fruit or vegetable of your choice. If the sign is already a "-" sign, just click on the fruit or vegetable of your choice.

Another way to select a commodity is to scroll through the pages using the page down or page up

keys on your keyboard. You have to select a folder or a commodity, or click somewhere on the page, to activate the page down and page up keys.

#### How to Change the Viewable Size of the Page

To change the viewable size of the page, go to the View menu option and select Zoom In to increase the size of the page, select Zoom Out to decrease the size of the page, and select Zoom To to select a specific magnification percent.

Another way to increase the size of the page is to select the "+" icon on your tool bar and click anywhere on the page. **Remember** to select the hand icon on the tool bar when you have finished increasing the page size.

#### How to Print One or More Pages

To print one page, click on the page you want to print, go to the File menu option, select Print, select Current Page, and click OK. If you know the page number(s) you want to print, go to the File menu option, select Print, select Pages From, enter the page range you want to print, and click OK. **NOTE:** If you don't select Current Page or Pages From and enter a range, the entire document will print.

#### How to Navigate Through the Document

To navigate through the document, scroll by selecting any bookmark on the left of the page or just click on a page and 1) use the up and down cursor keys on the keyboard, 2) use the right and left arrows on the tool bar, 3) use the page buttons on the bottom of the window, or 4) use the Page Up and Page Down keys on the keyboard.

Another way to navigate through the document is to select the Document menu option, select Go To Page, enter the page number you want, and click OK.

Copyright © April 2003 Produce Marketing Association • P.O. Box 6036 • Newark, Delaware 19714-6036 • USA Phone: +1 (302)738-7100 • Fax: +1 (302)731-2409

#### How to Search for a Commodity or Variety

To search for a commodity, scroll through the bookmarks on the left of the page and select the commodity of your choice. You can scroll by selecting any bookmark on the left of the page and using your up and down cursor keys, or the right and left arrows on your tool bar, or the page buttons on the bottom of the window, to navigate through the document.

To search for a commodity or a variety, select the Index bookmark on the left of the page, find the commodity or variety in the index, and note the page number. Then go to the Document menu option, select Go To Page, type the page number you want and select OK.

Another way to search for a commodity or a variety is go to the Edit menu option, select Find, type the text you are searching for and select Find. You can also use the binoculars icon on the tool bar to find an item.

#### How to Show or Hide the Bookmarks

To show or hide the bookmarks on the left of the page, go to the Window menu option and select the Hide Bookmarks option to hide the bookmarks, or select the Show Bookmarks option to show the bookmarks.

Another way to show or hide the bookmarks is to select the bookmark icon on the tool bar.

#### How to Show the Document on the Full Screen

To show the document on the full screen, go to the View menu option and select Full Screen. To show the menu bar again, press the Esc key once.

#### Troubleshooting

The entire document printed when I clicked on the page I wanted to print. You must select Current Page or Pages From and enter a page range to print a specific page.

*The screen sometimes jumps to another screen when scrolling.* Try changing the view method. Single Page view scrolls page by page. Continuous view scrolls with no page jumps. To change the view, go to the View menu option and select Continuous or Single Page.

Nothing happens when I use the Page Up and Page Down keys on the keyboard. You must click on a page in the document or select a bookmark on the left to activate the Page Up and Page Down keys.

#### **Contact Us**

If you have any questions about this product, or any other PMA product or service, please contact the PMA Solution Center. Call +1 (302) 738-7100 or e-mail <u>solutionctr@mail.pma.com</u>.

## LICENSE AGREEMENT PMA Fresh Produce Manual on CD

Opening of the enclosed CD by you or your agent signifies your acceptance of this agreement. If you do not accept this agreement, do not open the package. If the package is unopened, you may return the materials to PMA for a refund. This license agreement sets forth the terms and conditions of the license and the limited warranty for the enclosed material.

Copyright © April 2003 Produce Marketing Association

All rights reserved. This product may not be reproduced, transmitted in any form or by any means, electronic, mechanical, photocopying, recording, or otherwise, or stored in a retrieval system, without written consent of the Produce Marketing Association except as outlined in this license agreement. To do so is an infringement of the copyright law.

#### **License Grant:**

The customer does not receive title to the electronic educational material. The customer is granted a nonexclusive license to USE the electronic educational material subject to the restrictions and terms set forth in this License Agreement. The customer may print in part or in full, in unlimited quantities, the *Fresh Produce Manual on CD* for their company's use only, provided that it includes all notices and markings in or on the original.

#### The copyright and all other rights in the printed material shall remain with Produce Marketing Association.

#### **Restrictions:**

The customer may not remove or alter any proprietary notices, labels, or marks on the materials. The customer may not modify, translate, reverse engineer, disassemble, or decompile the materials. The customer may not translate or create derivative works based on the materials or merge it with another program.

The customer may not replicate the CD itself, or the files, except to place the files on one computer for viewing or printing for their company's use only. Company use does not include giving copies of the CD or the files to anyone outside the company, and does not include allowing anyone outside the company to re-produce the printed pages in any way.

#### **Termination and Transfer:**

Any failure to comply with the terms and conditions of this Agreement will result in immediate termination of this license. Upon termination of this license for any reason, the customer must discontinue use of the materials.

#### **Communication of License Agreement:**

The customer agrees to communicate the terms and restrictions contained in this License Agreement to all persons under his or her employment, direction, or control.

#### **Unauthorized Use and Compliance:**

The customer will use all reasonable efforts to see that employees, agents, assigns, or other persons under the direction or control of the customer abide by the terms and conditions of this License Agreement. The customer agrees to notify Produce Marketing Association of unauthorized use.

#### **Limitation of Liability:**

In no event shall Produce Marketing Association be liable to a customer for any special, indirect, incidental, or consequential damages arising from the use of the materials however caused and on any theory of liability.

Produce Marketing Association's liability shall in no event exceed the price actually paid by the customer for the use of the material. These limitations will apply even if Produce Marketing Association has been advised of such damages. The customer acknowledges that the license fee reflects this allocation of risk. Some states do not allow the exclusion or limitations of incidental or consequential damages, so the limitation or exclusion included in this License Agreement may not apply to particular customers.

#### Severability:

If any provision of this License and Limited Warranty Agreement is declared by a court of competent jurisdiction to be invalid for any reason, such invalidity shall not affect the remaining provisions.

#### **Governing Law and Jurisdiction:**

This Agreement will be governed by the laws of the State of Delaware. Venue shall be proper only in the courts in the State of Delaware. Customer hereby consents to such jurisdiction and venue.



Produce Marketing Association P.O. Box 6036 • Newark, DE 19714-6036 P: +1 (302) 738-7100 • F: +1 (302) 731-2409 www.pma.com