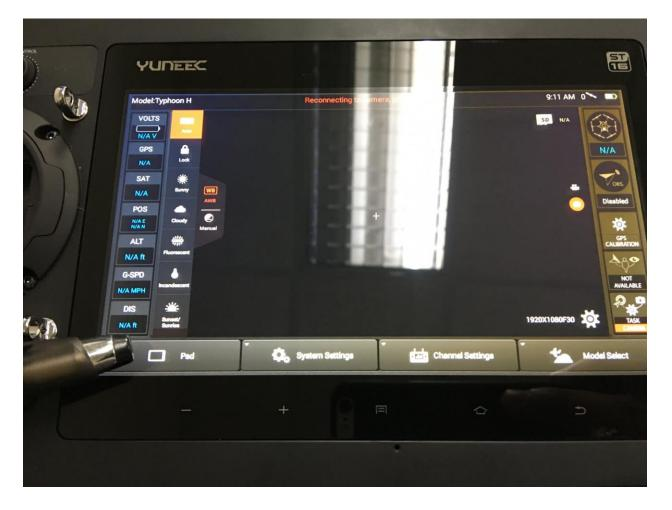
How Too Access The Telemetry Files On The Typhoon H

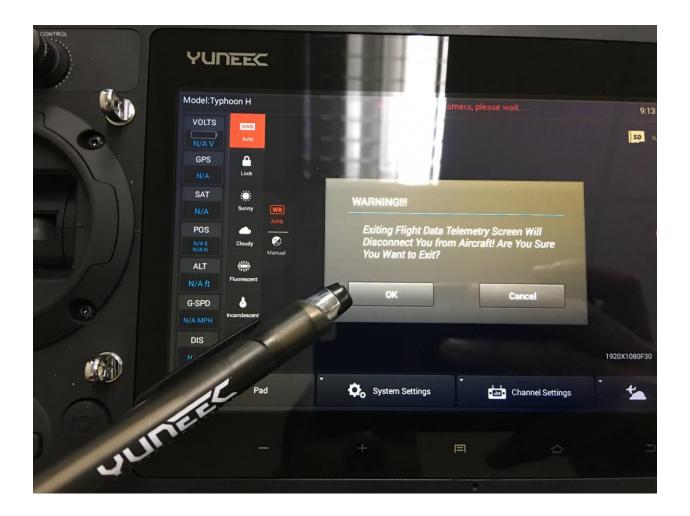
Flight logs are stored in transmitter and may be copied to SD card that is inserted on bottom of Tx.

To enter flight logs.




Go to pad.

Click OK



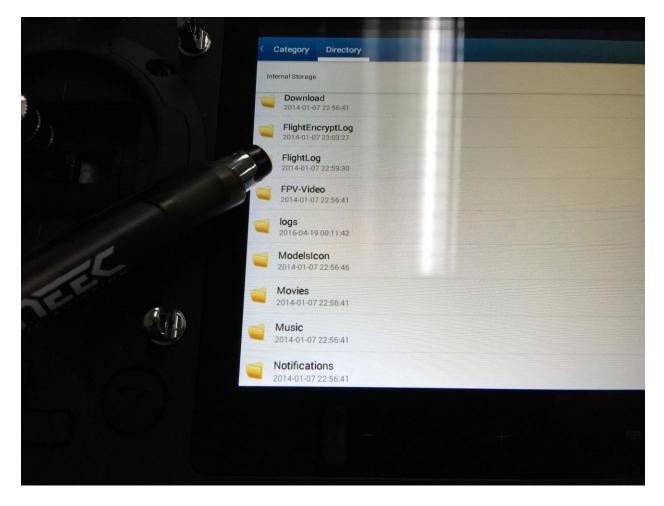
Press pad icon



File Manager



Flight Log



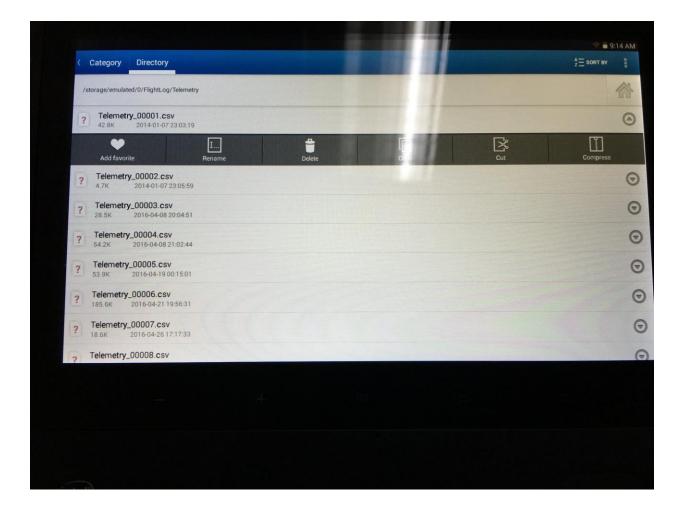
Telemetry

Category Directory		
/storage/emulated/0/FlightLog		
Remote 2016-05-25 14:05:57		
RemoteGPS 2016-05-12 16:02:33		
Telemetry 2016-05-12 16:02:33		

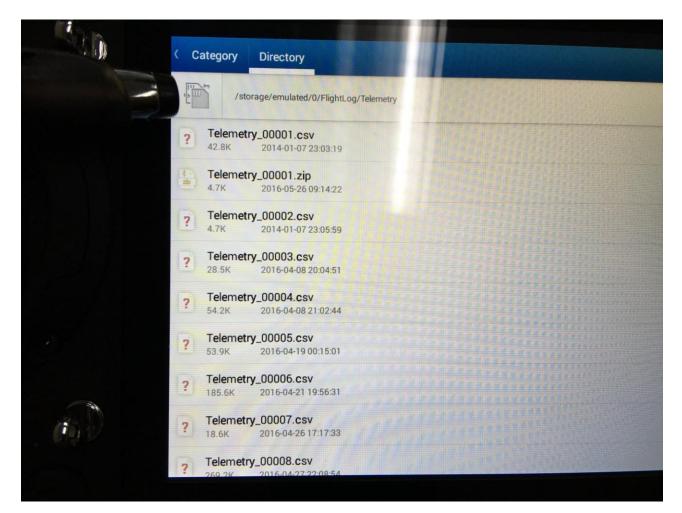
To copy a file select down arrow icon

< Category Directory	
/storage/emulated/0/FlightLog/Telemetry	
7 Telemetry_00001.csv 42.BK 2014-01-07 23:03:19	
7 Telemetry_00002.csv 4.7K 2014-01-07 23:05:59	
Telemetry_00003.csv 28.5K 2016-04-08 20:04:51	
Telemetry_00004.csv 54.2K 2016-04-08 21:02:44	
7 Telemetry_00005.csv	
201504-1910-1910	
Telemetry_00007.csv	
18.6K 2016-04-26 17:17:33	
? Telemetry_00008.csv 269.2K 2016-04-27 22:08:54	
? Telemetry_00009.csv 448.8K 2016.04.27.2325.07	

Copy File



When SD card is inserted in bottom of transmitter an SD card icon will appear. Tap on SD icon will switch back and forth from internal and external memory.



Telemetry copied to SD card.

