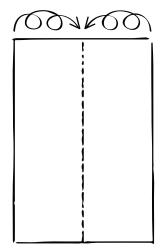
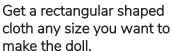
Mommy Eats Fried Grasshoppers

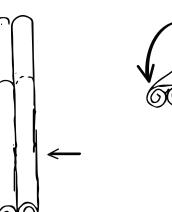
How to Make a Ragdoll or Ninja

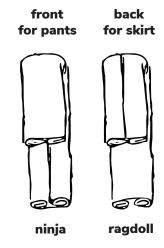




Roll the sides

in towards the middle.



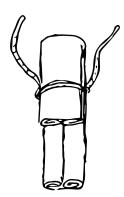


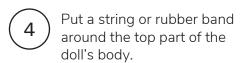


Fold the top part about a third of the way down.



You can fold down either side of the cloth.







Tie the string like a belt. This will become the head part of the doll.



(optional) Use a permanent marker to draw a face for your doll.







