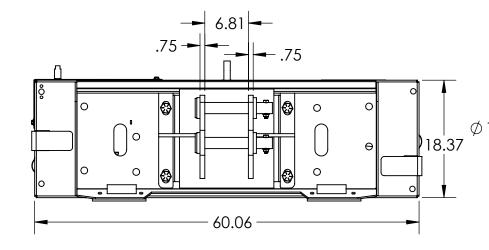
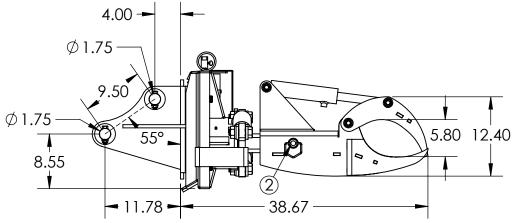
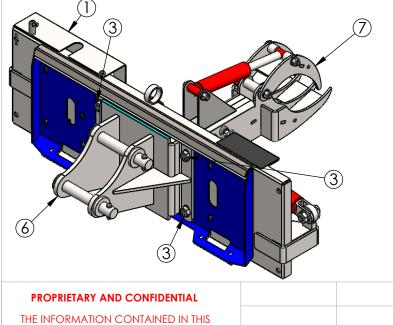
ITEM NO.	PART NUMBER	DESCRIPTION	QTY.
1	EZ-01-0001	STANDARD BASE	1
2	FA11197-01206	3/4" DIA 6-1/4"L STEEL HITCH PIN	1
3	FA15465	1"-8 x 3" GRADE 8 YELLOW ZINC HEX CAP SCREW	4
4	FA0166995	1"-8 GRADE F ZINC FINISH STEEL FLANGE TOP LOCK NUT	4
5	HDW-00-0035	COTTER PIN FOR 3/4" PIN	1
6	KOM-01-186	KOMATSU PC45 MOUNT ON BUMP OUT PLATE WITH PINS	1
7	RP-01-0003	POLE CLAW ASSEMBLY	1

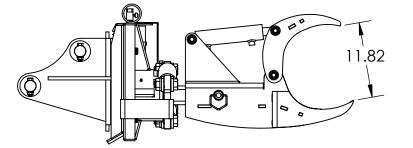






DRAWING IS THE SOLE PROPERTY OF EZ-SPOT-UR. ANY REPRODUCTION IN PART OR AS A WHOLE WITHOUT THE WRITTEN PERMISSION OF EZ-SPOT-UR IS PROHIBITED.

5



UNLESS OTHERWISE SPECIFIED:		NAME	DATE	EZ-SPOT-UR)
DIMENSIONS ARE IN INCHES	DRAWN	BEVAN	8/30/2021		EZ-SPUI-			•
TOLERANCES: FRACTIONAL± ANGULAR: MACH± BEND ± TWO PLACE DECIMAL ± THREE PLACE DECIMAL ±	CHECKED			TITLE: KOMATSU PC45 MOUNT ON STANDARD BASE				
	ENG APPR.							
	MFG APPR.							
INTERPRET GEOMETRIC	Q.A.							
TOLERANCING PER:	COMMENTS:							
MATERIAL				SIZE	SIZE DWG. NO. KOM-01-187-E - PC45 MOUNT ON STANDARD BASE WITH ROCK & POLE CLAW			
FINISH				Α				
DO NOT SCALE DRAWING				SCALE: 1:15 WEIGHT: 656.52		WEIGHT: 656.52 LBS	LBS SHEET 1 OF 1	
3			2			1		

NEXT ASSY

USED ON

APPLICATION

4