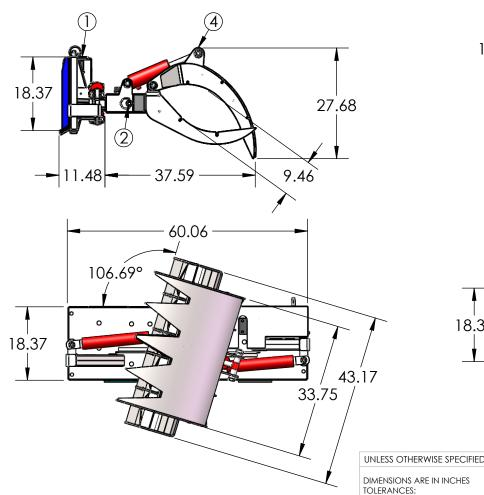
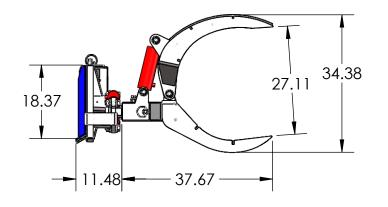
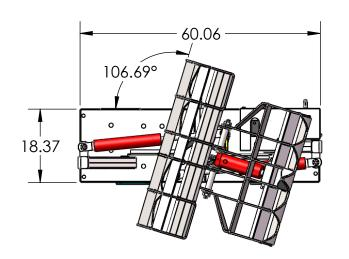
ITEM NO.	PART NUMBER	DESCRIPTION	QTY.
1	EZ-01-0001	STANDARD BASE	1
2	FA11197-01206	3/4" DIA 6-1/4"L STEEL HITCH PIN	1
3	HDW-00-0035	COTTER PIN FOR 3/4" PIN	1
4	RC-01-0003	ROCK & BRUSH GRAPPLE (EZ-0009)	1







						TOLERANCES:
	REVISIONS	FRACTIONAL± - ANGULAR: MACH± BEND ±				
REV.	DESCRIPTION		DA	TE	APPROVED	TWO PLACE DECIMAL +
Α	ADDED MORE DIMENSIONS		12/23	/2020	BEVAN	THREE PLACE DECIMAL ±
В	UPDATED THE DIMENSIONS & ADDED THE 3/4" PIN		1/6/2021		BEVAN	
PROPRIETARY AND CONFIDENTIAL						INTERPRET GEOMETRIC TOLERANCING PER:
						MATERIAL

THE INFORMATION CONTAINED IN THIS DRAWING IS THE SOLE PROPERTY OF
EZ-SPOT-UR. ANY REPRODUCTION IN PART OR AS A WHOLE WITHOUT THE WRITTEN
PERMISSION OF EZ-SPOT-UR IS PROHIBITED.

E 3/4" PIN	1/6/2	2021	BEVAN		
_ ,	., ., ., _			INTERPRET GEOMETRIC TOLERANCING PER:	
				MATERIAL	
NEXT ASSY		USED ON		FINISH	
APPLICATION				DO NOT SCALE DRAWING	

D:		NAME	DATE	
	DRAWN	BEVAN	11/13/2019	
	CHECKED			TITLE:
	ENG APPR.			
	MFG APPR.			
	Q.A.			
	COMMENTS:			
				CIZE

EZ-SPOT-UR

BRUSH GRAPPLE CONFIGURATIONS

SIZE DWG. NO.
RC-01-0004-B - BRUSH CLAW
CONFIGURATIONS

B B

SCALE: 1:24 WEIGHT: 881.47 lbs SHEET 1 OF 1

3

2