Charlie Munger

On inflation.... \$1.00 when Charlie was born is now only worth \$0.06. His net worth is estimated to be \$2,500,000,000. He was born in 1924. Has inflation has been bad for him?









Apple

1,752,596 Sq. Ft. \$1,000,000,000



Meta

1,343,825 Sq. Ft. \$800,000,000

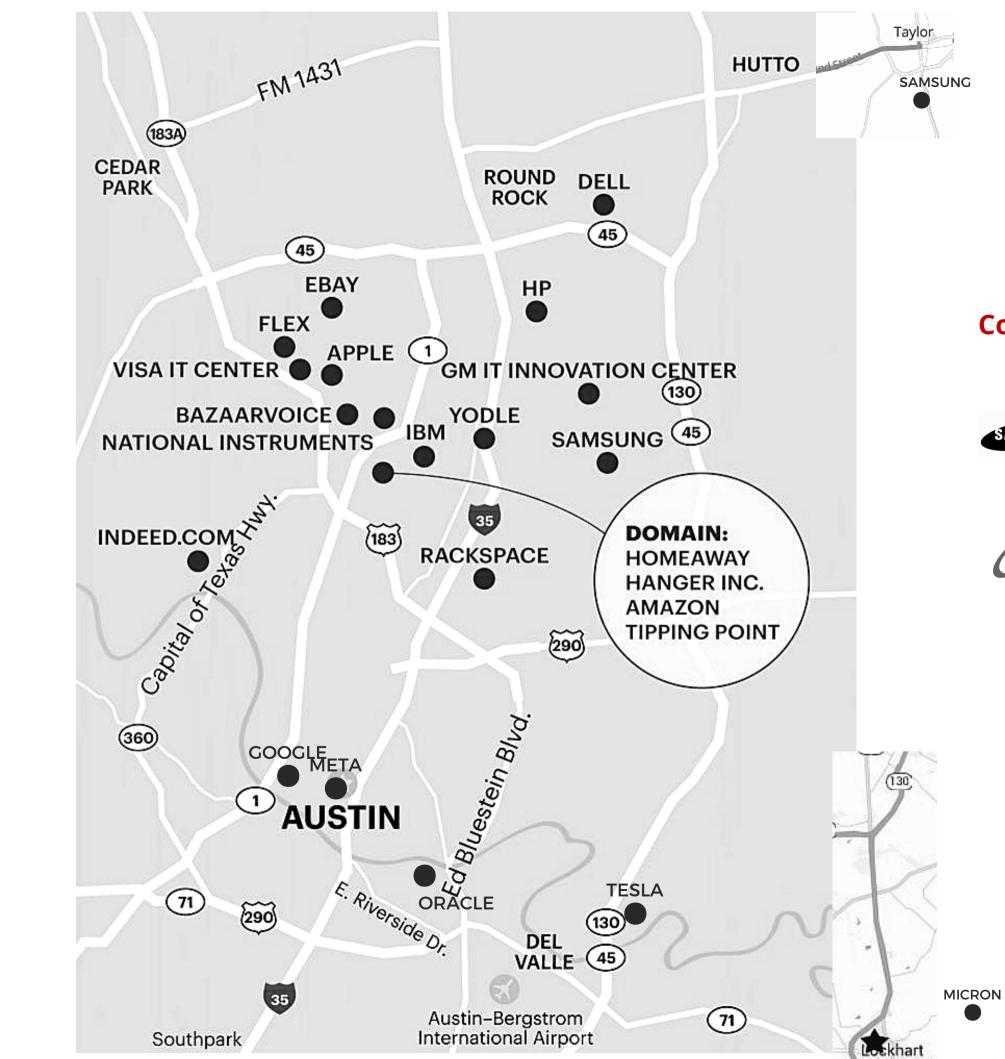




Tesla

503,595 Sq. Ft. \$250,000,000

Amazon503,595 Sq. Ft.
\$250,000,000





Coming Soon...

Samsung



15,000,000+ Sq. Ft. \$17,000,000,000



Micron

5,000,000+ Sq. Ft. \$40,000,000





78,550

JOBS POSTED RIGHT NOW ON INDEED IN AUSTIN

16,275

JOBS POSTED THAT ARE \$80K OR MORE...

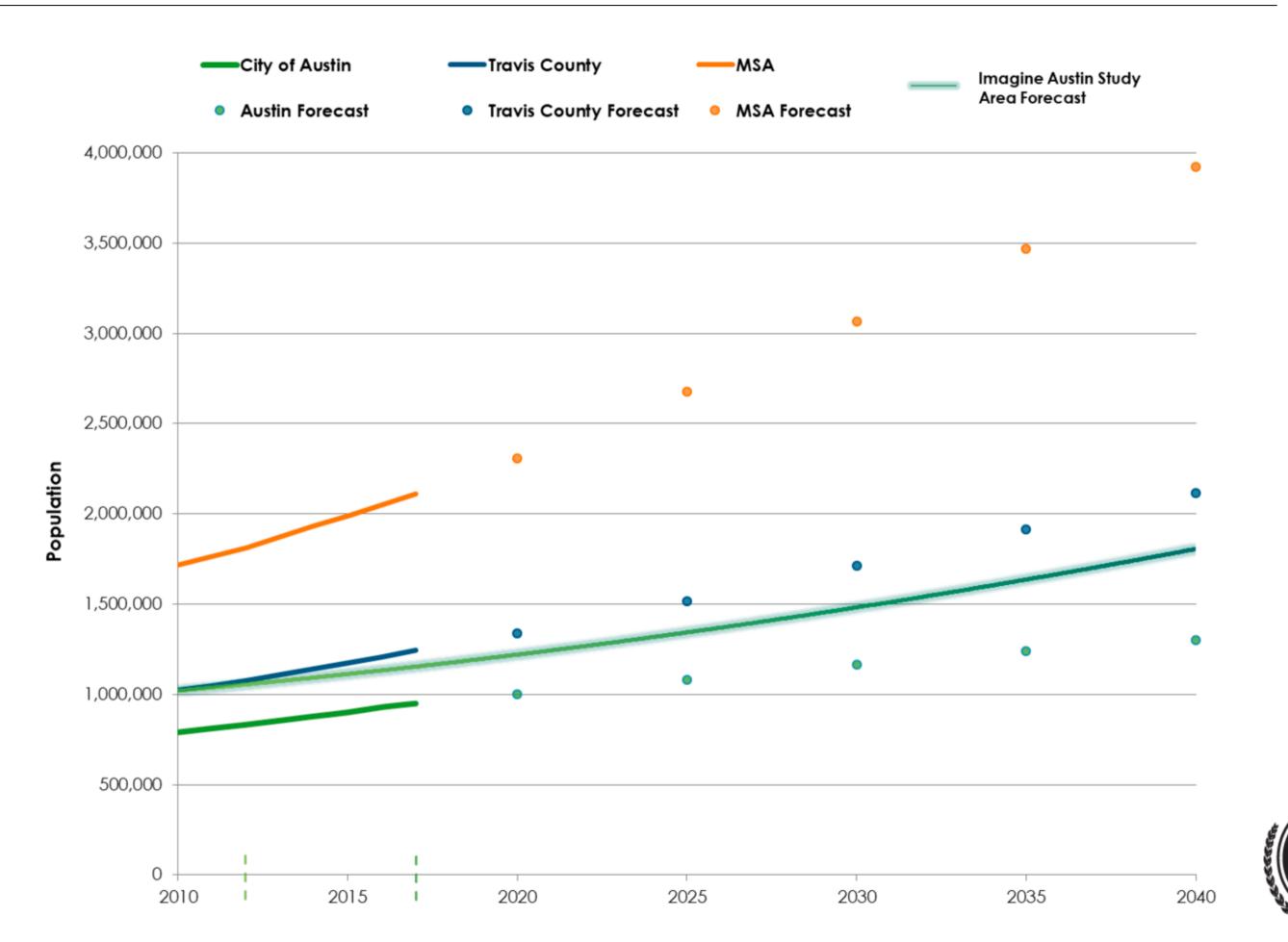




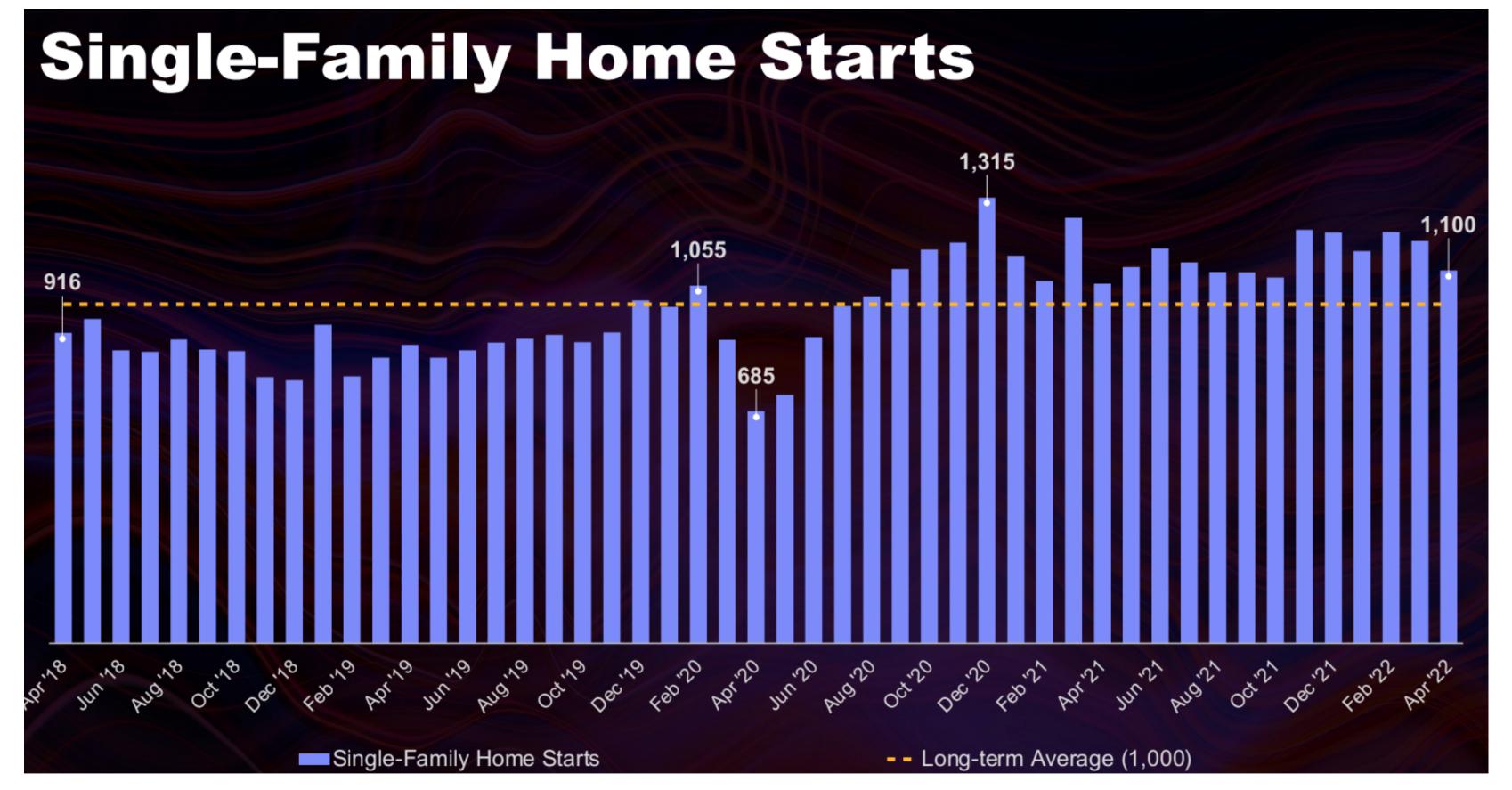




Austin's Continuous & Future Growth











The Thing About Inventory

The **gap between** single-family <u>home constructions</u> and <u>household</u> <u>formations</u> grew from 3.84 million homes at the beginning of 2019 to **5.8 million** homes as of the end of 2021.


- At the five-year average rate of housing starts and household formation, the gap would only widen.
- Assuming household formations continue at current 5-year average, the average rate of home completion would have to **triple** to close the gap in home completions and household formations in 5 to 6 years.







High demand drove the median home price up 22.4% year-over-year to \$624,000—an all-time record.



The median listing home price per square foot was \$348







The median listing home price in Austin, TX was \$620,000, trending up 24% year-over-year.



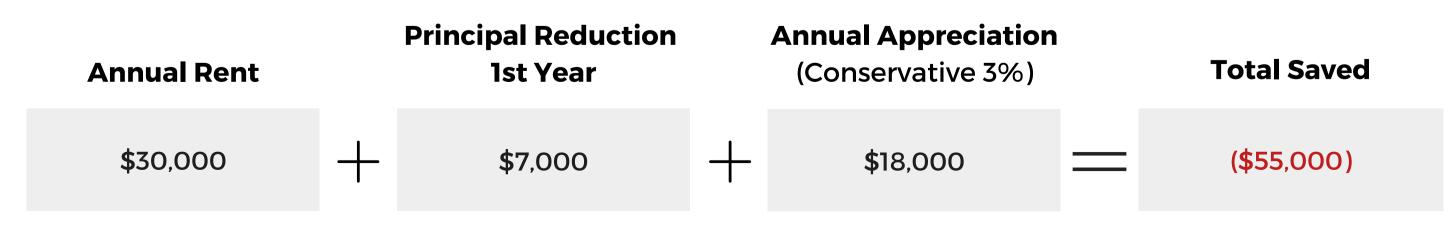
Should You Wait To Buy?

	Purchase Price	Rate	Estimated Monthly P+I	Annual P+I Savings
Buying Today*	\$600,000	6%	\$2,877.84	



How long
before you
buy?

\$600,000	5%	\$2,576.74	\$301.1 \$3,613.20
\$600,000	7 %	\$3,193.45	(\$315.67 \$3,787.32)







www.ByrneCareers.com