THE OTHER NINE



2015 Tarrant County Community Needs Assessment



Change is created by Challenge™

The numbers show that only people who need help with

substance use disorders



FIND THE HELP THEY NEED.

What happens to the other nine?

Just as there is no one way people become addicted to drugs or alcohol, there is no single answer for helping them find a long-term solution to managing their substance use disorder (SUD).

The Community Needs Assessment illuminates the human and financial toll of untreated SUD in Tarrant County.

ONE THING IS CERTAIN.

Finding better ways to help THE OTHER NINE is a mission that belongs to all of us.

SCOPE OF THE ISSUE

In Tarrant County, Texas

134,000

an estimated 134,000 individuals are in need of behavioral health care services for SUD.



13,400 of them will receive the care they need.

Out of 100 people who are dealing with a substance use disorder,

95% of individuals did not perceive a need for care,



THE ONE VS. NINE



WAITLIST OUTCOMES

61% could not be reached for services
5% no showed
5% started at a service level below their recommended level

withdrew request for services

had other reasons for not entering

had their screening expire and did not present for an updated screening



15%

21%

In 766 child welfare cases in which children were removed from their home, **65%** of the parents had an SUD compared to **35%** of removals where a SUD was not present.

THE OTHER NINE

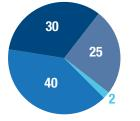
Accidental Deaths Due to SUD



77% SUD not involved 23% caused by SUD

Tarrant County Criminal DA

30,204 SUD related cases reached disposition.*



Alcohol Related

Marijuana Related

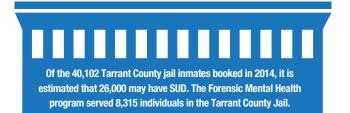
Dangerous Drug Related

* Offenses disposed of January 1, 2013 through April 15, 2014. SUD patients are seen more frequently in the hospital emergency room, at a rate of 2.97 visits to the 1.35 visits for patients without SUDs

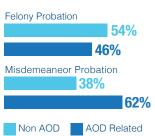


QQ

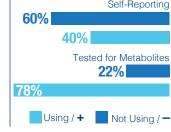
8,410 adults and 954 juveniles were arrested in Tarrant County in 2013 for drug related offenses.



Adult Probation with Alcohol/Drug Factors



Juvenile Probation
Alcohol/Drug Results
Self-Reporting



Of the 2,927 youth referred to Tarrant County Juveniles Services in 2014, 40% (1,158) reported currently using alcohol/drugs. Of the 685 youth detained or on supervision who received a drug test, 78% tested positive for drug metabolites.

"TOGETHER, WE ARE THE AGENTS OF CHANGE."

ACKNOWLEDGEMENTS

Challenge of Tarrant County acknowledges with gratitude the Leadership Council of the 2015 Community Needs Assessment.

Glen Whitley Tarrant County Judge

Lyn Willis Challenge of Tarrant County Board of Directors

Carey Cockerell Challenge of Tarrant County Board of Directors

Dee Anderson Tarrant County Sheriff

Wayne Carson Executive Director – ACH Child and Family Services

Judge Catalano Presiding Judge – F.A.I.P. Felony Alcohol Intervention Project

Michael Duffy Regional Director – SAMHSA

Patrick M. Flynn Director – TCU Institute Behavioral Research

Susan Garnett CEO - MHMRTC

Leighton Iles Director – Tarrant County Supervision and Corrections

Eric Niedermayer Executive Director – Recovery Resource Council

Todd Landry Executive Director – Lena Pope

Michael Steinert Assistant Superintendent of Student Support Services – FWISD

Vinny Taneja Director – Tarrant County Public Health

Patsy Thomas President – Mental Health Connection of Tarrant County

Randy Turner Director – Tarrant County Juvenile Services
Sharen Wilson Tarrant County Criminal District Attorney

Wayne Young Senior Vice President of Operations and Administration – JPS Health Network

















