

## Local Control and Accountability Plan

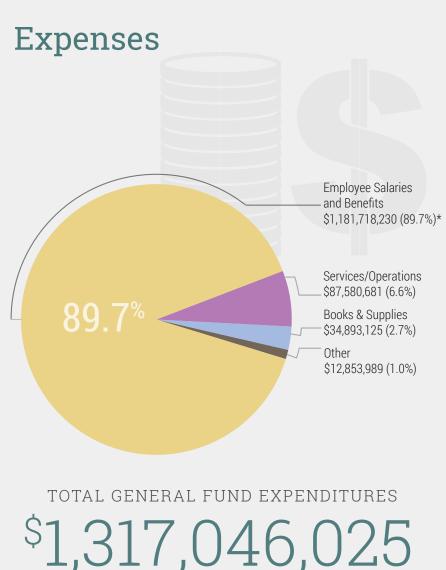
## **District Facts**

2nd Largest District in California

> 105,803 Students (2016-17 TK through 12)







\* Employee Salaries/Benefits are 96% of General Fund Unrestricted in 2016/2017

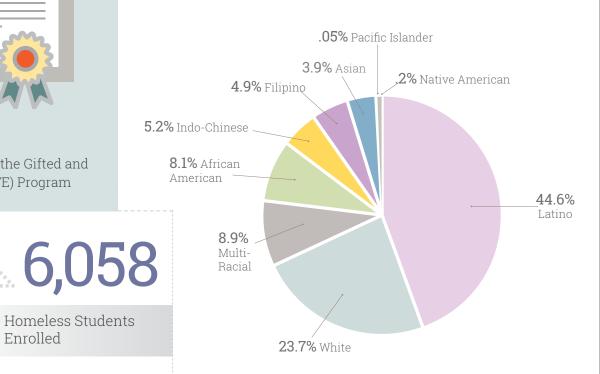


22,537

Students Designated for the Gifted and Talented Education (GATE) Program

Enrolled

Ethnic Diversity (students)

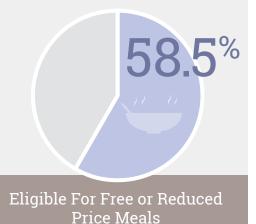


Students from Military Families



Students with Individual **Education Plans** 







## Stakeholder Engagement



Stakeholder input is aligned with California's Education Priorities combined with Top Local Priorities, resulting in Annual Goals, Actions & Expenditures.

### State Education Priorities:



- 1 Basic Services
- 2 Academic Standards
- 4
- 3 Parent Involvement



4 Student Achievement



5 Student Engagement



6 School Climate



7 Course Access



8 Other Outcomes

Each State
Priority
must be
addressed,
and is
grouped
as:

Conditions of Learning

Engagement
3. 6.

Pupil Outcomes
4. 8.

Informational Reports



22

Groups Involved



Over 400 Comments

Groups Include: AASD, ASB, Cluster Representatives, Community Members, CTEAC, DAC, DELAC, GATE DAC, LCAP Planning Team, LGBTQIA, OSS, OTBS, PARA, Parents, POA, Principals, PTA, SDEA, SpEd CAC, Students, Teachers

48
Cluster Meetings Held



GOAL #1



# Closing the Achievement Gap with High Expectations for All

EL RECLASSIFICATION RATE AT DISTRICT LEVEL:

ABC 12.1%

ACTUAL 14.4%

ELS MAKING AT LEAST ONE YEAR'S PROGRESS IN LEARNING ENGLISH AS MEASURED BY THE CELDT:

ONE YEAR+

EXPECTED

 $62.0^{\circ}$ 

ACTUAL

56.1%

ELS ACHIEVING PROFICIENCY IN ENGLISH AS MEASURED BY THE CELDT:



25.5<sup>%</sup>

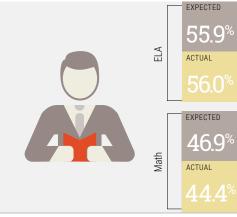
25.6

52.8

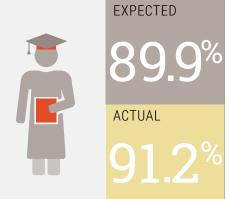
ACTUAL 42.8

EXPECTED

CALIFORNIA ASSESSMENT OF STUDENT PERFORMANCE AND PROGRESS (CAASPP):



HIGH SCHOOL GRADUATION RATE:



HIGH SCHOOL DROPOUT RATE:



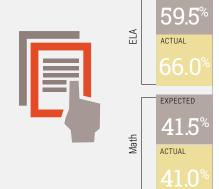
EXPECTED

3.6%

ACTUAL

3.4%

EARLY ASSESSMENT PROGRAM (EAP) RESULTS:



MIDDLE SCHOOL DROPOUT RATE (GRADE 8):



EXPECTED

0.13%

ACTUAL

0.01%

#### GOAL #1 ACTIONS AND EXPENDITURES (CONTINUED)

GOAL 1	SECTION 2—2017-18 ACTIONS	Total	Target (Focus Group)
1.1	Multiple Measures and Data	\$2,781,487	AS   SWD   GATE   AA   LA   EL
1.2	Support for Early Learning Programs	\$36,529,750	EL   FY   LI   GATE   SWD
1.3	Support for Student Access to High-Level Coursework Leading to Graduation	\$14,110,583	AS   SWD   AA   LA   EL   HY   LI   FY
1.4	Supplemental School Allocations for Multiple Levels of Support	\$27,550,085	EL FY LI
1.5	Additional Intervention and Student Support	\$5,686,124	AS   SWD   EL   FY   LI
1.6	Cultural Proficiency	\$275,000	AS   SWD   AA   LA
1.7	Additional Support for Students with Disabilities	\$309,129,799	SWD   EL   FY   LI
1.8	Additional Support for English Learners	\$23,189,885	EL
1.9	Additional Support for Foster and Homeless Youth	See Action 4.3	FY   HY
1.10	Additional Support for African American and Latino Students	\$2,294,725	AA   LA   LI

TOTAL GOAL 1 EXPENDITURES \$421,547,439

**GOAL** 



# Access to Broad and

AVAILABILITY OF STANDARDS ALIGNED INSTRUCTIONAL MATERIALS: (per annual Board resolution of sufficiency)

**EXPECTED** 

ACTUAL

COMPLETION OF 'A-G' COURSE SEQUENCE WITH GRADES OF C OR HIGHER:

**EXPECTED** 

ACTUAL

STUDENTS ON TRACK AFTER THEIR SECOND YEAR OF HIGH SCHOOL FOR THE DISTRICT COURSE SEQUENCE ('A G') INCLUDED IN DISTRICT GRADUATION REQUIREMENTS:



**EXPECTED** 

**ACTUAL** 

INCREASED ENROLLMENT AND PASSAGE RATES IN ADVANCED COURSEWORK (i.e., AP. IB. honors, and community college courses):



COLLEGE, CAREER AND TECHNICAL EDUCATION (CCTE) COURSE SEQUENCE COMPLETION (seniors passed 3 or more courses):



**EXPECTED** 

ACTUAL

PERCENTAGE OF STUDENTS EARNING D AND F GRADES



**EXPECTED** ACTUAL A. GRADE 6 B. GRADE 7 C. GRADE 8 D. GRADE 9 E. GRADE 10

F. GRADE 11

 $6.0^{\%}$ **G.** GRADE 12

PERCENTAGE OF GRADUATES EARNING A SEAL OF BILITERACY:



**EXPECTED** 

**ACTUAL** 

#### GOAL #2 ACTIONS AND EXPENDITURES (CONTINUED)

GOAL 2	SECTION 2-2017-18 ACTIONS	Total	Target (Focus Group)
2.1	Pathways to College and Career Readiness	See Multiple Actions	AS   SWD
2.2	Enriched and Enhanced Learning Opportunities	\$57,516,552	AS   GATE   EL   FY   LI
2.3	Aligned District Course of Study and Curriculum	\$1,004,802	AS
2.4	Instructional Resources and Materials	\$10,620,877	AS   EL   FY   LI
2.5	Additional Support for English Learners	See Action 1.8	EL
2.6	Instructional Programs and Services for Students with Disabilities	See Action 1.7	SWD

TOTAL GOAL 2 EXPENDITURES \$69,142,231

**GOAL** 



## Quality Leadership, Teaching and Learning

PERCENTAGE OF FULLY CREDENTIALED TEACHERS:

**EXPECTED** 

ACTUAL

100% 92.4%



RATE OF TEACHER MIS-ASSIGNMENTS:

**EXPECTED** 

ACTUAL

0.01%



ANNUAL PRINCIPAL CERTIFICATION THAT THE SCHOOL HAS AVAILABILITY OF STANDARDS ALIGNED INSTRUC-TIONAL MATERIALS, STUDENTS ARE ENROLLED IN A BROAD COURSE OF STUDY (as described in Education Code section 51210), AND TEACHERS PROVIDE INSTRUCTION ALIGNED TO THE CALIFORNIA STATE STANDARDS:

**EXPECTED** 

ACTUAL

in progress

California **EDUCATION** Code

#### GOAL #3 ACTIONS AND EXPENDITURES (CONTINUED)

GOAL 3	SECTION 2-2017-18 ACTIONS	Total	Target (Focus Group)
3.1	Acquire, Develop, and Retain Classroom Teachers, Certificated Support Personnel, and Site Administrators	\$470,406,184	EL   FY   HY   LI   AS   SWD   AA   LA
3.2	Develop Capacity of Beginning Teachers and Teachers in Need of Support	\$1,528,846	AS
3.3	District Systems to Develop Instructional Capacity	\$1,293,639	AS
3.4	Develop Leadership Capacity	\$1,832,461	AS   SWD   AA   LA
3.5	Professional Development - Standards, Instruction and Support	\$4,043,258	AS   SWD   GATE

TOTAL GOAL 3 EXPENDITURES \$479,104,388

GOAL #4



## Positive School Environment, Climate and Culture

SCHOOL CLIMATE SURVEY— SAFETY:

_W★	EXPECTED	ACTUAL
GRADE 5	N/A	81%
GRADE 7	65%	66%
GRADE 9	60%	61%
GRADE 11	66%	65%

SCHOOL CLIMATE SURVEY—CARING RELATIONSHIPS:

-	EXPECTED	ACTUAL
GRADE 5	N/A	61%
GRADE 7	38%	35%
GRADE 9	31%	27%
GRADE 11	39%	34%

SCHOOL CLIMATE SURVEY— HIGH EXPECTATIONS:

*		
	EXPECTED	ACTUAL
GRADE 5	N/A	62%
GRADE 7	56%	54%
GRADE 9	47%	42%
GRADE 11	50%	43%

SCHOOL CLIMATE SURVEY— MEANINGFUL PARTICIPATION:

***	,	
	EXPECTED	ACTUAL
GRADE 5	N/A	23%
GRADE 7	15%	15%
GRADE 9	13%	12%
GRADE 11	18%	13%

SUSPENSION RATE:



NUMBER OF EXPULSIONS:



EXPECTED

Finish my harnoverk.

71

STUDENT ATTENDANCE RATE:



**EXPECTED** 

96.6%

95.45%

CHRONIC ABSENTEEISM RATE:



**EXPECTED** 

7.2%

ACTUAL

 $10.72^{\circ}$ 

#### GOAL #4 ACTIONS AND EXPENDITURES (CONTINUED)

GOAL 4	SECTION 2-2017-18 ACTIONS	Total	Target (Focus Group)
4.1	Provide for Social and Emotional Needs: Counseling, Guidance, and Behavioral Support	\$52,924,272	AS   SWD   EL   FY   HY   LI
4.2	Provide for Student Health and Wellness	\$14,209,339	AS   SWD   EL   FY   LI
4.3	Additional Support for Youth in Transition	\$1,172,409	FY   HY
4.4	Youth Advocacy	\$848,857	AS   SWD   AA   LA   LGBTQIA   EL   FY   LI
4.5	School Support Staff and Resources	\$44,033,791	AS, EL
4.6	Healthy and Nutritious Meals	\$63,217,007	AS
4.7	Attractive, Clean, and Well-Maintained Schools	\$66,286,892	AS
4.8	Safe and Secure Schools	\$14,872,324	AS

TOTAL GOAL 4 EXPENDITURES \$257,564,890

# **GOAL #5**



# Family & Community Engagement with Highly-Regarded Neighborhood Schools

SCHOOL CLIMATE SURVEY— SAFETY:

J.		
	EXPECTED	ACTUAL
GRADE 5	N/A	81%
GRADE 7	65%	66%
GRADE 9	60%	61%
GRADE 11	66%	65%

SCHOOL CLIMATE SURVEY—CARING RELATIONSHIPS:

	EXPECTED	ACTUAL	
GRADE 5	N/A	61%	
GRADE 7	38%	35%	
GRADE 9	31%	27%	
GRADE 11	39%	34%	

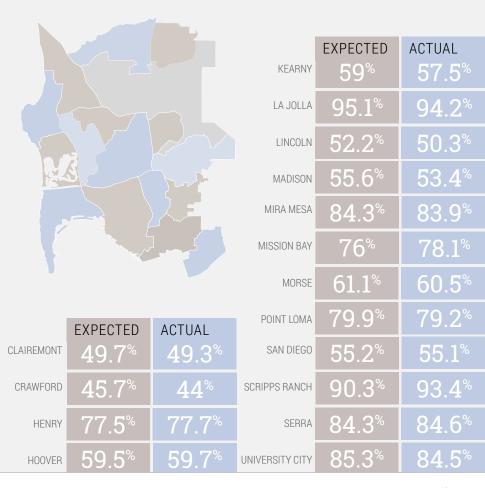
SCHOOL CLIMATE SURVEY— HIGH EXPECTATIONS:

*		
	EXPECTED	ACTUAL
GRADE 5	N/A	62%
GRADE 7	56%	54%
GRADE 9	47%	42%
GRADE 11	50%	43%

SCHOOL CLIMATE SURVEY— MEANINGFUL PARTICIPATION:

	EXPECTED	ACTUAL	
GRADE 5	N/A	23%	
GRADE 7	15%	15%	
GRADE 9	13%	12%	
GRADE 11	18%	13%	

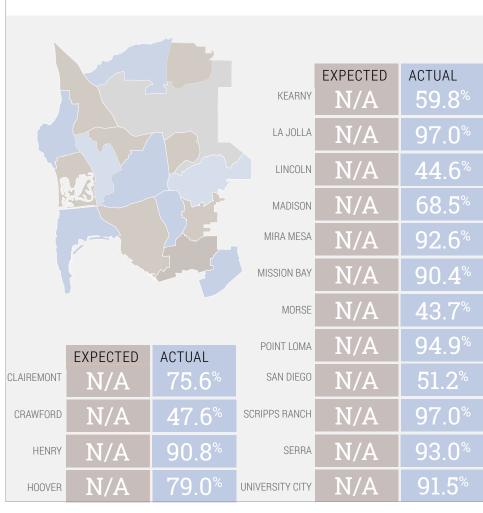
SCHOOL ENROLLMENT PATTERNS—NEIGHBORHOOD PARTICIPATION RATES:



## GOAL #5

## Family & Community Engagement with Highly-Regarded Neighborhood Schools

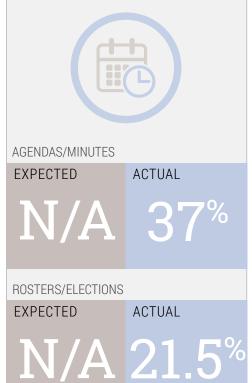
SCHOOL ENROLLMENT PATTERNS - CLUSTER ARTICULATION RATES:



PARENT OPPORTUNITIES FOR INPUT AND PARTICIPATION TO ENGAGE IN DESIGN THINKING SESSIONS AND TRAINING ON HIGH IMPACT HOME STRATEGIES



SCHOOLS WITH FUNCTIONAL
SCHOOL SITE COUNCILS (SSC) AS
EVIDENCED BY TIMELY ELECTIONS,
ROSTER SUBMISSIONS, AND
POSTING OF AGENDAS AND
MINUTES



#### GOAL #5 ACTIONS AND EXPENDITURES (CONTINUED)

GOAL 5	SECTION 2—2017-18 ACTIONS	Total	Target (Focus Group)
5.1	Meaningful Engagement and Participation	\$907,325	AS   SWD   LGBTQIA   LI   EL   FY   HY
5.2	Parent and Community Assistance and Support	\$1,294,258	AS
5.3	Translation and Interpretation Services	\$1,023,394	EL
5.4	Enrollment Options and Opportunities	\$778,983	AS
5.5	District Pathways	\$2,861,448	AS
5.6	Community Relations and Partnerships	See Action 1.10, 6.2	AS

TOTAL GOAL 5 EXPENDITURES \$6,865,409

**GOAL** #6



Well-Orchestrated Districtwide Support Services and Communications

Websites

3,000,000

VISITS

### Media Relations



#### Internal Communications

Employee Portal

535,000
hits per month







183%







**INCREASE** of total impressions on San Diego Unified's Facebook page posts (531,763)

**INCREASE** in San Diego Unified's daily Instagram followers (667)

INCREASE of engagement on San Diego Unified's Twitter feed (2,700)

INCREASE in views of San Diego Unified's Facebook page video content (10,632)

### External Communications



#### GOAL #6 ACTIONS AND EXPENDITURES (CONTINUED)

GOAL 6	SECTION 2-2017-18 ACTIONS	Total	Target (Focus Group)
6.1	Basic Services and Infrastructure	\$71,702,840	AS
6.2	Communications	\$1,504,438	AS
6.3	Operations in Alignment with Vision 2020 and LCAP Goals	See other Actions	AS

total goal 6 expenditures \$73,207,278

## 2017-18 Fiscal Transparency and Expected Service Improvement



California Law Mandates Local Control Funding Formula consisting of 3 tiers, with 2 tiers...



Targeting Disadvantaged Students...



Resulting in Increase or Improved Service of...

 Concentration Grant
 \$125,625,669

 Supplemental Grant
 \$125,625,669

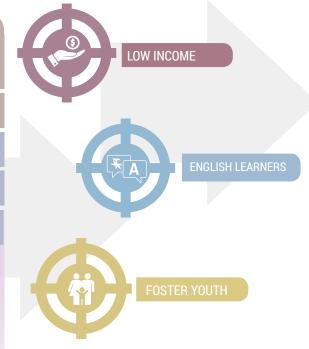
 Base Grant
 \$865,851,230

 Transfers In
 \$21,827,605

 Other Revenue
 \$194,442,567

 Federal Revenue
 \$93,859,716

 Total Revenue
 \$1,301,606,787



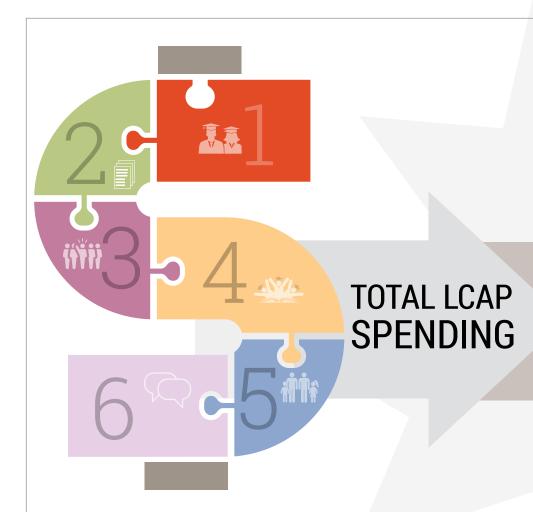
15.97%

2017-18

EXPECTED SERVICE IMPROVEMENT USING

\$125,625,669

IN TOTAL CONCENTRATION & SUPPLEMENTAL GRANTS



Total Budgeted 2017-18 LCAP EXPENDITURES\*

\$1,307,431,635

\*LCAP Includes Sources Other Than General Fund and Does NOT Include All General Funds (e.g. School Site Foundation and CA Clean Energy Jobs Act).

Abbreviations: 'a-g' (A series of courses required for admission to University of California), ALD (Academic Language Development), AMAO (Annual Measurable Achievement Objectives), AP (Advanced Placement), API (Academic Performance Index), AVID (Advancement Via Individual Determination), CAC (Community Advisory Committee), CASPP (California Assessment of Student Performance and Progress), CCCST (Common Core Cluster Support Teachers), CCSS (Common Core State Standards), CCTE (College Career and Technical Education), CELDT (California English Language Development Test), CYT (Children and Youth in Transition), DAC (District Advisory Council for Compensatory Education Programs), DELAC (District English Learner Advisory Committee), EAP (Early Assessment Program), EL (English Learner, ELAC (English Learner Advisory Committee), ELD (English Language Development), ELST (English Learner Support Teacher), ESL (English as a Second Language), FAIR Act (Fair, Accurate, Inclusive and Respectful Education Act (Senate Bill 48), FIT (Facility Inspection Tool), FY (Foster Youth), GATE (Gifted and Talented Education), Gr (Grade), GSA (Gay-Straight Alliance), IB (International Baccalaureate), IEP (Individualized Education Program (or Plan)), ILT (Instructional Leadership Team), ITSS (Integrated Technology Support Services), JROTC (Junior Reserve Officers Training Corps), K (Kindergarten), LCAP (Local Control and Accountability Plan), LCFF (Local Control Funding Formula), LGBTQ+ (Lesbian Gay Bisexual Transgender Questioning), LI (Low Income), LTEL (Long Term English Learner), NEP (National Equity Project), NGSS (Next Generation Science Standards), OLA (Office of Language Acquisition), PAR (Peer Assistance and Review), PBIS (Positive Behavioral Interventions and Supports), PLC (Professional Learning Community), Pre-K (Pre-Kindergarten), PTLW (Project Lead the Way), RHRA (Race/Human Relations and Advocacy), RTII (Response to Instruction and Intervention), SARC (School Accountability Report Card), SBAC (School Site Council), STEAM (Sc