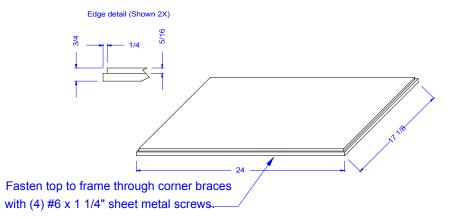


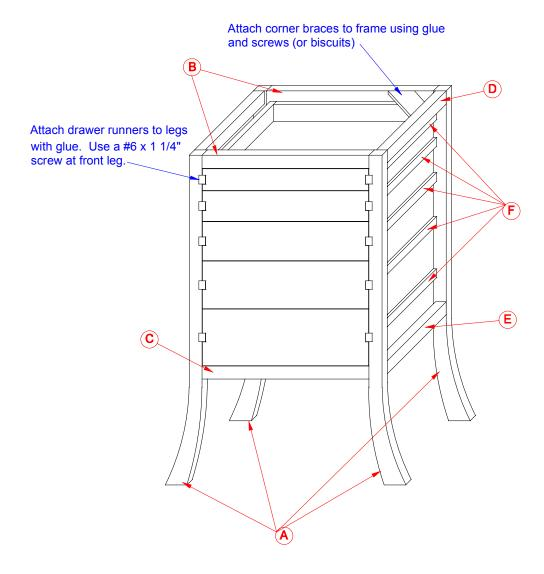
Construction Zone with Chris DeHut Project: Chest of drawers in Cherry and Maple



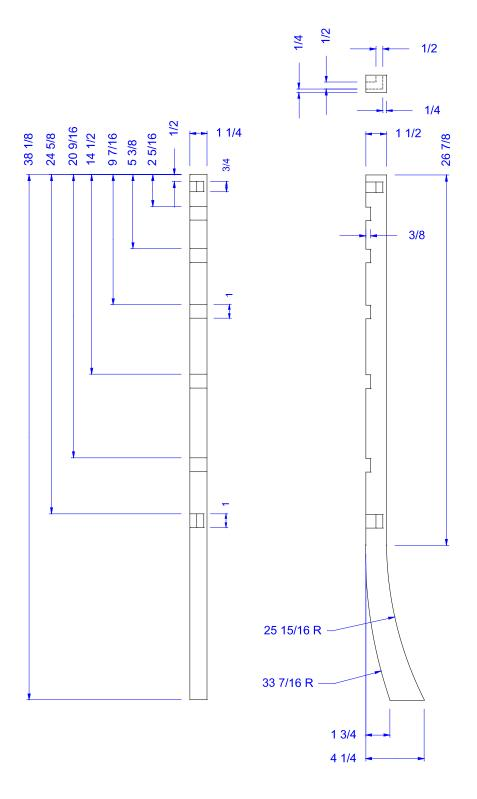
This document, and all other documents and materials are copyrighted materials. Distribution of these materials either in part or whole is a violation of Federal copyright law.

Copyright 2003, by SoftWerks International Inc. All rights reserved.

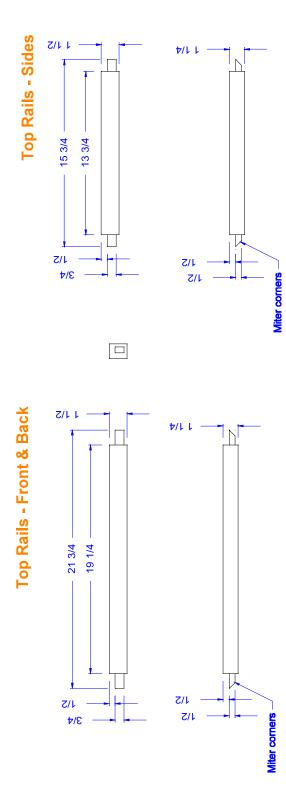




Legs Cherry



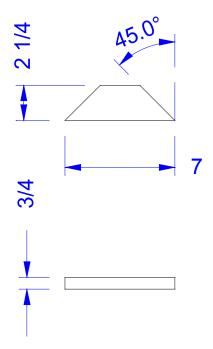
**Bottom Rails - Sides** 7/11 -**₺/↓↓** -15 3/4 - 13 3/4 -**⊅/**↓ Z/L Miter corners -**Bottom Rails - Front & Back** 7/11 -**⊅/**↓ ↓ 21 3/4 19 1/4 Z/L **⊅**/↓ · Miter corners -



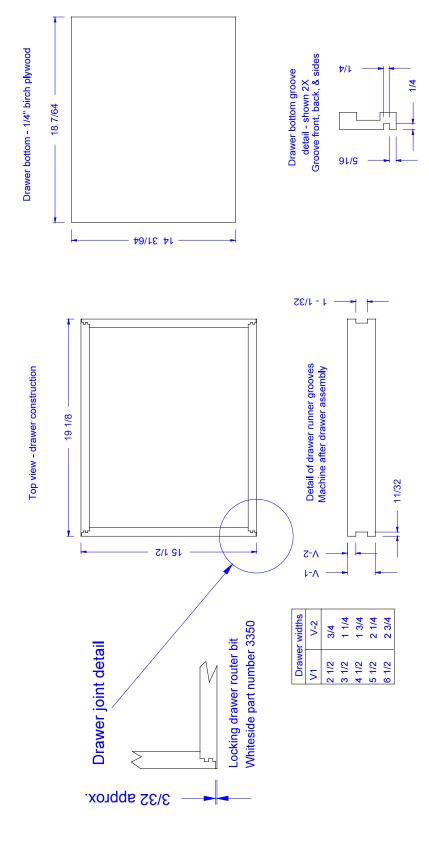
## Drawer runners Cherry



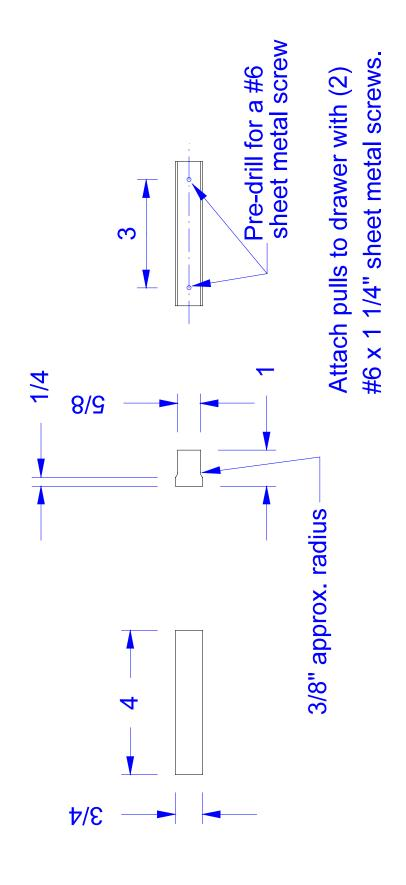
## 4) Corner braces Hardwood



Drawer Construction Maple



## Drawer pull detail Cherry



You will also need to purchase a sheet of 1/4" X 48" X 48" Birch plywood for the drawer bottoms.

	3/4" x 7" x 96" Birds Eye Maple	Drawer Side	Drawer Side	Drawer Back	Drawer Front	
	3/4" x 6" x 96" Birds Eye Maple	Drawer Side	Drawer Side	Drawer Back	Drawer Front	
//	3/4" x 5" x 96" Birds Eye Maple	Drawer Side	Drawer Side	Drawer Back	Drawer Front	
	3/4" x 6 3/4" x 96" Birds Eye Maple	Drawer Side	Drawer Side	Drawer Back	Drawer Front	
	,	Drawer Side	Drawer Side	Drawer Back	Drawer Front	

Top panel may be able to be constructed from these ends

