Conditional Probabilities

1. Use the table below to find each probability for a randomly selected employee:

EDUCATION AND SALARY OF EMPLOYEES				
	Under \$20,000	\$20,00 to \$30,000	Over \$30,000	
Less than high school	69	36	2	107
High School	112	98	14	224
Some College	102	193	143	431
College	13	173	245	431
a) Plemplovee has less	than a high school ad	So o	404	1200

$$\frac{107}{1700} = .0892 8.92/$$

b) P(employee earns under \$20,000)

c) P(employee earns over \$30,000 and has less than a high school education)

$$\frac{2}{12.90}$$
 = .0017 .17%

d) P(employee earns under \$20,000 and has a college degree)

f) P(employee has less than high school education | earns over \$30,000)

$$\frac{2}{\mu_{00}} = .0050 .5%$$



2. Use the table to find each probability for a randomly chosen student.

a)
$$P(\text{male}) = -6067 = 60.677$$

b) P(male or majors in Chemistry) P(MUC) = 91 + 55 - 35 111

			. 30	120
c)	P(majors in Physic	s male)		75%
	16			13/
	91176	= 17.67	1.	

GENDER AND COLLEGE MAJORS					
	Biology	Physics	Chemistry	Total	
Male	40	16	35	91	
Female	15	24	20	59	
tal	55	40	55	150	

3. Use the sample space {5, 6, 7, 8, 9, 10, 11, 12, 13, 14} to find the probability for a randomly selected #.

c) P(greater than 8 | less than 11)

$$\frac{2}{6} = \frac{1}{3} = .33\overline{3} = 33.\overline{3}\%$$
 $\frac{2}{2} = 1 = 100\%$

b) P(less than 10 | less than 13)

$$\frac{5}{8}$$
 = .625 = 62.5%

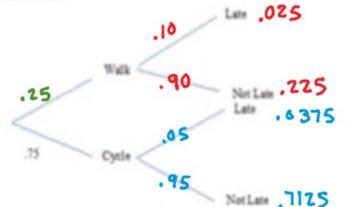
d) P(greater than 7 | greater than 12)



4. a) Complete the tree diagram below showing the appropriate probabilities.

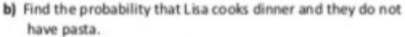
Maria travels to school either by walking or by bicycle. The probability she cycles to school is 0.75. If she walks, the probability that she is late for school is 0.1 and if she cycles, the probability that she is late for school is 0.05.





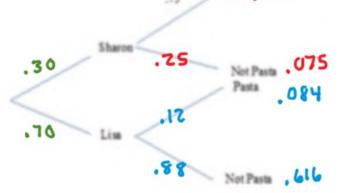
5. a) Complete the tree diagram below showing the appropriate probabilities.

Sharon and Lisa share an apartment. Sharon cooks dinner three nights out of ten. If Sharon does not cook dinner, then Lisa does. If Sharon cooks dinner the probability that they have pasta is 0.75. If Lisa cooks dinner the probability that they have pasta is 0.12.



c) Find the probability they do not have pasta.

d) Given that they do not have pasta, find the probability that Lisa cooked dinner.





ABCDEFGHITKLMNOPQRSTUVWXYZ

- The letters in the word AARDVARK are printed on square pieces of cardboard with one letter per card.
 The eight letters are placed in a hat and one letter is chosen at random. Find the following probabilities.
 - a) P(the letter chosen is a vowel | the letter falls in the first half of the alphabet)

$$\frac{3}{5} = .60 = 60\%$$

b) P(the letter falls in the first half of the alphabet | letter chosen is a vowel)

$$\frac{3}{3} = 1 = 100\%$$

Draw a tree diagram. Find each probability.

- 7. A softball game has an 80% chance of being canceled for a light drizzle and a 30% chance of being canceled for a heavy fog when there is no drizzle. There is a 70% chance of heavy fog and a 30% chance
 - a) Find the probability that the game will be canceled.
 - b) Find the probability there will be a light drizzle and the game will not be canceled.



Light Drizzle Heavy Fog Canceled Cancelad Created with Doceric

- 8. Given two events X and Y: Event X has probability \$\frac{5}{6}\$. If event X happens, then the probability of event Y is \$\frac{2}{6}\$.
 - a) Label each branch of this tree diagram with a probability. (Any probabilities that are not already stated can be figured out from the given information.)

Find these probabilities.

- b) P(not X) =
- c) P(Y | (not X)) =

5/6 /6 not X

- e) P(X and Y) =

- Y not Y 1 2
- Y not Y

c) $\frac{1}{24}$ $\frac{1}{24}$ $\frac{1}{4}$

- E) $P(x \cap Y) = \frac{5}{43} \cdot \frac{2}{5} = \frac{1}{3}$
- F) P(Not X n not Y) = 6 . 4 = 3 = 1

