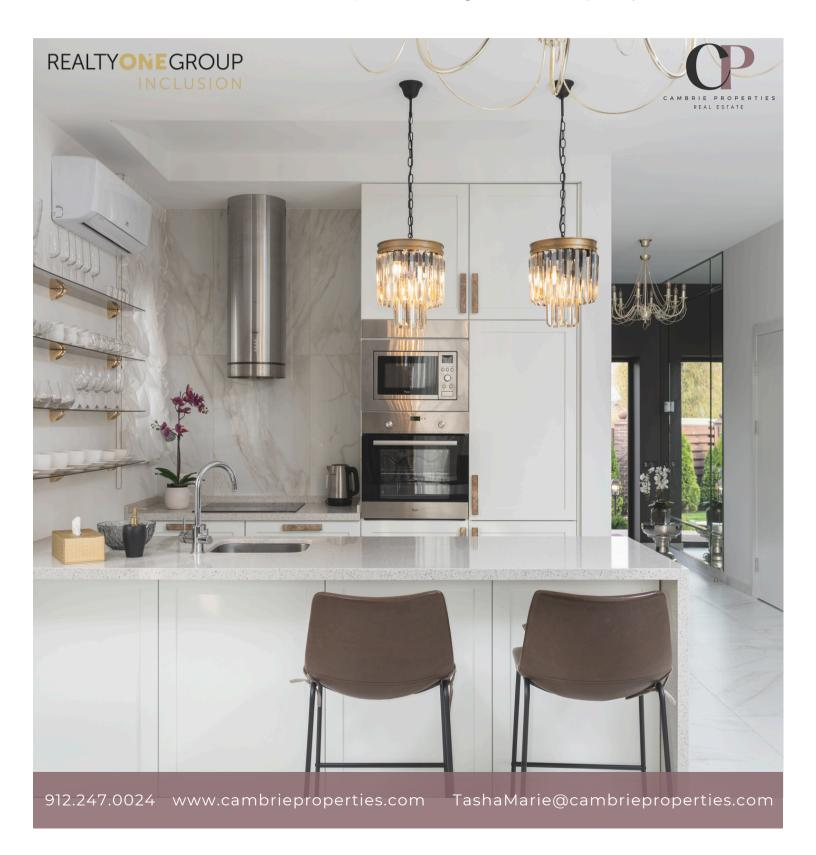
SELLER'S GUIDE

Essential Guide for Selling Your Property





One fact about selling a home is that the condition and appearance of the property can have a significant impact on its sale price and the amount of time it spends on the market. Homes that are well-maintained, clean, and staged tend to sell for more money and in a shorter amount of time than homes that are in poor condition or cluttered.



MEET YOUR REALTOR®



Tasha Warie Jett

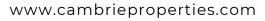
GA I SC REALTOR®

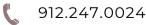


My name is Tasha Marie, and I am a passionate REALTOR® who loves to help clients find their dream home. With 5 years of experience in the industry, I have developed a deep understanding of the local market and pride myself on my ability to provide top-notch service to my clients. My approach is centered around building strong relationships with my clients and getting to know their unique needs and preferences. I am dedicated to providing personalized attention, excellent communication, and a commitment to ensuring a smooth and stress-free transaction. I am honored to be a part of your home selling journey and look forward to working with you!











TERMS TO KNOW

LISTING AGREEMENT

A contract between the seller and the real estate agent, which outlines the terms and conditions of the agent's services to sell the property.

EQUITY

The difference between the current market value of the property and the outstanding mortgage balance.

APPRAISAL

An estimate of the value of the property performed by a licensed appraiser to determine its fair market value.

HOME INSPECTION

A detailed examination of the property by a licensed home inspector to identify any potential issues that could affect the sale or value of the property.

CONTINGENCY

A condition that must be met in order for the sale to proceed, such as the buyer obtaining financing or the completion of a satisfactory home inspection

OFFER

A proposal to buy a property, including the price and terms of the sale.

CLOSING COSTS

Fees associated with the sale of the property, including title search, transfer taxes, attorney fees, and other expenses.

DISCLOSURE

The seller's obligation to disclose any known defects or issues with the property that could affect its value or safety.

TITLE

The legal right to own and sell the property, which is conveyed to the buyer at closing.

DEED

The legal document that transfers ownership of the property from the seller to the buyer.

UNDER CONTRACT

A stage in the sale process where the seller has accepted an offer, but the sale has not yet been finalized.

CLOSING

The final step in a real estate transaction where the buyer pays for the property and the seller transfers ownership.

HOME SELLING PROCESS

FIND A REAL ESTATE AGENT

Look for a professional agent who knows your area well and has experience selling homes similar to yours.

SET A PRICE

6

10

Work with your agent to determine a price that's in line with the market value of your home.

3 STAGE YOUR HOME

Clean and declutter your home to make it more appealing to potential buyers. You may also want to make minor repairs and consider hiring a professional stager to help you optimize your space.

UIST YOUR HOME
Once your home is ready for sale, your real estate agent will list it on multiple

websites and market it to potential buyers in your area.

MARKET YOUR HOME

Your agent will promote your home through advertising and networking.

Keep your calendar open to accommodate potential buyers and make your home available for viewings. Be sure to keep it clean and presentable for each showing.

REVIEW OFFERS

SCHEDULE SHOWINGS

As offers come in, work with your agent to review them and negotiate terms that are favorable to you.

8 SIGN A CONTRACT

Once you've accepted an offer, a legal contract is created between you and the buyer. At this point, the buyer will have a certain period of time to complete inspections and secure financing.

9 FINALIZE DETAILS

CLOSE THE SALE

As the closing date approaches, you'll need to prepare to move out and finalize any remaining paperwork. Your agent can guide you through this process and answer any questions you may have.

Congratulations! You've sold your home. On the closing date, the buyer will provide payment, and you'll transfer ownership of the property to them.

FIND A REAL ESTATE AGENT

Choosing a real estate agent whom you trust and feel comfortable with can be as challenging as finding your dream home. Given the significant investment involved, it's crucial to work with an agent who is as committed to the sale as you are.

With our experienced team of agents, you can feel confident that you're in good hands.

OUR EXPERTISE

Our agents possess industry knowledge that goes beyond what's available to the general public. This specialized knowledge can help you determine the ideal selling price and timing for your property, based on market trends and other factors.

NEGOTIATING SKILLS

With our team's collective experience and expertise, we can help you negotiate the best possible price for your home. Our agents know how to navigate complex negotiations to ensure that you get the best value for your investment.

PROFESSIONAL STANDARDS

Our agents are held to the highest standards of professionalism. They undergo regular training and compliance checks to stay up-to-date on changes in legal and administrative procedures. This ensures that you receive reliable and accurate guidance throughout the sales process.

CUSTOMER SERVICE

We believe that customer service is key. Our agents are committed to providing exceptional service and answering any questions or concerns you may have. We treat our clients with the same level of respect and care that we would want for ourselves.

DETERMINE A PRICE

PRICING

Pricing your home correctly is a critical component of the home selling process. If you list your property too high, you risk deterring potential buyers and prolonging the selling process. Conversely, pricing too low could result in leaving money on the table and not maximizing your return on investment.

HOW WE HELP YOU SET THE RIGHT LISTING PRICE

At our agency, we utilize our expertise in the local real estate market to help you set a reasonable and competitive listing price.

Our agents will conduct a comprehensive analysis of your property, taking into account factors such as location, condition, and market trends, to ensure that your home is priced appropriately.

With our guidance, you can feel confident that you are setting the optimal price to attract potential buyers and secure the best possible outcome for your sale.



STAGE YOUR HOME



Home staging makes a property look its best, emphasizing its best features, creating warmth and comfort, and making it look inviting and spacious. Staged homes photograph better, stand out more in listings and showings, leading to quicker sales and potentially higher selling prices. It creates a more attractive environment for potential buyers, increasing the likelihood of a successful sale.



HOME STAGING TIPS

- Style your home to allow potential buyers to envision themselves living there
- Declutter and depersonalize your home to create a neutral space
- Consider hiring a professional home staging company
- Invest in high-quality, professional photography for your listing
- Take the time to present your home in the best possible light to sell more quickly and for a higher price.

HOW TO STAGE YOUR HOME

DECLUTTER AND DEPERSONALIZE

Clear out any unnecessary items or personal belongings to make the space look larger and more appealing to potential buyers.

CLEAN AND REPAIR

Clean your home thoroughly and fix any visible damages, such as chipped paint or broken fixtures, to make the space appear well-maintained.

ENHANCE CURB APPEAL

First impressions are everything, so make sure the exterior of your home is tidy and inviting. Consider adding some potted plants, a fresh coat of paint, or new front door hardware.

REARRANGE FURNITURE

Create a functional flow by rearranging furniture and removing any oversized pieces that make rooms look cluttered.

USE NEUTRAL COLORS

Neutral colors create a blank canvas that allows buyers to envision themselves in the space. Consider painting walls or swapping out bold accessories for more muted tones.

LET IN NATURAL LIGHT

Open curtains and blinds to let in as much natural light as possible. This will make rooms feel brighter and more spacious.

STAGE EACH ROOM

Each room should have a clear purpose and be staged accordingly. For example, a spare bedroom can be staged as a home office or workout space.

ADD FINISHING TOUCHES

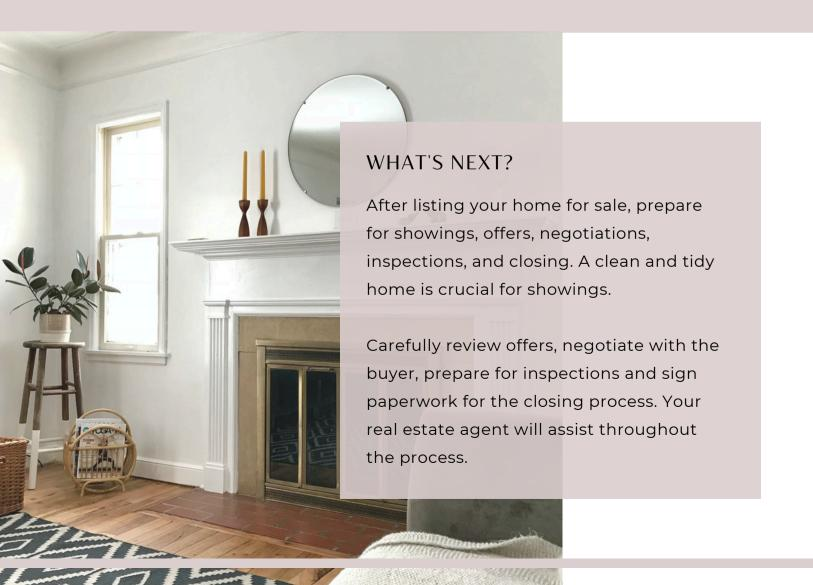
Small details can make a big impact. Consider adding fresh flowers, a decorative throw pillow, or a scented candle to create a warm and welcoming atmosphere.

LIST YOUR HOME

CONGRATULATIONS ON LISTING YOUR HOME FOR SALE!

Our real estate agents will utilize their network to increase visibility and reach the appropriate audience.

Additionally, we can provide a front yard sign to inform a passersby of your intentions to sell.



MARKET YOUR HOME



Marketing your home is about highlighting its best features and making it stand out to potential buyers. We will take the time to create a compelling listing and using social media and other marketing tools to increase the chances of selling your home quickly and at a good price.

MARKETING TIPS

- Highlight your home's best features:
 Make a list of the unique features
 and benefits of your home for your
 agent to use in the marketing
 materials.
- Write a compelling description: Your listing description should be engaging and descriptive. We will use descriptive language and paint a picture of what it would be like to live in your home.



PREPARE YOUR HOME FOR SHOWINGS

CHECKLIST

- Clean and declutter all rooms
- Vacuum carpets and mop hard floors
- Dust furniture and surfaces
- Make beds and fluff pillows
- Clean bathrooms and replace towels
- Make sure all light fixtures are working and replace any burnt-out bulbs
- Open curtains and blinds to let in natural light
- Set the thermostat to a comfortable temperature
- Remove any valuables or personal items
- Hide pet items and make arrangements for pets
- Put away any excess furniture or decor to create a more spacious feel
- Make sure the exterior of the house is clean and well-maintained



SCHEDULE SHOWINGS

Potential buyers will want to see your home, so it's important to prepare for showings. Creating a positive and welcoming atmosphere is key to a successful home showing.

By taking the time to prepare your home and make it look its best, you can increase your chances of making a good impression and finding the right buyer for your home.

You should also be prepared to be flexible with your schedule to accommodate showings.



FIRST IMPRESSIONS

The first impression is crucial. Make sure the exterior of your home looks inviting and well-maintained. This includes trimming the lawn, removing any clutter, and making sure the front door looks clean and welcoming.

CLEANLINESS

A clean home is essential. Make sure your home is spotless, from the floors to the bathrooms. Clean up any clutter or personal items to make your home look more spacious.

PETS

To ensure that potential buyers feel at ease during showings, it's a good idea to have your pets stay with a friend or family member, or take them for a walk during the showing. This will help create a welcoming environment and make it easier for buyers to focus on the features of your home.

REVIEW OFFERS

OFFERS

Once potential buyers start showing interest in your home, you may start receiving offers. It's important to carefully review each offer and consider factors such as the buyer's financing, contingencies, and proposed closing date.

NEGOTIATIONS

It's common for buyers to negotiate on price or other terms of the sale. Your real estate agent can help you navigate these negotiations and ensure that you're getting the best possible deal.

INSPECTIONS

After accepting an offer, the buyer will typically schedule a home inspection. It's important to prepare for the inspection by ensuring that your home is in good condition and addressing any potential issues.

SIGN A CONTRACT

UNDER CONTRACT

Being "under contract" means that you have accepted an offer from a buyer and have entered into a legally binding agreement to sell your property. During this time, the buyer completes inspections and secures financing. You're responsible for maintaining the property and resolving any issues. Once all contingencies are met, you move to the closing phase and transfer ownership to the buyer.



FINALIZE DETAILS




- During this step, the seller and buyer will work together to complete any remaining paperwork and ensure that all contingencies are met.
- This may include completing a final walk-through of the property and making any necessary repairs or adjustments.
- It's important for both parties to communicate openly and work together to resolve any outstanding issues before moving on to the next step.

CLOSE THE SALE

CLOSING - THE FINAL STEP

- You'll work with your real estate agent and the buyer's agent to complete necessary paperwork and resolve any outstanding issues.
- This may include completing repairs or upgrades that were agreed upon during negotiations.
- Once everything is in order, you'll meet with the buyer and closing attorney to sign paperwork and transfer ownership of the property.





WHAT YOU GET WHEN YOU WORK WITH US

- Professional Home Staging
- Complimentary Professional Listing Photography
- Pre Listing Inspection
- Strategically Price Your Home For A Fast Sale
- List Your home In Local And Surrounding MLS
- Hold Open House Showings At Your Convenience
- Distribute Your Listing To All Active Buyers In My Database And Agents In Our Office
- List Your Home On All Online Outlets Such As Zillow, Realtor.com etc.
- Provide You With Weekly Updates



RESOURCES

PROFESSIONAL CLEANING

Buenos Cleaning Services | www.buenoscleaningservices.com (912) 441-8679 PROFESSIONAL MOVING

Nicole Allen | American Moving and Storage | www.american-moving-storage.com (912) 398-3983

CLIENT TESTIMONIALS

Tasha was an absolute pleasure to work with. She was punctual, knowledgeable and professional. She guided me through my first home buying experience with ease. The entire process was smooth and seamless.

Tasha had the resources I needed when i needed them. I would definitely recommend her to anyone wanting to buy a home.

-N. George

Tasha made the process of selling our home so easy. She exceeded our expectations and even negotiated an offer over asking price. I can't say enough great things about Tasha and her professionalism. I'm looking forward to working with her again in the near future.

-A. Jackson

Tasha is an AWESOME agent!! She recently help my sister and I purchase our first home. She's very professional, patient, knowledgable, and extremely responsive. Tasha, we thank you for all your hard work and patience. Thank you for helping us find our first home.

-E. Mozee

Tasha made our dreams come true.
Our home buying process was so east and fast. She exceeded our expectations. I don't have exact words to express how lucky we were to have her on our side! I can't say say enough great things about her professionalism! Excellent human being. Thank you Tasha!

-M. Contreras

NOTES