

Accordant Utilisation Studies

Overview

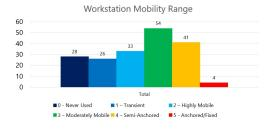




Utilisation Studies

We provide Services to:

- Architects
- Consultants
- Service Provides
- Direct to Clients





Adept Space and Utilisation Studies

In the 8 years Adept Space have been doing utilisation studies we have development a fist class reputation for delivering surveys far in excess of the client requirements and at a very economical model.

We can take a project from the very beginning, including meeting with a client to discuss the aims of the study. This allows us to ensure various things such as including the correct observations to obtain the desired output and to make sure we capture correctly any spaces which may be unique and important to the organization.

We will carry out an in-depth validation of each site included within the study, to ensure all General arrangement plans are up to date and we will make any adjustments necessary to the plans prior to the study commencing.

All of our Auditors are specially trained and where necessary can be security cleared.

All of the equipment and management needed to carry out the survey is provided by us, so a client can continue to concentrate on what is important to their business.

Conference & Training Rooms

Once an audit is carried out – we run an extremely in-depth analysis on the results, providing a report in the form of an Excel Document with many levels of filtering for

Contende & Hairing Rooms													
Day	Utilised %	08:00	09:00	10:00	11:00	12:00	13:00	14:00	15:00				
Monday	18.0%	0.0%	12.5%	18.8%	18.8%	12.5%	25.0%	31.3%	25.0%				
Tuesday	38.3%	0.0%	25.0%	37.5%	50.0%	50.0%	50.0%	62.5%	31.3%				
Wednesday	28.9%	0.0%	25.0%	50.0%	25.0%	37.5%	31.3%	43.8%	18.8%				
Thursday	17.2%	0.0%	6.3%	12.5%	12.5%	37.5%	31.3%	18.8%	18.8%				
Friday	11.7%	0.0%	0.0%	12.5%	31.3%	12.5%	12.5%	18.8%	6.3%				
Crand Total	22 00/	0.00/	13 00/	26 20/	27 59/	30.09/	30.09/	35.09/	20.09/				

the desired results to be detailed as per the specifics of each individual client. We also issue the RAW Data as standard, should anyone wish to use it for their own analysis and reports.

Included in this output will be a set of heatmaps, showing the hot and cold spot averages over the course of the study, highlighting areas which may or may not be utilised fully.

A high-level summary of all surveys is made to clients so they can benchmark against similar industries.

Post COVID

We have adjusted out process to meet the challenges of better understanding the client utilisation of their space in the current environment.



Utilisation Studies

Accordant Offers:

- Low set up effort
- Instant results
- Wi-Fi and Offline operations
- Easy to do ad-hoc surveys of small areas
- Flexible questions to best meet the current operations
- Alternative Questions for different location types
- Can be used for other surveys types
- Higher degree of Validation

Post Covid:

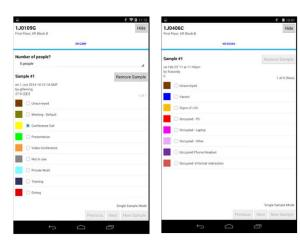
- Tag space or departments if restriction are still in place
- Tag Survey as Post Covid
- If Data is available include remote working / leave / personal at other locations in the summary output

Accordant

Adept Space have been working with CAD Management Ltd to develop a flexible survey tool which uses the latest technology available to deliver a cost-effective alternative to traditional survey methods and also reduces turn around time, allows more detailed questions and therefore more in-depth reports and analysis.

Functionality

The surveys are carried out using Android tablets, which are preloaded with all necessary plans and questions to capture the data to meet the client's objectives. The data is downloaded to our servers on a regular basis, so interim reporting is possible and once the final data is validated, reports can be issued in a matter of hours.







Utilisation Surveys

Reports

Reports are both detailed and visual to accurate information to support informed decision making. The following is just a small sample of the reports available

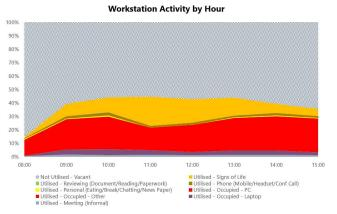
Output

- Pfd and Excel
- Instant results
- Details heat maps
- Advance Analytics
- Departmental Breakdown
- Copy of Raw data


Meating Usage




Daily Activity (Workstations)




Detailed Reports

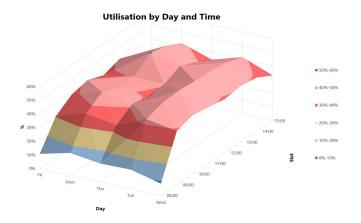




Heat Maps



Visual Results





Utilisation Studies

Summary Of Surveys

Adept Space have carried out studies globally across all sectors in the last 5 years

Survey Overview:

Surveys: 360

Buildings 586

• Floors: 1,833

Survey Points: 306,537

Observations: +15 million

	/							,/					A A	ite an	\$/			Jith Afric	» /	witzerland	<u>ه</u> /		
*01		. /	Stralia O	enmark fix	illand G	Study HC	We foul	ingold in	2/	and 143		<u>/</u>	CU100	"Sella"	Schad Sc	Jand Sir	Radole Sc	The Pill	eder St	veila)	//	/ /	/ 8 / 1
sector	10t3	/ Pi	3/4	E/ &	N (d	5/ /6	/ *i	NEW IN	716	and 12	10/	28r /11	4/4	5 / 4ª	5/ QC	50/51	10/50	5/ 54	54	witter J	pt/3	·/s	x/1
Accountants	3								1												2		
Architectural	8																				5	3	
Asset Management	1																				1		
Catering	2																				1	1	
Charity	5																				5		
Construction	3																1				1	1	
Consultancy	1																				1		
Drinks	2								1												1		
Education	19																				15	4	
Engineering	3																				2	1	
Entertainment	1																				1		
Fashion	1																				1		
Finance	99						2		1			1			5		11			1	71	6	1
Food	5																				3	2	
Government	18																				17	1	
Information	2																				2		
nstitution	2																1					1	
Insurance	9					2															7		
Internet	17										2										10	5	
Legal	11																				9	2	
Manufacturing	7																3		1		3		
Marketing	4																				4		
Иedia	64	2	1	2	1	1		1		1	1		2	2	4	1		3			27	15	
Medical	27								2												22	3	
Motoring	1																				1		
Pharmaceuticals	3								1													2	
Publishing	2																				2		
Real Estate	5																				5		
Recruitment	1																				1		
Research	5																				5		
Retail	10																				10		
Sport	1																				1		
Technology	6																1				5		
Telecoms	4																				4		
Transport	8																				7	1	
Utilities	6																				3	3	
Waste Management	2																				2		
	368	2	1	2	1	3	2	1	6	1	3	1	2	2	9	1	17	3	1	1	257	51	1

Excludes most South Africa, UAE & Zambia surveys as carried out by partner company in South Africa As of March 2021