

EXECUTIVE SEMI-DETACHED DOWNSIZING HOMES RIVERVIEW



 1264 SQUARE FEET TO 1547 SQUARE FEET

 DOUBLE CAR GARAGES

 SINGLE CAR GARAGES

 SINGLE CAR GARAGES

 B/12 ROOF PITCH

 PRE-CAST CONCRETE FRONT PORCH

 GLASS PANEL RAILINGS ON FRONT PORCH

 LECTRIC FORCED AIR FURNACE W/ HEAT PUMP/AIR

 VINYL & STONE EXTERIOR

 HIGH QUALITY INTERIOR FINISHES; PURCHASER'S SELECTION FROM ALLOWANCES

 LANDSCAPED LAWN FRONT & BACK

 PAVED DRIVEWAY



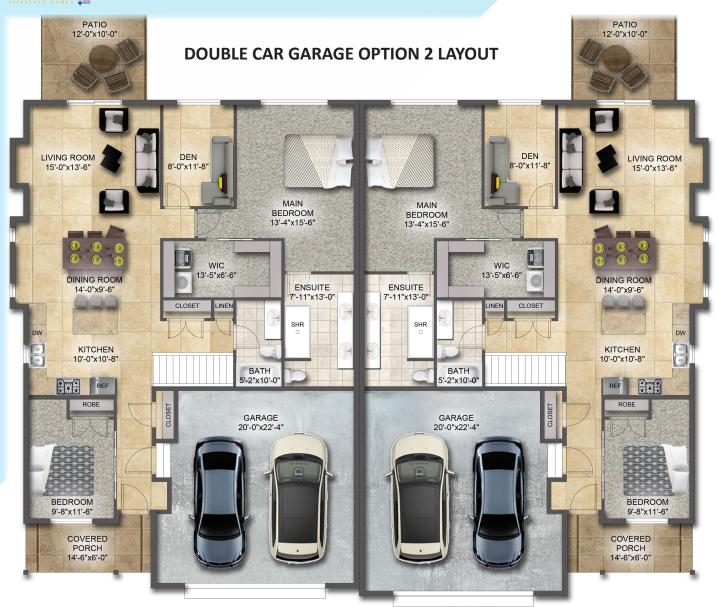
ZĢS

38' x 55' DOUBLE CAR GARAGE 1547 SQ FEET \$392,900.00



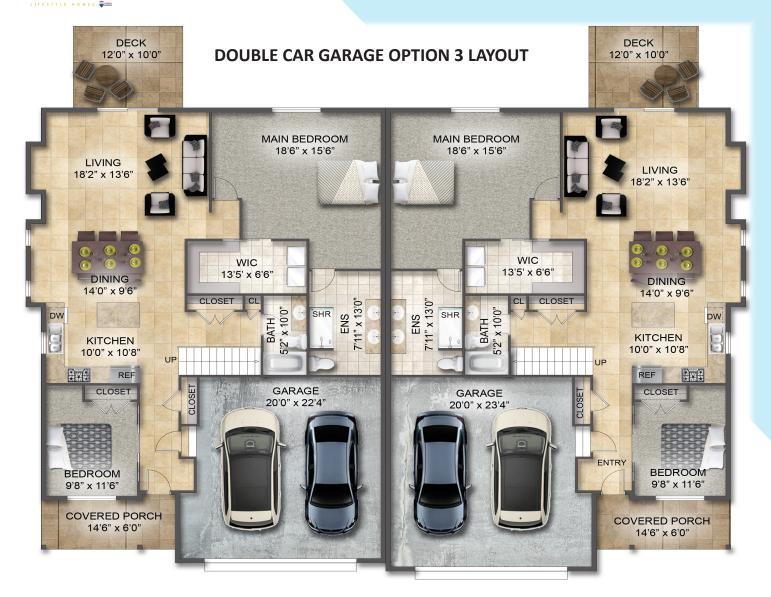


38' x 55' DOUBLE CAR GARAGE 1547 SQ FEET \$392,900.00





38' x 55' DOUBLE CAR GARAGE 1547 SQ FEET \$392,900.00







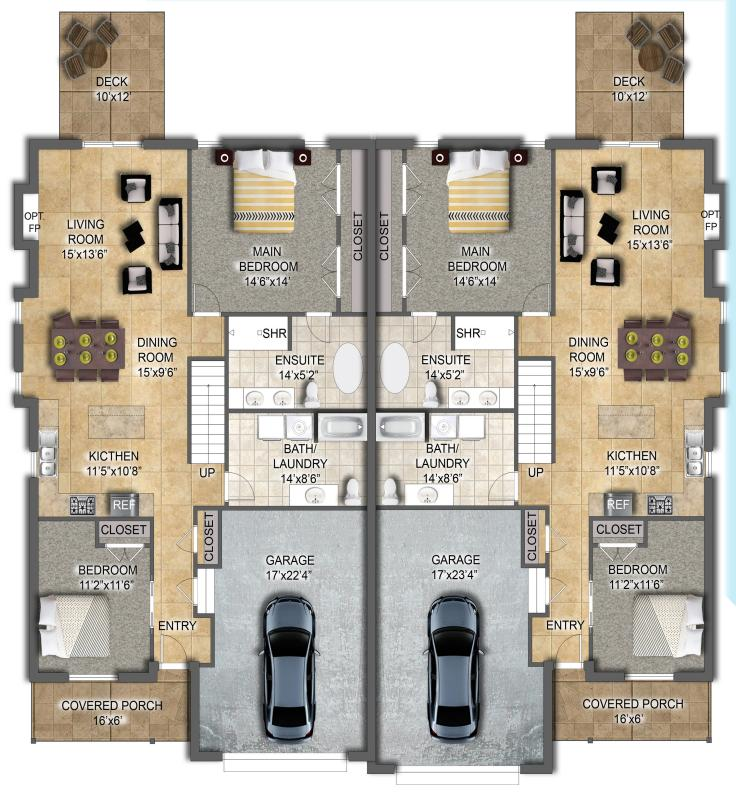
32' x 55' SINGLE CAR GARAGE 1350 SQ FEET \$383,900.00



Floor Plan May Include Upgrades for Illustration purposes; Measurements for rendering only; may not be exact

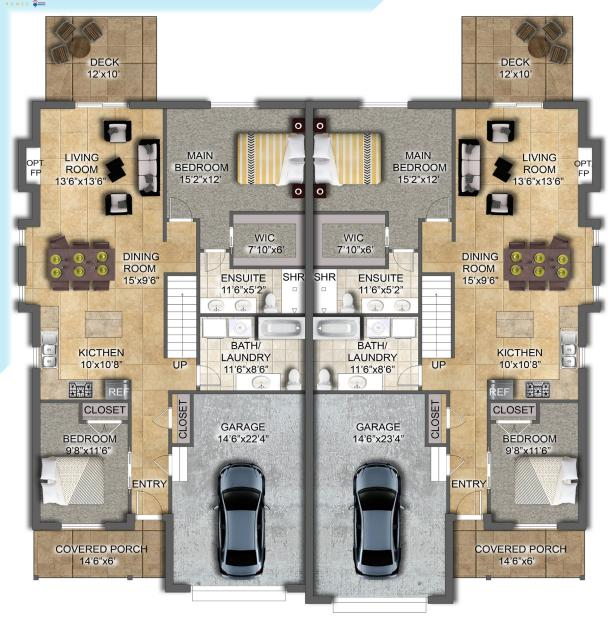


34' x 55' SINGLE CAR GARAGE 1416 SQ FEET \$386,900.00





30' x 55' SINGLE CAR GARAGE 1264 SQ FEET \$379,900.00





Plot Plan for Location only. Please check on availability of individual unit lots PLEASE NOTE: DUE TO INCREASING BUILD COSTS AND SHORTAGES OF SUPPLIES CAUSING MULTIPLE INCREASES, THESE PRICES ARE SUBJECT TO CHANGE - PLEASE VERIFY PRICE.









REALTOR® 506.227.7252 sally@forsterhomes.ca