


The Worldwide Leader in Compression Therapy







# COMPRESSION SOLUTIONS 2018

GRADUATED COMPRESSION SOCKS & HOSIERY FOR CHRONIC VENOUS DISEASE

# HOW TO ORDER

# HOW TO ORDER MEDICAL

Series Number 23 = COTTON (See individual pages for series number)	Compression Level 1 = 15-20mmHg 2 = 20-30mmHg* 3 = 30-40mmHg 4 = 40-50mmHg** 5 = 50-60mmHg**	<b>Product Style</b> C = Knee-high or Calf (See individual pages for available styles)	Size  ML = Medium Long (See individual pages for sizing)	<b>Gender</b> M = Men W = Women O = Open toe	<b>Color</b> 99 = Black (See individual pages for available colors)
23	2	C	ML	M	99

<sup>\* 18-25</sup>mmHg available in DIABETIC COMPRESSION SOCKS only

### To order Plus Calf with Grip-top or Pantyhose:

add "/P" after the color in the ordering code (860P for women only)

### To order Calf Style with Grip-top:

add "/S" after the color in the ordering code (see product pages for availability)

### To order Thigh with Waist Attachment:

add "/L" to indicate the Left leg or "/R" to indicate the Right leg after the color in the ordering code (500W and 860W only)

# To order TRAVERSE SOCKS and MERINO WOOL:

The digit for Gender is not used in the ordering code.

Example: 412CSM59 = TRAVERSE SOCKS, 20-30mmHg, Closed toe Calf, Size Small Medium, Color Red

# HOW TO ORDER WELL BEING

Series Number 120 = SHEER FASHION (See individual pages for series number)	<b>Product Style</b> N = Thigh-high (See individual pages for available styles)	Size A = Small (See individual pages for sizing)	<b>Color</b> 33 = Natural (See individual pages for available colors)
120	N	A	33

To order ATHLETIC RECOVERY SOCKS, PERFORMANCE SLEEVES, and MERINO OUTDOOR SOCKS:

Size is only one letter and the digit for Gender is not used in the ordering code.

**Example:** 421CL31 = MERINO OUTDOOR SOCK, 15–20mmHg, Closed toe Calf, Size Large, Color Olive

 $<sup>^{\</sup>star}$  40–50mmHg and 50–60mmHg available in NATURAL RUBBER only

# SIGVARIS DEALER PORTAL

The SIGVARIS Dealer Portal is your online location for securely ordering SIGVARIS products and managing your account. Place and track your orders, review order history, contact Customer Care, and much more at

sigvaris-online.com.

# **DEALER PORTAL BENEFITS**

24/7 access-order any time!

Three ways to securely place an order online: Catalog, Quick Entry or Order Upload

Access to order history and tracking

Shipping options including drop ship and easy access to an address table for quick shipment of reorders

Check your account balance and print invoices

Email sigvariscares@sigvaris.com and

you will receive your active account within one business day!



# SIGVARIS EDUCATION

SIGVARIS has several new and exciting educational opportunities for 2018 to help you get a leg up on leg health knowledge. These opportunities include online learning, webinars, and certified fitter in-services, as well as a basic or advanced course, in a city near you. Learn more at **sigvariseducation.com**.

# BECOME A SIGVARIS CERTIFIED FITTER!

Contact your Territory Manager

or call Customer Care at 1-800-322-7744, ext. 1

or email sigvariscares@sigvaris.com



# how to measure

# Please follow these instructions carefully to determine the correct size for different product styles.

Measurements should always be taken in the following order, and as soon after waking as possible when swelling is minimal.

### CALF STYLE

### Open/Closed Toe

- Measure the ankle circumference at the narrowest part of the ankle, above the ankle bone. Use the appropriate series sizing chart to determine if ankle is SMALL, MEDIUM, LARGE or X-LARGE. **Note: This should be your first measurement.**
- **2** Measure the calf circumference at the fullest part of the calf.
- Determine **the calf length** by measuring from the floor up to the bend of the knee. This measurement is taken on the outside of the leg.

# PANTYHOSE AND THIGH-HIGH STYLE

### Open/Closed Toe

- Measure the ankle circumference at the narrowest part of the ankle, above the ankle bone. Use the appropriate series sizing chart to determine if ankle is SMALL, MEDIUM or LARGE. **Note: This should be your first measurement.**
- **2** Measure the calf circumference at the fullest part of the calf.
- **3** Skip Step 3 (but refer to General Guidelines #6 below).
- 4 Measure the thigh at its widest circumference.
- 5 Determine **the leg length** by measuring from the floor up to the gluteal fold.
- 6 Determine **the hip circumference** by measuring the widest part of the hips.



Ankle circumference at narrowest part of ankle



Calf circumference at fullest part of the calf



Calf length from the floor to the right-angle bend of the knee



Widest circumference of the thigh



Leg length from the floor up to the gluteal fold



Circumference at the hip

### **GENERAL GUIDELINES**

- 1 Measurements should always be taken as soon after waking as possible, when swelling is minimal.
- **2** Measure against bare skin, not over clothing.
- The measuring system is based on having the foot flat against the floor and the calf or leg at a right angle to the foot (see above images for examples).
- 4 Measurements should be taken by pulling the tape around the leg so that it is snug but not constricting.
- **5** Length measurements should be taken from the ground up.
- Take all measurements, even if the patient only requires calf-length products, as the patient might decide at a later date to purchase additional styles.


# WHY SIGVARIS?

Our objective is to produce the best compression garments to enhance our customers' health and quality of life. We are dedicated to helping legs look and feel their best. Using the world's premium yarns, we have spun ourselves into the worldwide leader in graduated compression socks and hosiery by embracing our core beliefs of QUALITY, COMFORT, FIT and INNOVATION. Staying true to these values, we are continuing our efforts by expanding our business to help more patients with various edemas.









SIGVARIS, PFS<sup>2</sup>, and Sensinnov are registered trademarks of SIGVARIS AG, CH-9014 St.Gallen/Switzerland, in many countries worldwide. © Copyright 2018 SIGVARIS, Inc. It Stays is a trademark of KIOUS, O.H. Lycra is a registered trademark of INVISTA. Supima is a registered trademark of the Supima Association of America Corporation.

NILIT is a registered trademark of Nilit. All rights reserved. dri*release* and FreshGuard are copyright ©2018 dri*release*. dri*release* is an Optimer Brands company. All Rights Reserved.

Sim-Slide and Magnide are registered trademarks of Arion Holding B.V.

# SIGVARIS MEDICAL

	SERIES	PAGE	COMPRESSION LEVELS	STYLES
RS	COTTON (230)	6	20–30mmHg 30–40mmHg	closed toe: calf, calf w/grip-top, thigh-high w/grip-top open toe: calf, thigh-high w/grip-top
L FIBEI	CUSHIONED COTTON (360)	8	20–30mmHg	closed toe: calf
NATURAL FIBERS	SEA ISLAND COTTON (220)  ZURICH COLLECTION	10	20–30mmHg	closed toe: calf
_Z 	ALL-SEASON MERINO WOOL (240) ZURICH COLLECTION	12	20–30mmHg	closed toe: calf
	ALLURE (710) (for women only)	14	15–20mmHg 20–30mmHg	closed toe: thigh-high w/grip-top, pantyhose
SHEER	EVERSHEER (780) (for women only)	16	15–20mmHg 20–30mmHg 30–40mmHg	closed & open toe: calf, thigh-high w/grip-top, pantyhose, maternity pantyhose
	MIDSHEER (750) (for women only)	18	20–30mmHg	closed toe: calf, thigh-high w/grip-top, pantyhose
	SOFT OPAQUE (840) (for women only)	20	15–20mmHg 20–30mmHg 30–40mmHg	closed toe: calf, calf w/grip-top, thigh-high w/grip-top, pantyhose, maternity pantyhose open toe: calf, thigh-high w/grip-top, pantyhose
OPAQUE	SELECT COMFORT (860)	22	20–30mmHg 30–40mmHg	closed toe: calf, petite calf, calf plus, calf w/grip-top, thigh w/grip-top, petite thigh-high w/grip-top, extra-large thigh w/ grip-top, pantyhose, petite pantyhose, plus-sized pantyhose open toe: calf, calf plus, calf w/grip-top, thigh w/grip-top, extra-large thigh w/grip-top, thigh-high w/waist attachment
Ö	MIDTOWN MICROFIBER (820) (for men only)	24	15–20mmHg 20–30mmHg 30–40mmHg	closed toe: calf, calf w/grip-top, thigh w/grip-top, extended foot sizes
	MICROFIBER SHADES (830)	26	20–30mmHg	closed toe: calf
	DAILY COMFORT (850)	28	20–30mmHg	closed toe: calf
ACTIVE	TRAVERSE SOCKS (412)	30	20–30mmHg	closed toe: calf
	MERINO WOOL (422)	32	20–30mmHg	closed toe: calf
	DIABETIC COMPRESSION SOCKS (602)	34	18–25mmHg	closed toe: calf
ALTY	ANTI-EMBOLISM STOCKINGS (930)	36	18–23mmHg	open toe: calf, thigh-high
SPECIALTY	NATURAL RUBBER (500)	38	30–40mmHg 40–50mmHg 50–60mmHg	open toe: calf, thigh-high, thigh w/grip-top, thigh-high w/waist attachment, pantyhose
	ADVANCE ARMSLEEVE (910)	40	15–20mmHg 20–30mmHg 30–40mmHg	grip-top with gauntlet grip-top without gauntlet

# **SIGVARIS** WELL BEING & CONSUMER HEALTH

SERIES	PAGE	COMPRESSION LEVEL	STYLES
CASUAL COTTON (146/186)	44	15–20mmHg	closed toe: <b>calf</b>
CUSHIONED COTTON (142/182)	46	15–20mmHg	closed toe: calf
SEA ISLAND COTTON (151/191) <b>zurich</b> collection	48	15–20mmHg	closed toe: <b>calf</b>
ALL-SEASON MERINO WOOL (152/192) ZURICH COLLECTION	50	15–20mmHg	closed toe: <b>calf</b>
MICROFIBER SHADES (143/183)	52	15–20mmHg	closed toe: <b>calf</b>
SHEER FASHION (120) (for women only)	54	15–20mmHg	closed toe: calf, thigh-high w/grip-top, pantyhose, maternity pantyhose open toe: calf
SOFT SILHOUETTE LEGGINGS (170) (for women only)	56	15–20mmHg	open foot: leggings
BUSINESS CASUAL (189) (for men only)	58	15–20mmHg	closed toe: <b>calf</b>
ATHLETIC RECOVERY SOCKS (401)	60	15–20mmHg	closed toe: calf
PERFORMANCE SLEEVES (412)	62	20–30mmHg	open foot: calf sleeve
MERINO OUTDOOR SOCKS (421)	64	15–20mmHg	closed toe: calf
EVERSOFT DIABETIC SOCKS (160)	66	8–15mmHg	closed toe: <b>calf</b>

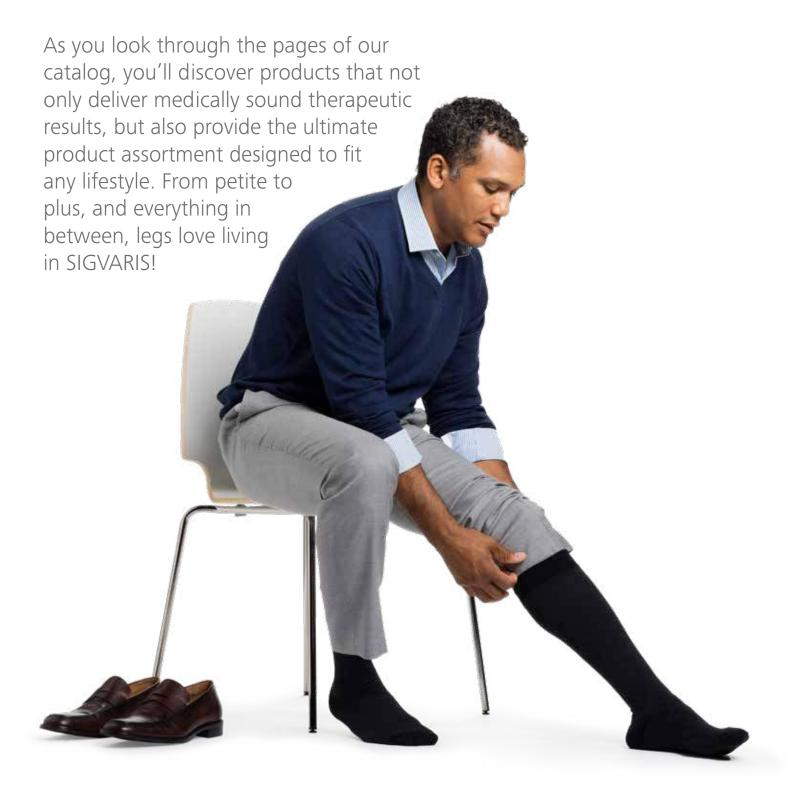
Custom sizes are available for a cotton product, a microfiber product, and our NATURAL RUBBER series. For more information, please speak with your SIGVARIS Sales Representative or Customer Care: 1.800.322.7744, ext. 1.

# SIGVARIS MEDICAL

for women & men

SIGVARIS IS THE GLOBAL LEADER IN COMPRESSION THERAPY

From our comfortable, patented top bands to our double-covered yarns that allow our products to glide on and off with ease, SIGVARIS designs garments to meet patients' needs. We use the finest textiles that provide optimal comfort and improved patient compliance.



# COTTON



# **FEATURES**

Only Supima Cotton touches the skin to ensure superior comfort

Breathable and durable

Classic ribbed look

Ideal for everyday wear and for sensitive skin

# **BEST SUITED FOR**

Containment of various types of edema, including venous edema, phlebolymphedema, and early stages of lymphedema

All-day cotton comfort in all types of climates Ideal for dress or casual shoes Ideal for long-distance travel

# FIBER CONTENT

50% Nylon 25% Spandex 25% Supima® Cotton

(content can vary slightly by style) *Latex-Free* 

















20–30mmHg Closed Toe Calf Medium Short in Black Mist 232CMSW14



20–30mmHg Closed Toe Thigh-high Medium Long in Black 232NMLM99

Closed Toe = ● Open Toe = ●	White (00)	Navy (10)	Black Mist (14)	Crispa (66)	Chocolate (88)*	Black (99)
CALF (C)		•	•	•0	•	•
CALF WITH GRIP-TOP (C/S)				•*		•**
THIGH WITH GRIP-TOP (N)				•0		•

<sup>\* 20-30</sup>mmHg ONLY

# **COMPRESSION LEVELS**

# SIZING CHART

ANKLE CIRCUMFERENCE	SMALL 7 (18–21		<b>MEDIUM</b> (21.5–2		LARGE 10"-11.5" (25.5-29cm)		EXTRA LARGE 11 (29–36cm						
CALF CIRCUMFERENCE	SMALL 11 (28–3												<b>GE 16"–24"</b> 51 cm)
CALF LENGTH	SHORT ≤16" (41cm)	LONG >16" (41 cm)	SHORT ≤16" (41cm)	LONG >16" (41cm)	SHORT ≤16" (41cm)	LONG >16" (41cm)	SHORT ≤16" (41 cm)	LONG >16" (41 cm)					
THIGH CIRCUMFERENCE	SMALL 1 (45.5–6		MEDIUM 1 (48-7		LARGE 20 (52–8								
LEG LENGTH: WOMEN & OPEN TOE	SHORT ≤28.5" (72cm)	LONG >28.5" (72cm)	SHORT ≤28.5" (72cm)	LONG >28.5" (72cm)	SHORT ≤28.5" (72cm)	LONG >28.5" (72cm)	XS & XL not available in Thigh style						
LEG LENGTH: MEN	SHORT ≤30" (76cm)	LONG >30" (76cm)	SHORT ≤30" (76cm)	LONG >30" (76cm)	SHORT ≤30" (76cm)	LONG >30" (76cm)							
SIZE	SS	SL	MS	ML	LS	LL	XS	XL					

# MEN'S SHOE SIZES: SHORT LEG 7–11, LONG LEG 9.5–14 WOMEN'S SHOE SIZES: SHORT LEG 5.5–9.5, LONG LEG 8–12

Product Code Example: For product at the top left of page:	Series	mmHg Level	Product Style	Size	Gender/ Open Toe	Color	
232CMSW14	23	2	С	MS	W	14	
Product Code Example: For 20–30mmHg Closed Toe Calf w/ Grip-top Large Long for Men in	Series	mmHg Level	Product Style	Size	Gender/ Open Toe	Color	Grip-top
Crispa: 232CLLM66/S	23	2	C	LL	М	66	/S

<sup>\*\* 30–40</sup>mmHg CALF WITH GRIP-TOP ONLY AVAILABLE IN BLACK 30–40mmHg EXTRA LARGE CALF ONLY AVAILABLE IN BLACK WITH GRIP-TOP

# CUSHIONED COTTON



# **FEATURES**

Thick, padded sole, heel and toe to protect feet

Flat, low-friction toe seam

Soft, stretchable knit-in band prevents pinching

No compression in heel and instep for ease of donning

Ideal for everyday wear and for sensitive skin

Recommended for patients with diabetes

# **BEST SUITED FOR**

Management of CVD symptoms

People who stand for prolonged periods of time

Diabetic friendly

Patients with sensitive toes

Work shoes and boots

Casual shoes and sports shoes

# FIBER CONTENT

64% Supima Cotton

28% Nylon

8% Spandex

Latex-Free









20–30mmHg Closed Toe Calf Small Long in White **362CSLW00** 



20–30mmHg Closed Toe Calf Medium Long in Black **362CMLM99** 

Closed Toe = ●	White (00)	Black (99)
CALF (C)		•

# **COMPRESSION LEVEL**

20-30mmHg

ALSO AVAILABLE IN 15–20mmHg, SEE PAGE 46

# SIZING CHART

ANKLE	SMALL 7"-8.5"		MEDIUM 8.5"–10"		LARGE 10"–11.5"		EXTRA LARGE 11.5"-14"	
CIRCUMFERENCE	(18-21.5cm)		(21.5–25.5cm)		(25.5–29cm)		(29-36cm)	
CALF	SMALL 11		MEDIUM 12.5"-17.5"		LARGE 14"–20"		EXTRA LARGE 16"-24"	
CIRCUMFERENCE	(28–3)		(31.5-45cm)		(35.5–51cm)		(41-61cm)	
CALF	SHORT ≤16"	LONG >16"	SHORT ≤16"	LONG >16"	SHORT ≤16"	LONG >16"	SHORT ≤16"	LONG >16"
LENGTH	(41 cm)	(41 cm)	(41 cm)	(41cm)	(41cm)	(41cm)	(41cm)	(41 cm)
SIZE	SS	SL	MS	ML	LS	LL	XS	XL

MEN'S SHOE SIZES: SHORT LEG 7–11, LONG LEG 9.5–14 WOMEN'S SHOE SIZES: SHORT LEG 5.5–9.5, LONG LEG 8–12

Product Code Example: For product at the top left of page: 362CSLW00	Series	mmHg Level	Product Style	Size	Gender/ Open Toe	Color
p=g=. =======	36	2	C	SL	W	00

# for women & men **FEATURES** Knitted from Sea Island Cotton, the world's rarest cotton, for a fashionable look and a soft, luxurious feel Only cotton touches the skin to ensure comfort Breathable and comfortable for sensitive skin **BEST SUITED FOR** Management of symptoms related to chronic venous disease Patients who prefer natural fibers for everyday wear Long-distance travel FIBER CONTENT 43% Sea Island Cotton 39% Nylon 11% Spandex 7% Supima Cotton Latex-Free **ZURICH** NAVY **BROWN** (10)(11)COLLECTION **BLACK** (99)



20–30mmHg Closed Toe Calf Small Long in Brown 222CSLW11



20–30mmHg Closed Toe Calf Medium Long in Black **222CMLM99** 

Closed Toe = ●	Navy	Brown	Black
	(10)	(11)	(99)
CALF (C)	•	•	•

### **COMPRESSION LEVEL**

20–30mmHg

ALSO AVAILABLE IN 15–20mmHg,
SEE PAGE 48

# SIZING CHART

ANKLE CIRCUMFERENCE	SMALL 7 (18–21		MEDIUM 8 (21.5–2		LARGE 10 (25.5–2			GE 11.5"-14" B6cm)
CALF CIRCUMFERENCE	SMALL 11 (28–3:		MEDIUM 12 (31.5–4		LARGE 1 (35.5–5			<b>GE 16"–24"</b> 51cm)
CALF LENGTH	SHORT ≤16" (41cm)	LONG >16" (41cm)	SHORT ≤16" (41 cm)	LONG >16" (41cm)	SHORT ≤16" (41cm)	LONG >16" (41 cm)	SHORT ≤16" (41cm)	LONG >16" (41 cm)
SIZE	SS	SL	MS	ML	LS	LL	XS	XL

MEN'S SHOE SIZES: SHORT LEG 7–11, LONG LEG 9.5–14 WOMEN'S SHOE SIZES: SHORT LEG 5.5–9.5, LONG LEG 8–12

Product Code Example: For product at the top left of page: 222CSLW11	Series	mmHg Level	Product Style	Size	Gender	Color
ieit of page.	22	2	C	SL	W	11

# all-seaso<u>n M</u>erino Wool



# **FEATURES**

Soft, comfortable, and itch-free

Made from the highest quality extra-fine Australian Merino Wool

Natural properties of wool make these socks odor-resistant

Thermo-regulating for year-round wear and keeps feet dry

# **BEST SUITED FOR**

Management of symptoms related to chronic venous disease

Patients who prefer fashionable and premium fabric options

Long-distance travel

# FIBER CONTENT

53% Merino Wool

38% Nylon

9% Spandex

Latex-Free











20–30mmHg Closed Toe Calf Medium Long in Brown **242CMLM10** 



20–30mmHg Closed Toe Calf Small Long in Navy **242CSLW10** 

Closed Toe = ●	Navy	Brown	Black
	(10)	(11)	(99)
CALF (C)	•	•	•

### **COMPRESSION LEVEL**

20–30mmHg

ALSO AVAILABLE IN 15–20mmHg,
SEE PAGE 50

# SIZING CHART

ANKLE CIRCUMFERENCE	SMALL 7 (18–21		MEDIUM 8 (21.5–2		LARGE 10 (25.5–2			GE 11.5"-14" 36cm)
CALF CIRCUMFERENCE	SMALL 11 (28–3)		MEDIUM 12 (31.5–4		LARGE 1 (35.5–5			<b>GE 16"–24"</b> 51 cm)
CALF LENGTH	SHORT ≤16" (41cm)	LONG >16" (41 cm)	SHORT ≤16" (41 cm)	LONG >16" (41cm)	SHORT ≤16" (41 cm)	LONG >16" (41cm)	SHORT ≤16" (41cm)	LONG >16" (41cm)
SIZE	SS	SL	MS	ML	LS	LL	XS	XL

MEN'S SHOE SIZES: SHORT LEG 7–11, LONG LEG 9.5–14 WOMEN'S SHOE SIZES: SHORT LEG 5.5–9.5, LONG LEG 8–12

Product Code Example: For product at the top left of page:	Series	mmHg Level	Product Style	Size	Gender	Color
242CMLM10	24	2	C	ML	M	10





20–30mmHg Closed Toe Pantyhose Small Long in Graphite **712PSLW91** 



15–20mmHg Closed Toe Thigh-high Medium Long in Black **711NMLW99** 

Closed Toe = ●	Graphite (91)	Black (99)
THIGH W/GRIP-TOP (N)		•
PANTYHOSE (P)		•

# COMPRESSION LEVELS

15-20mmHg	20-30mmHg
	20 30

# SIZING CHART

ANKLE CIRCUMFERENCE	<b>SMALL 7"–8.5"</b> (18–21.5cm)		MEDIUM 8.5"-10" (21.5-25.5cm)				LARGE 10"-11.5" (25.5-29cm)	
CALF CIRCUMFERENCE	SMALL 1′ (28–3)		MEDIUM 12 (31.5–4		LARGE 1 (35.5–			
THIGH CIRCUMFERENCE		SMALL 18"–26" (45.5–66cm)		MEDIUM 19"–28.5" (48–73cm)				).5"–33″ 4cm)
LEG LENGTH: WOMEN	SHORT ≤28.5" (72cm)	LONG >28.5" (72cm)	SHORT ≤28.5" (72cm)	LONG >28.5" (72cm)	SHORT ≤28.5" (72cm)	LONG >28.5" (72cm)		
GUIDELINES FOR HIP CIRCUMFERENCE	SMALL 32 (83–112		MEDIUM 34.5"–50" (87–127cm)		LARGE 38.			
SIZE	SS	SL	MS	ML	LS	LL		

**WOMEN'S SHOE SIZES:** SHORT LEG 5.5–9.5, LONG LEG 8–12

Product Code Example: For product at the top left of page: 712PSLW91	Series	mmHg Level	Product Style	Size	Gender	Color
rent or page.	71	2	Р	SL	W	91





15–20mmHg Closed Toe Thigh-high Medium Long in Café **781NMLW73** 



20–30mmHg Closed Toe Maternity Pantyhose Small Long in Natural **782MSLW33** 

Closed Toe = ● Open Toe = ●	Dark Navy (08)	Natural (33)	Suntan (36)	Café (73)	Mocha (85)	Nightshade (94)	Black (99)
CALF (C)	•	•0	•0	•0	•0	•	•0
THIGH W/ GRIP-TOP (N)	•	•0	•0	•0	•0	•	•0
PANTYHOSE (P)	•	•0	•0	•0	•0	•	•0
MATERNITY PANTYHOSE (M)*		•					•

<sup>\* 20-30</sup>mmHg ONLY

### **COMPRESSION LEVELS**

15-20mmHg	20-30mmHg	30-40mmHg
-----------	-----------	-----------

# SIZING CHART

ANKLE CIRCUMFERENCE		<b>7"–8.5"</b> 1.5cm)		<b>8.5"–10"</b> ?5.5cm)	LARGE 1 (25.5-	<b>0"–11.5"</b> -29cm)
CALF CIRCUMFERENCE		<b>1"–15.5"</b> 39 <i>cm)</i>		<b>2.5"–17.5"</b> -45cm)	LARGE (35.5-	1 <b>4"–20"</b> -51cm)
CALF LENGTH	SHORT ≤16" (41 cm)	LONG >16" (41cm)	SHORT ≤16" (41cm)	LONG >16" (41cm)	SHORT ≤16" (41 cm)	LONG >16" (41cm)
THIGH CIRCUMFERENCE						0.5"–33" 34cm)
LEG LENGTH: WOMEN	SHORT ≤28.5" (72cm)	LONG >28.5" (72cm)	SHORT ≤28.5" (72cm)	LONG >28.5" (72cm)	SHORT ≤28.5" (72cm)	LONG >28.5" (72cm)
GUIDELINES FOR HIP CIRCUMFERENCE		2.5"–44.5" 2.5cm)	MEDIUM 34.5"–50" (87–127cm)			3.5"–59.5" (0.5cm)
SIZE	SS	SL	MS	ML	LS	LL

WOMEN'S SHOE SIZES: SHORT LEG 5.5–9.5, LONG LEG 8–12

MATERNITY HIP CIRCUMFERENCE GUIDELINES: SMALL: <56" (142cm), MEDIUM: <62" (157.5cm), LARGE: <70" (178cm)

For product at the top left of page: 781NMLW73	78	vel <b>1</b>	duct yle	Size	nder/	्र 73
Product Code Example:	Series	Le mm	Proc Sty	Si	Gen Oper	Colo

# MIDSHEER



# **FEATURES**

Elegant and durable fabric for every woman, every day

Consistent sheerness from ankle to thigh

Excellent breathability and moisture management

Comfortable silicone dot band on thigh-high style to prevent rolling

Extra-wide calf band for comfort

Cotton-lined gusset on pantyhose style

# **BEST SUITED FOR**

Management of early stages of chronic venous disease

Pre- and post-vein treatment with minimal edema

Daily wear for business or casual

Active professionals needing a durable sheer

# FIBER CONTENT

68% Nylon

32% Spandex


(content can vary slightly by style) *Latex-Free* 











20–30mmHg Closed Toe Pantyhose Small Long in Dark Navy **752PSLW08** 



20–30mmHg Closed Toe Thigh-high Medium Long in Black **752NMLW99** 

Closed Toe = ●	Dark Navy (08)	Natural (33)	Nightshade (94)	Black (99)
CALF (C)	•	•	•	•
THIGH W/ GRIP-TOP (N)	•	•	•	•
PANTYHOSE (P)	•		•	•

# **COMPRESSION LEVEL**

20-30mmHg

# SIZING CHART

ANKLE	SMALL 7"-8.5"			<b>8.5"–10"</b>	LARGE 10"-11.5"		
CIRCUMFERENCE	(18-21.5cm)			25.5cm)	(25.5-29cm)		
CALF CIRCUMFERENCE						14"–20" -51 cm)	
CALF	SHORT ≤16"	LONG >16"	SHORT ≤16"	LONG >16"	SHORT ≤16"	LONG >16"	
LENGTH	(41 cm)	(41cm)	(41cm)	(41cm)	(41cm)	(41cm)	
THIGH	SMALL	18"–26"	MEDIUM 19"–28.5"		LARGE 20.5"–33"		
CIRCUMFERENCE	(45.5-	66cm)	(48–73cm)		(52–84cm)		
LEG LENGTH:	SHORT ≤28.5"	LONG >28.5"	SHORT ≤28.5"	LONG >28.5"	SHORT ≤28.5"	LONG >28.5"	
WOMEN	(72cm)	(72cm)	(72cm)	(72cm)	(72cm)	(72cm)	
GUIDELINES FOR HIP CIRCUMFERENCE		2.5" <b>–44.5"</b> 2.5cm)	MEDIUM 34.5"–50" (87–127cm)				
SIZE	SS	SL	MS	ML	LS	LL	

# WOMEN'S SHOE SIZES: SHORT LEG 5.5–9.5, LONG LEG 8–12

Product Code Example: For product at the top left of page: 752PSLW08	Series	mmHg Level	Product Style	Size	Gender	Color
p.g	75	2	Р	SL	W	08

# OFT OPAQUE for women

# **FEATURES**

Comfortable tights with lasting microfiber softness

Advanced moisture management that keeps legs cool and dry

Comfortable wide top band prevents knee-highs from rolling down

Cotton-lined gusset on pantyhose styles Sensinnov band grip-top on thigh style

# **BEST SUITED FOR**

Management of early stages of chronic venous disease

Pre- and post-vein treatment with minimal edema

Patients who prefer fashionable options

Pregnancy

Long-distance travel

# FIBER CONTENT

79% Nylon

21% Spandex

(content can vary slightly by style) *Latex-Free* 

















20–30mmHg Closed Toe Calf Medium Long in Mulberry 842CMLW60



15–20mmHg Closed Toe Thigh-high Medium Long in Black 841NMLW99

Closed Toe = ● Open Toe = ●	Midnight Blue (09)	Nude (35)	Pecan (40)	Mulberry (60)*	Espresso (89)**	Graphite (91)	Black (99)
CALF (C)	•	•0	•	•	•	•	•0
CALF W/ BEADED GRIP-TOP (C/S)**							•
THIGH W/ GRIP-TOP (N)	•	•0	•	•	•	•	•0
PANTYHOSE (P)	•	•0	•	•	•	•	•0
MATERNITY PANTYHOSE (M)*							•

### **COMPRESSION LEVELS**

15-20mmHg	20-30mmHg	30-40mmHg

# SIZING CHART

ANKLE		<b>7"–8.5"</b>	MEDIUM 8.5"–10"		LARGE 10"-11.5"		
CIRCUMFERENCE		1.5cm)	(21.5–25.5cm)		(25.5-29cm)		
CALF CIRCUMFERENCE		<b>1"–15.5"</b> 39 <i>cm)</i>	MEDIUM 12.5"–17.5" (31.5–45cm)				• • = •
CALF	SHORT ≤16"	LONG >16"	SHORT ≤16"	LONG >16"	SHORT ≤16"	LONG >16"	
LENGTH	(41 cm)	(41cm)	(41cm)	(41 cm)	(41cm)	(41cm)	
THIGH		18"–26"	MEDIUM 19"–28.5"		LARGE 20.5"-33"		
CIRCUMFERENCE		-66cm)	(48–73cm)		(52-84cm)		
LEG LENGTH:	SHORT ≤28.5"	LONG >28.5"	SHORT ≤28.5"	LONG >28.5"	SHORT ≤28.5"	LONG >28.5"	
WOMEN	(72cm)	(72cm)	(72cm)	(72cm)	(72cm)	(72cm)	
GUIDELINES FOR HIP CIRCUMFERENCE		2.5"–44.5" (2.5cm)	MEDIUM 3 (87–1)	34.5"–50" 27cm)		3.5"–59.5" (0.5cm)	
SIZE	SS	SL	MS ML		LS	LL	

WOMEN'S SHOE SIZES: SHORT LEG 5.5–9.5, LONG LEG 8–12 MATERNITY HIP CIRCUMFERENCE GUIDELINES: SMALL: <56" (142cm), MEDIUM: <62" (157.5cm), LARGE: <70" (178cm)

For product at the top left of page: 842CMLW60	Series	mHg evel	oduct Style	size Na I	nder/ en Toe	Color
Product Code Example:	Se	트립	Prc S:	S	Ge Ope	ر د

Product Code Example: For 20–30mmHg Closed Toe Calf w/ Grip-top Small Short in Black:	Series	mmHg Level	Product Style	Size	Gender/ Open Toe	Color	Grip-top
842CSSW99/S	84	2	C	SS	W	99	/S

# SELECT COMFORT

closed toe for women and open toe for women & men



# **FEATURES**

From petite to plus, SELECT COMFORT offers a complete line of sizes designed to fit more than 99% of the population

Durable construction combined with a smooth, opaque look

Comfortable, stretchable material constructed from double-covered yarn easily glides on and off

Plus-size pantyhose is a great alternative for maternity Cotton-lined gusset on pantyhose styles

# **BEST SUITED FOR**

Containment of various types of edema including venous edema, phlebolymphedema, and early stages of lymphedema

Post-vein treatment including thermal and non-thermal techniques

Patients looking for petite and plus-sized options

# FIBER CONTENT

64% Nylon

36% Spandex

(content can vary slightly by style)

Latex-Free









Product Code Example: For product at the top left of facing page:	Series	mmHg Level	Product Style	Size	Gender/ Open Toe	Color
863CSLW99	86	3	C	SL	W	99

Product Code Example: For 20–30mmHg Plus Size Closed Toe Calf Large Long for Women in	Series	mmHg Level	Product Style	Size	Gender/ Open Toe	Color	Plus Size
Crispa: 862CLLW66/P	86	2	C	LL	W	66	/P



30–40mmHg Closed Toe Calf Small Long in Black **863CSLW99** 



20–30mmHg Open Toe Thigh with Grip-top Medium Long in Crispa **862NMLO66** 

Closed Toe = ● Open Toe = ●	Natural (33)	Suntan (36)	Crispa (66)	Black (99)
CALF (C)			0	•0
CALF PLUS W/GRIP-TOP (C/P)			•0	
CALF W/GRIP-TOP (C/S)*			•0	•
THIGH W/GRIP-TOP (N)	•	•	0	•
XS & XL THIGH W/GRIP-TOP (N)			•0	
PANTYHOSE (P)	•	•		•
PANTYHOSE PLUS (P/P)**			•	•
THIGH WITH WAIST ATTACHMENT (W) (INDICATE LEG WITH /L OR / <b>R</b> )			0	

NOTE: 860 CLOSED TOE PRODUCTS ARE SIZED FOR WOMEN, OPEN TOE PRODUCTS ARE UNISEX

# **COMPRESSION LEVELS**

20-30mmHg	30-40mmHg
-----------	-----------

# SIZING CHART

ANKLE CIRCUMFERENCE		MALL <b>7"–8</b> .! (18–21.5cm)			EDIUM 8.5" – 21.5–25.5cn			LARGE 10"–11.5" (25.5–29cm)		6E 11.5"–14" 86cm)
CALF CIRCUMFERENCE	SM	IALL 11"–15 (28–39cm)	5.5"	MEDIUM 12.5"–17.5" (31.5–45cm)		LARGE 14"-20" (35.5-51cm)				
PLUS SIZE CALF CIRCUMFERENCE		Not available	e		DIUM 15.5"- (39.5–53cm,		LARGE 1 (45.5–6			<b>GE 20"–28"</b> 71 <i>cm</i> )
CALF LENGTH	PETITE** ≤14" (35.5cm)	SHORT ≤16" (41cm)	LONG >16" (41 cm)	PETITE** ≤14" (35.5cm)	SHORT ≤16" (41 cm)	LONG >16" (41 cm)	SHORT ≤16" (41cm)	LONG >16" (41cm)	SHORT ≤16" (41cm)	LONG >16" (41cm)
THIGH CIRCUMFERENCE		MALL 18"–2 (45.5–66cm)	-	MEI	DIUM 19"–2 (48–73cm)	8.5"	LARGE 20 (52–8		EXTRA LARC	GE 25"-37.5" 95cm)
LEG LENGTH: WOMEN & OPEN TOE	PETITE** ≤25.5" (65cm)	SHORT ≤28.5" (72cm)	LONG >28.5" (72cm)	PETITE** ≤25.5" (65cm)	SHORT ≤28.5" (72cm)	LONG >28.5" (72cm)	SHORT ≤28.5" (72cm)	LONG >28.5" (72cm)	SHORT ≤28.5" (72cm)	LONG >28.5" (72cm)
GUIDELINES FOR HIP CIRCUMFERENCE		ALL 32.5"–4 83–112.5cm			DIUM 34.5"- (87–127cm)		LARGE 38. (98–15)			n Full Pantyhose aist Attachment
SIZE	SP**	SS	SL	MP**	MS	ML	LS	LL	xs	XL
PLUS SIZE CALF		Not av	vailable		MS/P	ML/P	LS/P	LL/P	XS/P	XL/P


WOMEN'S SHOE SIZES: PETITE LEG 4–8, SHORT LEG 5.5–9.5, LONG LEG 8–12

PANTYHOSE PLUS SIZES HIP CIRCUMFERENCE GUIDELINES: SMALL: <56" (142cm), MEDIUM: <62" (157.5cm), LARGE: <70" (178cm)

\*\* PETITE SIZING (SP & MP): AVAILABLE IN CLOSED TOE ONLY, WITHOUT GRIP-TOP, 20–30mmHg ONLY, UNAVAILABLE IN PLUS SIZES

<sup>\*</sup> CALF PLUS STYLE AVAILABLE ONLY WITH GRIP-TOP
\*\* PANTYHOSE PLUS IS AN ALTERNATIVE FOR MATERNITY

# <u>fown</u> Microfiber for men **FEATURES** 100% of microfiber rests against the skin to ensure comfort Excellent breathability and moisture management for added comfort Easy to put on and take off with a non-binding top band Soft and durable sock for everyday wear Sensinnov band grip-top on thigh style **BEST SUITED FOR** Management of symptoms related to chronic venous disease Patients who prefer fashionable options Men with larger feet Long-distance travel FIBER CONTENT 87% Nylon 13% Spandex (content can vary slightly by style) Latex-Free **NAVY** TAN KHAKI (10)**STEEL GREY BLACK** (99)24



20–30mmHg Closed Toe Calf with Grip-top Medium Long in Black 822CMLM99/S



20–30mmHg Closed Toe Thigh-high with Grip-top Large Long in Tan Khaki **822NLLM32** 

Closed Toe = ●	Navy (10)**	Tan Khaki (32)	Steel Grey (93)**	Black (99)
CALF (C)	•	•	•	•
CALF W/GRIP-TOP (C/S)*		•		•
THIGH W/GRIP-TOP (N)		•		•

- \* CALF W/GRIP-TOP NOT AVAILABLE IN 15-20mmHg
- \*\* NAVY AND STEEL GREY ONLY AVAILABLE IN 15-20 & 20-30mmHg

Looking for a men's open toe option? See SELECT COMFORT, page 23!

### **COMPRESSION LEVELS**

15-20mmHg	20-30mmHg	30-40mmHg

# SIZING CHART

ANKLE CIRCUMFERENCE	SMALL 7 (18–21		MEDIUM 8 (21.5–2		LARGE 10 (25.5–2			GE 11.5"-14" (36cm)
CALF CIRCUMFERENCE		SMALL 11"–15.5" (28–39cm)		MEDIUM 12.5"–17.5" (31.5–45cm)		LARGE 14"-20" (35.5-51cm)		<b>GE 16"–24"</b> 51cm)
CALF LENGTH	SHORT ≤16" (41cm)	LONG >16" (41cm)	SHORT ≤16" (41 cm)	LONG >16" (41cm)	SHORT ≤16" (41 cm)	LONG >16" (41cm)	SHORT ≤16" (41cm)	LONG >16" (41cm)
THIGH CIRCUMFERENCE	SMALL 1 (45.5–6		MEDIUM 1 (48–7)		LARGE 20 (52–8		XS & XL only available	
LEG LENGTH: MEN	SHORT ≤30" (76cm)	LONG >30" (76cm)	SHORT ≤30" (76cm)	LONG >30" (76cm)	SHORT ≤30" (76cm)	LONG >30" (76cm)	in Calj	fstyles
SOCK SIZE /	SS	SL	MS	<b>ML</b> 9.5–14	LS	<b>LL</b> 9.5–14	XS	<b>XL</b> 9.5–14
SHOE SIZE	7–11	9.5–14	7–11	<b>MX***</b> 12.5–17.5	7-11 <b>LX***</b>	<b>LX***</b> 12.5–17.5	7–11	<b>XX***</b> 12.5–17.5

MEN'S SHOE SIZES: SHORT LEG 7-11, LONG LEG 9.5-14 (FOR EXTENDED FOOT SIZES: LONG LEG 12.5-17.5)

\*\*\* MX, LX, AND XX EXTENDED FOOT SIZES ONLY AVAILABLE IN CALF STYLE IN BLACK & TAN KHAKI IN 15–20 & 20–30mmHg ONLY.

EXTENDED FOOT SIZES NOT AVAILABLE WITH GRIP TOP

top left of page: 822CMLM99/S	82	2	С	ML	M	99	/ <b>S</b>
Product Code Example: For product at the	Series	mmHg Level	Product Style	Size	Gender Open To	Color	Grip-top

# MICROFIBER SHADES

for women & men

### **FEATURES**

Advanced microfiber technology for ultimate comfort

Glides on and off with ease

Excellent breathability and moisture management

Soft and durable sock for everyday wear

# **BEST SUITED FOR**

Management of symptoms related to chronic venous disease
Patients who prefer fashionable options

Long-distance travel

# FIBER CONTENT

87% Nylon 13% Spandex

Latex-Free





























20–30mmHg Closed Toe Calf Medium Short in Pink Stripe 832CMSW15



20–30mmHg Closed Toe Calf Large Long in Graphite Heather 832CLLM27

Closed Toe = ●	Dark Navy Mini-Stripe (03)	Graphite Mini-Stripe (07)	Dark Navy Stripe (13)	Pink Stripe (15)	Graphite Stripe (17)	Onyx Stripe (19)
CALF (C)	•	•	•	•	•	•
Closed Toe = ●	Navy Heather (23)	Graphite Heather (27)	Pink Argyle (45)	Purple Argyle (46)	Graphite Argyle (47)	Royal Blue Argyle (48)
CALF (C)	•	•	•	•	•	•

# COMPRESSION LEVEL

20-30mmHg

ALSO AVAILABLE IN 15–20mmHg, SEE PAGE 52

# SIZING CHART

ANKLE CIRCUMFERENCE	SMALL 7 (18–21		MEDIUM 8 (21.5–2.		LARGE 10 (25.5–2	
CALF CIRCUMFERENCE	SMALL 11 (28–3)		MEDIUM 12 (31.5–4		LARGE 1 (35.5–5	
CALF LENGTH	SHORT ≤16" (41cm)	LONG >16" (41 cm)	SHORT ≤16" (41 cm)	LONG >16" (41cm)	SHORT ≤16" (41cm)	LONG >16" (41cm)
SIZE	SS	SL	MS	ML	LS	LL

MEN'S SHOE SIZES: SHORT LEG 7–11, LONG LEG 9.5–14 WOMEN'S SHOE SIZES: SHORT LEG 5.5–9.5, LONG LEG 8–12

Product Code Example: For product at the top left of page:	Series	mmHg Level	Product Style	Size	Gender/ Open Toe	Color
832CMSW15	83	2	C	MS	W	15

# DAILY COMFORT for women & men 28

# **FEATURES**

NILIT® Aquarius fibers provide thermal control to keep feet cool, dry and comfortable

Cushioned soles to absorb impact and reduce blisters

Anatomically-contoured Achilles tendon padding

Smooth, flat toe seam

Additional compression in calf improves circulation

# **BEST SUITED FOR**

Management of symptoms related to chronic venous disease

Healthcare professionals

**Business travelers** 

Individuals working in physicallydemanding occupations

Active individuals

# FIBER CONTENT

86% Nylon

14% Spandex

Latex-Free





20–30mmHg Closed Toe Calf Large Long in Black **852CLLM99** 



20–30mmHg Closed Toe Calf Medium Long in Black **852CMLW99** 

Closed Toe =  $\bullet$   $\bullet$   $\bullet$   $\bullet$   $\bullet$  CALF (C)  $\bullet$ 

COMPRESSION LEVEL
20–30mmHg

# SIZING CHART

ANKLE CIRCUMFERENCE	SMALL 7 (18–21		MEDIUM 8 (21.5–2.		LARGE 10 (25.5–2	
CALF CIRCUMFERENCE	SMALL 11 (28–3:		MEDIUM 12 (31.5–4		LARGE 1 (35.5–5	
CALF LENGTH	SHORT ≤16" (41cm)	LONG >16" (41 cm)	SHORT ≤16" (41 cm)	LONG >16" (41cm)	SHORT ≤16" (41cm)	LONG >16" (41cm)
SIZE	SS	SL	MS	ML	LS	LL

MEN'S SHOE SIZES: SHORT LEG 7–11, LONG LEG 9.5–14 WOMEN'S SHOE SIZES: SHORT LEG 5.5–9.5, LONG LEG 8–12

Product Code Example: For product at the top left of page:	Series	mmHg Level	Product Style	Size	Gender	Color
852CLLM99	85	2	C	LL	M	99

# TRAVERSE SOCKS

for women & men

# **FEATURES**

Provides thermal control to keep feet cool, dry and comfortable

Anatomical shape of the foot bed and toe cushion zone help prevent blisters

Additional compression in calf improves circulation

# **BEST SUITED FOR**

Management of symptoms related to chronic venous disease

People who stand on their feet all day

Walking and everyday activities

Casual and occupational footwear

Active individuals

# FIBRE CONTENT

64% Nylon

17% Polyester

19% Spandex

Latex-Free







20–30mmHg Closed Toe Calf Small Medium in Pink **412CSM56** 



20–30mmHg Closed Toe Calf Medium Large in Steel Blue **412CML62** 

Closed Toe = ●	White (00)	Blue (50)	Lime (54)	Pink (56)	Red (59)
CALF (C)		•	•	•	•
Closed Toe = ●	Steel Blue (62)	Blood Orange (63)	Limeade (64)	Black (99)	
CALF (C)	•	•	•	•	

# **COMPRESSION LEVEL**

20-30mmHg

# SIZING CHART

ANKLE CIRCUMFERENCE	SMALL 7"-8.5" (18-21.5cm)			MEDIUM 8.5"-10" (21.5-25.5cm)			LARGE 10"-11.5" (25.5-29cm)			EXTRA LARGE 11.5"-13" (29-33cm)		
CALF CIRCUMFERENCE		ALL 11"–1! (28–39cm)			IUM 12.5"–17.5" (31.5–45cm)		LARGE 14"-20" (35.5-51cm)			EXTRA LARGE 16"-23" (40.5-58cm)		
MEN'S SHOE SIZE	≤6.5	7–9.5	10–12.5	≤6.5	7–9.5	10-12.5	7–9.5	10–12.5	13–15.5	7–9.5	10–12.5	13–15.5
WOMEN'S SHOE SIZE	4.5-7.5	8–10.5	11–13.5	4.5-7.5	8–10.5	11–13.5	8–10.5	11–13.5	>14	8–10.5	11–13.5	>14
SIZE	SS	SM	SL	MS	ММ	ML	LS	LM	LL	XS	XM	XL

Product Code Example: For product at the top left of page:	Series	mmHg Level	Product Style	Size	Color
412CSM56	41	2	C	SM	56

# MERINO WOOL





20–30mmHg Calf Large Large in Charcoal **422CLL12** 



20–30mmHg Calf Small Large in Olive **422CSL31** 

Closed Toe = ●	Charcoal (12)	Olive (31)
CALF (C)	•	•

#### COMPRESSION LEVEL

20-30mmHg

ALSO AVAILABLE IN 15–20mmHg, SEE PAGE 64

ANKLE CIRCUMFERENCE		<b>ЛАLL 7"–8</b> . 18–21.5ст			DIUM 8.5"- 1.5–25.5cm		LARGE 10"-11.5" (25.5-29cm)			
CALF CIRCUMFERENCE	SMALL 11"–15.5" (28–39cm)			MEDIUM 12.5"–17.5" (31.5–45cm)			LARGE 14"–20" (35.5–51cm)			
MEN'S SHOE SIZE	≤6.5	7–9.5	10–12.5	≤6.5	7–9.5	10-12.5	7–9.5	10-12.5	13–15.5	
WOMEN'S SHOE SIZE	4.5-7.5 8-10.5 11-13.5			4.5–7.5 8–10.5 11–13.5			8–10.5 11–13.5 >14			
SIZE	SS SM SL			MS	MM	ML	LS	LM	LL	

Product Code Example: For product at the top left of page:	Series	mmHg Level	Product Style	Size	Color
422CLL12	42	2	C	LL	12

# diabetic compres<u>sion socks</u>





18–25mmHg Closed Toe Calf Medium Long in White **602CMLM00** 



18–25mmHg Closed Toe Calf Small Short in White **602CSSW00** 

Closed Toe = ● White (00)

CALF (C)

#### **COMPRESSION LEVEL**

18-25mmHg

ALSO AVAILABLE:
EVERSOFT DIABETIC SOCKS
IN 8–15mmHg, SEE PAGE 66

#### SIZING CHART

ANKLE CIRCUMFERENCE	SMALL 7"-8.5" (18-21.5cm)		MEDIUM 8 (21.5–2.		LARGE 10 (25.5–2		EXTRA LARGE 11.5"-14" (29-36cm)		
CALF CIRCUMFERENCE	SMALL 11 (28–3)		MEDIUM 12 (31.5–4		LARGE 14"-20" (35.5-51cm)		EXTRA LARGE 16"-24" (41-61cm)		
CALF LENGTH	SHORT ≤16" (41 cm)	LONG >16" (41cm)	SHORT ≤16" (41cm)	LONG >16" (41 cm)	SHORT ≤16" (41cm)	LONG >16" (41cm)	SHORT ≤16" (41 cm)	LONG >16" (41cm)	
SIZE	SS	SL	MS	ML	LS	LL	XS*	XL*	

MEN'S SHOE SIZES: SHORT LEG 7–11, LONG LEG 9.5–14 WOMEN'S SHOE SIZES: SHORT LEG 5.5–9.5, LONG LEG 8–12

\*XS & XL ONLY AVAILABLE IN MEN'S SIZING

Product Code Example: For product at the top left of page:	Series	mmHg Level	Product Style	Size	Gender/ Open Toe	Color
602CMLM00	60	2	C	ML	M	00

# <u>ANTI-EMBOLISM STOCKINGS</u>

for women & men SINANIS SICHARIS

#### **FEATURES**

Unique open-toe design allows easy inspection of feet

Anatomical foot design makes it easy to wear from bed to physical therapy

Wide top-band designed to stay comfortably in place

#### **BEST SUITED FOR**

Individuals needing Post-operative compression

Bed rest

Temporary use when transitioning from recovery to early rehabilitation

#### FIBER CONTENT

71% Nylon

29% Spandex

(content can vary slightly by style) *Latex-Free* 

**WHITE** (00)



18–23mmHg Open Toe Calf Medium in White **932CMO00** 



18–23mmHg Open Toe Thigh Small in White **932NSO00** 

Open Toe = <b>⊙</b>	White (00)
CALF (C)	0
THIGH (N)	0

#### COMPRESSION LEVEL

18-23mmHg

#### SIZING CHART

ANKLE	SMALL 7"-8.5"	MEDIUM 8.5"–10"	LARGE 10"-11.5"	X LARGE 11.5"–13"	XX LARGE 11.5"-13"
CIRCUMFERENCE	(18–22cm)	(22–26cm)	(26-30cm)	(30–33cm)	(30-33cm)
CALF	SMALL 11.5"–15"	MEDIUM 13.5"–16.5"	LARGE 15.5"–18.5"	X LARGE 17.5"–21"	XX LARGE 19.5"–23"
CIRCUMFERENCE	(30–38cm)	(34–42cm)	(39–47cm)	(45–53cm)	(50–58cm)
THIGH	SMALL 18"-23.5"	MEDIUM 21"–26.5"	LARGE 23.5"-30"	X LARGE 26.5"-33"	XX LARGE 30"-36"
CIRCUMFERENCE	(46-60cm)	(53–68cm)	(60-76cm)	(68-84cm)	(76-92cm)
SIZE	S	М	L	x	2

**CALF LENGTH:** <18" (46cm), **THIGH LENGTH:** <31.5" (80cm)

Product Code Example: For product at the top left of page: 932CM000	Series	mmHg Level	Product Style	Size	Open Toe	Color
	93	2	C	M	0	00

#### NATURAL RUBBER



# Silicone band grip-top

30–40mmHg Open Toe Thigh-high w/Grip-top Small Average Long in Beige **503NS2O77** 



40–50mmHg Open Toe Calf Medium Full Long in Beige **504CM4077** 

#### AVAILABLE STYLES AND COLOR

Open Toe = <b>⊙</b>	BEIGE (77)	
CALF (C)	0	CALF ONLY AVAILABLE IN S, M, AND L FULL CIRCUMFERENCE FOR 50–60mmHg
THIGH (T) WITHOUT GRIP-TOP	0	THIGH ALSO AVAILABLE IN X-SMALL (XS)
THIGH (N) WITH GRIP-TOP	0	NOT AVAILABLE IN 50-60mmHg
PANTYHOSE (P)	0	PANTYHOSE ONLY AVAILABLE IN 30-40mmHg AND ONLY IN FULL THIGH CIRCUMFERENCE
THIGH (W) WITH WAIST ATTACHMENT (INDICATE LEG WITH /L OR /R)	0	THIGH WITH WAIST ATTACHMENT ONLY AVAILABLE IN 30–40mmHg AND 40–50mmHg AND ONLY AVAILABLE IN FULL THIGH CIRCUMFERENCE

\*CAUTION: THIS PRODUCT CONTAINS NATURAL RUBBER LATEX WHICH MAY CAUSE ALLERGIC REACTIONS. FOR ALL INDICATIONS & CONTRAINDICATIONS, PLEASE SEE SIGVARIS PRESCRIPTION PAD. SIGVARIS ACCEPTS NO LIABILITY FOR NON-OBSERVANCE OF CONTRAINDICATIONS OR CAUTIONS.

#### **COMPRESSION LEVELS**

30–40mmHg 40–50mmHg 50–60mmHg	9
-------------------------------	---

#### SIZING CHART

ANKLE		SM	ALL			MED	NUI			LA	RGE			X-LARGE (	Calf Only	)		
CIRCUMFERENCE			<b>"–9"</b> 23cm)	<b>9″–12″</b> (23–30cm)			<b>12"–15.5"</b> (30–40cm)				15.5"–18" (40–46cm)							
CALE	AVEF	RAGE	FU	JLL	AVE	AVERAGE		JLL	AVERAGE		FULL		AVE	AVERAGE		JLL		
CIRCUMFERENCE		11"-15" (28-38cm)		<b>≤17"</b> (≤43cm)		12.5"-17" (32-43cm)						14.5"–19" (36–48cm)		≤22.5" (≤57cm)		18"–22.5" (45–57cm)		2 <b>7"</b> 8cm)
CALF CIRCUMFERENCE FOR 505—FULL ONLY	505C: FULL CALF ONLY			<b>12.5"–17"</b> (32–43cm)		: FULL ONLY		14.5"–19" (36–48cm)		505C: FULL CALF ONLY		18"–22.5" (45–57cm)		505C NOT 505C AVAILABLE IN XL AVAILAB		NOT BLE IN XL		
	SHORT	LONG	SHORT	LONG	SHORT	LONG	SHORT	LONG	SHORT	LONG	SHORT	LONG	SHORT	LONG	SHORT	LONG		
CALF LENGTH	≤15.5" (40cm)	>15.5" (40cm)	≤15.5" (40cm)	>15.5" (40cm)	≤15.5" (40cm)	>15.5" (40cm)	≤15.5" (40cm)	>15.5" (40cm)	≤15.5" (40cm)	>15.5" (40cm)	≤15.5" (40cm)	>15.5" (40cm)	≤15.5" (40cm)	>15.5" (40cm)	≤15.5" (40cm)	>15.5" (40cm)		
THIGH	AVEF	RAGE	FL	JLL	AVE	RAGE	FL	JLL	AVE	RAGE	FU	JLL						
CIRCUMFERENCE	16"- (41-5		≤2 (≤6	2 <b>4"</b> 1 cm)		<b>–24"</b> 61 <i>cm</i> )		28" 1 cm)		<b>–28"</b> 71 <i>cm)</i>		3 <b>2"</b> 1 cm)						
THIGH CIRCUMFERENCE FOR 505—FULL ONLY	505T: THIGH		≤2 (≤6	2 <b>4"</b> 1 cm)		: FULL I ONLY		<b>≤28"</b> (≤71 <i>cm</i> )		505T: FULL THIGH ONLY		≤32" (≤81 <i>cm</i> )		ASE CONTA	es availab act custo r details			
	SHORT	LONG	SHORT	LONG	SHORT	LONG	SHORT	LONG	SHORT	LONG	SHORT	LONG						
LEG LENGTH	≤28" (71cm)	>28" (71cm)	≤ <b>28"</b> (71cm)	>28" (71cm)	<b>≤28"</b> (71 <i>cm</i> )	>28" (71cm)	<b>≤28"</b> (71cm)	>28" (71cm)	≤28" (71cm)	>28" (71cm)	≤28" (71cm)	>28" (71cm)						
SIZE	<b>S1</b>	<b>S2</b>	<b>S</b> 3	<b>S</b> 4	M1	M2	М3	M4	L1	L2	L3	L4	X1	X2	Х3	X4		

GUIDELINES FOR HIP CIRCUMFERENCES: SMALL FULL <48" (<122cm), MEDIUM FULL <54" (<137cm), LARGE FULL <61" (<155cm)

Product Code Example: For product at the top left of page: 503NS2O77	Series	mmHg Level	Product Style	Size	Gender/ Open Toe	Color
.e.c o. page.	50	3	N	<b>S2</b>	0	77

### advance armsleeve





15–20mmHg Armsleeve Without Gauntlet Small Long in Beige **911ASLO77/S** 



20–30mmHg Armsleeve With Gauntlet Small Long in Beige 912ASLG77/S

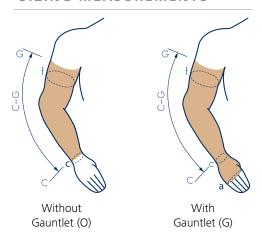
THE COLOR	
	Beige (77)
WITH GAUNTLET (G)	•
WITHOUT GAUNTLET (O)	•

#### **COMPRESSION LEVELS**

15	–20mmHg*	20-30mmHg	30-40mmHg

\*15-20mmHg NOT AVAILABLE WITH GAUNTLET AND NOT AVAILABLE IN PLUS SIZING

#### SIZING MEASUREMENTS



#### SIZING CHART

PALM (a)	SMALL	6.5"-8"		MEDIUM	7"-8.5"			LARGE 7	7.5"-9"			EXTRA-LAF	RGE 8"-9.5'	,
TALIVI (a)	(17-2	?1cm)		(18–2	?2cm)			(19-2	?3cm)			(20-2	24cm)	
WRIST (c)	SMALL 5	5.5"-6.5"		MEDIUM	6.5"-7"			LARGE	7"-8"			EXTRA-LA	RGE 8"-9"	
VVKIST (C)	(14-1	(6cm)		(16-1	8cm)			(18-2	?0cm)			(20-2	23cm)	
UPPER	REGU	JLAR	REGI	JLAR	PL	US	REGU	JLAR	PL	US	REGU	JLAR	PL	JS
	10"-	13.5"	11.5"-	-14.5"	14.5"	′–17″	12.5"-	-15.5"	15.5′	′–18″	13.5"-	-16.5"	16.5"	-19"
MID-ARM (f)	(26-3	'4cm)	(29-3	87 <i>cm</i> )	(37-4	13cm)	(32-4	0cm)	(40-4	16cm)	(34-4	12cm)	(42-4	!8cm)
LENCTH	REGULAR	LONG	REG.	LONG	REG.	LONG	REG.	LONG	REG.	LONG	REG.	LONG	REG.	LONG
LENGTH	≤17"	>17"	≤17"	>17"	≤17″	>17"	≤17"	>17"	≤17″	>17"	≤17"	>17"	≤17"	>17"
(C-G)	(≤43cm)	(>43cm)	(≤43cm)	(>43cm)	(≤43cm)	(>43cm)	(≤43cm)	(>43cm)	(≤43cm)	(>43cm)	(≤43cm)	(>43cm)	(≤43cm)	(>43cm)
SIZE	SR	SL	MR	ML	MR/P	ML/P	LR	LL	LR/P	LL/P	XR	XL	XR/P	XL/P

Product Code Example: For product at the top left of page:	Series	mmHg Level	Product Style	Size	Gauntlet	Color	Grip-top	
911ASLO77/S	91	1	Α	SL	0	77	/S	
Product Code Example: For 20-30mmHg Armsleeve with Gauntlet Large Regular Plus Size in	Series	mmHg Level	Product Style	Size	Gauntlet	Color	Plus Size	Grip-top
Beige: 912ALRG77/PS	91	2	Α	LR	G	77	/P	S

Note: all armsleeves come with Grip-top (/S)

## **SIGVARIS** WELL BEING & CONSUMER HEALTH

for women & men



IMPROVE LEG HEALTH
WITH A SIMPLE
CHANGE OF SOCKS

For many people, experiencing tired or achy legs is the first step in learning more about the health benefits of graduated compression.



# CASUAL COTTON



146: WOMEN'S CALF STYLE



15–20mmHg Closed Toe Calf Size B in Khaki **146CB30** 

#### 186: MEN'S CALF STYLE



15–20mmHg Closed Toe Calf Size C in Black **186CC99** 

# AVAILABLE STYLE AND COLORS

Closed Toe = ●	White	Navy	Brown	Khaki	Black
	(00)	(10)	(11)	(30)	(99)
CALF (C)	•	•	•	•	•

#### COMPRESSION LEVEL

15-20mmHg

WOMEN'S SHOE	5–7	7.5–9.5	10–12
ANKLE CIRCUMFERENCE	<b>7"–9"</b> (18–23cm)	<b>7.5"–10"</b> (19–25cm)	8"-10.5" (20-27cm)
MEN'S SHOE	6.5–8.5	9–11	11.5–14
ANKLE CIRCUMFERENCE	<b>7.5"–10"</b> (19–25cm)	8"-10.5" (20-27cm)	8.5"-11.5" (21-29cm)
SIZE	А	В	C

Product Code Example: For product at the top left of page:	Series	Product Style	Size	Color
146CB30	146	C	В	30



#### 142: WOMEN'S CALF STYLE



15–20mmHg Closed Toe Calf Size B in White **142CB00** 

#### 182: MEN'S CALF STYLE



15–20mmHg Closed Toe Calf Size C in Black **182CC99** 

# AVAILABLE STYLE AND COLORS

Closed Toe = ●	White (00)	Black (99)
CALF (C)		•

#### COMPRESSION LEVEL

15–20mmHg

ALSO AVAILABLE IN 20–30mmHg, SEE PAGE 8

WOMEN'S SHOE	5–7	7.5–9.5	10–12
ANKLE CIRCUMFERENCE	<b>7"–9"</b> (18–23cm)	<b>7.5"–10"</b> (19–25cm)	8"-10.5" (20-27cm)
MEN'S SHOE	6.5–8.5	9–11	11.5–14
ANKLE CIRCUMFERENCE	<b>7.5"–10"</b> (19–25cm)	<b>8"–10.5"</b> (20–27cm)	<b>8.5"–11.5"</b> (21–29cm)
SIZE	Α	В	C

Product Code Example: For product at the top left of page:	Series	Product Style	Size	Color
142CB00	142	C	В	00



#### 151: WOMEN'S CALF STYLE



15–20mmHg Closed Toe Calf Size A in Brown **151CA11** 

#### 191: MEN'S CALF STYLE



15–20mmHg Closed Toe Calf Size B in Navy **191CB10** 

Closed Toe = ●	Navy	Brown	Black
	(10)	(11)	(99)
CALF (C)	•	•	•

AVAILABLE STYLE AND COLORS

#### COMPRESSION LEVEL

15–20mmHg ALSO AVAILABLE IN 20–30mmHg, SEE PAGE 11

WOMEN'S SHOE	5–7	7.5–9.5	10–12
ANKLE CIRCUMFERENCE	<b>7"–9"</b> (18–23cm)	<b>7.5"–10"</b> (19–25cm)	<b>8″–10.5″</b> (20–27cm)
MEN'S SHOE	6.5–8.5	9–11	11.5–14
ANKLE CIRCUMFERENCE	<b>7.5"–10"</b> (19–25cm)	<b>8″–10.5″</b> (20–27cm)	8.5"-11.5" (21-29cm)
SIZE	Α	В	С

Product Code Example: For product at the top left of page:	Series	Product Style	Size	Color
151CA11	151	C	Α	11

# -SEASON MERINO WOOL for women & men **FEATURES** Soft, comfortable and itch-free Natural properties of wool make these socks odor resistant Thermoregulating for year-round wear and keeps feet dry **BEST SUITED FOR** Tired, heavy, restless, aching legs Travelers, occupational leg health risks, expecting mothers, family history of chronic vein disease FIBER CONTENT 53% Extra-fine Merino Wool 38% Nylon 9% Spandex Latex-Free NAVY BROWN **BLACK** (99)(10)(11)**ZURICH** COLLECTION

#### 152: WOMEN'S CALF STYLE



15–20mmHg Closed Toe Calf Size A in Brown **152CA11** 

#### 192: MEN'S CALF STYLE



15–20mmHg Closed Toe Calf Size C in Navy **192CC10** 

AVAILABLE STYLE A	AND	COL	ORS
Closed Toe = ●	Navy (10)	Brown (11)	Black (99)
CALF (C)	•	•	•

#### COMPRESSION LEVEL

15–20mmHg ALSO AVAILABLE IN 20–30mmHg, SEE PAGE 13

WOMEN'S SHOE	5–7	7.5–9.5	10–12
ANKLE CIRCUMFERENCE	<b>7"–9"</b> (18–23cm)	<b>7.5"–10"</b> (19–25cm)	8"-10.5" (20-27cm)
MEN'S SHOE	6.5–8.5	9–11	11.5–14
ANKLE CIRCUMFERENCE	<b>7.5"–10"</b> (19–25cm)	8"-10.5" (20-27cm)	8.5"-11.5" (21-29cm)
SIZE	А	В	C

Product Code Example: For product at the top left of page:	Series	Product Style	Size	Color
152CA11	152	C	Α	11

#### MICROFIBER SHADES for women & men **FEATURES** Advanced microfiber technology for ultimate comfort Glides on and off with ease Excellent breathability and moisture management Soft and durable sock for everyday wear **BEST SUITED FOR** Tired, heavy, restless, aching legs Travelers, occupational leg health risks, expecting mothers, family history of chronic vein disease FIBER CONTENT 87% Nylon 13% Spandex Latex-Free DARK NAVY GRAPHITE MINI-STRIPE MINI-STRIPE (03)(07)DARK NAVY GRAPHITE **PINK ONYX** STRIPE STRIPE STRIPE STRIPE (13)(17)(19) NAVY **GRAPHITE HEATHER HEATHER** (23)(27)**ROYAL BLUE** URPLÈ **GRAPHITE ARGYLE ARGYLE ARGYLE ARGYLE** (48)Actual color may vary

#### 143: WOMEN'S CALF STYLE



15–20mmHg Closed Toe Calf Size B in Purple Argyle **143CB46** 

#### 183: MEN'S CALF STYLE



15–20mmHg Closed Toe Calf Size C in Graphite Stripe **183CC17** 

#### AVAILABLE STYLE AND COLORS

Closed Toe = ●	Dark Navy	Graphite	Dark Navy	Pink Stripe	Graphite Stripe	Onyx Stripe
	Mini-Stripe (03)	Mini-Stripe (07)	Stripe (13)	(15)	(17)	(19)
CALF (C)	•	•	•	•	•	•
Closed Toe = ●	Navy Heather	Graphite	Pink Argyle	Purple Argyle	Graphite	Royal Blue
	(23)	Heather (27)	(45)	(46)	Argyle (47)	Argyle (48)
CALF (C)	•	•	•	•	•	•

#### COMPRESSION LEVEL

15-20mmHg

ALSO AVAILABLE IN 20–30mmHg, SEE PAGE 26

WOMEN'S SHOE	5–7	7.5–9.5	10–12
ANKLE CIRCUMFERENCE	<b>7"–9"</b> (18–23cm)	<b>7.5"–10"</b> (19–25cm)	8"-10.5" (20-27cm)
MEN'S SHOE	6.5–8.5	9–11	11.5–14
ANKLE CIRCUMFERENCE	<b>7.5"–10"</b> (19–25cm)	8"–10.5" (20–27cm)	8.5"-11.5" (21-29cm)
SIZE	А	В	С

Product Code Example: For product at the top left of page:	Series	Product Style	Size	Color
143CB46	143	C	В	46

# SHEER FASHION



#### **FEATURES**

Fabric feels soft against the skin

Incredible sheer design in a variety of fashionable colors

Sheer toe and heel area

Comfortable stretch is excellent for everyday wear

Cotton-lined gusset on pantyhose styles

#### **BEST SUITED FOR**

Tired, heavy, restless, aching legs

Travelers, occupational leg health risks, expecting mothers, family history of chronic vein disease

#### FIBER CONTENT

79% Nylon

21% Spandex

(content can vary slightly by style)

Latex-Free













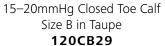
#### CALF AND THIGH SIZING CHART

SIZE	Α	В	С
ANKLE CIRCUMFERENCE	<b>7.5"–9"</b> (19–23cm)	8"-10" (20.5-25cm)	8.5"–10.5" (22–27cm)
WOMEN'S SHOE	5–7	7.5–9.5	10–12

#### **WEIGHT GUIDELINES FOR THIGH STYLE:**

SIZE A: <135LBS., SIZE B: <180LBS., SIZE C: <230LBS.







15–20mmHg Closed Toe Pantyhose Size C in Black **120PC99** 

Closed Toe = ● Open Toe = •	Charcoal (12)	Taupe (29)	Natural (33)	Suntan (36)	Café (73)	Black (99)
CALF (C)	•	•0	•0	•0	•	•
THIGH (N)	•					•
PANTYHOSE (P)	•				•	•
MATERNITY PANTYHOSE (M)			•			•

#### **COMPRESSION LEVEL**

15-20mmHg

#### PANTYHOSE AND MATERNITY SIZING CHART

Height	Lbs/Kg	100 / 45	105 / 48	110 / 50	115 / 52	120 / 54	125 / 57	130 / 59	135 / 61	140 / 64	145 / 66	150 / 68	155 / 70	160 / 73	165 / 75	170 / 77	175 / 80	180 / 82	185 / 84	190 / 86	195 / 89	200 / 91	205 / 93	210 / 95	215/98	220 / 100	225 / 102	230 / 105
4′9″ / 145	cm																											
4′10″ / 147	'cm			9	IZ	F A	Δ																					
4′11″ / 150	)cm						•																					
5′0″ / 152	2cm			IRC	ANI		NICI	=					SI	ZE														
5′1″ / 155	cm				9" (																							
5'2" / 157	'cm				,			_				CIE		.NKL MFE	-	CE							ΙZ	E I	=			
5′3″ / 160	)cm													(20.5			)											
5'4" / 162	2cm			(	IZ	F I	3																AN UM		:NICI			
5′5″ / 165	cm																						0.5"					
5'6" / 167	'cm			IRC	AN UM		NICI	=					SI	ZE	D									Ì				
5'7" / 170	)cm				9" (																							
5'8" / 173	3cm				,			,				CIF		NKL MFE		CF						S	IZI	FF	*			
5′9″ / 175	cm													(20.5			)											
5′10″ / 178	Rcm																						AN UM		NICI			
5′11″ / 180	)cm																						0.5"					
6′ / 183	cm																											

**NOTE:** PLEASE USE PRE-PREGNANCY WEIGHT FOR MATERNITY PANTYHOSE.

\* MATERNITY PANTYHOSE NOT AVAILABLE IN SIZE F.

Product Code Example: For product at the top left of page:	Series	Product Style	Size	Color
120CB29	120	C	В	29

Product Code Example: For 15-20mmHg Open Toe Calf Size C in Suntan:	Series	Product Style	Size	Open Toe	Color
120CC036	120	C	C	0	36

## SOFT SILHOUETTE LEGGINGS



#### **FEATURES**

Stylish, subtle ribbed design looks chic and pairs perfectly with dresses, blouses, tunics and shirts Foldable, comfort-stretch waist band provides a seamless look for all-day wearing comfort

Advanced soft stretch microfiber fabric shapes legs and smooths skin

#### **BEST SUITED FOR**

Tired, heavy, restless, aching legs Occupational leg health risks Family history of chronic vein disease

#### FIBER CONTENT

83% Nylon 17% Spandex

Latex-Free





15–20mmHg Legging Size B in Black **170LB99** 



Non-binding ankle cuff stays comfortably in place for all day wear

Open Foot = 

(99)

(99)

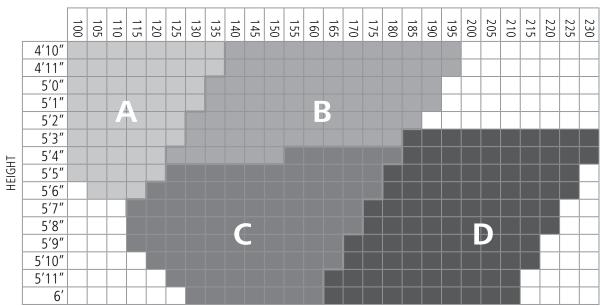
LEGGING (L)

COMPRESSION LEVEL

15-20mmHg

#### SIZING CHART

#### WEIGHT IN LBS.



#### **GUIDELINES FOR ANKLE CIRCUMFERENCE**

**SIZE A:** 7"-9", **SIZE B & C:** 8"-10", **SIZE D:** 8.5"-11.5"

Product Code Example: For product at the top left of page:	Series	Product Style	Size	Color
170LB99	170	L	В	99

# Business casual for men **FEATURES** Stretchable toe fabric and heel design increase comfort and durability Classic ribbed look for everyday wear Wide, non-binding top band for comfortable fit Soft, microfiber inlay yarns **BEST SUITED FOR** Tired, heavy, restless, aching legs Travelers, occupational leg health risks, family history of chronic vein disease FIBER CONTENT 88% Nylon 12% Spandex Latex-Free BROWN **NAVY** (10) CHARCOAL BLACK (12)(99) 58



15–20mmHg Closed Toe Calf Size B in Charcoal **189CB12** 



15–20mmHg Closed Toe Calf Size C in Brown **189CC11** 

Closed Toe = ●	Navy	Brown	Charcoal	Black
	(10)	(11)	(12)	(99)
CALF (C)	•	•	•	•

#### COMPRESSION LEVEL

15-20mmHg

MEN'S SHOE	6.5–8.5	9–11	11.5–14
ANKLE CIRCUMFERENCE	<b>7.5"–10"</b> (19–25cm)	<b>8"–10.5"</b> (20–27cm)	8.5"–11.5" (21–29cm)
SIZE	А	В	С

Product Code Example: For product at the top left of page:	Series	Product Style	Size	Color
189CB12	189	C	В	12





15–20mmHg Calf Size XX-Large in Black **401C299** 



15–20mmHg Calf Size Medium in White **401CM00** 

Closed Toe = ●	White (00)	Black (99)
CALF (C)		•

#### **COMPRESSION LEVEL**

15-20mmHg

WOMEN'S SHOE SIZE	<7.5	7.5–9.5	10–12	12.5–15	≥15.5
MEN'S SHOE SIZE	<6.5	6.5–8.5	9–11	11.5–14	14.5–17
ANKLE CIRCUMFERENCE	<b>7"–9.5"</b> (18–24cm)	<b>7.5"–10"</b> (19–26cm)	<b>8″–10.5″</b> (20–27cm)	8.5"-11.5" (21-29cm)	8.5"-11.5" (21-29cm)
SIZE	S	M	L	x	2

Product Code Example: For product at the top left of page:	Series	mmHg Level	Product Style	Size	Color
401C299	40	1	C	2	99





20–30mmHg Calf Sleeve Size Large in Blood Orange **412VL63** 



20–30mmHg Calf Sleeve Size Medium in Steel Blue **412VM62** 

	White	Blue	Lime	Pink	Purple
	(00)	(50)	(54)	(56)*	(58)*
CALF SLEEVE (V)		•	•	•	•
	Red	Steel Blue	Blood	Limeade	Black
	(59)	(62)	Orange (63)	(64)	(99)
CALF SLEEVE (V)	•	•	•	•	•

<sup>\*</sup> PINK AND PURPLE NOT AVAILABLE IN X-LARGE

#### COMPRESSION LEVEL

20-30mmHg

ANKLE CIRCUMFERENCE	<b>7"–8.5"</b> (18–21.5cm)	<b>8.5"–10"</b> (21.5–25.5cm)	<b>10"–11.5"</b> (25.5–29cm)	11.5" <b>–13</b> " (29–33cm)
CALF CIRCUMFERENCE	<b>11″–15.5″</b> (28–39cm)	12.5"–17.5" (31.5–45cm)	<b>14"–20"</b> (35.5–51cm)	<b>16"-23"</b> (40.5-58cm)
SIZE	S	M	L	x

Product Code Example: For product at the top left of page:	Series	mmHg Level	Product Style	Size	Color
412VL63	41	2	V	L	63

# MERINO OUTDOOR SOCKS



#### **FEATURES**

Soft, comfortable and itch-free

Natural properties of wool make these socks odor-resistant

Mesh flex zones for comfort and ventilation

Cushioned, padded soles protect against blisters

No compression in heel and instep for ease of donning

#### **BEST SUITED FOR**

Tired, heavy, restless, aching legs

Hiking

Fishing & hunting

Post-workout recovery

Outdoor sports and walking

#### FIBER CONTENT

67% Fine Merino Wool

26% Nylon

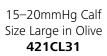
7% Spandex

Latex-Free

CHARCOAL (12)

**OLIVE** (31)







15–20mmHg Calf Size Medium in Charcoal **421CM12** 

Closed Toe = ●	Charcoal (12)	Olive (31)
CALF (C)	•	•

#### **COMPRESSION LEVEL**

15–20mmHg ALSO AVAILABLE IN 20–30mmHg, SEE PAGE 32

MEN'S SHOE SIZE	<6.5	6.5–8.5	9–11	11.5–14
WOMEN'S SHOE SIZE	<7.5	7.5–9.5	10–12	12.5–15
ANKLE CIRCUMFERENCE	<b>7"–9.5"</b> (18–24cm)	<b>7.5"–10"</b> (19–26cm)	<b>8″–10.5″</b> (20–27cm)	8.5" <b>–11.5"</b> (21–29cm)
SIZE	S	M	L	X

Product Code Example: For product at the top left of page:	Series	mmHg Level	Product Style	Size	Color
421CL31	42	1	C	L	31

# EVERSOFT DIABETIC SOCKS





8–15mmHg Closed Toe Calf Size Small in White **160CS00** 



8–15mmHg Closed Toe Calf Size Large in White **160CL00** 

Closed Toe = ● (00) White

CALF (C)

#### **COMPRESSION LEVEL**

8-15mmHg

ALSO AVAILABLE: DIABETIC COMPRESSION SOCKS IN 18–25mmHg, SEE PAGE 34

WOMEN'S SHOE	<71/2	7.5–9.5	10–12	12.5–15
MEN'S SHOE	<61/2	6.5–8.5	9–11	11.5–14
ANKLE CIRCUMFERENCE	<b>7"–9½"</b> (18–24cm)	<b>7.5"–10"</b> (19–26cm)	8"-10.5" (20-27cm)	8.5"-11.5" (21-29cm)
SIZE	S	M	L	x

Product Code Example: For product at the top left of page:	Series	Product Style	Size	Color
160CS00	160	C	S	00

for women & men



**Rubber Gloves** – *Ridged* The practical and protective way to apply and remove your compression stockings.

Package: 12 per pack

SIZE	PRODUCT CODE
SMALL	591R400S
MEDIUM	591R400M
LARGE	591R400L
X-LARGE	591R400X

Package: Single pair

SIZE	PRODUCT CODE
SMALL	591RPRS
MEDIUM	591RPRM
LARGE	591RPRL
X-LARGE	591RPRX



**Latex-Free Gloves** Gripping donning gloves recommended for use in a latex-free environment.

Package: 12 per pack

SIZE	PRODUCT CODE
SMALL	592R400S
MEDIUM	592R400M
LARGE	592R400L
X-LARGE	592R400X

Package: Single pair

SIZE	PRODUCT CODE
SMALL	592RPRS
MEDIUM	592RPRM
LARGE	592RPRL
X-LARGE	592RPRX

#### **GLOVE SIZING CHART** MEASURE CIRCUMFERENCE OF THE HAND AT THE PALM

SMALL	MEDIUM	LARGE	X-LARGE
6.5"-7"	7.5"-8"	8.5"-9"	9.5"-10"
(16.5–18cm)	(19–20.5cm)	(21.5–23cm)	(24–25.5cm)

Video: How to Use the ARION Magnide On/Off To watch the video go to: bit.ly/SIGmofyt



#### ARION Sim-Slide®

SIZE	PRODUCT CODE
SMALL	587SLIDESM
MEDIUM	587SLIDEMD
LARGE	587SLIDELG
X-LARGE	587SLIDEXL

#### SIZING CHART FOR USE WITH OPEN-TOE STYLES

WOMEN'S SHOE SIZE	≤7	71/2-91/2	10–13	≥13½
MEN'S SHOE SIZE	≤5½	6–8	8½-11½	≥12
ARION SIM-SLIDE SIZE	S	M	L	XL



Video: How to Use the ARION Sim-Slide To watch the video go to: bit.ly/SIGssyt

ARION Magnide On/Off®

SIZE	PRODUCT CODE
MEDIUM	587MAGMD
LARGE	587MAGLG
X-LARGE	587MAGXL

SIZING CHART FOR USE WITH CLOSED-TOE STYLES

WOMEN'S SHOE SIZE	≤8½	9–12	≥12½
MEN'S SHOE SIZE	≤7.5	8–11	≥11½
ARION MAGNIDE SIZE	M	L	XL*

\* XL ALSO SUITABLE FOR EXTRA WIDE FEET



For more SIGVARIS videos, including donning tips and product demonstrations, visit our YouTube channel: bit.ly/SIGytch



### **Washing Solution**

Gentle washing solution specifically formulated to help maintain the quality of SIGVARIS compression socks and stockings. Also great for fine washables!

### **Package Options**

CONTAINS	PRODUCT CODE
SIX 16 OZ. BOTTLES (473mL)	586W900
ONE 16 OZ. BOTTLE (473mL)	586W950
TWELVE 2 OZ. BOTTLES (60mL)	586W975
ONE 2 OZ. BOTTLE (60mL)	586W985



### It Stays®

Roll-on water-soluble liquid adhesive to keep stockings in place.

### **Package Options**

CONTAINS	PRODUCT CODE
TWELVE 2 OZ. BOTTLES (60mL)	5811300
ONE 2 OZ. BOTTLE (60mL)	5811350



### **SIMON**

A donning and doffing aid so versatile that it can easily be stowed to accompany you wherever you go.

SIZE	CALF CIRCUMFERENCE	PRODUCT
X-SMALL	25–29cm	589SXS
SMALL	30–38cm	589SSM
MEDIUM	38–46cm	589SMD
LARGE	46–54cm	589SLG



Video: How to Use the SIMON

To watch the video go to: **bit.ly/SIGSIMONC** 



10–15mmHg stocking. Can be used as an under layer to protect fragile skin, secure wound dressings, add 10–15mmHg of compression, or create an easy glide surface to aide in putting on and taking off compression stockings.

For sizing, please refer to the NATURAL RUBBER Calf sizing on page 39.

### Package: 2 per pack

SIZE	PRODUCT CODE
SMALL/SHORT	588USS
SMALL/LONG	588USL
MEDIUM / SHORT	588UMS
MEDIUM / LONG	588UML
LARGE-XL / SHORT	588ULS
LARGE-XL / LONG	588ULL



for women & men



SOS: Slip-On-SIGVARIS The easy way to put on compression stockings.

SIZE	PRODUCT	CODE
ONE SIZE	5855500	



### SIGVARIS Doff N' Donner

A soft device that allows you to quickly guide a compression sock or stocking up and down your leg or arm, making it simple to put on and remove all styles of graduated compression. It is perfect for both self-donning and caregiver use.

SIZE	PRODUCT	CODE
ONE SIZE	583D100	



### SIGVARIS Doff N' Donner Cone

This loading device makes it easy to roll stockings onto the SIGVARIS Doff N' Donner. The bottom of the base firmly attaches to most clean, flat surfaces via suction.

PRODUCT CODE


583D200



Comfortable applicator for use with open toe stockings.

Package: 6 per pack

SIZE	PRODUCT	CODE
ONE SIZE	580F200	



# SYMPTOMS & INDICATIONS

SYMPTOMS / INDICATIONS	COMPRESSION LEVEL AT THE ANKLE
<ul> <li>Tired, achy legs</li> <li>Occupational or evening edema</li> <li>Leg discomfort from long hours of standing or sitting</li> <li>Prevent varicosities &amp; swelling during pregnancy</li> <li>Preventative for legs predisposed to risk</li> <li>Reduce swelling during travel</li> <li>Prevent DVT during travel</li> </ul>	15–20mmHg
Diabetics who experience edema (see Cautions below)	18-25mmHg
<ul> <li>Heavy, fatigued, aching legs</li> <li>Mild edema in lower extremities</li> <li>Mild varicosities with minimal edema</li> <li>Mild varicosities during pregnancy</li> <li>Lymphedema upper extremities</li> <li>Post-procedure of small veins</li> <li>Prevention or management of DVT</li> </ul>	20–30mmHg
<ul> <li>Moderate varicosities with mild to moderate edema (also during pregnancy)</li> <li>Post-procedure of larger veins to maintain treatment success</li> <li>CEAP C3 (edema), C4 (skin changes without ulceration), C5 (skin changes with healed ulceration), C6 (skin changes with active ulcerations)</li> <li>Management and treatment of DVT or Post-Thrombotic Syndrome</li> <li>Superficial phlebitis</li> <li>Lymphedema after decongestant therapy to maintain reduction</li> <li>Orthostatic / postural hypotension</li> <li>Post-fracture, post-traumatic edema</li> <li>Note: A prescription is recommended for stockings with the indications of 30mmHg or higher</li> </ul>	30–40mmHg
<ul> <li>Lymphedema after decongestant therapy to maintain reduction</li> <li>Severe Post-Thrombotic Syndrome</li> <li>Severe varicosities and/or edema</li> </ul>	40mmHg OR HIGHER
<ul> <li>Severe arterial insufficiency, intermittent claudication, ischemia</li> <li>Uncontrolled congestive heart failure</li> </ul>	CONTRAINDICATIONS
<ul> <li>Skin sensitivities or allergies</li> <li>Advanced neuropathy with sensory loss in leg or foot</li> <li>Diabetes with arterial compromise</li> <li>Confinement to bed or non-ambulatory use unless otherwise prescribed by the physician</li> <li>Eczema, hypodermatitis, dermatosclerosis, dermatitis</li> </ul>	CAUTIONS

The therapeutic effect of graduated compression stockings is based on the compression level. With the proper CEAP classification, the correct compression level at the ankle can be chosen. For more severe symptoms, consult with a vascular specialist.

No liability accepted for non-observance of contraindications and cautions.

Fronek HS, Bergan JJ, et al. The Fundamentals of Phlebology: Venous Disease for Clinicians. 2004. pg 151. Blaettner, et al. Leg Symptoms of Healthy People and Their Treatment with Compression Hosiery. Phlebology 2008. Compression therapy of the extremities. Partsch, Rabe, Stemmer. ISBN: 2.85480.770.7.

# GLOSSARY OF TERMS

TERM	DEFINITION	SIGVARIS USAGE
CHRONIC VENOUS DISEASE (CVD)	A disease state comprised of disorders ranging from tired, achy legs, varicose veins, skin issues to venous leg ulcers (open and healed).	SIGVARIS manufactures MEDICAL and WELL BEING products to help reduce the risk of, improve symptoms of, and provide treatment for CVD.
DOUBLE-COVERED YARN	Spandex fibers are covered twice with yarn to prevent bare spandex from touching the skin for improved wearing comfort.	Used in nearly all SIGVARIS graduated compression socks and hosiery to create products that are easy to put on and take off, while also providing greater comfort.
DEEP VEIN THROMBOSIS (DVT)	A blood clot in a deep vein, most commonly in the lower leg or thigh.	SIGVARIS cares about DVT prevention. Clinical evidence supports the use of graduated compression to help prevent DVTs and the more serious complication of PE (Pulmonary Embolism), which can be life-threatening.
GRADUATED COMPRESSION VS. ANTI-EMBOLISM	Graduated compression is for ambulatory patients, whereas anti-embolism stockings are for non-mobile patients.	SIGVARIS offers true graduated compression, meaning products are tightest at the ankle and decrease in pressure going up the leg to help improve circulation.
HYPOALLERGENIC	Designed to minimize the chance of an allergic reaction.	SIGVARIS offers latex-free products and cotton fabrics for those with sensitive skin and allergies. Also, many SIGVARIS accessories are designed for consumers with sensitive skin.
ISO CERTIFIED	SIGVARIS is ISO (International Organization for Standardization) certified, indicating we have a quality system in place that meets the requirements to manufacture Class II medical devices.	SIGVARIS follows ISO Standard 13485:2003 for our products manufactured in North and South America.
MICROFIBER	An extremely fine synthetic fiber knitted into textiles with the texture and drape of natural-fiber fabric.  This fabric has excellent breathability.	Used to create products with a soft and comfortable feel. Find this fiber in SOFT OPAQUE, MICROFIBER SHADES, MIDTOWN MICROFIBER and BUSINESS CASUAL.
mmHg (MILLIMETERS OF MERCURY)	Defined as the extra pressure generated by a column of mercury one millimeter high; the same measurement used for blood pressure.	SIGVARIS products are offered in several ranges of compression levels based on this measurement.
MERINO WOOL	Merino is the softest and finest wool available in the world and is inherently itch-free.	SIGVARIS uses this premium wool yarn to create soft products that are thermoregulating for use in all seasons. Used in MERINO OUTDOOR SOCKS, MERINO OUTDOOR PERFORMANCE SOCKS and ALL-SEASON MERINO WOOL.
SEA ISLAND COTTON	Sea Island Cotton is the rarest cotton in the world and represents the finest in cotton softness.	SIGVARIS uses the highest-quality yarns in the industry to create products that are best in class. Look for this fine quality cotton in our SEA ISLAND COTTON SOCKS.
sensinnov®	A patented SIGVARIS silicone top band that gently grips the skin and keeps the band in place all day.	This top band is featured in EVERSHEER, SOFT OPAQUE, ALLURE and MIDTOWN MICROFIBER to help keep thigh-high stockings in place all day long.
Supima COTTON SUPIMA° WORLD'S FINEST COTTONS	Supima accounts for only about three percent of annual cotton production in the United States. Its fineness and longer staple length make it a premium cotton fiber.	SIGVARIS uses this premium cotton yarn in the COTTON, SEA ISLAND COTTON, CASUAL COTTON and CUSHIONED COTTON products, making them comfortable and ideal for those with sensitive skin.





The Worldwide Leader in Compression Therapy

Please turn this Catalog over to see our Inelastic Wraps and Bandaging Systems for Lymphedema, Wound Care and Complex Edemas



Please turn this Catalog over to see our Graduated Compression Socks & Hosiery for Chronic Venous Disease

The Worldwide Leader in Compression Therapy





# SIGVARIS COMPRESSION THERAPY FOR ANY CONDITION



Lymphedema, venous disease, and phlebolymphedema are just a few of the conditions that SIGVARIS compression garments can help manage.

Clinicians, dealers and patients have all contributed to the design and features of every SIGVARIS product.

The result is a range of products to address many types of edema, but with a single purpose: to achieve an improved quality of life.





SIGVARIS, INC. 103055 Riley Street Suite 30 Holland, MI 49424

### UPPER EXTREMAITY

	SERIES	PAGE	STAGE 0-I*	STAGE II*	STAGE III*
	CHIPSLEEVE	6	•	•	
ARM	COMPRESLEEVE	8	•	•	
AR	COMPREFLEX	10	•	•	
	MEDAFIT	12		•	•

	SERIES	PAGE	STAGE 0-I*	STAGE II*
FACE	NECK/MANDIBLE PAD	18	•	•
	COMPREVEST	20	•	•
ORSC	CHIPVEST CUSTOM	22	•	•
	COMPRESHORTS	24	•	•

	MEDAHAND	14
A	MEDAGLOVE	14
I	DORSAL POCKET GLOVE	14

### IOWER FXTREAMITY

	SERIES	PAGE	STAGE 0-I*	STAGE II*	STAGE III*	WOUND CARE	CVI
	CHIPSLEEVE BK/TH	28/30	•	•			
	COMPRESLEEVE BK	32	•	•			
	COMPREFIT BK	34	•	•		•	•
	Comprefit Nf	36	•	•		•	•
	COMPREFIT PLUS	38	•	•		•	•
	COMPREFIT TC	40	•	•			•
LEG	COMPREFLEX BK	42	•	•		•	•
	compreflex Nf	44	•	•		•	•
	Compreflex lite transition	46	•	•			•
	COMPREFLEX LITE COMPLETE	48	•	•			•
	COMPREFLEX TC	50	•	•			•
	coolflex Nf	52	•	•			•
	medafit bk/th	54/56		•	•		

	SERIES	PAGE
	COMPREBOOT LITE	58
FOOT	COMPREBOOT	58
	COMPREBOOT PLUS	58

BK = BELOW KNEE TC = THIGH COMPONENT TH = THIGH HIGH \*LYMPHEDEMA

# SIGVARIS ACCESSORIES & THERAPY SUPPLIES

ACCESSORY	PAGE
socks & liners	62
strap extenders	63
COMPREKNEE	63
CHIP PADS	64
GENIFIT CHIP PAD	65

THERAPY SUPPLIES	PAGE
COMPREFLEX REDUCE BK	66
COMPREFLEX REDUCE BOOT	66
COMPREFLEX REDUCE TC	68
COMPREFLEX REDUCE KNEE	68
BANDAGE KITS	70
BANDAGES	72
GAUZE & TAPE	72
STOCKINETTE	72
PADDING & FOAM	73

# SIGVARIS CUSTOM

SERIES	PAGE
CUSTOM CHIPSLEEVE ARM	76
ARMASSIST	78
MEDABOOT	81
legassist below knee	82
legassist below knee with shelf	84
legassist lobule compression system	87
LEGASSIST THIGH HIGH	90

# SIGVARIS ARM & HAND PRODUCTS



# COMFORTABLE SOLUTIONS FOR BOTH DAY & NIGHT

SIGVARIS arm compression garments are ideal for treating all stages of lymphedema. The garments are comfortable and easy to use, promoting patient compliance and improved quality of life.



The DORSAL POCKET GLOVE treats areas that are difficult to compress, including the full length of individual fingers, and features finger loops for doffing assistance.



Shown with PINK OVERSLEEVE

### **FEATURES**

15–25mmHg of mild, gradient compression from hand to axilla when used with the OVERSLEEVE (included)

Open-cell foam chips massage fibrotic tissue, stimulating fluid movement and helping to soften the superficial tissue

Use as a bandage liner or independent compression garment

Four-way stretch fabric contains moisturewicking, odor control properties

Safe for day or nighttime use

Custom size available (see page 76)

Easy care - machine wash and dry

Latex-free

### INDICATIONS

Stage I or II Lymphedema

Mild fibrosis

Post-surgical edema

### INCLUDES

CHIPSLEEVE Arm

OVERSLEEVE (5–10mmHq)

Pair cotton liners



FOAM CHIPS Open-cell foam chips massage superficial lymphatics

DIRECTIONAL CHANNELS Channel formations facilitate efficient lymph drainage



BLACK







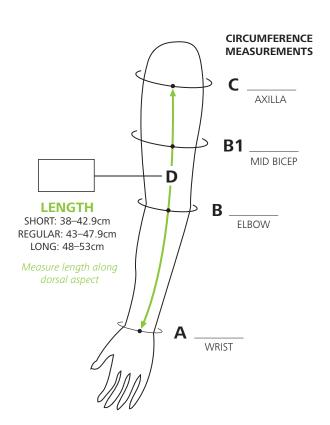


### **INCLUDES OVERSLEEVE**

Six different OVERSLEEVE patterns available! The CHIPSLEEVE provides 15-25mmHg of mild, gradient compression when used with the OVERSLEEVE

P.O. #	Acco	unt #	Contact			Date		
Phone	Patie	nt Name				Age	Height	Weight
Company Name								
Dropship Name & Address								
PRODUCT INFORM	<b>NATION</b>							
Arm □ LEFT □ RIGHT	Size		Length		Item #			
OVERSLEEVE COLOR  BLACK NAV	/ □ PINK	☐ TIE DYE	☐ BLUE HORIZON	□ <i>LEOPARD</i>	NOTE: If no color is selected,	BLACK wi	ll be inclu	ded.

### Measuring instructions on page 93



### CHIPSLEEVE ARM SIZING CHART (A-C)

	SMALL	MEDIUM	LARGE	XLARGE	XXLARGE
С	23-32cm	28-37cm	33-43cm	39–49cm	44-54cm
В1	22-30cm	26-34cm	30–39cm	35-44cm	39–49cm
В	20-27cm	24-31cm	28-35cm	32-39cm	36-43cm
Α	14-17cm	15-18cm	16-19cm	18-20cm	19-22cm
		1	LEFT		
SHORT	2631-ARS-L	2632-ARS-L	2633-ARS-L	2634-ARS-L	2635-ARS-L
REGULAR	2631-ARR-L	2632-ARR-L	2633-ARR-L	2634-ARR-L	2635-ARR-L
LONG	2631-ARL-L	2632-ARL-L	2633-ARL-L	2634-ARL-L	2635-ARL-L
		R	IGHT		
SHORT	2631-ARS-R	2632-ARS-R	2633-ARS-R	2634-ARS-R	2635-ARS-R
REGULAR	2631-ARR-R	2632-ARR-R	2633-ARR-R	2634-ARR-R	2635-ARR-R
LONG	2631-ARL-R	2632-ARL-R	2633-ARL-R	2634-ARL-R	2635-ARL-R

Custom sizes and configurations are available for CHIPSLEEVE. For more information, please see page 76 or speak with your SIGVARIS Sales Representative or Customer Care: 1-800-322-7744.

# COMPRESLEEVE ARM



### **FEATURES**

20–30mmHg of moderate, gradient compression from hand to axilla

Designed to replace day or nighttime bandaging

Unique lycra / cotton blend creates comfortable, short-stretch compression

WAVEFOAM creates pressure ridges to facilitate fluid drainage

Attached hand piece provides additional palm compression

Easy care - machine wash and dry Latex-free

### **INDICATIONS**

Stage I or II Lymphedema Mild fibrosis Post-surgical edema

### **INCLUDES**

COMPRESLEEVE Arm
Donning Loop
Pair cotton liners



**HIGHLY ADJUSTABLE**Garment secures with adjustable tabs that create a snug, custom-like fit



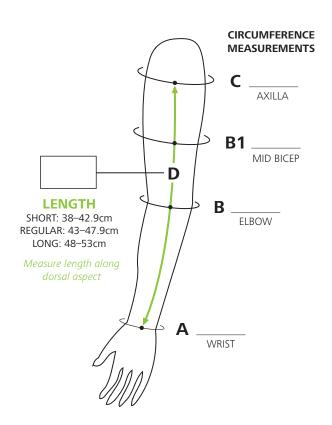
WAVEFOAM
The inner WAVEFOAM creates high / low
pressure channels to promote fluid movement



ATTACHED HAND PIECE Features an attached, adjustable hand piece for added palm compression

P.O. #	Account #	Contact		Date		
Phone	Patient Name			Age	Height	Weight
Company Name						
Dropship Name & Address						
PRODUCT INFORMATIO	N					
Arm □ LEFT □ RIGHT	Size	Length	Item #			

### Measuring instructions on page 93



### COMPRESLEEVE ARM SIZING CHART (A-C)

	SMALL	MEDIUM	LARGE	XLARGE
С	23-32cm	28-37cm	33–43cm	39–49cm
В1	22-30cm	26-34cm	30-39cm	35-44cm
В	20-27cm	24-31cm	28-35cm	32-39cm
А	14-17cm	15-18cm	16-19cm	18-20cm
		LEFT		
SHORT	1501-ARS-L	1502-ARS-L	1503-ARS-L	1504-ARS-L
REGULAR	1501-ARR-L	1502-ARR-L	1503-ARR-L	1504-ARR-L
LONG	1501-ARL-L	1502-ARL-L	1503-ARL-L	1504-ARL-L
		RIGHT		
SHORT	1501-ARS-R	1502-ARS-R	1503-ARS-R	1504-ARS-R
REGULAR	1501-ARR-R	1502-ARR-R	1503-ARR-R	1504-ARR-R
LONG	1501-ARL-R	1502-ARL-R	1503-ARL-R	1504-ARL-R

# COMPREFLEX ARM



OPTIONAL HAND PIECE
DORSAL POCKET GLOVE may be paired
with COMPREFLEX Arm. See page 14 for
additional information and order form

### **FEATURES**

Provides mild/moderate compression

Unique elbow design for 90 degree range of motion

Soft, conforming Breathe-O-Prene® provides a comfortable fit and wicks away moisture

Easy to adjust straps

Available in black or beige

Easy care - machine wash and dry

Latex-free

### **INDICATIONS**

Stage I or II Lymphedema Post-surgical edema

### **INCLUDES**

COMPREFLEX® Arm

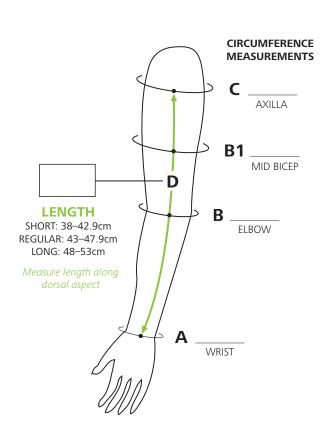
Pair cotton liners



P.O. #	Account #	Contact		Date		
Phone	Patient Name			Age	Height	Weight
Company Name						
Dropship Name & Address						
PRODUCT INFORMATIO	)N					
Arm □ LEFT □ RIGHT	Size	Length	Item #	Color	K □BEI	IGE

A PDF of this order form can be found online at bit.ly/SIGmccOrderforms

### Measuring instructions on page 93



### COMPREFLEX ARM SIZING CHART (A-C)

	SMALL	MEDIUM	LARGE	XLARGE
С	23-32cm	28-37cm	33-43cm	39–49cm
В1	22-30cm	26-34cm	30-39cm	35-44cm
В	20-27cm	24-31cm	28-35cm	32–39cm
А	14-19cm	15-20cm	16-21cm	18-23cm
		BLACK		
SHORT	1401-ARS	1402-ARS	1403-ARS	1404-ARS
REGULAR	1401-ARR	1402-ARR	1403-ARR	1404-ARR
LONG	1401-ARL	1402-ARL	1403-ARL	1404-ARL
		BEIGE		
SHORT	1411-ARS	1412-ARS	1413-ARS	1414-ARS
REGULAR	1411-ARR	1412-ARR	1413-ARR	1414-ARR
LONG	1411-ARL	1412-ARL	1413-ARL	1414-ARL

### MEDAFIT ARM



### WAVEFOAM LINER

The inner foam liner has high / low pressure ridges help facilitate lymph movement



### INCLUDES MEDAHAND

The MEDAHAND provides comfortable, moderate compression

### **FEATURES**

30–40mmHg of firm, gradient compression from hand to axilla

The inner WAVEFOAM liner creates high/low pressure ridges to promote lymph drainage

Outer shell fabric is very durable, and provides firm compression

Replaceable straps and foam liner extend the garment life

Separate MEDAHAND garment constructed with chipped foam

UNISTRAP can be wrapped around the hand piece for additional compression

Safe for day or night use

Easy care - machine wash and dry

Latex-free

### INDICATIONS

Stage II or III lymphedema

Limb fills quickly when compression is removed

Fibrotic tissue is present

Higher compression levels needed

### INCLUDES

MEDAFIT Arm UniStrap

MEDAHAND Pair cotton liners

Donning Loop

### HAND GARMENT UPGRADES

Upgraded hand compression options are available at an additional cost (see page 14 for additional information)



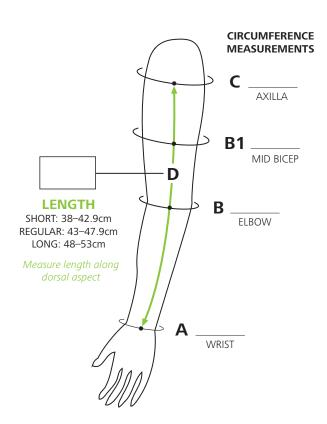




DORSAL POCKET GLOVE

P.O. #	Account #	Contact	Date		
Phone	Patient Name		Age	Height	Weight
Company Name					
Dropship Name & Address					
PRODUCT INFORMATIO	)N				
Arm □ LEFT □ RIGHT		Hand Options			
Size		☐ MEDAHAND (Included)	Size		
Length		☐ MEDAGLOVE (Upcharge)	Size		
Item #		□ DORSAL POCKET GLOVE (Upcharge)	Size		

### Measuring instructions on page 93



### MEDAFIT ARM SIZING CHART (A-C)

WEDAFII AKW SIZING CHAKI (A-C)						
	SMALL	MEDIUM	LARGE	XLARGE		
С	23-32cm	28-37cm	33-43cm	39–49cm		
В1	22-30cm	26-34cm	30–39cm	35-44cm		
В	20-27cm	24-31cm	28-35cm	32–39cm		
Α	14-17cm	15-18cm	16-19cm	18-20cm		
		LEFT				
SHORT	1201-ARS-L	1202-ARS-L	1203-ARS-L	1204-ARS-L		
REGULAR	1201-ARR-L	1202-ARR-L	1203-ARR-L	1204-ARR-L		
LONG	1201-ARL-L	1202-ARL-L	1203-ARL-L	1204-ARL-L		
		RIGHT				
SHORT	1201-ARS-R	1202-ARS-R	1203-ARS-R	1204-ARS-R		
REGULAR	1201-ARR-R	1202-ARR-R	1203-ARR-R	1204-ARR-R		
LONG	1201-ARL-R	1202-ARL-R	1203-ARL-R	1204-ARL-R		

### HAND SIZING CHART (A-E)

	SMALL	MEDIUM	LARGE	X LARGE	
E	15-19cm	19-22cm	22-26cm	26-29cm	
Α	14-20cm	16-22cm	22cm 18–24cm 20–26		
		MEDAHA	ND		
RIGHT	1201-HDR-R	1202-HDR-R	1203-HDR-R	1204-HDR-R	
LEFT	1201-HDR-L	1202-HDR-L	1203-HDR-L	1204-HDR-L	

# HAND COMPRESSION

### **MEDAHAND**



### **FEATURES**

Breathable / moisture wicking / anti-odor and soil-release fabric Open-cell foam chips gently massage tissue Conforming design ensures proper fit and gradient compression

### **MEDAGLOVE**



### **FEATURES**

Breathable / moisture wicking / anti-odor and soil-release fabric

Open-cell foam chips gently massage tissue Conforming design with finger separation ensures proper fit

Effective as a compression garment or bandage liner

Gradient compression from fingers to wrist

### DORSAL POCKET GLOVE



### **FEATURES**

Dorsal pocket holds CHIP PAD Dorsum or other therapeutic insert

Full finger compression with doffing loops for easy use

Palm pad provides soft, mild compression Ultra-thin profile for full hand function during use

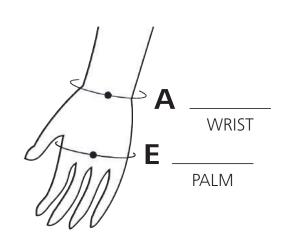




P.O. #	Account #	Contact	Date		
Phone	Patient Name		Age	Height	Weight
Company Name					
Dropship Name & Address					
PRODUCT INFORMATI	ON				
Hand Style					
□ MEDAHAND		Size	Item #		
□ MEDAGLOVE		Size	Item #		
□ DORSAL POCKET GLO	OVE	Size	Item #		

### **CIRCUMFERENCES**

Measure circumference at Palm and record on line E. Measure at Wrist, and record on line A.



### HAND SIZING CHART (A-E)

		SMALL	MEDIUM	LARGE	X LARGE
	E	15–19cm	19-22cm	22-26cm	26–29cm
	Α	14-20cm	16-22cm	18-24cm	20-26cm

### MEDAHAND

RIGHT	1201-HDR-R	1202-HDR-R	1203-HDR-R	1204-HDR-R
LEFT	1201-HDR-L	1202-HDR-L	1203-HDR-L	1204-HDR-L

### MEDAGLOVE

RIGHT	1201-GLR-R	1202-GLR-R	1203-GLR-R	1204-GLR-R
LEFT	1201-GLR-L	1202-GLR-L	1203-GLR-L	1204-GLR-L

### **DORSAL POCKET GLOVE**

RIGHT	1201-DGR-R	1202-DGR-R	1203-DGR-R	1204-DGR-R
LEFT	1201-DGR-L	1202-DGR-L	1203-DGR-L	1204-DGR-L

# SIGVARIS TORSO PRODUCTS



# THERAPEUTIC RESULTS PATIENTS CAN SEE & FEEL

SIGVARIS torso compression garments are designed to treat mild edema and stage I or stage II lymphedema. Swelling in the lower torso, chest and neck is often difficult to safely and effectively address. SIGVARIS offers customizable options, such as the addition of drain tube pockets and holes for a trach tube or a catheter to address a wide variety of patient needs.

# NECK/MANDIBLE PAD



### **FEATURES**

Provides 15–25mmHg of mild compression for the neck and lower face

Conforming design and materials ensure a comfortable fit

Straps are easily adjusted and feature durable, medical grade material

Easy care - machine wash and dry

Four-way stretch fabric contains moisturewicking, odor control properties

Latex-free

### **INDICATIONS**

Stage I or II Lymphedema Post-surgical edema

### **INCLUDES**

1 NECK/MANDIBLE PAD

### ONE PIECE GARMENT

The NECK/MANDIBLE PAD is a one piece garment that provides soft, mild compression to the lower face and neck.

Straps secure at the top of the head and behind the neck to ensure a comfortable fit. The strap fabric is high quality, medical grade, and allows for some adjustability.



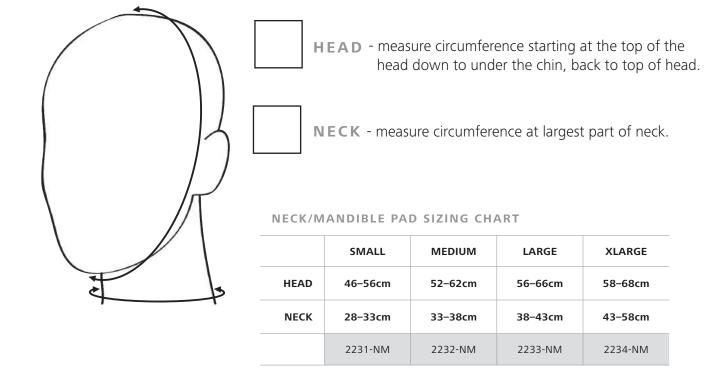
### **DIRECTIONAL CHANNELS**

Channel formations facilitate efficient lymph drainage

### FOAM CHIPS

Open-cell foam chips massage superficial lymphatics

P.O. #	Account #	Contact		Date		
Phone	Patient Name			Age	Height	Weight
Company Name						
Dropship Name & Address						
PRODUCT INFORMATIO	N					
Size ☐ SMALL ☐ MEDIUM	□ LARGE □ X-LARGE		Item #			



### COMPREVEST



### **FEATURES**

15–25mmHg of mild, supportive compression

Features anterior hook adjustment for optimal fit

Straps are easily adjusted and feature durable, medical grade material

Interior pockets hold CHIP PAD Bra or prosthetic insert

Easy care - machine wash and dry

Caution: elastic band contains Natural Rubber Latex which may cause allergic reactions

### **INDICATIONS**


Stage I or II Lymphedema

Pitting edema, non-fibrotic

Post-surgical edema from mastectomy, lumpectomy or reconstructive procedures

### INCLUDES

1 COMPREVEST







### CHIP PADS

CHIP PAD Bra is easily inserted into the interior side pocket of the COMPREVEST

### **DRAIN TUBE POCKET**

This accessory attaches to the inside of the waist band and holds a drain tube and pouch





P.O. #	Account #	Contact	Date		
Phone	Patient Name		Age	Height	Weight
Company Name					
Dropship Name & Address					
PRODUCT INFORMATIO	N				
Color □ BLACK □ WHITE		Accessories (Additional cost)			
Size		☐ CHIP PAD HALF (breast to under arm, see page 52)	Color	CK UW	HITE
Item #		CHIP PAD FULL (breast to spine, see page 52)	Color	CK UW	HITE
		□ DRAIN TUBE POCKET (see page 52)	Color BLAC	CK \( \Bu \text{W} \)	HITE

### STEP ONE

Measure the circumference at the fullest part of bust.





### STEP TWO

Measure the circumference in inches directly under the bust (where a regular bra sits).

BAND SIZE





### STEP THREE

Determine the **Cup Size**: subtract the **Band** from the **Bust**.

CUP SIZE

2'' or less = A/B

2'' - 4'' = C/D

4" - 6" **= DD/DDD** 

### COMPREVEST SIZING CHART

	SMALL	MEDIUM	LARGE	XLARGE	XXLARGE	
BAND SIZE	28-30in	32-34in	36-38in	40-42in	44-46in	
	BLACK					
A/B	2201-BRR-A	2202-BRR-A	2203-BRR-A	2204-BRR-A	2205-BRR-A	
C/D	2201-BRR-C	2202-BRR-C	2203-BRR-C	2204-BRR-C	2205-BRR-C	
DD/DDD	2201-BRR-D	2202-BRR-D	2203-BRR-D	2204-BRR-D	2205-BRR-D	
		WI	HITE			
A/B	2281-BRR-A	2282-BRR-A	2283-BRR-A	2284-BRR-A	2285-BRR-A	
C/D	2281-BRR-C	2282-BRR-C	2283-BRR-C	2284-BRR-C	2285-BRR-C	
DD/DDD	2281-BRR-D	2282-BRR-D	2283-BRR-D	2284-BRR-D	2285-BRR-D	



Bilateral channeling shown

### **FEATURES**

Provides mild/moderate compression

Open-cell foam chips help soften fibrotic areas

Straps are easily adjusted and feature durable, medical grade material

Four-way stretch fabric contains moisture-wicking, odor control properties

Back drawstring and corset design allows patient to adjust garment easily

Easy care - machine wash and dry

Caution: back draw string contains Natural Rubber Latex which may cause allergic reactions

### INDICATIONS

Stage I or II Lymphedema

Mild fibrosis

Post-surgical edema

### **INCLUDES**

1 CHIPVEST



Shoulder straps are adjustable

### DIRECTIONAL **CHANNELS**

Channel formations facilitate efficient lymph drainage

### FOAM CHIPS

Open-cell foam chips massage superficial lymphatics

> The drawstring may be adjusted to ensure a comfortable fit



P.O. #	Account #	Contact		Date		
Phone	Patient Name			Age	Height	Weight
Company Name						
Dropship Name & Address						
PRODUCT INFORMATIO	N					
Channeling □ FULL (Bilateral) □ LE	FT SIDE (Unilateral) □ RI	GHT SIDE (Unilateral)	<sup>ltem #</sup> 2239-VS			

### STEP ONE

Measure the **Length** in centimeters from the Suprasternal Notch to the waist.

# STEP TWO Measure Circumferences in centimeters. CIRCUMFERENCES: AXILLA LENGTH: Suprasternal Notch to Waist XYPHOID PROCESS WAIST MID-HIP



### **FEATURES**

10–15mmHg of supportive, mild compression for truncal / abdominal lymphedema

Soft, breathable fabric reduces moisture containment

Reinforced seams for durability

Machine wash and dry

May be paired with the GENIFIT CHIP PAD for additional genital support (see page 65)

Caution: elastic band on sizes 2XLRG and above contain Natural Rubber Latex which may cause allergic reactions

### INDICATIONS

Stage I or II Lymphedema

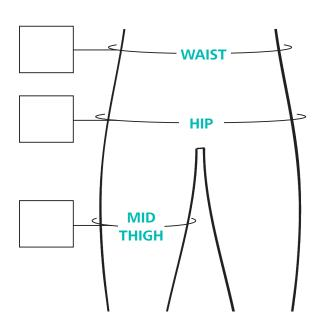
Mild fibrosis

Post-surgical edema

### **INCLUDES**

1 COMPRESHORTS

# **STANDARD SIZE**



### COMPRESHORTS SIZING CHART (WAIST, HIP, MIDTHIGH)

	WAIST	HIP	MIDTHIGH	ITEM NUMBER
SMALL	69-76cm	84-91cm	41–46cm	1301-CS
SMALL MAX	76-86cm	91–102cm	41–46cm	1301-CM
MEDIUM	76-86cm	91–102cm	46-53cm	1302-CS
MED. MAX	86-97cm	102-112cm	46-53cm	1302-CM
LARGE	86-97cm	102-112cm	53-61cm	1303-CS
LRG MAX	97-112cm	112-127cm	53-61cm	1303-CM
XLARGE	97-112cm	112-127cm	61-71cm	1304-CS
XLRG MAX	112-132cm	127-147cm	61-71cm	1304-CM
2XLARGE	112-132cm	127-147cm	71–81cm	1305-CS
2XLRG MAX	132-152cm	147-168cm	71–81cm	1305-CM
3XLARGE	132-152cm	147-168cm	81-91cm	1306-CS
3XLRG MAX	152-172cm	168-188cm	81-91cm	1306-CM
4XLARGE	152-172cm	168-188cm	91–101cm	1307-CS
4XLRG MAX	172-193cm	188-208cm	91–101cm	1307-CM
5XLARGE	172-193cm	188-208cm	101-112cm	1308-CS

P.O. #	Account #	Contact	Date		
Phone	Patient Name		Age	Height	Weight
Company Name					
Dropship Name & Address					
PRODUCT INFORMATIO	N .				
<sup>Size</sup> □ STANDARD		Size  CUSTOM			
Standard Size		Custom Waist Measurement	Custom Hip Measurement		
Item #		Custom Midthigh Measurement			

# **CUSTOM SIZE**

Excellent choice for patients with lipedema, or who are outside of standard size ranges.

### STEP ONE

Record the **WAIST**, **HIP**, and **MIDTHIGH** measurements

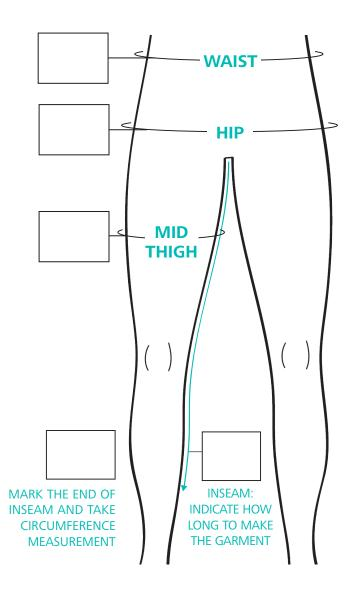
### STEP TWO

Measure from the groin down and indicate the garment inseam length, record in the corresponding box

### STEP THREE

Mark the end of the inseam and take a circumference measurement at that point, record in the corresponding box

After recording these measurements, please call Customer Care: 1-800-322-7744.





# SOLUTIONS FOR PATIENTS VVITH CVI, ULCERS AND OTHER COMPLEX EDEMAS

SIGVARIS leg garments are comfortable and easy to don and doff, promoting patient compliance and improved quality of life.

The variety of the SIGVARIS compression line ranges from mild compression with chipped foam, to firm, non-elastic compression.







FOAM CHIPS

Open-cell foam chips massage superficial lymphatics

### DIRECTIONAL CHANNELS

Channel formations facilitate efficient lymph drainage



**BASIC LINER** Non-compressive

- Easy to apply knee-high liners
- dri*release*® moisture wicking and odor control
- Flat seams for added comfort
- Silver ionized treatment for bacteriostatic properties

### **FEATURES**

15–25mmHg of mild, gradient compression from foot to below knee when used with the OVERSLEEVE (included)

Open-cell foam chips massage fibrotic tissue, stimulating fluid movement and helping to soften the superficial tissue

Use as a bandage liner or independent compression garment

Four-way stretch fabric contains moisturewicking, odor control properties

Safe for day or nighttime use

Easy care - machine wash and dry

Latex-free

### INDICATIONS

Stage I or II Lymphedema

Mild fibrosis

Post-surgical edema

### INCLUDES

1 CHIPSLEEVE BK

1 OVERSLEEVE (5–10mmHg)

Pair of non-compressive BASIC liners



TIE DYE

**BLUE HORIZON** 













NAVY

Shown with BLACK OVERSLEEVE

### **INCLUDES OVERSLEEVE**

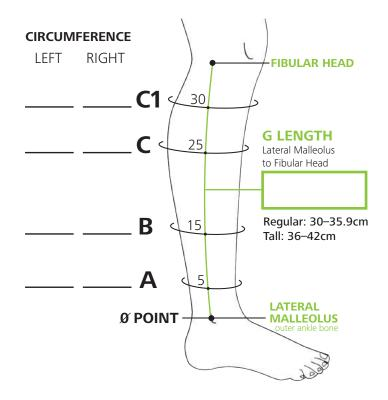
Six different OVERSLEEVE patterns available! The CHIPSLEEVE provides 15-25mmHg of mild, gradient compression when used with the OVERSLEEVE

P.O. #	Account #	Contact			Date		
Phone	Patient Name				Age	Height	Weight
Company Name							
Dropship Name & Address							
PRODUCT INFORMA	TION						
Leg □ LEFT □ RIGHT	Size	Length		Item #			
Leg □ LEFT □ RIGHT	Size	Length		Item #			
OVERSLEEVE Color  BLACK NAVY	□ PINK □ TIE DYE	□ BLUE HORIZON	□LEOPARD	NOTE: If no color is selected	ed, BLACK wi	ll be inclu	ded.

### Measuring instructions on page 93

CHIPSLEEVE - BK SIZING CHART (A-C1, NO FOOT)

	SMALL	MEDIUM	LARGE	XLARGE	XXLARGE
C1	32–42cm	37–47cm	42-52cm	51–61cm	58-68cm
С	29–39cm	34-44cm	39–49cm	48–58cm	55-65cm
В	24-34cm	29-39cm	33-43cm	41–51cm	44–55cm
А	20–29cm	21–30cm	25-36cm	32-42cm	33-43cm
REGULAR	2631-BKR	2632-BKR	2633-BKR	2634-BKR	2635-BKR
TALL	2631-BKT	2632-BKT	2633-BKT	2634-BKT	2635-BKT



### CHIPSLEEVE THIGH HIGH



### **FEATURES**

15–25mmHg of mild, gradient compression from foot to gluteal fold when used with the OVERSLEEVE (included)

Open-cell foam chips massage fibrotic tissue, stimulating fluid movement and helping to soften the superficial tissue

Use as a bandage liner or independent compression garment

Four-way stretch fabric contains moisturewicking, odor control properties

Safe for day or nighttime use

Easy care - machine wash and dry

Latex-free

### INDICATIONS

Stage I or II Lymphedema

Mild fibrosis

Post-surgical edema

### INCLUDES

1 CHIPSLEEVE TH

1 OVERSLEEVE (5–10mmHg)

Pair of non-compressive cotton liners



**FOAM CHIPS**Open-cell foam chips massage superficial lymphatics

### **DIRECTIONAL CHANNELS**

Channel formations facilitate efficient lymph drainage



### **INCLUDES OVERSLEEVE**

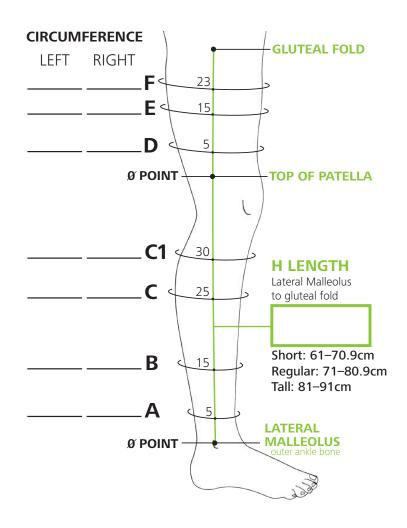
Six different OVERSLEEVE patterns available! The CHIPSLEEVE provides 15–25mmHg of mild, gradient compression when used with the OVERSLEEVE

P.O. #	Account #	Contact			Date		
Phone	Patient Name				Age	Height	Weight
Company Name							
Dropship Name & Address							
PRODUCT INFORMA	ATION						
Leg □ LEFT □ RIGHT	Size	Length		Item #			
Leg □ LEFT □ RIGHT	Size	Length		Item #			
OVERSLEEVE Color  BLACK NAVY	□ PINK □ TIE DYE	□ BLUE HORIZON	□LEOPARD	NOTE: If no color is selected	ed, BLACK wi	ll be inclu	ded.

### Measuring instructions on page 93

CHIPSLEEVE - TH SIZING CHART (A-F, NO FOOT)

	SMALL	MEDIUM	LARGE	XLARGE		
F	48-58cm	56-66cm	64-74cm	74-84cm		
E	43-53cm	51-61cm	58-68cm	68-78cm		
D	38-48cm	46-56cm	53-63cm	63-73cm		
C1	32-42cm	37-47cm	42-52cm	51-61cm		
С	29-39cm	34–44cm	39–49cm	48-58cm		
В	24-34cm	29-39cm	33-43cm	41–51cm		
Α	20-29cm	21-30cm	25-36cm	32-42cm		
		LEFT				
SHORT	2631-THS-L	2632-THS-L	2633-THS-L	2634-THS-L		
REGULAR	2631-THR-L	2632-THR-L	2633-THR-L	2634-THR-L		
TALL	2631-THT-L	2632-THT-L	2633-THT-L	2634-THT-L		
RIGHT						
SHORT	2631-THS-R	2632-THS-R	2633-THS-R	2634-THS-R		
REGULAR	2631-THR-R	2632-THR-R	2633-THR-R	2634-THR-R		
TALL	2631-THT-R	2632-THT-R	2633-THT-R	2634-THT-R		



# Compresieeve below knee



#### **FEATURES**

20–30mmHg of moderate, gradient compression from foot to below knee

Designed to replace day or nighttime bandaging

Unique lycra / cotton blend creates comfortable, short-stretch compression

WAVEFOAM creates pressure ridges to facilitate fluid drainage

Easy care - machine wash and dry Latex-free

#### INDICATIONS

Stage I or II Lymphedema Mild fibrosis Post-surgical edema

#### **INCLUDES**

1 COMPRESLEEVE BK
1 COMPREBOOT (30–40mmHg)
Pair of non-compressive BASIC liners



WAVEFOAM
The inner WAVEFOAM creates
high / low pressure channels
to promote fluid movement



**COMPREBOOT**Includes a separate 30–40mmHg foot piece



HIGHLY ADJUSTABLE
Garment features a zipper panel and adjustable tabs that make donning and doffing easy

P.O. #	Account #	Contact		Date		
Phone	Patient Name			Age	Height	Weight
Company Name						
Dropship Name & Address						
PRODUCT INFORMATIO	N					
<sup>Leg</sup> □ RIGHT	Size	Length	Item #	CompreBo	ot Size	
Leg □ LEFT □ RIGHT	Size	Length	Item #	CompreBo	ot Size	

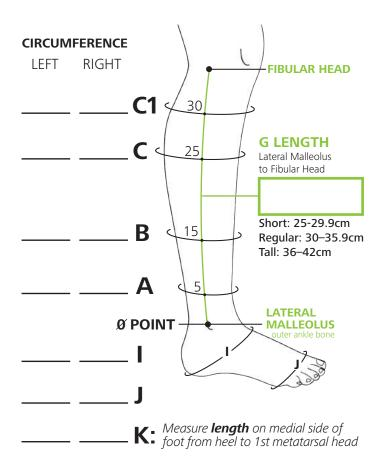
#### Measuring instructions on page 93

#### COMPRESLEEVE - BK SIZING CHART (A-C1)

SMALL	MEDIUM	LARGE	XLARGE	XXLARGE
32-42cm	38-48cm	42-52cm	51-61cm	58-68cm
29-39cm	34-44cm	39–49cm	48-58cm	55-65cm
24-34cm	29-39cm	33-43cm	41–51cm	44-55cm
20-29cm	21–30cm	25-36cm	32-42cm	33–43cm
1501-BKS	1502-BKS	1503-BKS	1504-BKS	1505-BKS
1501-BKR	1502-BKR	1503-BKR	1504-BKR	1505-BKR
1501-BKT	1502-BKT	1503-BKT	1504-BKT	1505-BKT
	32–42cm 29–39cm 24–34cm 20–29cm 1501-BKS	32-42cm 38-48cm 29-39cm 34-44cm 24-34cm 29-39cm 20-29cm 21-30cm 1501-BKS 1502-BKS 1501-BKR 1502-BKR	32–42cm 38–48cm 42–52cm 29–39cm 34–44cm 39–49cm 24–34cm 29–39cm 33–43cm 20–29cm 21–30cm 25–36cm 1501-BKS 1502-BKS 1503-BKS 1501-BKR 1502-BKR 1503-BKR	32-42cm     38-48cm     42-52cm     51-61cm       29-39cm     34-44cm     39-49cm     48-58cm       24-34cm     29-39cm     33-43cm     41-51cm       20-29cm     21-30cm     25-36cm     32-42cm       1501-BKS     1502-BKS     1503-BKS     1504-BKS       1501-BKR     1502-BKR     1503-BKR     1504-BKR

#### COMPREBOOT SIZING CHART (I-K)

	SMALL		MED /	LARGE	XL / XXL		
	REGULAR	LONG	REGULAR	LONG	REGULAR	LONG	
1	28-36cm	28-36cm	≤39cm	≤39cm	≤44cm	≤44cm	
J	22-26cm	22-26cm	≤30cm	≤30cm	≤33cm	≤33cm	
К	14-18cm	19-23cm	18-20cm	23-25cm	20-22cm	25-27cm	



## Comprefit below knee



#### **FEATURES**

30–40mmHg of active, inelastic, gradient compression for reduction of edema

#### Medicare approved for ulcers under Code A6545-AW

Ideal for treating chronic venous insufficiency or mild/moderate lymphedema

Strap extenders may be applied if the patient exceeds standard size range (see page 63)

Combine with COMPREFIT® TC for full leg compression

Easy care - machine wash and dry

Latex-free

#### **INDICATIONS**

Stage I or II Lymphedema Chronic Venous Insufficiency Post-surgical Edema

#### **INCLUDES**

1 COMPREFIT BK garment 1 COMPREBOOT

Pair of BASIC liners



#### STRAP EXTENDERS

For patients exceeding standard size ranges, use a Strap Extender to add 10cm of circumferential range to a strap





- Easy to apply knee-high liners
- dri*release* moisture wicking and odor control
- Flat seams for added comfort
- Silver ionized treatment for bacteriostatic properties



P.O. #	Account #	Contact		Date		
Phone	Patient Name			Age	Height	Weight
Company Name						
Dropship Name & Address						
PRODUCT INFORMATIO	N					
<sup>Leg</sup> □ <i>LEFT</i> □ <i>RIGHT</i>	Size	Length	Item #	Color  BLACI	K □ BEI	GE
Leg □ LEFT □ RIGHT	Size	Length	Item #	Color  BLACI	K □BEI	GE

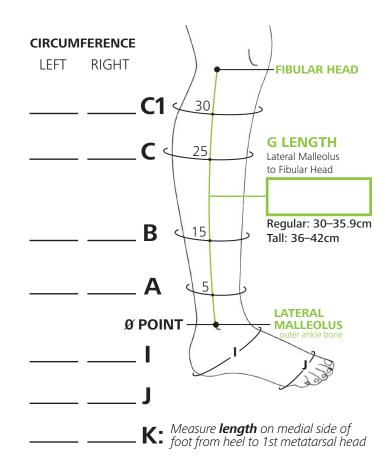
## Measuring instructions on page 93

#### COMPREFIT - BK REGULAR SIZING CHART (A-C1)

	SMALL	MEDIUM	LARGE	XLARGE	XXLARGE		
C1	29–39cm	34-44cm	39–49cm	48-58cm	55-65cm		
С	29–39cm	34-44cm	39–49cm	48-58cm	55-65cm		
В	24-34cm	29-39cm	33-43cm	41–51cm	44-55cm		
Α	20–29cm	21-30cm	25-36cm	32-42cm	33-43cm		
		BLA	CK				
REGULAR	1101-BKR	1102-BKR	1103-BKR	1104-BKR	1105-BKR		
BEIGE							
REGULAR	1111-BKR	1112-BKR	1113-BKR	1114-BKR	1115-BKR		

#### COMPREFIT - BK TALL SIZING CHART (A-C1)

					- /			
	SMALL	MEDIUM	LARGE	XLARGE	XXLARGE			
<b>C</b> 1	29-39cm	34–44cm	39–49cm	48-58cm	55–65cm			
С	26-36cm	31–41cm	35–45cm	44–54cm	50–60cm			
В	21-31cm	25-35cm	30–40cm	36-46cm	40–50cm			
Α	20-29cm	21–30cm	25-36cm	32-42cm	33–43cm			
		BLA	CK					
TALL	1101-BKT	1102-BKT	1103-BKT	1104-BKT	1105-BKT			
	BEIGE							
TALL	1111-BKT	1112-BKT	1113-BKT	1114-BKT	1115-BKT			



#### COMPREBOOT SIZING CHART (I-K)

	SMALL		MED / LARGE		XL / XXL		
	REGULAR	LONG	REGULAR	LONG	REGULAR	LONG	
1	28-36cm	28-36cm	≤39cm	≤39cm	≤44cm	≤44cm	
J	22-26cm	22-26cm	≤30cm	≤30cm	≤33cm	≤33cm	
K	14-18cm	19-23cm	18-20cm	23-25cm	20-22cm	25-27cm	

**NOTE:** If foot size doesn't match COMPREFIT size, please order the COMPREFIT NF (pg 37) with separate foot piece (pg 58).

## COMPRESIT NO FOOT



#### **FEATURES**

30–40mmHg of active, inelastic, gradient compression for reduction of edema

Ideal for treating chronic venous insufficiency or mild/moderate lymphedema

Good option for patients in need of a different foot garment (size or style)

Strap extenders may be applied if the patient exceeds standard size range (see page 63)

May be combined with COMPREFIT TC

Easy care - machine wash and dry

Latex-free

#### INDICATIONS

Stage I or II Lymphedema Chronic Venous Insufficiency

Post-surgical Edema

#### **INCLUDES**

1 COMPREFIT BK garment

Pair of BASIC liners





- Easy to apply knee-high liners
- dri*release* moisture wicking and odor control
- Flat seams for added comfort
- Silver ionized treatment for bacteriostatic properties



#### STRAP EXTENDERS

For patients exceeding standard size ranges, use a Strap Extender to add 10cm of circumferential range to a strap



P.O. #	Account #	Contact		Date		
Phone	Patient Name			Age	Height	Weight
Company Name						
Dropship Name & Address						
PRODUCT INFORMATION	ON					
<sup>Leg</sup> □ RIGHT	Size	Length	Item #	Color	K □BE	IGE
Leg □ LEFT □ RIGHT	Size	Length	Item #	Color	K □BE	IGE
A DDE - CAbi d C		Lit Lucicion - Oud - of - man		 		

**NOTE:** If foot garment is desired, please see page 58 for options and order form.

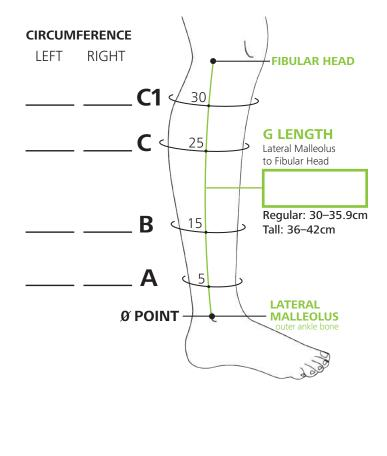
#### Measuring instructions on page 93

#### COMPREFIT - NF REGULAR SIZING CHART (A-C1)

	SMALL	MEDIUM	LARGE	XLARGE	XXLARGE	
C1	29-39cm	34-44cm	39–49cm	48-58cm	55-65cm	
С	29-39cm	34–44cm	39–49cm	48-58cm	55-65cm	
В	24-34cm	29-39cm	33-43cm	41–51cm	44-55cm	
Α	20-29cm	21-30cm	25-36cm	32-42cm	33-43cm	
BLACK						
REGULAR	1101-NF-BKR	1102-NF-BKR	1103-NF-BKR	1104-NF-BKR	1105-NF-BKR	

BEIGE						
REGULAR	1111-NF-BKR	1112-NF-BKR	1113-NF-BKR	1114-NF-BKR	1115-NF-BKR	

COM	COMPREFIT - NF TALL SIZING CHART (A-C1)							
	SMALL MEDIUM LARGE XLARGE XXLARGE							
C1	29-39cm	34-44cm	39–49cm	48-58cm	55-65cm			
С	C 26-36cm 31-41cm 35-45cm 44-54cm 50-60cm							
В	21-31cm	25-35cm	30–40cm	36-46cm	40-50cm			
Α	20-29cm	21-30cm	25-36cm	32-42cm	33-43cm			
		В	LACK					
TALL	1101-NF-BKT	1102-NF-BKT	1103-NF-BKT	1104-NF-BKT	1105-NF-BKT			
	BEIGE							
TALL	1111-NF-BKT	1112-NF-BKT	1113-NF-BKT	1114-NF-BKT	1115-NF-BKT			



## COMPRESIT PIUS



#### **FEATURES**

30–40mmHg of active, inelastic, gradient compression for reduction of edema

Used to protect healing wounds, delicate granulation tissue, and treating chronic venous insufficiency or mild/moderate lymphedema

Easy care - machine wash and dry Latex-free

#### INDICATIONS

Stage I or II Lymphedema
Chronic Venous Insufficiency
Post-surgical edema

#### INCLUDES

1 COMPREFIT PLUS

1 Flat foam liner

1 COMPREBOOT

Pair of BASIC liners

BASIC LINER
Non-compressive



- Easy to apply knee-high liners
- dri*release* moisture wicking and odor control
- Flat seams for added comfort
- Silver ionized treatment for bacteriostatic properties



P.O. #	Account #	Contact		Date		
Phone	Patient Name			Age	Height	Weight
Company Name						
Dropship Name & Address						
PRODUCT INFORMATIO	N					
<sup>Leg</sup> □ <i>LEFT</i> □ <i>RIGHT</i>	Size	Length	Item #	CompreBo	ot Size	
Leg □ LEFT □ RIGHT	Size	Length	Item #	CompreBo	ot Size	

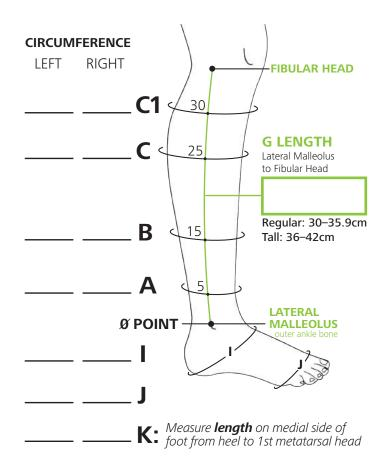
#### Measuring instructions on page 93

#### COMPREFIT PLUS REGULAR SIZING CHART (A-C1)

	SMALL	MEDIUM	LARGE	XLARGE	XXLARGE			
C1	24-34cm	29–39cm	34-44cm	43-53cm	50–60cm			
С	24-34cm	29–39cm	34-44cm	43-53cm	50–60cm			
В	19–29cm	24-34cm	28-38cm	36-46cm	39–50cm			
Α	15-24cm	16-25cm	20-31cm	27–37cm	28-38cm			
BLACK								
REGULAR	1101-BPR	1102-BPR	1103-BPR	1104-BPR	1105-BPR			

#### COMPREFIT PLUS TALL SIZING CHART (A-C1)

	SMALL	MEDIUM	LARGE	XLARGE	XXLARGE			
C1	24-34cm	29-39cm	34-44cm	43-53cm	50-60cm			
С	21–31cm	26-36cm	30–40cm	39–49cm	45–55cm			
В	16-26cm	20-30cm	25-35cm	31–41cm	35-45cm			
Α	15-24cm	16-25cm	20-31cm	27-37cm	28-38cm			
BLACK								
TALL	1101-BPT	1102-BPT	1103-BPT	1104-BPT	1105-BPT			



#### COMPREBOOT SIZING CHART (I-K)

	SMALL		MED / LARGE		XL / XXL	
	REGULAR	LONG	REGULAR	LONG	REGULAR	LONG
ı	28-36cm	28-36cm	≤39cm	≤39cm	≤44cm	≤44cm
J	22-26cm	22-26cm	≤30cm	≤30cm	≤33cm	≤33cm
K	14-18cm	19-23cm	18-20cm	23-25cm	20-22cm	25-27cm

## COMPRESIT THIGH COMPONENT



#### **FEATURES**

30–40mmHg of active, inelastic, gradient compression for reduction of edema

Ideal for treating chronic venous insufficiency or mild/moderate lymphedema

3 KNEE options available

Strap extenders may be applied if the patient exceeds standard size range (see page 63)

Combine with COMPREFIT BK for full leg compression

Easy care - machine wash and dry

Latex-free

#### **INDICATIONS**

Stage I or II Lymphedema Chronic Venous Insufficiency Post-surgical Edema

#### INCLUDES

1 COMPREFIT TC

1 BELT & HIP ATTACHMENT

Pair of Cotton thigh liners



#### BELT & HIP ATTACHMENT

These items are included to ensure a comfortable fit, and help secure garment in place

# HIGHLY ADJUSTABLE Strans may be

Straps may be trimmed as needed

#### KNEE OPTIONS (additional charge)



#### COMPREKNEE

Closed Patella

Soft, conforming compression with straps that wrap around the back of the knee



#### **COMPREKNEE**

Open Patella

Soft, conforming compression with straps that wrap around the back of the knee



#### **COMPREFLEX KNEE**

Easy, comfortable compression with straps that wrap around the front of the knee. Features inner stretch panel for simple donning and doffing

P.O. #	Account #	Contact		Date		
Phone	Patient Name			Age	Height	Weight
Company Name						
Dropship Name & Address						
PRODUCT INFORMATION						
<sup>Leg</sup> □ <b>LEFT</b> □ <b>RIGHT</b>	Size/Length	Item #		Color	K □BEI	IGE
Leg □ LEFT □ RIGHT	Size/Length	Item #		Color	K □BEI	IGE
COMPREKNEE STYLE  ☐ OPEN PATELLA ☐ CLOSED	PATELLA COMPREFLEX KNEE	Item #	Size	Color	K □BEI	IGE

## Measuring instructions on page 93

#### COMPREFIT - TC SIZING CHART (D-F)

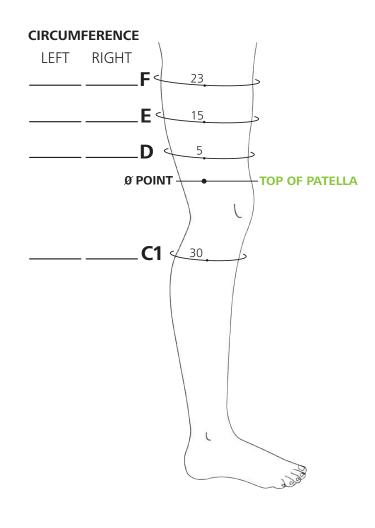
	SMALL	MEDIUM	LARGE	XLARGE
F	48-58cm	56-66cm	64-74cm	74-84cm
Е	43-53cm	53cm 51–61cm 58		68-78cm
D	38-48cm	46-56cm	53-63cm	63-73cm
BLACK	1101-TC	1102-TC	1103-TC	1104-TC
BEIGE	1111-TC	1112-TC	1113-TC	1114-TC

#### COMPREKNEE SIZING CHART

SMALL	MEDIUM	LRG / X-LRG					
38-48	46-56	53-73					
29-39	34-44	39–65					
CLOSED PATELLA							
1101-KP	1102-KP	1103-KP					
1111-KP	1112-KP	1113-KP					
OPE	N PATELLA						
1101-KP-OP	1102-KP-OP	1103-KP-OP					
1111-KP-OP	1112-KP-OP	1113-KP-OP					
	29–39 CLOS 1101-KP 1111-KP OPE 1101-KP-OP	29–39 34–44  CLOSED PATELLA  1101-KP 1102-KP  1111-KP 1112-KP  OPEN PATELLA  1101-KP-OP 1102-KP-OP					

#### COMPREFLEX KNEE SIZING CHART

	SMALL	MEDIUM	LARGE	X LRG
D	38-48	46-56	53-63	58-73
C1	29-39	34-44	39-49	44-65
BLACK	1401-KP	1401-KP	1403-KP	1404-KP
BEIGE	1411-KP	1412-KP	1413-KP	1414-KP



## COMPREFIEX BELOW KNEE



#### **FEATURES**

20–50mmHg of gradient, short-stretch compression

Soft, conforming Breathe-O-Prene provides a comfortable fit and wicks away moisture

Strap extenders may be applied if the patient exceeds standard size ranges (see page 63)

Combine with COMREFLEX THIGH COMPONENT for full leg compression

Available in black or beige

Easy care - machine wash and dry

Latex-free

#### INDICATIONS

Stage I or II Lymphedema Chronic Venous Insufficiency Post-surgical Edema

Lipodermatosclerosis

#### **INCLUDES**

1 COMPREFLEX BK

1 COMPREBOOT

Set of ACCUTAB devices

Pair of BASIC liners

BASIC LINER
Non-compressive



- Easy to apply knee-high liners
- dri*release* moisture wicking and odor control
- Flat seams for added comfort
- Silver ionized treatment for bacteriostatic properties





#### **ACCUTAB**

Each COMPREFLEX lower leg wrap includes a set of ACCUTAB compression measuring devices



## INCLUDES COMPREBOOT

- Ideal for mild-moderate edema/lymphedema
- Features neoprene material with hook and loop tabs
- 4-way stretch for firm compression around ankle
- Provides moderate, therapeutic compression

P.O. #	Account #	Contact		Date		
Phone	Patient Name			Age	Height	Weight
Company Name						
Dropship Name & Address						
PRODUCT INFORMATIO	N					
<sup>Leg</sup> □ LEFT □ RIGHT	Size	Length	Item #	Color  BLAC	K □BEI	GE
Leg □ LEFT □ RIGHT	Size	Length	Item #	Color	K □BEI	GE

#### Measuring instructions on page 93

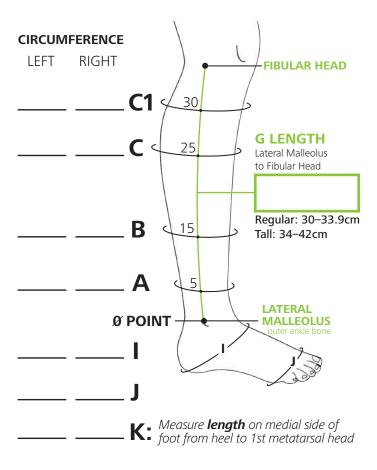
#### COMPREFLEX - BK SIZING CHART (A-C1)

SMALL	MEDIUM	LARGE	XLARGE	XXLARGE				
29–39cm	34-44cm	40-50cm	46–56cm	54-64cm				
29-39cm	34-44cm	40-50cm	46-56cm	54-64cm				
24-34cm	29-39cm	34-44cm	39–49cm	44-55cm				
19-26cm	21–30cm	26-36cm	31–41cm	36-46cm				
	BLA	CK						
1401-BKR	1402-BKR	1403-BKR	1404-BKR	1405-BKR				
1401-BKT	1402-BKT	1403-BKT	1404-BKT	1405-BKT				
BEIGE								
1411-BKR	1412-BKR	1413-BKR	1414-BKR	1415-BKR				
1411-BKT	1412-BKT	1413-BKT	1414-BKT	1415-BKT				
	29–39cm 29–39cm 24–34cm 19–26cm 1401-BKR 1401-BKT	29–39cm 34–44cm 29–39cm 34–44cm 24–34cm 29–39cm 19–26cm 21–30cm  BLA 1401-BKR 1402-BKR 1401-BKT 1402-BKT  BEI 1411-BKR 1412-BKR	29–39cm 34–44cm 40–50cm 29–39cm 34–44cm 40–50cm 24–34cm 29–39cm 34–44cm 19–26cm 21–30cm 26–36cm  BLACK  1401-BKR 1402-BKR 1403-BKR 1401-BKT 1402-BKT 1403-BKT  BEIGE  1411-BKR 1412-BKR 1413-BKR	29–39cm 34–44cm 40–50cm 46–56cm 29–39cm 34–44cm 40–50cm 46–56cm 24–34cm 29–39cm 34–44cm 39–49cm 19–26cm 21–30cm 26–36cm 31–41cm  BLACK  1401-BKR 1402-BKR 1403-BKR 1404-BKR 1401-BKT 1402-BKT 1403-BKT 1404-BKT  BEIGE  1411-BKR 1412-BKR 1413-BKR 1414-BKR				

#### ${\color{red} \textbf{COMPREBOOT SIZING CHART (I-K)} } \\$

	SMALL		MED / LARGE		XL / XXL	
	REGULAR	LONG	REGULAR	LONG	REGULAR	LONG
ı	28-36cm	28-36cm	<u>≤</u> 39cm	<u>≤</u> 39cm	<u>≤</u> 44cm	≤44cm
J	22-26cm	22-26cm	≤30cm	≤30cm	≤33cm	≤33cm
K	14-18cm	19-23cm	18-20cm	23-25cm	20–22cm	25-27cm

**NOTE:** If foot size doesn't match COMPREFLEX size, please order the COMPREFLEX NF (pg 45) with separate foot piece (pg 58).



## COMPREFIEX NO FOOT



#### **FEATURES**

20–50mmHg of gradient, short-stretch compression

Soft, conforming Breathe-O-Prene provides a comfortable fit and wicks away moisture

Strap extenders may be applied if the patient exceeds standard size ranges (see page 63)

Good option for patients in need of a different foot option (size or boot)

Easily worn under most standard footwear

Available in black or beige

Easy care - machine wash and dry

Latex-free

#### INDICATIONS

Stage I or II Lymphedema
Chronic Venous Insufficiency

Post-surgical Edema

#### INCLUDES

1 COMPREFLEX BK

Set of ACCUTAB devices

Pair of BASIC liners

## BASIC LINER Non-compressive



- Easy to apply knee-high liners
- dri*release* moisture wicking and odor control
- Flat seams for added comfort
- Silver ionized treatment for bacteriostatic properties



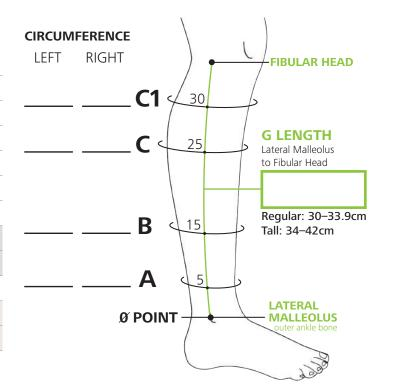
P.O. #	Account #	Contact		Date		
Phone	Patient Name			Age	Height	Weight
Company Name						
Dropship Name & Address						
PRODUCT INFORMATIO	N					
<sup>Leg</sup> □ <i>LEFT</i> □ <i>RIGHT</i>	Size	Length	Item #	Color	K 🗆 BE	IGE
Leg □ LEFT □ RIGHT	Size	Length	Item #	Color	K 🗆 BE	IGE

**NOTE:** If foot garment is desired, please see page 58 for options and order form.

#### Measuring instructions on page 93

#### COMPREFLEX - NF SIZING CHART (A-C1)

	SMALL	MEDIUM	LARGE	XLARGE	XXLARGE				
C1	29-39cm	34-44cm	40-50cm	46-56cm	54-64cm				
С	29-39cm	34-44cm	40-50cm	46-56cm	54-64cm				
В	24-34cm	29-39cm	34–44cm	39–49cm	44–55cm				
Α	19-26cm	21–30cm	26-36cm	31-41cm	36-46cm				
		BLA	ACK						
REGULAR	1401-NF-BKR	1402-NF-BKR	1403-NF-BKR	1404-NF-BKR	1405-NF-BKR				
TALL	1401-NF-BKT	1402-NF-BKT	1403-NF-BKT	1404-NF-BKT	1405-NF-BKT				
	BEIGE								
REGULAR	1411-NF-BKR	1412-NF-BKR	1413-NF-BKR	1414-NF-BKR	1415-NF-BKR				
TALL	1411-NF-BKT	1412-NF-BKT	1413-NF-BKT	1414-NF-BKT	1415-NF-BKT				



## COMPRESIEX LITE TRANSITION



#### **FEATURES**

20–50mmHg of gradient, short-stretch compression

## Medicare approved for ulcers under Code A6545-AW

Soft, conforming Breathe-O-Prene provides a comfortable fit and wicks away moisture

Strap extenders may be applied if the patient exceeds standard size ranges (see page 63)

Easily worn under most standard footwear

Available in black or beige

Easy care - machine wash and dry Latex-free

#### **INDICATIONS**

Stage I or II Lymphedema
Chronic Venous Insufficiency
Post-surgical Edema

#### **INCLUDES**

1 COMPREFLEX BK
Set of ACCUTAB devices
Pair of TRANSITION liners

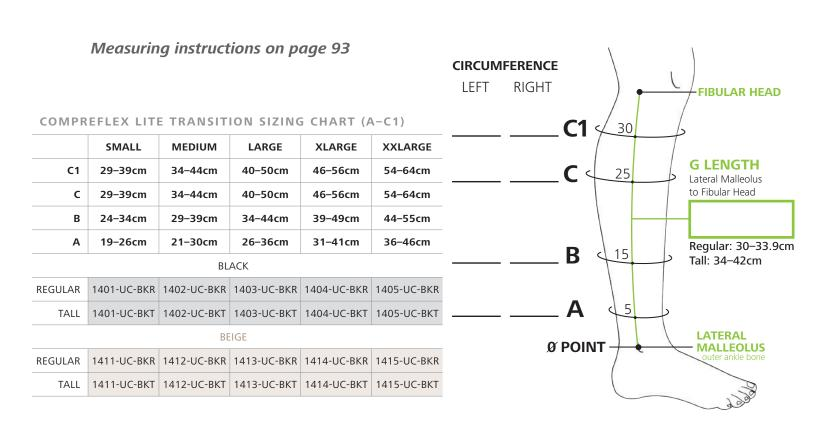
## TRANSITION LINER 10–15mmHg in Foot and Ankle



- Soft, flat seam knee-high liners
- dri*release* moisture wicking and odor control
- Extra thick sole from toe to heel for added comfort
- Silver ionized treatment for bacteriostatic properties



P.O. #	Account #	Contact		Date		
Phone	Patient Name			Age	Height	Weight
Company Name						
Dropship Name & Address						
PRODUCT INFORMATIO	N					
<sup>Leg</sup> □ <i>LEFT</i> □ <i>RIGHT</i>	Size	Length	Item #	Color	K □BEI	'GE
Leg □ LEFT □ RIGHT	Size	Length	Item #	Color  BLAC	K □ BEI	'GE



#### TRANSITION LINER SIZING CHART

SIZE	ANKLE CIRC. (A)	CALF CIRC. (C)	WOMEN'S SHOE	MEN'S SHOE	PAIR (BLACK)	PAIR (BEIGE)
SMALL	19–26cm	29–39cm	<71/2	<61/2	1601-CK	1611-CK
MEDIUM	21–30cm	34–44cm	7.5–9.5	6.5-8.5	1602-CK	1612-CK
LARGE	26–36cm	40–50cm	10–12	9–11	1603-CK	1613-CK
X-LARGE	31–41cm	46–56cm	12.5–15	11.5–14	1604-CK	1614-CK
XX-LARGE	36–46cm	54–64cm	12.5–15	11.5–14	1605-CK	1615-CK

## COMPRESIEX LITE COMPLETE



#### **FEATURES**

20–50mmHg of gradient, short-stretch compression

## Medicare approved for ulcers under Code A6545-AW

Soft, conforming Breathe-O-Prene provides a comfortable fit and wicks away moisture

Strap extenders may be applied if the patient exceeds standard size ranges (see page 63)

Easily worn under most standard footwear

Available in black or beige

Easy care - machine wash and dry Latex-free

#### **INDICATIONS**

Stage I or II Lymphedema Chronic Venous Insufficiency Post-surgical Edema

#### **INCLUDES**

1 COMPREFLEX BK
Set of ACCUTAB devices
Pair of COMPLETE liners

# COMPLETE LINER 10–15mmHg in Foot, Ankle and Calf

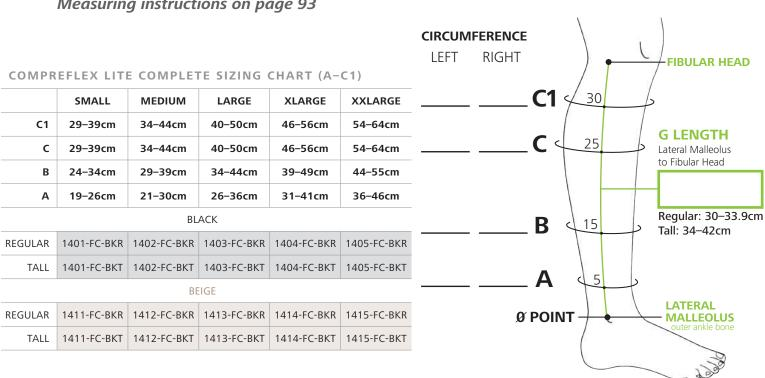


- Comfortable knee-high liners
- drirelease moisture wicking and odor control
- Extra thick sole from toe to heel for added comfort
- Silver ionized treatment for bacteriostatic properties



P.O. #	Account #	Contact		Date		
Phone	Patient Name			Age	Height	Weight
Company Name						
Dropship Name & Address						
PRODUCT INFORMATIO	N					
<sup>Leg</sup> □ LEFT □ RIGHT	Size	Length	Item #	Color	K □ BEI	'GE
Leg □ LEFT □ RIGHT	Size	Length	Item #	Color  BLAC	K □ BEI	'GE

#### Measuring instructions on page 93



#### COMPLETE LINER SIZING CHART

SIZE	ANKLE CIRC. (A)	CALF CIRC. (C)	WOMEN'S SHOE	MEN'S SHOE	PAIR (BLACK)	PAIR (BEIGE)
SMALL	19–26cm	29–39cm	<71/2	<61/2	1601-CK-F1	1611-CK-F1
MEDIUM	21–30cm	34–44cm	7.5–9.5	6.5-8.5	1602-CK-F1	1612-CK-F1
LARGE	26–36cm	40–50cm	10–12	9–11	1603-CK-F1	1613-CK-F1
X-LARGE	31–41cm	46–56cm	12.5–15	11.5–14	1604-CK-F1	1614-CK-F1
XX-LARGE	36–46cm	54–64cm	12.5–15	11.5–14	1605-CK-F1	1615-CK-F1

## COMPREFIEX THIGH COMPONENT



#### **FEATURES**

Includes ACCUTAB for easy, accurate compression

Soft, conforming Breathe-O-Prene provides a comfortable fit and wicks away moisture

Strap extenders may be applied if the patient exceeds standard size ranges (see page 63)

Combine with COMPREFLEX BK for full leg compression

3 KNEE options available

Available in black or beige

Easy care - machine wash and dry

Latex-free

#### INDICATIONS

Stage I or II Lymphedema

Chronic Venous Insufficiency

Post-surgical Edema

#### **INCLUDES**

1 COMPREFLEX TC

Set of ACCUTAB devices

Belt & Hip Attachment

Pair of non-compressive cotton liners



## BELT & HIP ATTACHMENT

These items are included to ensure a comfortable fit, and help secure garment in place

#### **EASY TO USE**

Straps rolls back and attach to garment to prevent tangling

#### STRETCH PANEL

The front stretch panel secures garment in place for easy application and high compliance

#### **KNEE OPTIONS** (additional charge)



#### COMPREKNEE

Closed Patella

Soft, conforming compression with straps that wrap around the back of the knee



#### COMPREKNEE

Open Patella

Soft, conforming compression with straps that wrap around the back of the knee



#### **COMPREFLEX KNEE**

Easy, comfortable compression with straps that wrap around the front of the knee. Features inner stretch panel for simple donning and doffing

P.O. #	Account #	Contact		Date		
Phone	Patient Name			Age	Height	Weight
Company Name						
Dropship Name & Address						
PRODUCT INFORMATION						
<sup>Leg</sup> □ <i>LEFT</i> □ <i>RIGHT</i>	Size/Length	Item #		Color	K □BEI	GE
Leg □ LEFT □ RIGHT	Size/Length	Item #		Color	K □BEI	GE
KNEE STYLE  ☐ OPEN PATELLA ☐ CLOSED	PATELLA COMPREFLEX KNEE	Item #	Size	Color	K □BEI	'GE

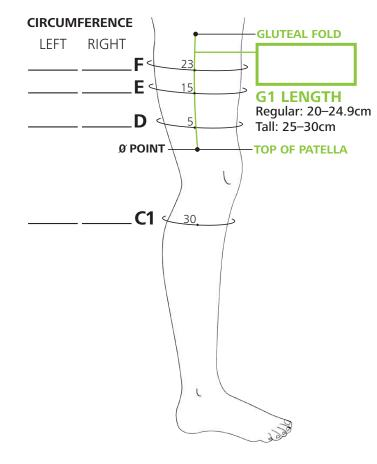
#### Measuring instructions on page 93

#### COMPREFLEX - TC SIZING CHART (D-F)

		SMALL	MEDIUM	LARGE	XLARGE
	F	48-58cm	56-66cm	64-74cm	74-84cm
	E	43-53cm	51-61cm	58-68cm	68-78cm
	D	38-48cm	46-56cm	53-63cm	63-73cm
			LEFT		
BLACK	REGULAR	1401-TCR-L	1402-TCR-L	1403-TCR-L	1404-TCR-L
BLA	TALL	1401-TCT-L	1402-TCT-L	1403-TCT-L	1404-TCT-L
			RIGHT		
GE	REGULAR	1411-TCR-R	1412-TCR-R	1413-TCR-R	1414-TCR-R
BEI	TALL	1411-TCT-R	1412-TCT-R	1413-TCT-R	1414-TCT-R

#### COMPREKNEE SIZING CHART

	SMALL	MEDIUM	LRG / X-LRG
D	38-48	46-56	53-73
C1	29–39	34-44	39–65
	CLOS	SED PATELLA	
BLACK	1101-KP	1102-KP	1103-KP
BEIGE	1111-KP	1112-KP	1113-KP
	OPE	n Patella	
BLACK	1101-KP-OP	1102-KP-OP	1103-KP-OP
BEIGE	1111-KP-OP	1112-KP-OP	1113-KP-OP



#### COMPREFLEX KNEE SIZING CHART

	SMALL	MEDIUM	LARGE	X LRG
D	38-48	46-56	53-63	58-73
C1	29-39	34-44	39-49	44-65
BLACK	1401-KP	1402-KP	1403-KP	1404-KP
BEIGE	1411-KP	1412-KP	1413-KP	1414-KP

## COOLFLEX NO FOOT



#### **FEATURES**

20–40mmHg of gradient compression

Mesh fabric for heat and moisture transfer

Pressure measurements on straps

Hook closures for maximum strength and durability

One-handed side-closure system

Latex-free

#### **INDICATIONS**

Chronic Venous Insufficiency

Venous Leg Ulcers

Post-thrombotic Syndrome

Phlebolymphedema

Lymphedema

Dependent Edema

#### **INCLUDES**

**COOFLEX NF** 

Pair of BASIC LINERS



#### BASIC LINER Non-compressive

- Easy to apply knee-high liners
- dri*release* moisture wicking and odor control
- Flat seams for added comfort
- Silver ionized treatment for bacteriostatic properties

## garment in place for easy one-handed application

Front stretch panel secures

EASY DONNING

**BREATHABLE MESH**Mesh fabric has superior breathability for a cool and comfortable fit

# ACCURATE PRESSURE Straps feature easy-to-use pressure indicators for 20–30mmHg or 30–40mmHg of compression



# FOOT COMPRESSION OPTIONS

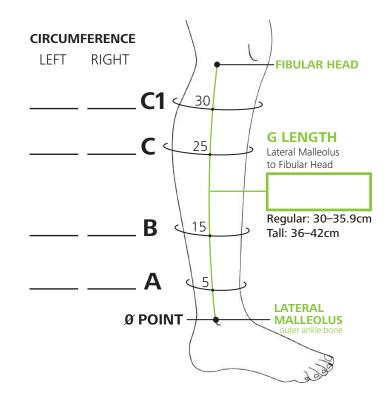


P.O. #	Account #	Contact		Date		
Phone	Patient Name			Age	Height	Weight
Company Name						
Dropship Name & Address						
PRODUCT INFORMATIO	N .					
<sup>Leg</sup> □ RIGHT	Size	Length	Item #			
Leg □ LEFT □ RIGHT	Size	Length	Item #			

## Measuring instructions on page 93

#### COOLFLEX - NF REGULAR SIZING CHART (A-C1)

	SMALL	SMALL MAX	MEDIUM / LARGE	MED / LRG MAX	XLARGE / XXLARGE			
C1	28-39cm	35–50cm	34–50cm	45-64cm	45-64cm			
С	28-39cm	35–50cm	34–50cm	45-64cm	45-64cm			
В	23-33cm	27-38cm	29-43cm	35–49cm	37-54cm			
Α	16-26cm	16-26cm	23-33cm	23-33cm	30-42cm			
		L	.EFT					
REGULAR	2101-NF-BKR-L	2101-NF-BMR-L	2103-NF-BKR-L	2103-NF-BMR-L	2105-NF-BKR-L			
TALL	2101-NF-BKT-L	2101-NF-BMT-L	2103-NF-BKT-L	2103-NF-BMT-L	2105-NF-BKT-L			
	RIGHT							
REGULAR	2101-NF-BKR-R	2101-NF-BMR-R	2103-NF-BKR-R	2103-NF-BMR-R	2105-NF-BKR-R			
TALL	2101-NF-BKT-R	2101-NF-BMT-R	2103-NF-BKT-R	2103-NF-BMT-R	2105-NF-BKT-R			



## medafit below knee



#### **FEATURES**

30–40mmHg of gradient, inelastic compressionl Highly adjustable compression system

Outer shell fabric is very durable, and provides inelastic compression

Inner WAVEFOAM liner creates high-low pressure ridges to promote lymph drainage

COMPREBOOT PLUS features chipped foam liner

Replaceable straps (call Customer Care for details)

Easy care - machine wash and dry

1 year manufacturers warranty

Latex-free

#### **INDICATIONS**

Stage II or III chronic lymphedema Chronic Venous Insufficiency Post-surgical edema

#### INCLUDES

1 MEDAFIT BK

1 COMPREBOOT PLUS

Pair of BASIC liners



WAVEFOAM LINER
The inner foam liner is constructed with WAVEFOAM, the high / low pressure ridges help facilitate lymph movement



BASIC LINER
Non-compressive



- Easy to apply knee-high liners
- dri*release* moisture wicking and odor control
- Flat seams for added comfort
- Silver ionized treatment for bacteriostatic properties

P.O. #	Account #	Contact		Date		
Phone	Patient Name			Age	Height	Weight
Company Name						
Dropship Name & Address						
PRODUCT INFORMA	ATION					
Leg □ LEFT □ RIGHT	Size	Length	Item #	COMPREBO	OOT PLUS Size	Item #
Leg □ LEFT □ RIGHT	Size	Length	Item #	COMPREBO	OOT PLUS Size	Item #

A PDF of this order form can be found online at bit.ly/SIGmccOrderforms

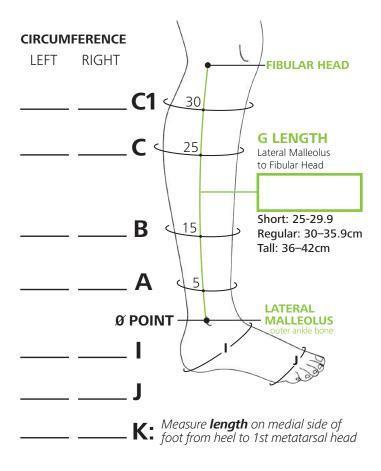
#### Measuring instructions on page 93

MEDAFIT - BK SIZING CHART (A-C1)

			,	,	
	SMALL	MEDIUM	LARGE	XLARGE	XXLARGE
C1	32-42cm	38-48cm	42-52cm	51-61cm	58-68cm
С	29-39cm	34-44cm	39–49cm	48-58cm	55-65cm
В	24-34cm	29-39cm	33-43cm	41-51cm	44-55cm
Α	20-29cm	21-30cm	25-36cm	32-42cm	33-43cm
		LE	FT		
SHORT	1201-BKS-L	1202-BKS-L	1203-BKS-L	1204-BKS-L	1205-BKS-L
REGULAR	1201-BKR-L	1202-BKR-L	1203-BKR-L	1204-BKR-L	1205-BKR-L
TALL	1201-BKT-L	1202-BKT-L	1203-BKT-L	1204-BKT-L	1205-BKT-L
		RIG	HT		
SHORT	1201-BKS-R	1202-BKS-R	1203-BKS-R	1204-BKS-R	1205-BKS-R
REGULAR	1201-BKR-R	1202-BKR-R	1203-BKR-R	1204-BKR-R	1205-BKR-R
TALL	1201-BKT-R	1202-BKT-R	1203-BKT-R	1204-BKT-R	1205-BKT-R

#### COMPREBOOT PLUS SIZING CHART (I-K)

	SMALL		MED / LARGE		XL / XXL	
	REGULAR	LONG	REGULAR	LONG	REGULAR	LONG
- 1	28-36cm	28-36cm	≤39cm	≤39cm	≤44cm	≤44cm
J	22-26cm	22-26cm	≤30cm	≤30cm	≤33cm	≤33cm
K	14-18cm	19-23cm	18-20cm	23-25cm	20-22cm	25-27cm
BLACK	1801-BPR	1801-BPL	1803-BPR	1803-BPL	1805-BPR	1805-BPL



## MEDAFIT THIGH HIGH



#### **FEATURES**

30–40mmHg of gradient, inelastic compression

Highly adjustable compression system

Outer shell fabric is very durable, and provides inelastic compression

Inner WAVEFOAM liner creates high-low pressure ridges to promote lymph drainage

COMPREBOOT PLUS features chipped foam liner

Replaceable straps (call Customer Care for details)

Easy care - machine wash and dry

1 year manufacturers warranty

Latex-free

#### **INDICATIONS**

Stage II or III chronic lymphedema Chronic Venous Insufficiency Post-surgical edema

#### **INCLUDES**

1 MEDAFIT TH

1 COMPREBOOT PLUS

Pair of cotton liners





WAVEFOAM LINER
The inner foam liner is constructed with WaveFoam. High / low pressure ridges help facilitate lymph movement

P.O. #	Account #	Contact		Date		
Phone	Patient Name			Age	Height	Weight
Company Name						
Dropship Name & Address						
PRODUCT INFORMATION						
<sup>Leg</sup> □ RIGHT	Size	Length	Item #	COMPREBO	OOT PLUS Size	Item #
Leg □ LEFT □ RIGHT	Size	Length	Item #	COMPREBO	OOT PLUS Size	Item #

XLRG

#### A PDF of this order form can be found online at bit.ly/SIGmccOrderforms

#### Measuring instructions on page 93

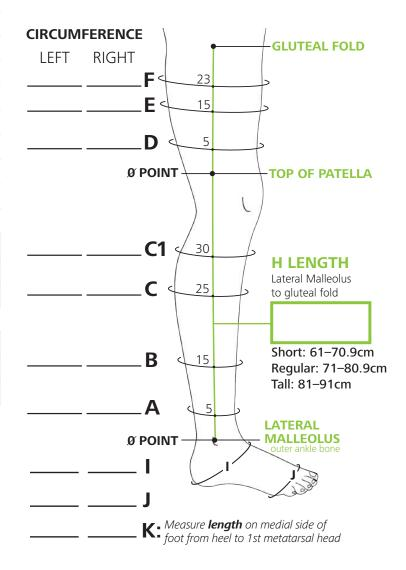
SMALL SM. MAX MEDIUM MED. MAX LARGE LRG. MAX

#### MEDAFIT - TH SIZING CHART (A-F)

F 4	18-58cm	56-66cm	56-66cm	64-74cm	64-74cm	74–84cm	74-84cm	
E 4	13-53cm	51-61cm	51-61cm	58-68cm	58-68cm	68-78cm	68-78cm	
D 3	38-48cm	46-56cm	46-56cm	53-63cm	53-63cm	63-73cm	63-73cm	
C1	32-4	2cm	37-	47cm	42-	-52cm	51-61cm	
С	29-3	9cm	34-	44cm	39-	-49cm	48-58cm	
В	B 24-34cm		29-	39cm	33-43cm		41–51cm	
Α	20-29cm		21-	30cm	25-	-36cm	32-42cm	
	LEFT							
SHORT	1201-THS-L	1201-TMS-L	1202-THS-L	1202-TMS-L	1203-THS-L	1203-TMS-L	1204-THS-L	
REGULAR 1	1201-THR-L	1201-TMR-L	1202-THR-L	1202-TMR-L	1203-THR-L	1203-TMR-L	1204-THR-L	
TALL	1201-THT-L	1201-TMT-L	1202-THT-L	1202-TMT-L	1203-THT-L	1203-TMT-L	1204-THT-L	
	RIGHT							
SHORT 1	1201-THS-R	1201-TMS-R	1202-THS-R	1202-TMS-R	1203-THS-R	1203-TMS-R	1204-THS-R	
REGULAR 1	1201-THR-R	1201-TMR-R	1202-THR-R	1202-TMR-R	1203-THR-R	1203-TMR-R	1204-THR-R	
TALL 1	1201-THT-R	1201-TMT-R	1202-THT-R	1202-TMT-R	1203-THT-R	1203-TMT-R	1204-THT-R	

#### COMPREBOOT PLUS SIZING CHART (I-K)

	SMALL		MED /	LARGE	XL / XXL	
	REGULAR	LONG	REGULAR	LONG	REGULAR	LONG
1	28-36cm	28-36cm	≤39cm	≤39cm	≤44cm	≤44cm
J	22-26cm	22-26cm	≤30cm	≤30cm	≤33cm	≤33cm
K	14-18cm	19-23cm	18-20cm	23-25cm	20-22cm	25-27cm
BLACK	1801-BPR	1801-BPL	1803-BPR	1803-BPL	1805-BPR	1805-BPL



#### **COMPREBOOT LITE**



#### 10-15mmHg

- Ideal for mild edema/lymphedema
- Ultra-thin profile that easily fits into most footwear
- Highly adjustable design (may be trimmed to fit)
- Breathable stretch fabric conforms to ankle
- Provides mild, therapeutic compression

#### COMPREBOOT LITE PRODUCT CODES

	SMALL/ MEDIUM / LARGE	XLRG / XX LRG
REGULAR	1803-BLR	1805-BLR
LONG	1803-BLL	1805-BLL

#### COMPREBOOT



#### 30-40mmHg

- Ideal for mild-moderate edema/lymphedema
- Features neoprene material Provides moderate, with hook and loop tabs
- 4-way stretch for firm compression around ankle
- therapeutic compression

#### COMPREBOOT PRODUCT CODES

	SMALL	MEDIUM / LARGE	XLRG / XX LRG	
BLACK				
REGULAR	1801-BTR	1803-BTR	1805-BTR	
LONG	1801-BTL	1803-BTL	1805-BTL	
		BEIGE		
REGULAR	1811-BTR	1813-BTR	1815-BTR	
LONG	1811-BTL	1813-BTL	1815-BTL	

#### **COMPREBOOT PLUS**



#### 30-40mmHg

- Ideal for chronic/acute edema/lymphedema
- Chipped foam lining
- Removable gripper patches provide traction
- Straps are removable for custom positioning or replacement
- Provides moderate, therapeutic compression

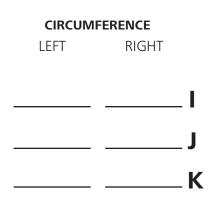
#### COMPREBOOT PLUS PRODUCT CODES

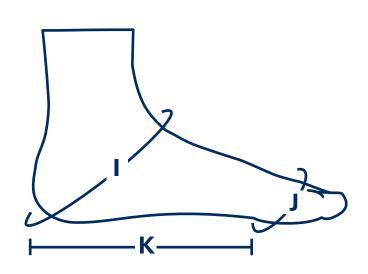
	SMALL	MEDIUM / LARGE	XLRG / XX LRG
REGULAR	1801-BPR	1803-BPR	1805-BPR
LONG	1801-BPL	1803-BPL	1805-BPL

P.O. #	Account #	Contact	Date		
Phone	Patient Name		Age	Height	Weight
Company Name					
Dropship Name & Address					
PRODUCT INFORMATIO	N				
Foot □ LEFT □ RIGHT					
Size		□ COMPREBOOT LITE			
Length		□ COMPREBOOT			
Item #		□ COMPREBOOT PLUS			

#### **MEASURING INSTRUCTIONS**

- **I:** Measure circumference of ankle bend and heel.
- **J:** Measure circumference across metatarsal heads.
- **K:** Measure length on the medial side of the foot from the heel to the 1st metatarsal head.





#### FOOT SIZING CHART (I-K)

	SMALL		MED / LARGE		XL / XXL	
	REGULAR	LONG	REGULAR	LONG	REGULAR	LONG
I	28-36cm	28-36cm	≤39cm	<u>≤</u> 39cm	<u>≤</u> 44cm	≤44cm
J	22-26cm	22-26cm	≤30cm	≤30cm	≤33cm	≤33cm
K	14-18cm	19-23cm	18-20cm	23-25cm	20-22cm	25-27cm

## **SIGVARIS** ACCESSORIES & THERAPY SU

PATIENT

**OPTIONS** FOR

EASE OF USE



The CHIP PAD line features open-cell chipped foam sewn in channels, making the pads ideal for massaging fibrotic tissue and breaking up pockets of lymph fluid.



SIGVARIS therapy supplies include BIAFORM, a premium, 100% cotton short-stretch bandage with superior conforming characteristics, ring-spun cotton tubular stockinette for exceptional softness and stretch, and a range of padding options including BIASOFT™ fleece padding for comfort and durability.



## CESSORIES & LINERS





#### **COTTON SOCKS & LINERS**

Soft, seamless cotton liners are non-compressive and can be worn under all compression products.

STYLE	SIZE	1 PACK	3 PACK	10 PACK
ВК	S-XXL	1795-BK1 (1 Pair)	1795-BK3 (3 Pairs)	1795-BKB (10 Pairs)

STYLE	SIZE	
TH	S/M/L	1793-TH (One liner per pack)
TH	XL	1794-TH (One liner per pack)
ARM	S-XL	1794-AR (One liner per pack)



#### BASIC LINER

#### Non-compressive

- Easy to apply knee-high liners
- drirelease moisture wicking and odor control
- Flat seams for added comfort
- Silver ionized treatment for bacteriostatic properties

Size: One size fits all

PAIR	10 PAIR PACK
1700-NK1	1700-NKC



- drirelease moisture wicking
- Extra thick sole from toe to
- Silver ionized treatment for



#### TRANSITION LINER 10-15mmHg in Foot & Ankle

- Soft, flat seam knee-high liners
- drirelease moisture wicking and odor control
- Extra thick sole from toe to heel for added comfort
- Silver ionized treatment for bacteriostatic properties

CO	M	P	L	E	Т	Е	L	I	N	Е	R		
10-	15m	nm	Ηç	g i	in	Foc	t,	A	۱nk	de	8	Ca	lf

- Comfortable knee-high liners
- and odor control
- heel for added comfort
- bacteriostatic properties



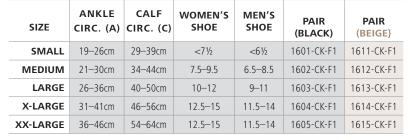
SIZE	ANKLE CIRC. (A)	CALF CIRC. (C)	WOMEN'S SHOE	MEN'S SHOE	PAIR (BLACK)	PAIR (BEIGE)
SMALL	19-26cm	29-39cm	<71/2	<61/2	1601-CK	1611-CK
MEDIUM	21-30cm	34-44cm	7.5–9.5	6.5-8.5	1602-CK	1612-CK
LARGE	26-36cm	40-50cm	10-12	9–11	1603-CK	1613-CK
X-LARGE	31–41cm	46-56cm	12.5-15	11.5–14	1604-CK	1614-CK
XX-LARGE	36-46cm	54-64cm	12.5-15	11.5–14	1605-CK	1615-CK



ANKLE PAD

Moisture wicking mesh lining. Open-cell foam chips.

SIZE	EACH
S / M / L	2233-AP
XL / XXL	2235-AP





UNISTRAP

Neoprene wrap for added compression around hand.

EAG	CH
190	02



COMPREKNEE

Compression garment with either open or closed patella.

	SMALL	MEDIUM	LRG / X-LRG		
D	38-48	46-56	53-73		
<b>C</b> 1	29-39	34-44	39-65		
	CLOSED PATELLA				
BLACK	1101-KP	1102-KP	1103-KP		
BEIGE	1111-KP	1112-KP	1113-KP		
	OPEN PATELLA				
BLACK	1101-KP	1102-KP	1103-KP		
BEIGE	1111-KP	1112-KP	1113-KP		



#### **COMPREFLEX KNEE**

Garment with straps that wrap in front of the patella. Stretch panel secures garment in place.

	SMALL	MEDIUM	LARGE	X LRG
D	38-48	46-56	53-63	58-73
<b>C</b> 1	29-39	34-44	39-49	44-65
BLACK	1401-KP	1402-KP	1403-KP	1404-KP
BEIGE	1411-KP	1412-KP	1413-KP	1414-KP



## COMPREFIT STRAP EXTENDERS

Adds 10 cm of adjustable range to a single strap.

1 set extends 1 strap.

	1 SET	10 SET PACK
BLACK	1100-SE1	1100-SEB
BEIGE	1110-SE1	1110-SEB



#### GRIPPER PATCHES

Rubber material attaches to foot piece and provides added traction.

**1 SET** 



#### COMPREFLEX STRAP EXTENDER

Adds 10 cm of adjustable range to a single strap.

	1 SET	10 SET PACK
BLACK	1401-SE1	1401-SEB
BEIGE	1411-SE1	1411-SEB



#### **ACCUTAB**

Compression measuring device design to use with COMPREFLEX leg wraps.

SIZE	1 SET
SMALL	1491-TBI
MEDIUM	1492-TBI
LARGE	1493-TBI
X-LARGE	1494-TBI
XX-LARGE	1495-TBI



#### **FOAM LINER**

High density, open-cell foam with breathable, moisture-wicking mesh lining. *Liner not included.* 

SIZE	REGULAR	TALL
SMALL	1101-FLR	1101-FLT
MEDIUM	1102-FLR	1102-FLT
LARGE	1103-FLR	1103-FLT
X-LARGE	1104-FLR	1104-FLT
XX-LARGE	1105-FLR	1105-FLT



## COMPREVEST DRAIN TUBE POCKET

This accessory attaches to the inside of the waist band and holds a drain tube and pouch.

COLOR	2 PER PK.
BLACK	2200-DP
WHITE	2280-DP

## ACCESSORIES & CHIP PADS



#### CHIP PAD DORSUM

Use on dorsum of hand or foot. Helps with softening scars from carpal tunnel surgery, or underneath compression bandages over pockets of lymphedema. Fits into DORSAL POCKET GLOVE.

SIZE	SINGLE
SMALL	<b>2231-DO</b> (8cm x 9cm)
LARGE	<b>2233-DO</b> (9cm x 14cm)



#### CHIP PAD AXILLA

Use under arm for treatment of lymphedema, especially over areas of post-operative scarring.

SIZE	SINGLE		
SMALL	<b>2231-AX</b> (10cm x 19cm)		
LARGE	<b>2233-AX</b> (18cm x 27cm)		



#### CHIP PAD RADIAL / HALF

Radial pathways creates low pressure channels to promote fluid drainage.

SIZE	SINGLE
ONE SIZE FITS ALL 2	<b>2230-RH</b> (15cm x 25cm)



## CHIP PAD RADIAL / FULL

Versatile, effective design is ideal for post-surgical scarring and/or pockets of lymphedema.

SIZE	SINGLE		
SMALL	2231-RF (18cm diameter)		
LARGE	2233-RF (23cm diameter)		



#### CHIP PAD BRA

Ideal for post mastectomy/lumpectomy edema. Pair with COMPREVEST.

SIZE	SINGLE
ВІ	_ACK
HALF	2230-BRH
FULL	2230-BRF
W	HITE
HALF	2280-BRH
FULL	2280-BRF

## **CHIP PAD GENIFIT**

Comfortable and mild standard compression wear for genital edema

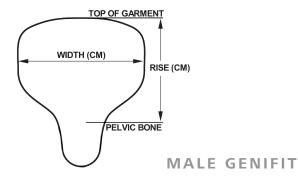
The GENIFIT may be paired with the COMPRESHORTS, or other compression wear. Open-cell foam chips in channel formation assist in massaging and facilitating drainage of interstitial fluid. Machine wash / dry.



MALE TALL For genital and abdominal swelling



MALE SHORT
For genital swelling



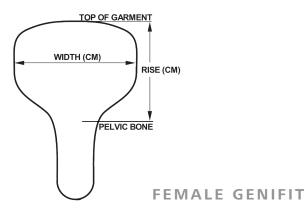
	SMALL	MEDIUM	LARGE	X-LARGE	XX-LARGE
WIDTH	28cm	32cm	36cm	40cm	44cm
SCROTAL CIRCUM.	26cm	32cm	38cm	44cm	51cm
RISE - SHORT	14cm	16cm	18cm	20cm	22cm
RISE - TALL	32cm	35cm	38cm	41cm	44cm
SHORT	2231-GMS	2232-GMS	2233-GMS	2234-GMS	2235-GMS
TALL	2231-GMT	2232-GMT	2233-GMT	2234-GMT	2235-GMT



FEMALE TALL For genital and abdominal swelling



FEMALE SHORT
For genital swelling



	SMALL	MEDIUM	LARGE	X-LARGE
WIDTH	28cm	32cm	36cm	40cm
RISE - SHORT	14cm	16cm	18cm	20cm
RISE - TALL	32cm	35cm	38cm	41cm
SHORT	2231-GFS	2232-GFS	2233-GFS	2234-GFS
TALL	2231-GFT	2232-GFT	2233-GFT	2234-GFT

## COMPREFLEX REDUCE BELOW KNEE & BOOT



#### **FEATURES**

Lower leg options are the BELOW KNEE and BOOT (each sold separately)

Short-stretch compression mimics bandage wrapping

Soft, conforming Breathe-O-Prene provides a comfortable fit and wicks away moisture

Replaces bandage wrapping during decongestive therapy

 $\label{thm:mapping} \mbox{May be combined with other COMPREFLEX REDUCE systems}$ 

Available in black or beige

Easy care - machine wash and dry Latex-free

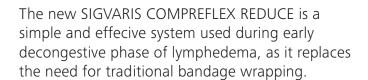
#### **INDICATIONS**

Decongestive phase of lymphedema treatment

#### **INCLUDES** (each product sold separately)

1 COMPREFLEX REDUCE system

1 pair of cotton liners



Each COMPREFLEX REDUCE garment is easily cut to fit the patient. The zipper creates simple garment assembly.



P.O. #	Account #	Contact		Date		
Phone	Patient Name			Age	Height	Weight
Company Name						
Dropship Name & Address						
PRODUCT INFORMATION	V					
COMPREFLEX REDUCE BK  ☐ LEFT ☐ RIGHT	Size	Length	Item #	Color  BLACI	K 🗆 BEIG	GE
COMPREFLEX REDUCE BOOT  ☐ LEFT ☐ RIGHT	Size		Item #	Color  BLACI	K □ BEI	ЭE

#### **MEASURING INSTRUCTIONS**

#### COMPREFLEX REDUCE BELOW KNEE

Measure circumferences where indicated by the black dots, beginning with the dot 5cm above the **Lateral Malleolus** (outer ankle bone), continue to the 25cm dot. Record in the corresponding lines A and C (Left/Right). Measure length from the **Lateral Malleolus** (outer ankle bone) to lateral aspect of the **Fibular Head**, and record in box G.

#### **COMPREFLEX REDUCE BOOT**

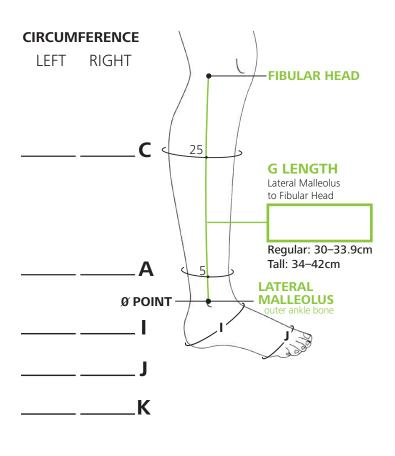
Measure circumference of ankle bend and heel and record on line I. Measure circumference across metatarsal heads and record on line J. Measure length on medial side of foot from heel to 1st metatarsal head and record on line K.

#### COMPREFLEX REDUCE BK SIZING CHART

	RANGE 1	RANGE 3		
С	<65cm	<90cm		
Α	<55cm	<75cm		
	BLACK			
REGULAR	2401-BKR	2403-BKR		
TALL	2401-BKT	2403-BKT		
BEIGE				
REGULAR	2411-BKR	2413-BKR		
TALL	2411-BKT	2413-BKT		

#### COMPREFLEX REDUCE BOOT SIZING CHART

	RANGE 1 RANGE 3	
ı	30-44cm	39-54cm
J	24-33cm	30-43cm
K	16-25cm	20-27cm
BLACK	2801-BTL	2803-BTL
BEIGE	2811-BTL	2813-BTL



# COMPREFLEX REDUCE THIGH COMPONENT & KNEE



#### **FEATURES**

Upper leg options are the THIGH COMPONENT and KNEE PIECE (each sold separately)

Short-stretch compression mimics bandage wrapping Soft, conforming Breathe-O-Prene provides a comfortable fit and wicks away moisture

Replaces bandage wrapping during decongestive therapy May be combined with other COMPREFLEX REDUCE systems Available in black or beige

Easy care - machine wash and dry Latex-free

#### **INDICATIONS**

Decongestive phase of lymphedema treatment

#### **INCLUDES** (each product sold separately)

1 COMPREFLEX REDUCE system

1 pair of cotton liners

The new SIGVARIS COMPREFLEX REDUCE is a simple and effecive system used during early decongestive phase of lymphedema, as it replaces the need for traditional bandage wrapping.

Each COMPREFLEX REDUCE garment is easily cut to fit the patient. The zipper creates simple garment assembly.



P.O. #	Account #	Contact		Date		
Phone	Patient Name			Age	Height	Weight
Company Name						
Dropship Name & Address						
PRODUCT INFORMATIO	N					
COMPREFLEX REDUCE TC ☐ LEFT ☐ RIGHT	Size	Length	Item #	Color	K 🗆 BEI	GE
COMPREFLEX REDUCE KNEE  RIGHT	Size		Item #	Color  BLAC	K □ BEI	GE

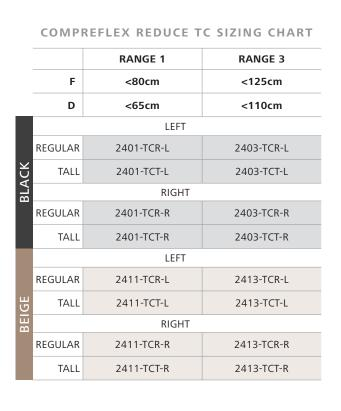
#### **MEASURING INSTRUCTIONS**

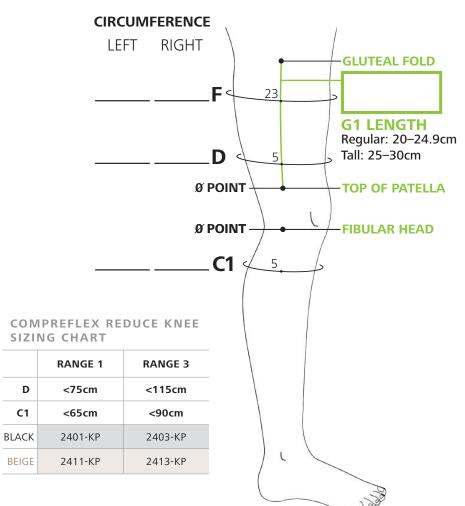
#### COMPREFLEX REDUCE THIGH COMPONENT

Measure circumferences where indicated by the black dots, beginning with the dot 5cm above the lateral aspect **Top of Patella** and continue to the 23cm dot. Record in the corresponding lines D and F (Left/Right). Measure length from the lateral aspect **Top of Patella** to lateral aspect **Gluteal Fold**, and record in box G1.

#### COMPREFLEX REDUCE KNEE

Measure circumferences where indicated by the black dots, beginning with the dot 5cm below the lateral aspect **Fibular Head**. Continue with the dot 5cm above the lateral aspect **Top of Patella**. Record in the corresponding lines C1 and D (Left/Right).





## STANDARD BANDAGE KITS

Each kit contains supplies for ONE limb

STANDARD BK			
PRODUCT CODE 5901-BK			
CONTENTS			
1	BIAFORM Short	t Stretch Bandage 8cm x 5m	
2	BIAFORM Short Stretch Bandage 10cm x 5m		
1	BIAFORM Short Stretch Bandage 12cm x 5m		
2	Non-Woven Padding 4" x 3.8yds / 10cm x 3.5M		
6	ELASTOSOFT elastic gauze 4" X 4.1yds (6 rolls)		
6	ELASTOSOFT elastic gauze 6" X 4.1yds		
1	Cotton Tubular Stockinette 4" x 10 yds		
1	DURAPORE Surgical Tape - Hypoallergenic 1" x 10 yds		

	STANDARD TH			
PRODUCT CODE 5901-TH				
CONTENTS				
1	BIAFORM Short Stretcl	h Bandage 8cm x 5m		
3	BIAFORM Short Stretch Bandage 10cm x 5m			
3	BIAFORM Short Stretch Bandage 12cm x 5m			
2	Non-Woven Padding 4" x 3.8yds / 10cm x 3.5M			
2	Non-Woven Padding 6" x 3.8yds / 15cm x 3.5M			
8	ELASTOSOFT elastic gauze 4" X 4.1yds (6 rolls)			
8	ELASTOSOFT elastic gauze 6" X 4.1yds			
1	Cotton Tubular Stockinette 4" x 10 yds			
1	DURAPORE Surgical Tape - Hypoallergenic 1" x 10yd			

	STANDARD ARM			
PRO	PRODUCT CODE 5901-ARM			
	CONTENTS			
1	BIAFORM Short Stretch Bandage 6cm x 5m			
1	BIAFORM Short Stretch Bandage 8cm x 5m			
1	BIAFORM Short Stretch Bandage 10cm x 5m			
2	Non-Woven Padding 4" x 3.8yds / 10cm x 3.5M			
6	ELASTOSOFT elastic gauze 4" X 4.1yds (6 rolls)			
6	ELASTOSOFT elastic gauze 6" X 4.1yds			
1	Cotton Tubular Stockinette 3" x 10 yds			
1	DURAPORE Surgical Tape - Hypoallergenic 1" x 10yd			



# PREMIUM BANDAGE KITS

Each kit contains supplies for TWO limbs

	PREMIUM BK			
P	PRODUCT CODE 5902-BK			
	CONTENTS			
2	BIAFORM Short Stretch Bandage 8cm x 5m			
4	BIAFORM Short Stretch Bandage 10cm x 5m			
2	BIAFORM Short Stretch Bandage 12cm x 5m			
4	Non-Woven Padding 4" x 3.8yds / 10cm x 3.5M			
12	ELASTOSOFT elastic gauze 4" X 4.1yds (6 rolls)			
12	ELASTOSOFT elastic gauze 6" X 4.1yds			
1	Cotton Tubular Stockinette 4" x 10 yds			
1	DURAPORE Surgical Tape - Hypoallergenic 1" x 10yd			

6 BIAFORM Short Stretch	<b>5902-TH</b>		
CONTE  2 BIAFORM Short Stretch  6 BIAFORM Short Stretch  6 BIAFORM Short Stretch	ENTS		
2 BIAFORM Short Stretch 6 BIAFORM Short Stretch 6 BIAFORM Short Stretch			
6 BIAFORM Short Stretch 6 BIAFORM Short Stretch	Bandage 8cm x 5m		
6 BIAFORM Short Stretch			
	BIAFORM Short Stretch Bandage 10cm x 5m		
4 Na - Maria De delica - 4"	BIAFORM Short Stretch Bandage 12cm x 5m		
4 Non-Woven Padding 4"	Non-Woven Padding 4" x 3.8yds / 10cm x 3.5M		
4 Non-Woven Padding 6"	Non-Woven Padding 6" x 3.8yds / 15cm x 3.5M		
16 ELASTOSOFT elastic gau	ELASTOSOFT elastic gauze 4" X 4.1yds (6 rolls)		
16 ELASTOSOFT elastic gau	ELASTOSOFT elastic gauze 6" X 4.1yds		
1 Cotton Tubular Stockine	Cotton Tubular Stockinette 4" x 10 yds		
1 DURAPORE Surgical Tap	DURAPORE Surgical Tape - Hypoallergenic 1" x 10yd		

	PREMIUM ARM			
PR	PRODUCT CODE 5902-ARM			
	CONTENTS			
2	BIAFORM Short Stretch Bandage 6cm x 5m			
2	BIAFORM Short Stretch Bandage 8cm x 5m			
2	BIAFORM Short Stretch Bandage 10cm x 5m			
4	Non-Woven Padding 4" x 3.8yds / 10cm x 3.5M			
12	ELASTOSOFT elastic gauze 4" X 4.1yds (6 rolls)			
12	ELASTOSOFT elastic gauze 6" X 4.1yds			
1	Cotton Tubular Stockinette 3" x 10 yds			
1	DURAPORE Surgical Tape - Hypoallergenic 1" x 10yd			



# SHORT STRETCH BANDAGES

#### **BIAFORM**

Premium short stretch bandage. Superior stretch and conforming abilities. Exceptional durability.

#### Case holds 20 rolls

SIZE	QUANTITY	PRODUCT CODE
6cm x 5m	1 CASE	5052-C
8cm x 5m	1 CASE	5053-C
10cm x 5m	1 CASE	5054-C
12cm x 5m	1 CASE	5055-C
10cm x 10m	1 CASE	5056-C
12cm x 10m	1 CASE	5057-C

#### ISOFORM

Short-stretch warp, perfect for lymphedema in the thigh or trunk areas.

#### Case holds 10 rolls

SIZE	QUANTITY	PRODUCT CODE
15cm x 5m	1 CASE	5061-C
20cm x 5m	1 CASE	5062-C

# STOCKINETTE & DRESSING RETAINERS



LATEX FREE

#### **Cotton Stockinette**

Non-compressive, 100% cotton. Ideal for use with nighttime bandaging or compression garments. Available in a range of sizes to fit almost any application.

SIZE	QUANTITY	PRODUCT CODE
2" x 25yds	1 ROLL	5402
3" x 25yds	1 ROLL	5403
4" x 25yds	1 ROLL	5404
5" x 25yds	1 ROLL	5405
6" x 25yds	1 ROLL	5406
8" x 25yds	1 ROLL	5408

LATEX FREE

#### **BIAGRIP**

Compressive stockinette. Can be washed and reused to augment compression garments. Cut to size.

SIZE	QUANTITY	PRODUCT CODE
A (1.5" x 11yds)	1 ROLL	5430
B (2.5" x 11yds)	1 ROLL	5431
C (2.75" x 11yds)	1 ROLL	5432
D (3" x 11yds)	1 ROLL	5433
E (3.5" x 11yds)	1 ROLL	5434
F (4" x 11yds)	1 ROLL	5435
G (5" x 11yds)	1 ROLL	5436
J (7" x 11yds)	1 ROLL	5437
K (8" x 11yds)	1 ROLL	5438
L (12" x 11yds)	1 ROLL	5439

### **GAUZE & TAPE**



#### **ELASTOSOFT**

Soft cotton elastic gauze. Ideal for wrapping fingers & toes.

SIZE	QUANTITY	PRODUCT CODE
1" x 4.1yds	BAG OF 24 ROLLS	5601
2" x 4.1yds	BAG OF 12 ROLLS	5602
3" x 4.1yds	BAG OF 12 ROLLS	5603
4" x 4.1yds	BAG OF 12 ROLLS	5604
6" x 4.1yds	BAG OF 6 ROLLS	5606



#### 3M DURAPORE™ SILK SURGICAL TAPE

Exceptionally durable, easy to cut to size. Optimal for securing bandages.

SIZE	QUANTITY	PRODUCT CODE
1"x 10yds	1 BOX (12 Rolls)	5691-B
2"x 10yds	1 BOX (6 Rolls)	5692-B

#### **FOAM**



#### **LYMPHESOFT**

Soft, open-cell rolled foam provides even compression distribution when bandaging. Use with BIAFORM short stretch bandages. Air permeable. Tear resistant.

SIZE	QUANTITY	PRODUCT CODE
10cm x 2.5m	1 ROLL	5101
10cm x 2.5m	1 CASE	5101-C
12cm x 2.5m	1 ROLL	5102
12cm x 2.5m	1 CASE	5102-C
15cm x 2.5m	1 ROLL	5103
15cm x 2.5m	1 CASE	5103-C



#### WAVEFOAM (1 sided)

High-pressure ridges gently massage thickened fibrotic areas. Low-pressure channels allow pathways for fluid evacuation.


SIZE	QUANTITY	PRODUCT CODE
1.2cm x 69cm x 90cm	1 SHEET	5202



#### **GRAYFOAM**

Moderately rigid open-cell foam helps soften fibrotic areas. Provides firm, stable support under BIAFORM short stretch bandages.

SIZE	QUANTITY	PRODUCT CODE
1/4" x 18" x 72"	1 SHEET	5301
1/2" x 18" x 72"	1 SHEET	5302



#### WAVEFOAM II (2 sided)

High-pressure ridges gently massage thickened fibrotic areas. Low-pressure channels allow pathways for fluid evacuation.

SIZE	QUANTITY	PRODUCT CODE
1.2cm x 69cm x 90cm	1 SHEET	5212

### **PADDING**



#### **BIASOFT**

Soft, durable, and seamless fleece padding. Use under short stretch bandages. Can be machine washed and dried for repeated use. 10 rolls per case.

SIZE	QUANTITY	PRODUCT CODE
6cm x 3m	1 ROLL	5251
6cm x 3m	1 CASE	5251-C
10cm x 3m	1 ROLL	5252
10cm x 3m	1 CASE	5252-C
15cm x 3m	1 ROLL	5253
15cm x 3m	1 CASE	5253-C



#### Non-Woven Soft, Synthetic Padding

Optimal for use under short stretch bandages.

SIZE	QUANTITY	PRODUCT CODE
10cm x 3.5m (4" x 3.8 yds)	1 CASE (30 ROLLS)	5661-C

# **SIGVARIS** CUSTOM PRODUCTS

# SOLUTIONS

# FOR PATIENTS WITH CHRONIC, ACUTE AND SEVERE LYMPHEDEMA



SIGVARIS custom compression garments are ideal for treating stage III / chronic lymphedema.

For 20 years, the MEDASSIST line has been the industry standard for custom lymphedema compression wear.

Our custom CHIPSLEEVE ARM presents an affordable option for chipped foam nighttime garments.

The medical grade textiles used in SIGVARIS MEDASSIST products is high quality and extremely durable.

# HOW TO ORDER CUSTOM COMPRESSION WEAR

Measuring instructions and order forms for all custom compression wear are provided in the following pages, and may also be found online at **bit.ly/SIGmccCustom**. Our sales support team is available to assist you through the process of ordering a custom garment. From determining if your patient is a good candidate for a custom garment to providing measuring guidance, we are here to help.

We require pictures of the patient after measurements have been taken, with the measurement marks still present\*. These photos may be emailed to the address below.

Contact us: 866.931.0876 us\_orders@sigvaris.com

All custom products in this catalog are handmade and patterned according to the measurements provided at our manufacturing facility in Holland, Michigan.

<sup>\*</sup> SIGVARIS, Inc abides by HIPPA guidelines and protects all patient-sensitive information.

SIGVARIS does not disclose patient sensitive information to third parties.

# **CUSTOM** UPPER EXTREMITY

#### **CUSTOM CHIPSLEEVE ARM**

#### **INDICATIONS**

Stage I or II lymphedema

Mild fibrosis

Post-surgical edema

Patient measurements are outside of standard size ranges

#### **FEATURES**

15–25mmHg of mild, gradient compression from hand to axilla when used with the OVERSLEEVE

Only 7 easy measurements required

Open-cell foam chips massage fibrotic tissue, stimulating fluid movement

Use as a bandage liner or independent compression garment

1 year manufacturer warranty (visit sigvarisusa.com for details)

Four-way stretch fabric contains moisture-wicking, odor control properties

Safe for day or nighttime use

Easy care - machine wash and dry

Latex-free



### **ARMASSIST**

#### **INDICATIONS**

Stage II or III lymphedema

Patient measurements are outside of standard size ranges

#### **FEATURES**

30–40mmHg firm, gradient compression Constructed with Flat Foam or WaveFoam Exceptionally thin and lightweight design

The medical grade fabric features non-static, non-absorbent, and non-stretch qualities

Palm pad for added dorsum compression





<sup>Arm</sup> □ LEFT □ RIGHT	OVERSLEEVE Color  □ BLACK □ NAVY □ P	INK TIE DYE	☐ BLUE HORIZON	NOTE: If no		
PRODUCT INFORMATION	V					
Dropship Name & Address						
Company Name						
Phone	Patient Name			Age	Height	Weight
P.O. #	Account #	Contact		Date		

#### **MEASURING INSTRUCTIONS**

With patient seated, place the arm extended and elbow bent slightly, with the palm down, on a flat surface.

#### **CIRCUMFERENCES**

Measure circumference at Palm and record on line E.

Measure circumference at Wrist, and record on line A. Mark dorsal aspect at distal edge of tape.

Measure circumference at Forearm, and record on line A1.

Measure circumference at Elbow, and record on line B.

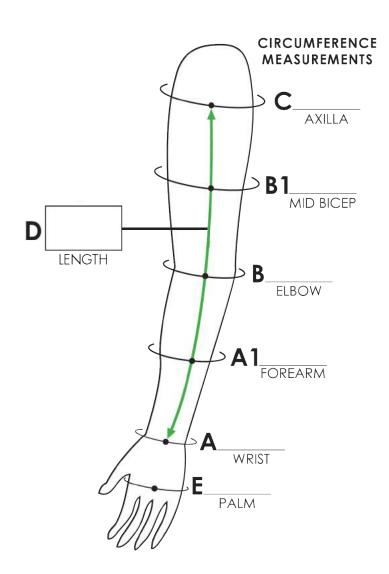
Measure circumference at mid Bicep, and record on line B1.

Measure circumference at Axilla, and record on line C. Mark dorsal aspect at proximal edge of tape.

#### **LENGTH**

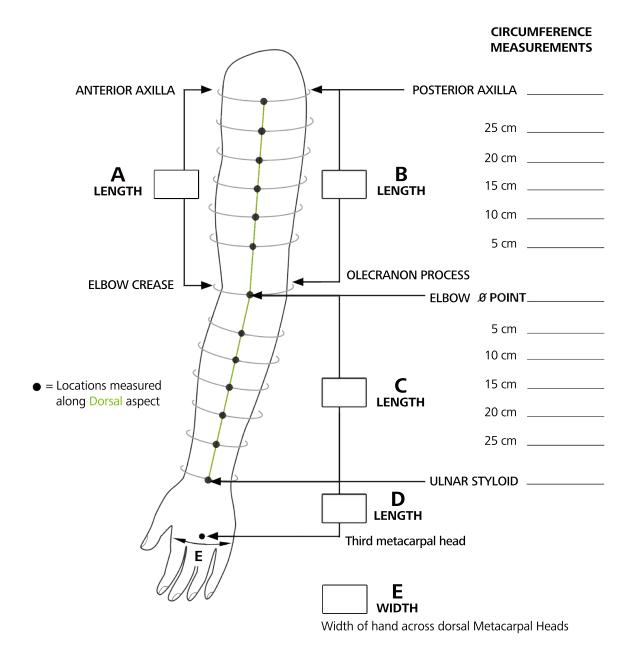
Measure length at dorsal aspect from mark at Point A to mark at Point C and record in box D.

#### **NOTES:**





P.O. #	Account #	Contact	Date		
Phone	Patient Name		Age	Height	Weight
Company Name					
Dropship Name & Address					
PRODUCT INFORMATIO	V				
Arm □ LEFT □ RIGHT	Foam □ FLAT □ WAVEFOAM				



## ARMASSIST MEASURING INSTRUCTIONS

#### IMPORTANT

Measuring for this garment requires special measurements critical to proper fit. Before you begin, attend live training at a SIGVARIS Certified Compression Specialist course near you (info at sigvariseducation.com).

Alternatively, call Customer Care at 800-322-7744, or e-mail us\_orders@sigvaris.com, to receive a remote consultation/training.

#### **SUPPLIES NEEDED**

- 1. Cell phone with camera. Photos of the arm(s) with measurement markings MUST be e-mailed to: us\_orders@sigvaris.com.
- 2. Measuring Instructions and Forms.
- 3. SIGVARIS Measuring tape and Body Pen (or eyeliner pencil).
- 4. Signed Custom Order Terms & Conditions Form (include with order).

#### **INSTRUCTIONS**

All measurements should be recorded in centimeters. Apply slight tension to hold the tape measure in place.

#### STEP 1: LOCATE LANDMARKS

- 1. Encircle arm with tape measure located as high as possible at Axilla. Mark on the proximal edge of tape at the Anterior, Dorsal, and Posterior aspects of arm, and record the circumference on the line labeled Posterior Axilla.
- 2. Encircle elbow with the distal edge of a tape measure aligned at the elbow crease and Olecranon Process (elbow). Mark the dorsal aspect of the elbow along this edge, and record the circumference on the line labeled Elbow (Ø Point).
- 3. Encircle wrist with the distal edge of a tape measure aligned with the ulnar styloid process. Mark the dorsal aspect of the wrist along this edge, and record the circumference on the line labeled Ulnar Styloid.

#### STEP 2: LOCATE CIRCUMFERENCE MEASUREMENT POSITIONS

- 1. Starting with "0" of the tape measure at your mark on the dorsal aspect of the elbow, mark the dorsal aspect of the upper arm in 5cm increments up to the mark made from the Axilla on the dorsal aspect of the arm.
- 2. Starting with the "0" of the tape measure at your mark on the dorsal aspect of the elbow, mark the dorsal aspect of the forearm in 5cm increments down to the mark made for the Ulnar Styloid on the dorsal aspect of the arm.

#### STEP 3: MEASURE LENGTHS

- 1. Measure upper arm from anterior axilla (inside armpit) to the elbow crease and record length on Box A.
- 2. Measure upper arm from posterior axilla (outside armpit) to the Olecranon Process (elbow) and record length on Box B.
- 3. Measure the forearm along dorsal aspect from elbow (as marked at the mid-point between Olecranon Process and elbow crease) to the Ulnar Styloid as indicated on diagram and record length on Box C.
- 4. Measure hand from your mark on dorsal aspect of wrist to the third metacarpal head and record length on Box D.
- 5. Measure width of hand across dorsal metacarpal heads and record width on Box E.

#### STEP 4: MEASURE CIRCUMFERENCES

- 1. Encircle arm with a tape measure at each mark located between the elbow and axilla, and record each circumference on the line corresponding to each position.
- 2. Encircle arm with a tape measure at each mark located between the elbow and Ulnar Styloid, and record each circumference on the line corresponding to each position.

# **CUSTOM** LOVVER EXTREMITY

#### **LEGASSIST**

#### INDICATIONS

Stage II or III lymphedema

Patient measurements are outside of standard size ranges Lobule is present (use LCS or BK with SHELF)

#### **FEATURES**

30-40mmHg firm, gradient compression

Constructed with Flat Foam or WAVEFOAM

Exceptionally thin and lightweight design

The medical grade fabric features non-static, nonabsorbent and non-stretch qualities

Zipper panel for easy donning / doffing

COMPREBOOT PLUS is included (not applicable with LCS)

#### **OPTIONS**

MEDABOOT (page 81)

LEGASSIST BELOW KNEE (page 82)

LEGASSIST BELOW KNEE WITH SHELF (page 84)

LEGASSIST LOBULE COMPRESSION SYSTEM (page 87)

LEGASSIST THIGH HIGH (page 90)



LEGASSIST BELOW KNEE (BK)



LEGASSIST THIGH HIGH (TH)



LEGASSIST LOBULE COMPRESSION SYSTEM (LCS)



P.O. #	Account #	Contact	Date		
Phone	Patient Name		Age	Height	Weight
Company Name					
Dropship Name & Address					
PRODUCT INFORMATI	ON				
Foot □ LEFT □ RIGHT					

#### **IMPORTANT**

Measuring for this garment requires special measurements critical to proper fit. Before you begin, attend live training at a SIGVARIS Certified Compression Specialist course near you (info at sigvariseducation.com).

Alternatively, call Customer Care at 800-322-7744, or e-mail us\_orders@sigvaris.com, to receive a remote consultation/training.

#### **SUPPLIES NEEDED**

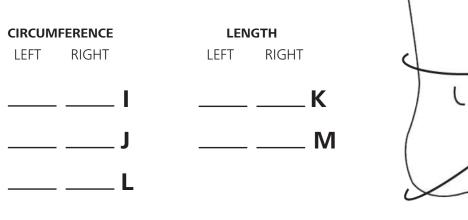
- 1. Cell phone with camera. Photos of the foot with measurement markings MUST be e-mailed to: us\_orders@sigvaris.com.
- 2. Measuring Instructions and Forms.
- 3. SIGVARIS Measuring tape and Body Pen (or eyeliner pencil).
- 4. Signed Custom Order Terms & Conditions Form (include with order).

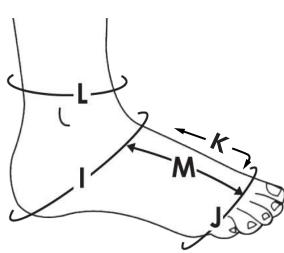
#### **INSTRUCTIONS**

All measurements should be recorded in centimeters. Apply slight tension to hold the tape measure in place.

#### **MEASURE FOOT**

- 1. Measure foot from heel to 1st metatarsal head (or desired boot length) and record length on Line K.
- 2. Measure Top of Foot from the 3rd Metatarsal Head to Ankle Bend and record length on Line M.
- 3. Encircle the Ankle Bend and Heel with a tape measure and record the circumference on Line I.
- 4. Encircle the foot across the metatarsal heads and record the circumference on Line J.
- 5. Measure the ankle circumference and record on Line L.

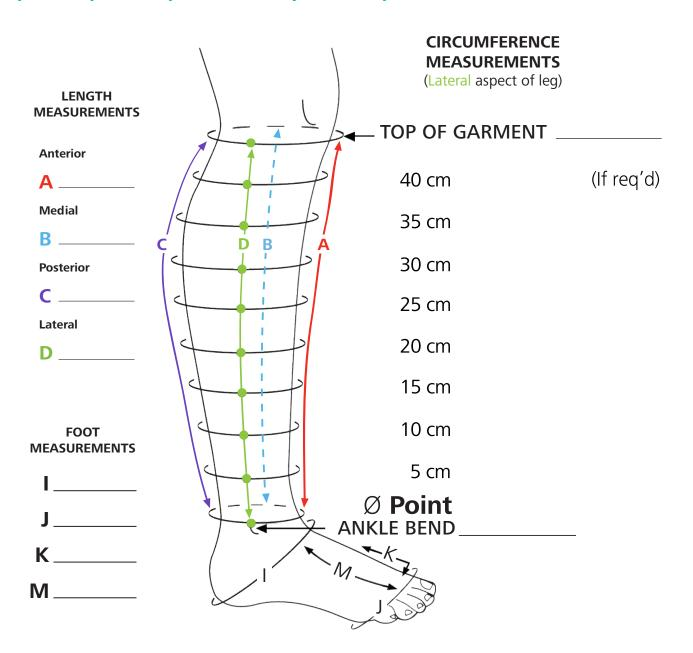








P.O. #	Account #	Contact	Date		
Phone	Patient Name		Age	Height	Weight
Company Name					
Dropship Name & Address					
PRODUCT INFORMATIO	)N				
Leg	Foam	Foot Options			
$\square$ LEFT $\square$ RIGHT	☐ FLAT ☐ WAVEFOAM	☐ COMPREBOOT PLUS ☐ CUSTO	OM MEDA	ABOOT (ad	ditional charge)
Size*  □ REGULAR □ SUPER	*NOTE: If the greatest circumferen	nce measurement is >60cm, order a Super.			



# LEGASSIST BK MEASURING INSTRUCTIONS

#### IMPORTANT

Measuring for this garment requires special measurements critical to proper fit. Before you begin, attend live training at a SIGVARIS Certified Compression Specialist course near you (info at sigvariseducation.com).

Alternatively, call Customer Care at 800-322-7744, or e-mail us\_orders@sigvaris.com, to receive a remote consultation/training.

#### **SUPPLIES NEEDED**

- 1. Cell phone with camera. Photos of the leg(s) with measurement markings MUST be e-mailed to: us\_orders@sigvaris.com.
- 2. Measuring Instructions and Forms.
- 3. SIGVARIS Measuring tape and Body Pen (or eyeliner pencil).
- 4. Signed Custom Order Terms & Conditions Form (include with order).

#### **INSTRUCTIONS**

All measurements should be recorded in centimeters. Apply slight tension to hold the tape measure in place.

#### STEP 1: LOCATE LANDMARKS

- 1. The ideal placement for the top edge of the garment is two finger widths below the popliteal crease, and across the fibular head and tibial tuberosity. However, the position of the Top of Garment can be customized, if needed, to overlap better with a LEGASSIST LCS thigh piece. Encircle leg with top edge of tape measure at the desired location. Using the SIGVARIS body pen, trace a line around the leg along the top edge of the tape and measure and record the circumference on Top of Garment line.
- 2. Encircle leg with bottom edge of tape measure aligned with the ankle bend. Mark leg on this edge of tape at the anterior, medial, posterior and lateral aspects, and record the circumference on the line labeled Ankle Bend (Ø Point).

#### STEP 2: LOCATE CIRCUMFERENCE MEASUREMENT POSITIONS

1. Starting with "0" of the tape measure at your mark on the lateral aspect of the ankle bend, mark the leg in 5cm increments up to your mark on the lateral aspect of the Top of Garment.

#### STEP 3: MEASURE LENGTHS

- 1. Measure leg from your mark on the anterior aspect of the Ankle Bend the anterior aspect of Top of Garment and record length on line marked A.
- 2. Measure leg from your mark on the medial aspect of the Ankle Bend to the medial aspect of Top of Garment and record length on line marked B.
- 3. Measure leg from your mark on the posterior aspect of the Ankle Bend to the posterior aspect of Top of Garment and record length on line marked C.
- 4. Measure leg from your mark on the lateral aspect of the Ankle Bend to the lateral aspect of Top of Garment and record length on line marked D.

#### STEP 4: MEASURE CIRCUMFERENCES

1. Encircle leg with a tape measure at each mark located between the ankle bend and Top of Garment, and record each circumference on the line corresponding to each position.

#### STEP 5: MEASURE FOOT

- 1. Measure foot from heel to 1st metatarsal head (or desired boot length) and record length on Line K.
- 2. Measure Top of Foot from the 3rd Metatarsal Head to Ankle Bend and record length on Line M.
- 3. Encircle the instep of foot and apex of Heel with a tape measure and record the circumference on Line I.
- 4. Encircle the foot across the metatarsal heads and record the circumference on Line J.

TAKE DIGITAL PHOTOS (REQUIRED) AFTER MEASUREMENT MARKINGS ARE MADE. EMAIL TO: us\_orders@sigvaris.com

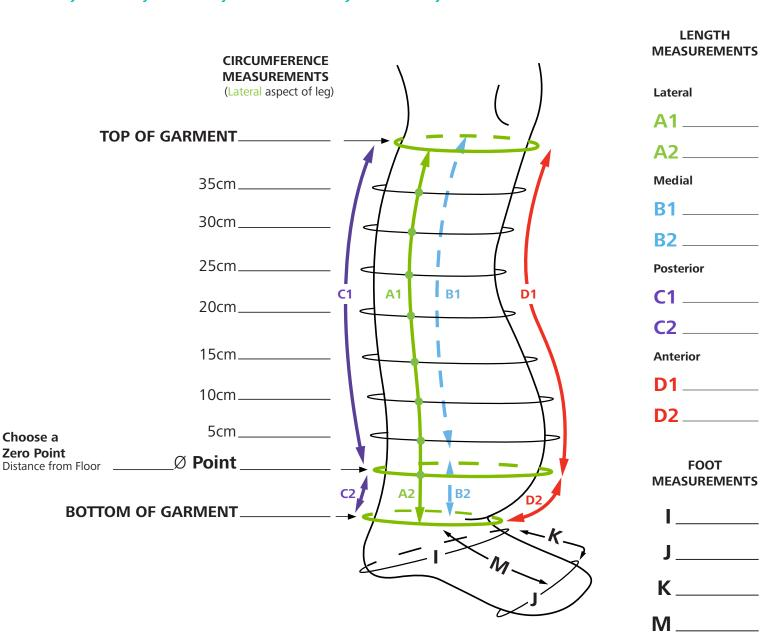
NOTE: LEGASSIST BELOW KEE is available in:

7099-BK Flat Foam, 7199-BK WAVEFOAM, 7299-BK Super, Flat Foam, 7399-BK Super, WAVEFOAM.





P.O. #	Account #	Contact	Date		
Phone	Patient Name		Age	Height	Weight
Company Name					
Dropship Name & Address					
PRODUCT INFORMATIO	N/V				
Leg	Foam	Foot Options			
□ LEFT □ RIGHT	□ FLAT □ WAVEFOAM	☐ COMPREBOOT PLUS ☐ CUSTO	M MEDA	BOOT (ad	ditional charge)
Size*  □ REGULAR □ SUPER	*NOTE: If the greatest circumferen	nce measurement is >60cm, order a Super.			



# LEGASSIST BK W/ SHELF MEASURING INSTRUCTIONS

#### IMPORTANT

Measuring for this garment requires special measurements critical to proper fit. Before you begin, attend live training at a SIGVARIS Certified Compression Specialist course near you (info at sigvariseducation.com).

Alternatively, call Customer Care at 800-322-7744, or e-mail us\_orders@sigvaris.com, to receive a remote consultation/training.

#### **SUPPLIES NEEDED**

- 1. Cell phone with camera. Photos of the leg(s) with measurement markings MUST be e-mailed to: us\_orders@sigvaris.com.
- 2. Measuring Instructions and Forms.
- 3. SIGVARIS Measuring tape and Body Pen (or eyeliner pencil).
- 4. Signed Custom Order Terms & Conditions Form (include with order).

#### **INSTRUCTIONS**

All measurements should be recorded in centimeters. Apply slight tension to hold the tape measure in place.

#### STEP 1: CHOOSE THE ZERO POINT (Ø POINT)

The Zero Point is unique to the LEGASSIST BK WITH SHELF garment. It is the reference point from which all other measurements are taken, in order to determine the lengths needed for the custom garment to fit the patient's individual ankle shape. Encircle leg with bottom edge of tape measure immediately above the shelf, at the lowest aspect of the curve of the ankle lobule where a tape measure can be applied without sliding off. Trace a line around the leg along the bottom edge of the tape using the SIGVARIS body pen, and record the circumference on Ø Point line. Document your zero point location by measuring the distance from the floor.

#### STEP 2: CHOOSE WHERE GARMENT WILL END DISTALLY - "BOTTOM OF GARMENT"

Encircle leg with bottom edge of tape measure where the ankle lobule touches the ankle and/or foot. Do not pull tape under shelf. Mark leg on this edge of tape at the anterior, medial, posterior and lateral aspects, and record the circumference on the line labeled Bottom of Garment. The smallest ankle measurement is not relevant for this product. The product is designed to hug and lift the ankle lobule.

#### STEP 3: CHOOSE WHERE THE GARMENT WILL END PROXIMALLY - "TOP OF GARMENT"

The ideal placement for the top edge of the garment is two finger widths below the popliteal crease, and across the fibular head and tibial tuberosity. However, the position of the Top of Garment can be customized, if needed, to overlap better with a LEGASSIST LCS thigh piece. Encircle leg with top edge of tape measure at the desired location. Using the SIGVARIS body pen, trace a line around the leg along the top edge of the tape and measure and record the circumference on Top of Garment line.

#### STEP 4: MEASURE AND RECORD LENGTHS

Measure each of the lengths below from the Zero Point, following the contour of the leg and ankle, but not extending the tape measure into folds. Lengths measured distal to the Zero Point should end where the ankle lobule touches the ankle or foot at the Bottom of Garment versus extending the tape measure up under the lobule. Record lengths as follows:

#### LATERAL (A) LENGTHS:

A1: Measure & record lateral length from Ø Point to Top of Garment

A2: Measure & record lateral length from Ø Point to Bottom of Garment

#### MEDIAL (B) LENGTHS:

B1: Measure & record medial length from Ø Point to Top of Garment

B2: Measure & record medial length from Ø Point to Bottom of Garment

#### **POSTERIOR (C) LENGTHS:**

C1: Measure & record posterior length from Ø Point to Top of Garment

C2: Measure & record posterior length from Ø Point to Bottom of Garment

#### ANTERIOR (D) LENGTHS:

D1: Measure & record anterior length from Ø Point to Top of Garment

D2: Measure & record anterior length from  $\emptyset$  Point to Bottom of Garment

# LEGASSIST BK W/ SHELF MEASURING INSTRUCTIONS

#### STEP 5: MEASURE AND RECORD CIRCUMFERENCES

On the LATERAL aspect of the leg ONLY, mark every 5cm moving proximally from the Zero Point. Next, record the circumferences at each point, making sure that the measuring tape is parallel to the floor.

#### STEP 6: MEASURE FOOT

- 1. Measure the circumference from where the shelf touches instep of the foot to the apex of the heel and record on line I.
- 2. Measure the foot circumference at the metatarsal heads and record on line J.
- 3. Measure the length from the 1st metatarsal head to the posterior aspect of the heel, and record one line K.
- 4. Measure the length from the dorsal aspect of the third metatarsal head to where the shelf touches the instep of the foot and record on line M.

#### STEP 7: PICTURES

Now that you have completed your measurements, take pictures of the leg (front, back, side) that show all of the measurement markings, as well as the overall shape of the leg. This will assist our expert design team to further customize the garment according to your patient's individual needs. E-mail the pictures with your completed forms to: us orders@sigvaris.com.

Don't forget to record the patient's age, height, and weight, as this also helps with customizing the garment.

#### STEP 8: SELECT ADDITIONAL OPTIONS

You are ready to complete your forms and place the order.

Choose Right or Left leg

Choose Size: If the greatest leg circumference is >60cm, order a Super.

Choose Flat or WAVEFOAM (recommended)

Choose COMPREBOOT Plus (included) or Custom MEDABOOT (additional charge)

#### TAKE DIGITAL PHOTOS (REQUIRED) AFTER MEASUREMENT MARKINGS ARE MADE. EMAIL TO: us\_orders@sigvaris.com

NOTE: LEGASSIST BELOW KNEE WITH SHELF is available in:

7099-BK Flat Foam, 7199-BK WAVEFOAM, 7299-BK Super, Flat Foam, 7399-BK Super, WAVEFOAM.

P.O. #	Account #	Contact	Date		
Phone	Patient Name		Age	Height	Weight
Company Name					
Dropship Name & Address					
PRODUCT INFORMAT	TON				
Leg  □ LEFT □ RIGHT  Size*  □ REGULAR □ SUPE		Optional  ☐ HIP ATTACHMENT  nce measurement is >90cm, order a Supe.	r		
	rm can be found online at bi		·.		
TOD	CIRCUMFERENC MEASUREMENT (Lateral aspect of leg	'S		<u>G</u> _	LENGTH MEASUREMENTS
10P	<b>OF GARMENT</b>				Lateral
	25cm				A1
	20cm		71		A2
	15cm		71		Medial
	10cm	A1 D1 C1	B1		B1
Choose a Zero F			71		B2
Distance from Fibular Head	Ø Doint	<u> </u>			Posterior
ribaiai ricaa	5cm	D2 C2	1		<b>C1</b>
	10cm	A2	B2		C2
воттом	OF GARMENT		$\neg \uparrow \mid$		Anterior
			~ <b>}</b> †		
			11		D1
					D2
					Transverse Lobule
					E
					Longitudinal Lobule
		/ 1)			F
		) \			
		( )			

# LEGASSIST LCS MEASURING INSTRUCTIONS

#### IMPORTANT

Measuring for this garment requires special measurements critical to proper fit. Before you begin, attend live training at a SIGVARIS Certified Compression Specialist course near you (info at sigvariseducation.com).

Alternatively, call Customer Care at 800-322-7744, or e-mail us\_orders@sigvaris.com, to receive a remote consultation/training.

#### SUPPLIES NEEDED

- 1. Cell phone with camera. Photos of the leg(s) with measurement markings MUST be e-mailed to: us\_orders@sigvaris.com.
- 2. Measuring Instructions and Forms.
- 3. SIGVARIS Measuring tape and Body Pen (or eyeliner pencil).
- 4. Signed Custom Order Terms & Conditions Form (include with order).

#### **INSTRUCTIONS**

All measurements should be recorded in centimeters. Apply slight tension to hold the tape measure in place.

#### STEP 1: CHOOSE THE ZERO POINT (Ø POINT)

The Zero Point is unique to the LEGASSIST LCS garment. It is the reference point from which all other measurements are taken, in order to determine the lengths needed for the custom garment to fit the patient's individual leg shape. Choose a location proximal to the knee joint where the leg shape is the most cylindrical and the tape measure can be positioned circumferentially around the leg and exactly parallel to the floor. Trace a line around the leg at this Zero Point using the SIGVARIS body pen and record the circumference on Ø Point line. If possible, document the location of the Zero Point by measuring the distance from the head of the fibula to the Zero Point.

#### STEP 2: CHOOSE WHERE THE GARMENT WILL END DISTALLY - "BOTTOM OF GARMENT"

The length of the LEGASSIST LCS will depend on how low the medial knee lobule hangs down. Start by marking the lowest aspect of the curve of the lobule where a tape measure could be applied without sliding off (lobule apex). Next, choose and mark a point on the lateral aspect of the leg where the garment will overlap the lower leg piece by at least 3 centimeters and create no more than a 30degree downward angle or no more than 10degree upward angle to the lobule apex. Encircle the leg from this point to the lobule apex, with the tape measure positioned just above your marking points. Trace this circumference with your body pen along the bottom edge of the tape and record the circumference measurement on Bottom of Garment line.

#### PROBLEM SOLVING:

If the Bottom of Garment is proximal to the knee, due to a lobule positioned very high on the thigh, you will need to measure for a customized LEGASSIST TH system that overlaps with the LEGASSIST LCS.

If the Bottom of Garment extends down to the mid-lower leg or ankle, due to a lobule positioned very low on the leg, you will need to measure for a customized LEGASSIST BK that is shortened to best overlap with the LEGASSIST LCS.

#### STEP 3: CHOOSE WHERE THE GARMENT WILL END PROXIMALLY - "TOP OF GARMENT"

You may choose to end the garment circumferentially at the gluteal crease, or extend the garment proximally on the lateral aspect of the thigh to the greater trochanter. Mark your preferred position for the top of the garment along the medial thigh, at least 4cm distal to the groin. Next, mark your preferred position for the top of the garment along the lateral thigh, anywhere from the level of the gluteal fold to the lateral greater trochanter. Encircle the leg with the proximal edge of the tape measure positioned just below your markings, trace a line around the leg along the top edge of the tape with your body pen, and record the circumference on Top of Garment line.

#### STEP 4: MARK THE MIDLINE OF GARMENT AND RECORD LENGTHS

Step back to visualize the leg and your marking points to determine where the midline of the garment would be, medial to lateral, encompassing the lobules. Mark the midline of the garment anteriorly (D) and posteriorly (C) at the Top of Garment, Zero Point, and Bottom of Garment lines. Measure each of the lengths from the Zero Point, following the contour of the leg but not extending the tape measure into folds. Record lengths as follows:

#### LATERAL (A) LENGTHS:

- A1: Measure & record lateral length from Zero Point to Top of Garment
- A2: Measure & record lateral length from Zero Point to Bottom of Garment

#### MEDIAL (B) LENGTHS:

- B1: Measure & record medial length from Zero Point to Top of Garment
- B2: Measure & record medial length from Zero Point to Bottom of Garment

# LEGASSIST LCS MEASURING INSTRUCTIONS

#### POSTERIOR (C) LENGTHS:

C1: Measure & record posterior length from Zero Point to Top of Garment

C2: Measure & record posterior length from Zero Point to Bottom of Garment

#### ANTERIOR (D) LENGTHS:

D1: Measure & record anterior length from Zero Point to Top of Garment

D2: Measure & record anterior length from Zero Point to Bottom of Garment

#### STEP 5: MEASURE AND RECORD CIRCUMFERENCES

Starting from the Zero Point, on the LATERAL aspect of the leg ONLY, mark every 5cm proximally from the zero point and mark every 5cm distally from the zero point. Record the circumferences at each point, making sure that the measuring tape is parallel to the floor (Note that some of the spaces to record circumferences may not be used, or you may need to add additional spaces, depending on the length of the limb).

#### STEP 6: MEASURE LOBULE

Measure the size of the lobule for the part of the LCS system that will lift and compress the lobule, called the "Lobule Sling". Starting at the medial aspect of the lobule, measure the distance from the Bottom of Garment line to the medial aspect of the leg. Follow the curve of the lobule only to where it touches the leg. Do not extend the tape measure up into the crevices between the lobule and the leg. Record this length as E. At the midline of the lobule, measure from the anterior line of the Bottom of Garment, underneath the lobule and up to the posterior line of the Bottom of Garment. Record this length as F.

#### **HIP ATTACHMENT (OPTIONAL)**

- 1. Measure from lateral aspect of Gluteal Fold to lateral aspect of hip at the desired location for the bottom of the belt, and record length on Line H.
- 2. Measure circumference of torso at the desired location for the bottom of the belt, and record circumference on Line G.

#### STEP 8: PICTURES

Now that you have completed your measurements, take pictures of the leg (front, back, side) that show all of the measurement markings, as well as the overall shape of the leg. This will assist our expert design team to further customize the garment according to your patient's individual needs. E-mail the pictures with your completed forms to: us\_orders@sigvaris.com. Don't forget to record the patient's age, height, and weight, as this also helps with customizing the garment.

#### STEP 9: SELECT ADDITIONAL OPTIONS

You are ready to complete your forms and place the order.

Choose Right or Left leg

Choose Size: If the greatest leg circumference is >90cm, order a Super.

Choose Flat or WAVEFOAM (recommended)

Choose the Hip Attachment, if desired (recommended)

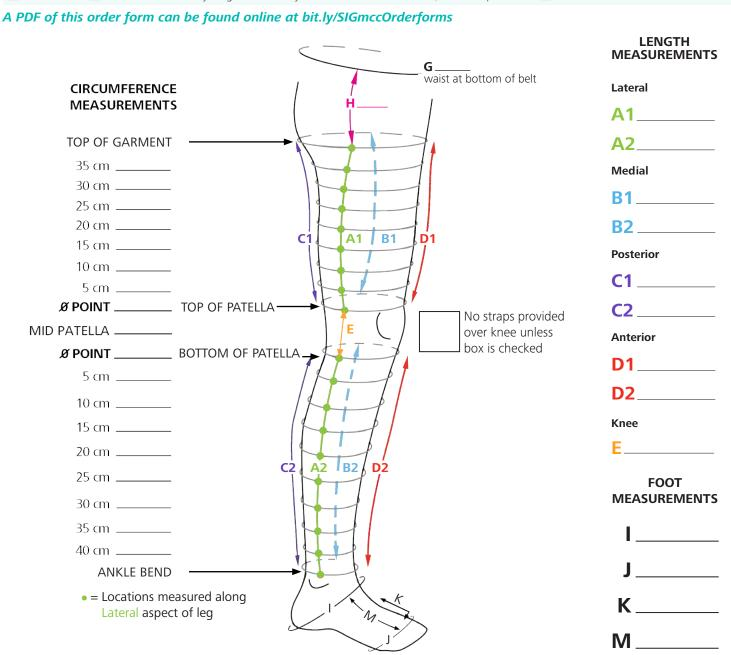
#### **FITTING TIPS**

The ropey, thicker seam should be positioned laterally, and the tag is positioned at the top of the garment straps pull lateral to medial.

TAKE DIGITAL PHOTOS (REQUIRED) AFTER MEASUREMENT MARKINGS ARE MADE. EMAIL TO: us\_orders@sigvaris.com



P.O. #	Account #	Contact	Date					
Phone	Patient Name		Age	Height	Weight			
Company Name								
Dropship Name & Address								
PRODUCT INFORMATION								
<sup>Leg</sup> □ LEFT □ RIGHT	Foam □ FLAT □ WAVEFOAM	Foot Options  COMPREBOOT PLUS CUSTO	m meda	BOOT (add	ditional charge)			
Size*  □ REGULAR □ SUPER	*NOTE: If the greatest circumference	ce measurement is >90cm, order a Super.	Optional  HIP A	АТТАСНМІ	ENT			
A BDE of this order form can be found online at hit hySIC macOrderforms								



# LEGASSIST TH MEASURING INSTRUCTIONS

#### IMPORTANT

Measuring for this garment requires special measurements critical to proper fit. Before you begin, attend live training at a SIGVARIS Certified Compression Specialist course near you (info at sigvariseducation.com).

Alternatively, call Customer Care at 800-322-7744, or e-mail us\_orders@sigvaris.com, to receive a remote consultation/training.

#### SUPPLIES NEEDED

- 1. Cell phone with camera. Photos of the leg(s) with measurement markings MUST be e-mailed to: us\_orders@sigvaris.com
- 2. Measuring Instructions and Forms
- 3. SIGVARIS Measuring tape and Body Pen (or eyeliner pencil)
- 4. Signed Custom Order Terms & Conditions Form (include with order)

#### **INSTRUCTIONS**

All measurements should be recorded in centimeters. Apply slight tension to hold the tape measure in place.

#### STEP 1: LOCATE LANDMARKS

- 1. Encircle leg with top edge of tape measure located at the Bottom of Patella. Mark leg on this edge of tape at the anterior, lateral, posterior and medial aspects, recording the circumference on the line labeled Bottom of Patella (Ø Point).
- 2. Encircle leg with the bottom edge of the tape measure aligned with the Ankle Bend. Mark leg on this edge of the tape at the anterior, lateral, posterior and medial aspects, recording the circumference on the line labeled Ankle Bend.
- 3. Encircle leg with bottom edge of the tape measure aligned with the Top of Patella. Mark leg on this edge of the tape at the anterior, lateral, posterior and medial aspects, recording the circumference on the line labeled Top of Patella.
- 4. You may choose to end the garment circumferentially at the gluteal crease, or extend the garment proximally on the lateral aspect of the thigh to the greater trochanter. Mark your preferred position for the top of the garment along the medial thigh, at least 4cm distal to the groin. Next, mark your preferred position for the top of the garment along the lateral thigh, anywhere from the level of the gluteal fold to the lateral greater trochanter. Encircle the leg with the proximal edge of the tape measure positioned just below your markings, trace a line around the leg along the top edge of the tape with your body pen, and record the circumference on Top of Garment line.

#### STEP 2: LOCATE CIRCUMFERENCE MEASUREMENT POSITIONS

- 1. Starting with "0" of the tape measure at your mark on the lateral aspect of the Bottom of Patella (Ø Point), mark the leg in 5cm incremements down to your mark on the lateral aspect of the Ankle Bend.
- 2. Repeat step 1, only this time from the Top of the Patella (Ø Point) up to the lateral aspect of the Top of Garment.

#### STEP 3: MEASURE LENGTHS

#### LATERAL LENGTH (A1):

Measure upper leg from your mark on the lateral aspect of Top of Patella to your mark on lateral aspect of Top of Garment. Record length on Line A1.

#### MEDIAL LENGTH (B1):

Measure upper leg from your mark on medial aspect of Top of Patella to your mark on medial aspect of Top of Garment. Record length on Line B1.

#### POSTERIOR LENGTH (C1):

Measure upper leg from your mark on posterior aspect of Top of Patella to your mark on posterior aspect of Top of Garment. Record length on Line C1.

#### ANTERIOR LENGTH (D1):

Measure upper leg from your mark on anterior aspect of Top of Patella to your mark on anterior aspect of Top of Garment. Record length on Line D2.

#### **KNEE SPACE:**

Measure leg from your mark on the lateral aspect of Top of Patella to your mark on lateral aspect of Bottom of Patella. Record length on Line E.

# LEGASSIST TH MEASURING INSTRUCTIONS

#### LATERAL LENGTH (A2):

Measure lower leg from your mark on the lateral aspect of Bottom of Patella to your mark on lateral aspect of Ankle Bend. Record length on Line A2.

#### MEDIAL LENGTH (B2):

Measure lower leg from your mark on medial aspect of Bottom of Patella to your mark on medial aspect of Ankle Bend. Record length on Line B2.

#### POSTERIOR LENGTH (C2):

Measure lower leg from your mark on posterior aspect of Bottom of Patella to your mark on posterior aspect of Ankle Bend. Record length on Line C2.

#### ANTERIOR LENGTH (D2):

Measure lower leg from your mark on anterior aspect of Bottom of Patella to your mark on anterior aspect of Ankle Bend. Record length on Line D2.

#### STEP 4: MEASURE CIRCUMFERENCES

**UPPER**: Encircle leg with tape measure at each mark located on lateral aspect between the Top of Patella and Top of Garment, and record each circumference on the corresponding line.

**KNEE**: Encircle leg with tape measure at Mid Patella and record each circumference on the corresponding line.

**LOWER:** Encircle leg with tape measure at each mark located on the lateral aspect between Bottom of Patella and Ankle Bend, and record each circumference on the corresponding line.

#### STEP 5: MEASURE FOOT

- 1. Measure foot from heel to 1st metatarsal head (or desired boot length) and record length on Line K.
- 2. Measure Top of Foot from the 3rd Metatarsal Head to Ankle Bend and record length on Line M.
- 3. Encircle the instep of foot and apex of Heel with a tape measure and record the circumference on Line I.
- 4. Encircle the foot across the metatarsal heads and record the circumference on Line J.

#### HIP ATTACHMENT (OPTIONAL)

- 1. Measure from lateral aspect of Gluteal Fold to lateral aspect of hip at the desired location for the bottom of the belt, and record length on Line H.
- 2. Measure circumference of torso at the desired location for the bottom of the belt, and record circumference on Line G.

#### TAKE DIGITAL PHOTOS (REQUIRED) AFTER MEASUREMENT MARKINGS ARE MADE. EMAIL TO: us\_orders@sigvaris.com

NOTES: LEGASSIST THIGH HIGH is available in:

7099-TH Flat Foam, 7199-TH WAVEFOAM, 7299-TH Super Flat Foam, 7399-TH Super WAVEFOAM, TH with Hip Attachment is available in 7099-TA Flat Foam, 7199-TA Wave Foam, 7299-TA Super Flat Foam, 7399-TA Super WAVEFOAM (Includes MEDABOOT Custom 7099-MB)

# **Sigvaris** standard measuring

Follow contour of the arm/leg by placing the measuring tape against the skin. Measure in centimeters.

#### ARM

With patient seated, place the arm extended and elbow bent slightly, with the palm down, on a flat surface.

#### **CIRCUMFERENCES**

Measure circumference at Palm and record on line E (MEDAFIT ARM only).

Measure at Wrist, and record on line A. Mark dorsal aspect at distal edge of tape.

Measure at Elbow, and record on line B.

Measure at mid Bicep, and record on line B1.

Measure at Axilla, and record on line C. Mark dorsal aspect at proximal edge of tape.

#### **LENGTH**

Measure length at dorsal aspect from mark at Point A to mark at Point C and record in box D.

#### **BELOW KNEE**

#### **CIRCUMFERENCES**

Measure circumferences where indicated by the black dots, beginning with the dot 5cm above the **Lateral Malleolus** (outer ankle bone), continue to the 15cm, 25cm and 30cm dots. Record in the corresponding lines A, B, C, C1(Left/Right).

#### **LENGTH**

Measure length from the Lateral Malleolus (outer ankle bone) to lateral aspect of the Fibular Head, and record in box G.

#### **FOOT**

Measure circumference of ankle bend and heel and record on line I. Measure circumference across metatarsal heads and record on line J. Measure length on medial side of foot from heel to 1st metatarsal head and record on line K.

#### THIGH COMPONENT

#### **CIRCUMFERENCES**

Measure circumferences where indicated by the black dots, beginning with the dot 5cm above the lateral aspect **Top of Patella** and continue to the 15cm, and 23cm dots. Record in the corresponding lines D, E, F (Left/Right).

#### **LENGTH** (COMPREFLEX only)

Measure length from the lateral aspect **Top of Patella** to lateral aspect **Gluteal Fold**, and record in box G1.

#### THIGH HIGH

#### **CIRCUMFERENCES**

Measure circumferences where indicated by the black dots, beginning with the dot 5cm above the **Lateral Malleolus** (outer ankle bone) and continue to the 15cm, 25cm and 30cm dots. Record in the corresponding lines A, B, C, C1(Left/Right). Measure circumferences at the 5cm dot from the lateral aspect **Top of Patella** and continue to the 15cm, and 23cm dots. Record in the corresponding lines D, E, F (Left/Right).

#### **LENGTH**

Measure length from the Lateral Malleolus (outer ankle bone) to lateral aspect of the Gluteal Fold, and record in box H.

#### **FOOT**

Measure circumference of ankle bend and heel and record on line I. Measure circumference across metatarsal heads and record on line J. Measure length on medial side of foot from heel to 1st metatarsal head and record on line K.

Holland, MI: FDA Registered All products are 100% inspected.

Customer Care: Monday–Friday, 8am–7pm (EST)

Fax: 1-800-481-5488

Call: 1-800-322-7744, ext. 1

Online: sigvaris-online.com

ORDERING

#### ORDERING

Online: **sigvaris-online.com** Call: 1-800-322-7744, ext. 1

Fax: 1-800-481-5488

Customer Care: Monday–Friday, 8am–7pm (EST)

#### **QUALITY STANDARD**

Peachtree City, GA: Certified Quality System ISO 13485 FDA Registered All products are 100% inspected.







The Worldwide Leader in Compression Therapy







# COMPRESSION SOLUTIONS 2018

INELASTIC WRAPS AND BANDAGING SYSTEMS FOR LYMPHEDEMA, WOUND CARE & COMPLEX EDEMAS