Learn Azure SQL Database through customer use cases

Prashant Kumar Mishra

Cloud Solution Architect




Instructions:

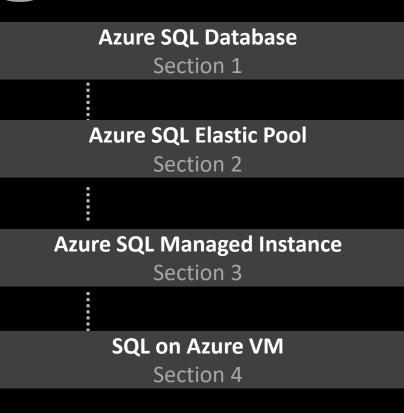
Please keep your microphones on mute during the entire session Type in your questions in chat window, it will be answered towards the end of our session



www.azuredataplatform.com



Welcome



Provisioning Azure SQL Connecting to Azure SQL Migrate to Azure DB Section 1 Understanding SQL Security SQL DB Metrics and Auditing Backing up your database Using SQL DB Geo replication

Provisioning Elastic Pool Choose the correct pool size Elastic pool features Customer Case Studies

 \sim

Section

Introduction

Resource Limits

Connectivity Architecture \mathbf{m}

Restore to Point in time


Section Connection Types latform.com

4

Section

Migrate SQL Server DB to VM Create SQL VM **High Availability** Always on Availability Group





Azure SQL Database Provisioning Azure SQL

Azure SQL Database

Provisioning Azure SQL

Connecting to Azure SQL Migrate to Azure DB Understanding SQL Security SQL DB Metrics and Auditing Backing up your database Using SQL DB Geo replication

Azure SQL Elastic Pool

Azure SQL Managed Instance

SQL on Azure VM Section 4 Single databases are optimized for modern application development of new cloud-born applications. Databases provide a fully managed SQL experience with extensive and easy to use manageability features.


It's based on the latest stable version of the <u>Microsoft SQL Server database engine</u>. You can use advanced query processing features, such as <u>high-performance in-memory</u> <u>technologies</u> and <u>intelligent query processing</u>. In fact, the newest capabilities of SQL Server are released first to SQL Database, and then to SQL Server itself.

How d	o you plan to use the service?	form.com			
SQL	SQL databases	SQL managed instances	SQL virtual machines		
	Best for modern cloud applications. Hyperscale and serverless options are available.	Best form ost n griticing to he cloud. Lift-and-shift	Best for migrations and applications requiring OS- level access. Lift-and-shift ready.		
	Resource type	Resource type	Image		
	Single database	Single instance V	└── v		
	Create Si ow details	Create Show details	Create Show details		

In addition, SQL Database provides built-in <u>business continuity and global</u> <u>scalability</u> features. These include:

<u>Automatic backups</u>, <u>Point-in-time restores</u>, <u>Active geo-replication</u>, <u>Auto-failover groups</u>, <u>Zone-redundant databases</u>:





Connecting to Azure SQL

Azure SQL Database

Provisioning Azure SQL
<u>Connecting to Azure SQL</u>
Migrate to Azure DB
Understanding SQL Security
SQL DB Metrics and Auditing
Backing up your database
Using SQL DB Geo replication


Azure SQL Elastic Pool

Azure SQL Managed Instance

SQL on Azure VM Section 4

		🖵 Connect to Serve	er X
SQL Server MaAzure Data str	anagement Studio udio	.com	SQL Server
 SQL Server Ma Azure Data stu Azure Portal Visual Studio ttpS://aZA 	codedatapla	Server type: Server name: Authentication: Login: Password:	Database Engine pkmsqlserver.database.windows.net SQL Server Authentication Windows Authentication SQL Server Authentication Active Directory - Universal with MFA support Active Directory - Integrated
Setting	Suggested value	Description	Connect Cancel Help Options >>
Server type	Database engine	Required value.	Connect Cancer help Options //
Server name	The fully qualified server name	Something like: servername.database.win dows.net.	
Authentication	SQL Server Authentication	This tutorial uses SQL Authentication.	
Login	Server admin account user ID	The user ID from the server admin account used to create the server.	
Password	Server admin account password	The password from the server admin account used to create the server.	





Azure SQL Database Migrate to Azure DB

Azure SQL Database

Provisioning Azure SQL Connecting to Azure SQL Migrate to Azure DB Understanding SQL Security SQL DB Metrics and Auditing Backing up your database Using SQL DB Geo replication

Azure SQL Elastic Pool

Azure SQL Managed Instance

SQL on Azure VM Section 4

As you prepare for migrating your database to the cloud, verify that your source environment is supported and that you have addressed any prerequisites. This will help to ensure an efficient and successful migration.

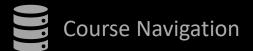
Offline versus online migrations

When you migrate SQL Server databases to Azure by using Azure Database Migration Service, you can perform an offline or an online migration. With an offline migration, application downtime begins when the migration starts. For an online migration, downtime is limited to the time required to cut over to the new environment when the migration completes. It's recommended to https://azuredataplatform.col test an offline migration to determine whether the downtime is acceptable; if not, perform an online migration.

Phases:

Pre-migration Migration **Post-migration**





Understanding SQL Security

Azure SQL Database

Provisioning Azure SQL Connecting to Azure SQL Migrate to Azure DB Understanding SQL Security SQL DB Metrics and Auditing Backing up your database Using SQL DB Geo replication

Azure SQL Elastic Pool

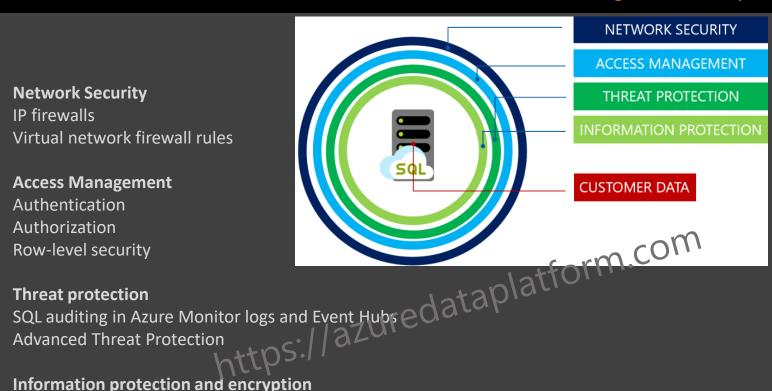
Azure SQL Managed Instance

SQL on Azure VM Section 4


Network Security IP firewalls Virtual network firewall rules

Access Management Authentication Authorization

Information protection and encryption Transport Layer Security TLS (Encryption-in-transit) Transparent Data Encryption (Encryption-at-rest) Always Encrypted (Encryption-in-use)







SQL DB Metrics and Auditing

Azure SQL Database

Provisioning Azure SQL
Connecting to Azure SQL
Migrate to Azure DB
Understanding SQL Security
<u>SQL DB Metrics and Auditing</u>
Backing up your database
Using SQL DB Geo replication

Azure SQL Elastic Pool

Azure SQL Managed Instance

SQL on Azure VM Section 4

] «	📙 Save	imes Discard	💙 Feedback
Storage Log Analytics	Properties	•	Auditing	(i)	
Event hub	🔒 Locks			OFF	
	👱 Export template		Audit log	destination (ch	noose at least one):
	Security	n .	C Stora	ge	
				nalytics (Previ	ew)
une lazure	Auditing		🗌 Event	Hub (Preview)
wac lata					

You can use SQL database auditing to:

•**Retain** an audit trail of selected events. You can define categories of database actions to be audited.

•**Report** on database activity. You can use pre-configured reports and a dashboard to get started quickly with activity and event reporting.

•Analyze reports. You can find suspicious events, unusual activity, and trends.



Azure SQL Database Backing up your database

Azure SQL Database

Provisioning Azure SQL
Connecting to Azure SQL
Migrate to Azure DB
Understanding SQL Security
SQL DB Metrics and Auditing
Backing up your database
Using SQL DB Geo replication


Azure SQL Elastic Pool

Azure SQL Managed Instance

SQL on Azure VM Section 4 SQL Database uses SQL Server technology to create <u>full backups</u> every week, <u>differential</u> <u>backups</u> every 12 hours, and <u>transaction log backups</u> every 5 to 10 minutes. The backups are stored in <u>RA-GRS storage blobs</u> that are replicated to a <u>paired datacenter</u> for protection against a datacenter outage. When you restore a database, the service determines which full, differential, and transaction log backups need to be restored.

You can use these backups to: Restore an existing database to a point in time in the past Restore a deleted database to the time of deletion Restore a database to another geographic region. Restore a database from a specific long-term backup https://azureoataplatform.com





Azure SQL Database Using SQL DB Geo replication

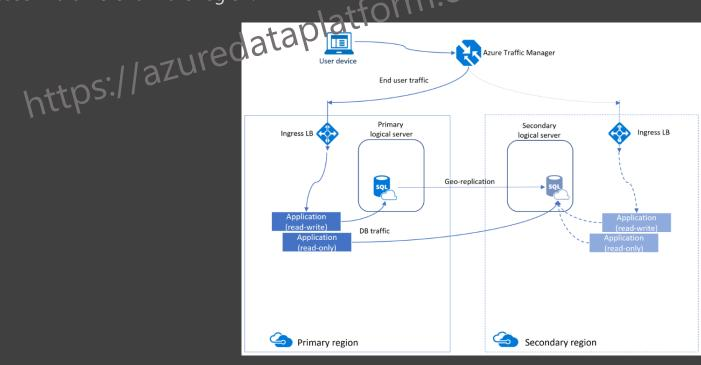
Azure SQL Database

Provisioning Azure SQL
Connecting to Azure SQL
Migrate to Azure DB
Understanding SQL Security
SQL DB Metrics and Auditing
Backing up your database
Using SQL DB Geo replication


Azure SQL Elastic Pool

Azure SQL Managed Instance

SQL on Azure VM Section 4 Active geo-replication is designed as a business continuity solution that allows the application to perform quick disaster recovery of individual databases in case of a regional disaster or large scale outage. If georeplication is enabled, the application can initiate failover to a secondary database in a different Azure region.







Azure SQL Elastic Pool Provisioning Elastic Pool

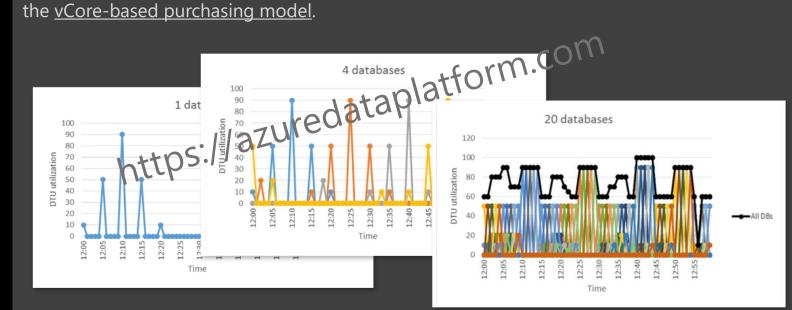
Azure SQL Database

Azure SQL Elastic Pool

Provisioning Elastic PoolChoose the correct pool sizeElastic pool featuresCustomer Case Studies


Azure SQL Managed Instance

SQL on Azure VM Section 4 Elastic pools enable the developer to purchase resources for a pool shared by multiple databases to accommodate unpredictable periods of usage by individual databases. You can configure resources for the pool based either on the <u>DTU-based purchasing model</u> or the <u>vCore-based purchasing model</u>.



There is no per-database charge for elastic pools. You are billed for each hour a pool exists at the highest eDTU or vCores, regardless of usage or whether the pool was active for less than an hour.





Azure SQL Elastic Pool Choose the correct pool size

Azure SQL Database

Azure SQL Elastic Pool

Provisioning Elastic Pool Choose the correct pool size Elastic pool features Customer Case Studies

Azure SQL Managed Instance

SQL on Azure VM Section 4 1.Estimate the eDTUs or vCores needed for the pool as follows: 2.For DTU-based purchasing model: MAX(*<Total number of DBs X average DTU utilization per DB>*,


<Number of concurrently peaking DBs X Peak DTU utilization per DB) 3.For vCore-based purchasing model: MAX(<Total number of DBs X average vCore utilization per DB>,

<Number of concurrently peaking DBs X Peak vCore utilization per DB}
4.Estimate the storage space needed for the pool by adding the number of bytes needed for all the databases in the pool. Then determine the eDTL pool size that provides this amount of storage.

5.For the DTU-based purchasing model, take the larger of the eDTU estimates from Step 1 and Step 2. For the vCore-based purchasing model, take the vCore estimate from Step 1. 6.See the <u>SQL Database pricing page</u> and find the smallest pool size that is greater than the estimate from Step 3.

7.Compare the pool price from Step 5 to the price of using the appropriate compute sizes for single databases.





Azure SQL Elastic Pool

Provisioning Elastic Pool Choose the correct pool size Elastic pool features **Customer Case Studies**

Azure SQL Managed Instance

SQL on Azure VM Section 4

Point-in-time restore

Point-in-time restore uses automatic database backups to recover a database in a pool to a specific point in time. See Point-In-Time Restore


Geo-restore

Geo-restore provides the default recovery option when a database is unavailable because of an incident in the region where the database is hosted. See Restore an Azure SQL Database or failover to a secondary

Active geo-replication

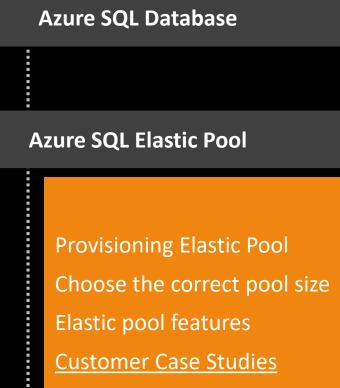
For applications that have more aggressive recovery requirements than https://azuredataplatform.col geo-restore can offer, configure Active geo-replication or an auto-failover <u>group</u>.





Azure SQL Elastic Pool

Customer Case Studies




Azure SQL Managed Instance

SQL on Azure VM Section 4 SnelStart used elastic pools with Azure SQL Database to rapidly expand its business services at a rate of 1,000 new Azure SQL Databases per month.

Umbraco uses elastic pools with Azure SQL Database to quickly provision and scale services for thousands of tenants in the cloud.

Daxko/CSI uses elastic pools with Azure SQL Database to accelerate its development cycle and to enhance its customer services and performance.



Azure SQL Managed Instance

Azure SQL Database

Azure SQL Elastic Pool

Azure SQL Managed Instance


Introduction

Resource Limits Connectivity Architecture Restore to Point in time Connection Types

SQL on Azure VM Section 4 A managed instance in Azure SQL Database is a fully managed SQL Server Database Engine Instance hosted in Azure cloud. This is the best PaaS option for migrating your SQL Server database to the cloud.

PaaS benefits	Business continuity
No hardware purchasing and management	99.99% uptime SLA
No management overhead for managing	Built in <u>high-availability</u>
underlying infrastructure	Data protected with automated backups
Quick provisioning and service scaling	Customer configurable backup retention period
Automated patching and version upgrade	User-initiated <u>backups</u>
Integration with other PaaS data services	Point in time database restore capability
Security and compliance	Management
Isolated environment (<u>VNet integration</u> , single	Azure Resource Manager API for automating
tenant service, dedicated compute and storage)	service provisioning and scaling
Transparent data encryption (TDE)	Azure portal functionality for manual service
Azure AD authentication, single sign-on support	provisioning and scaling
Azure AD server principals (logins)	Data Migration Service
Adheres to compliance standards same as	uredalap.
Azure SQL database	Zuice
SQL auditing https://www.selfacture.com	
Advanced Threat Protection	Azure Resource Manager API for automating service provisioning and scaling Azure portal functionality for manual service provisioning and scaling Data Migration Service





Azure SQL Managed Instance Resource Limits

Azure SQL Database

Azure SQL Elastic Pool

Azure SQL Managed Instance

Introduction

Resource Limits

Connectivity Architecture


Restore to Point in time

Connection Types

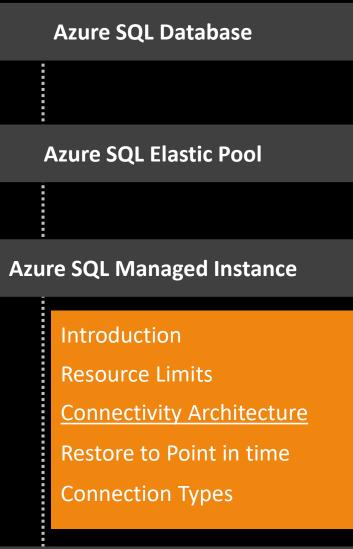
SQL on Azure VM Section 4 Azure SQL Database managed instance can be deployed on two hardware generations: Gen4 and Gen5. Hardware generations have different characteristics, as described in the following table:

	Gen4	Gen5
Hardware	Intel E5-2673 v3 (Haswell) 2.4-GHz processors, attached SSD vCore = 1 PP (physical core)	Intel E5-2673 v4 (Broadwell) 2.3-GHz and Intel SP-8160 (Skylake) processors, fast NVMe SSD, vCore=1 LP (hyper-thread)
Number of vCores	8, 16, 24 vCores	4, 8, 16, 24, 32, 40, 64, 80 vCores
Max memory (memory/core ratio)	7 GB per vCore Add more vCores to get more memory.	5.1 GB per vCore Add more vCores to get more memory.
Max In-Memory OLTP memory	Instance limit: 1-1.5 GB per vCore	Instance limit: 0.8 - 1.65 GB per vCore
Max instance reserved storage tps://azuredat	General Purpose: 8 TB Business Critical: 1 TB Natform	General Purpose: 8 TB Business Critical 1 TB, 2 TB, or 4 TB depending on the number of cores





Azure SQL Managed Instance Connectivity Architecture

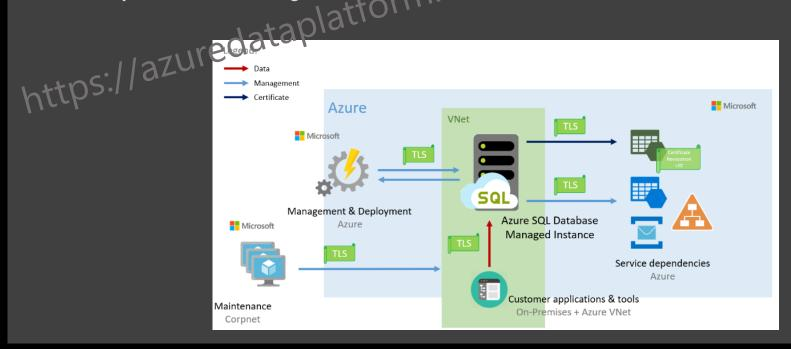


SQL on Azure VM Section 4 The SQL Database managed instance is placed inside the Azure virtual network and the subnet that's dedicated to managed instances. This deployment provides: •A secure private IP address.


•The ability to connect an on-premises network to a managed instance.

•The ability to connect a managed instance to a linked server or another on-premises data store.

•The ability to connect a managed instance to Azure resources.







Azure SQL Managed Instance Restore to Point in time

Azure SQL Database

Azure SQL Elastic Pool

Azure SQL Managed Instance

Introduction

Resource Limits

Connectivity Architecture

Restore to Point in time

Connection Types

SQL on Azure VM Section 4

Point-in-time restore is useful in recovery scenarios, such as incidents caused by errors, incorrectly loaded data, or deletion of crucial data. You can also use it simply for testing or auditing. Backup files are kept for 7 to 35 days, depending on your database settings.


Point-in-time restore can restore a database:

- •from an existing database.
- •from a deleted database.
- •to the same managed instance, or to another managed instance.

Limitations

Point in time restore to a managed instance has the following limitations: •When you're restoring from one managed instance to another, both instances must be in the same subscription and region. Cross-region and cross-subscription restore aren't currently supported. •Point-in-time restore of a whole managed instance is not possible. https://azuredataplatform.com





Section 4

Azure SQL Managed Instance

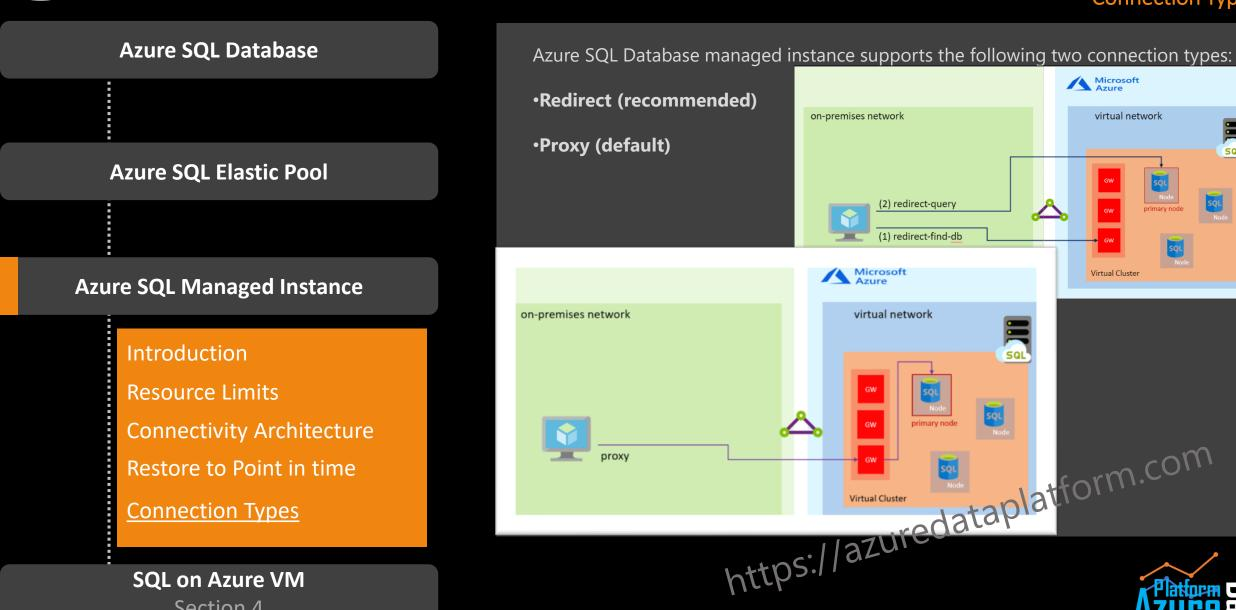
Connection Types

SQL


Microsoft Azure

virtual network

Virtual Cluster







SQL on Azure VM Introduction

Azure SQL Database

Azure SQL Elastic Pool

Azure SQL Managed Instance

SQL on Azure VM Section 4

SQL Server on Azure virtual machines enables you to use full versions of SQL Server in the Cloud without having to manage any on-premises hardware. SQL Server VMs also simplify licensing costs when you pay as you go.

Azure virtual machines run in many different <u>geographic regions</u> around the world. They also offer a variety of <u>machine sizes</u>. The virtual machine image gallery allows you to create a SQL Server VM with the right version, edition, and operating system. This makes virtual machines a good option for a many different SQL Server workloads.

SQL Server Azure VMs can use Automated Patching to schedule a maintenance window for installing important windows and SQL Server updates automatically.

SQL Server Azure VMs can take advantage of <u>Automated Backup</u>, which regularly creates backups of your database to blob storage. You can also manually use this technique.

If you require high availability, consider configuring SQL Server Availability Groups. This involves multiple SQL Server Azure VMs in a virtual network. You can configure your high availability solution manually, or you can use templates in the Azure portal for automatic https://azuredataplatform.com

