Container

Miami, Florida

GENERAL NOTES:

ALL WORK TO CONFORM WITH APPLICABLE LOCAL, STATE AND FEDERAL CODES AND REGULATIONS.

ALL WORK SHALL BE IN STRICT ACCORDANCE WITH THE BEST PRACTICES OF THE CONSTRUCTION TRADE.

VERIFY ALL DIMENSIONS INDICATED ON DRAWINGS WITH FIELD CONDITIONS BEFORE PERFORMING ANY WORK, OR BEFORE FABRICATING OR ORDERING ANY MATERIALS OR PRODUCTS. DO NOT SCALE DRAWINGS. REPORT ANY DISCREPANCIES TO THE ARCHITECT BEFORE PROCEEDING.

ALL DETAILS SECTIONS, DIAGRAMS, ETC. ARE INTENDED TO BE TYPICAL AND SHALL BE CONSTRUCTED TO APPLY TO ANY SIMILAR SITUATION ELSEWHERE IN THE PROJECT.

ALL CONTRACTORS ARE TO FAMILIARIZE THEMSELVES WITH, AND CONFIRM ALL EXISTING MATERIALS, QUANTITIES, DIMENSIONS AND CONDITIONS PRIOR TO SUBMITTING THEIR BID.

ALL TRADE CONTRACTORS SHALL VERIFY ALL UTILITIES, AND PLACEMENT LOCATIONS OF PIPE CONDUIT, EQUIPMENT, DUCTWORK, ETC., PRIOR TO SUBMITTING BIDS. COORDINATE TO SCHEDULE WALK-THRU.

ALL MATERIALS FURNISHED ON THE JOB SITE SHALL BE NEW AND STORED IN SUCH A MANNER AS TO PROTECT THEM FROM DAMAGE IN ANY FORM. ALL CONTRACTORS ARE TO KEEP THE JOB SITE CLEAN AND FREE OF ALL

DEBRIS AT ALL TIMES.

THE CONTRACTOR SHALL ARRANGE FOR ALL INSPECTIONS BY THE BUILDING AUTHORITIES. COST OF SPECIAL INSPECTORS SHALL BE INCLUDED IN THE PROJECT COST IF NECESSARY.

WARRANTY AND SERVICE ALL WORK IN COTRACT.

CONTRACTOR AND SUBCONTRACTOR SHALL PRODUCE ALL REQUIRED PROOF OF LICENSES AND INSURANCE.

PROVIDE TERMITE PROTECTION WHERE APPLICABLE PER CODE AND LOCAL REGULATIONS.

ALL NEW WALL/CEILING FINISHES AND INSULATION MATERIALS TO HAVE A FLAME SPREAD INDEX OF NOT MORE THAN 25 AND A SMOKE-DEVELOPED INDEX OF NOT MORE THAN 450

ALL WORK, MATERIALS AND EQUIPMENT ARE TO BE RETAINED INSIDE PRIVATE PROPERTY

ANY WORK, AND/OR IMPROVEMENTS AND/OR USE OF EQUIPMENT WITHIN THE RIGHT OF WAYS INCLUDING LANDSCAPING AND IRRIGATION WILL REQUIRE A SEPARATE CMB PUBLIC WORKS DEPARTMENT RIGHT OF WAY CONSTRUCTION PERMIT "PRIOR TO START OF CONSTRUCTION"

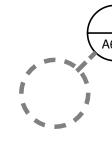


APPLICABLE CODES AND STANDARDS

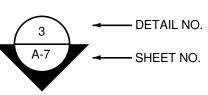
OTHERWISE SPECIFIED, WILL BE ADHERED TO:

FLORIDA BUILDING CODE (2010)

TO THE BEST OF THE ARCHITECT'S KNOWLEDGE, THESE PLANS AND SPECIFICATIONS COMPLY WITH THE APPLICABLE MINIMUM BUILDING CODES AND THE APPLICABLE FIRE-SAFETY STANDARDS AS DETERMINED BY THE LOCAL AUTHORITY IN ACCORDANCE WITH FBC 105.13.4.4 AND 633 FLORIDA STATUTES.



+0'-0" A.F.F.



No.	Description	Date

Home

THE FOLLOWING BUILDING CODES, CURRENT EDITIONS UNLESS

EACH TRADE, MANUFACTURER, AND/OR SUPPLIER HAS THE ULTIMATE RESPONSIBILITY TO UNDERSTAND ITS SCOPE OF WORK WITHIN THIS SET OF PLANS COMPLETELY PRIOR TO COMMENCING ANY WORK. ANY DISCREPANCIES, QUESTIONABLE, OR UNCLEAR CONDITIONS ARE TO BE BROUGHT TO THE ARCHITECTS ATTENTION FOR CLARIFICATION.

> -DETAIL NO. A600 - SHEET NO.

CONSTRUCTION DETAIL/PLAN SYMBOL

(XXX)

BUILDING ELEVATION HEIGHT SYMBOL

WINDOW / LOUVER TAG

DOOR SYMBOL

BUILDING, PARTIAL & DETAIL SECTION SYMBOL



	Sheet List	
Sheet Number	Sheet Name	
1-Architecur	e	
A-000	Cover	
A-100	Project Information	
A-101	Site Plan	
A-200	Floor Plans	
A-201	Floor Plans	
A-300	Ceiling Plans	2
A-301	Ceiling Plans	L
A-400	Roof Plans	
A-500	Elevations	

Sheet	
Number	
A-501	E
A-600	S
A-700	W
A-800	D
	D

Eilert Lewis Architects Studio, LLC

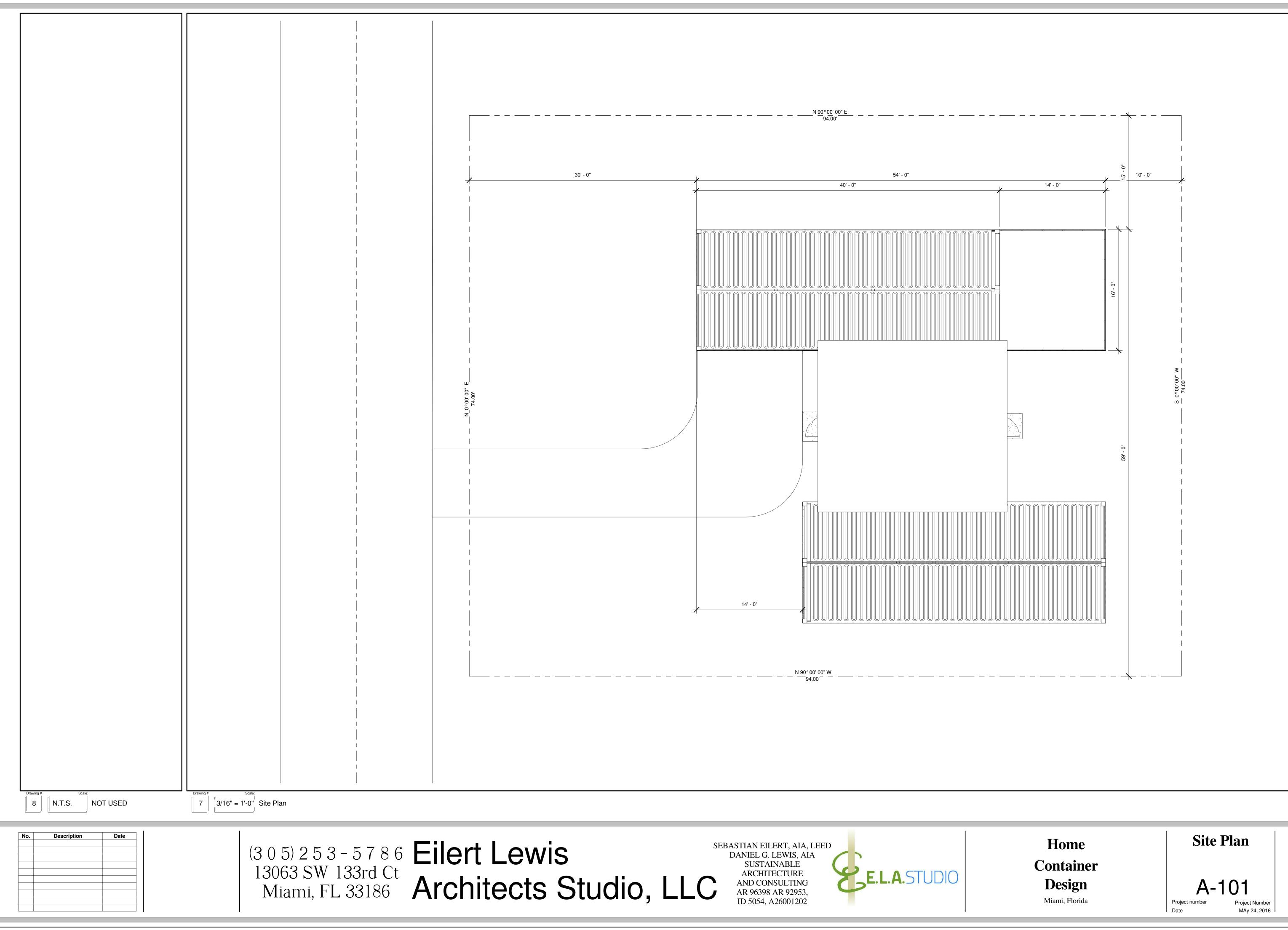
(3 0 5) 2 5 3 - 5 7 8 6 13063 SW 133rd Ct Miami, FL 33186



Design MAy 24, 2016

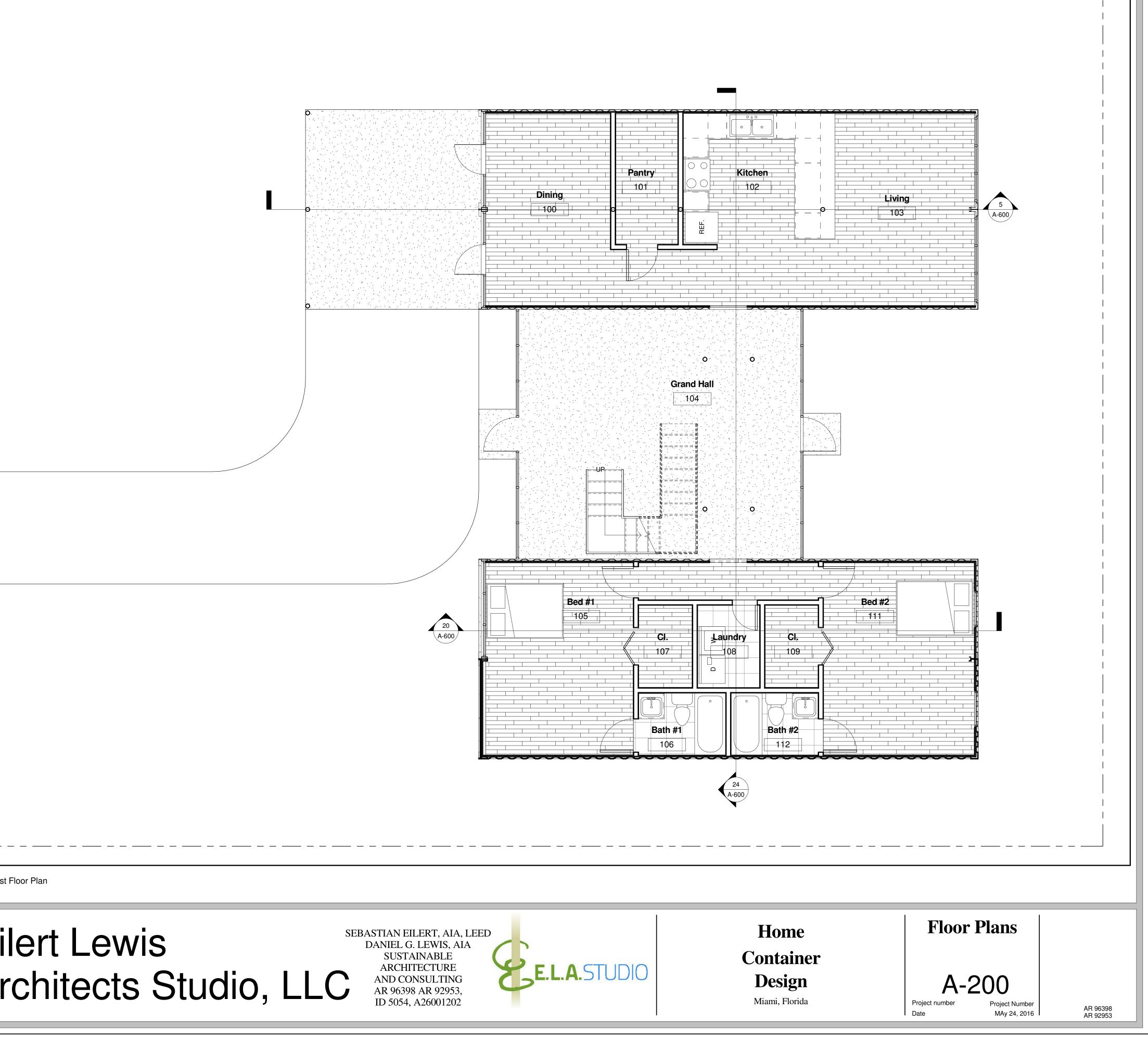
E.L.A.STUDIO

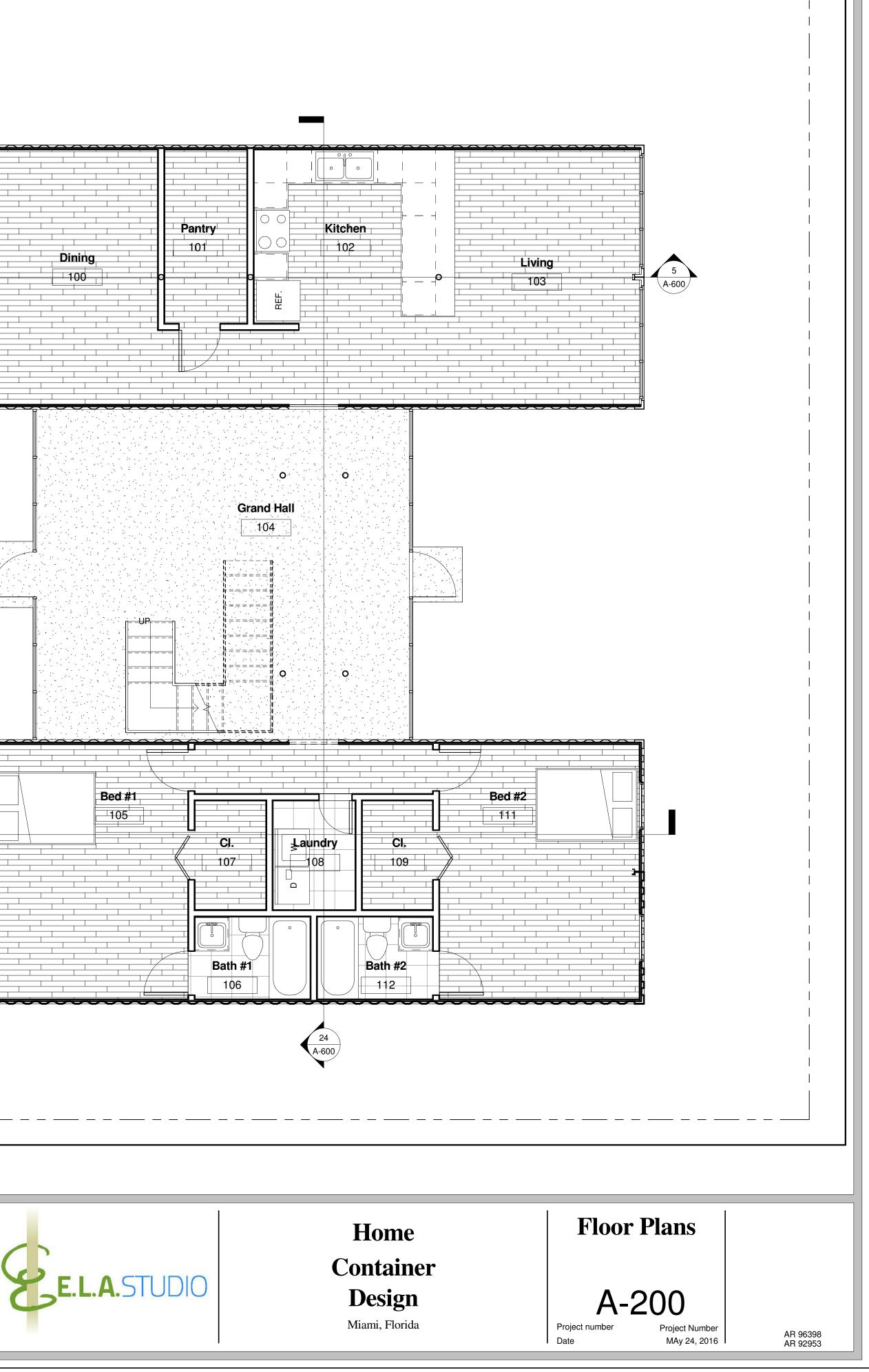
AR 96398 AR 92953



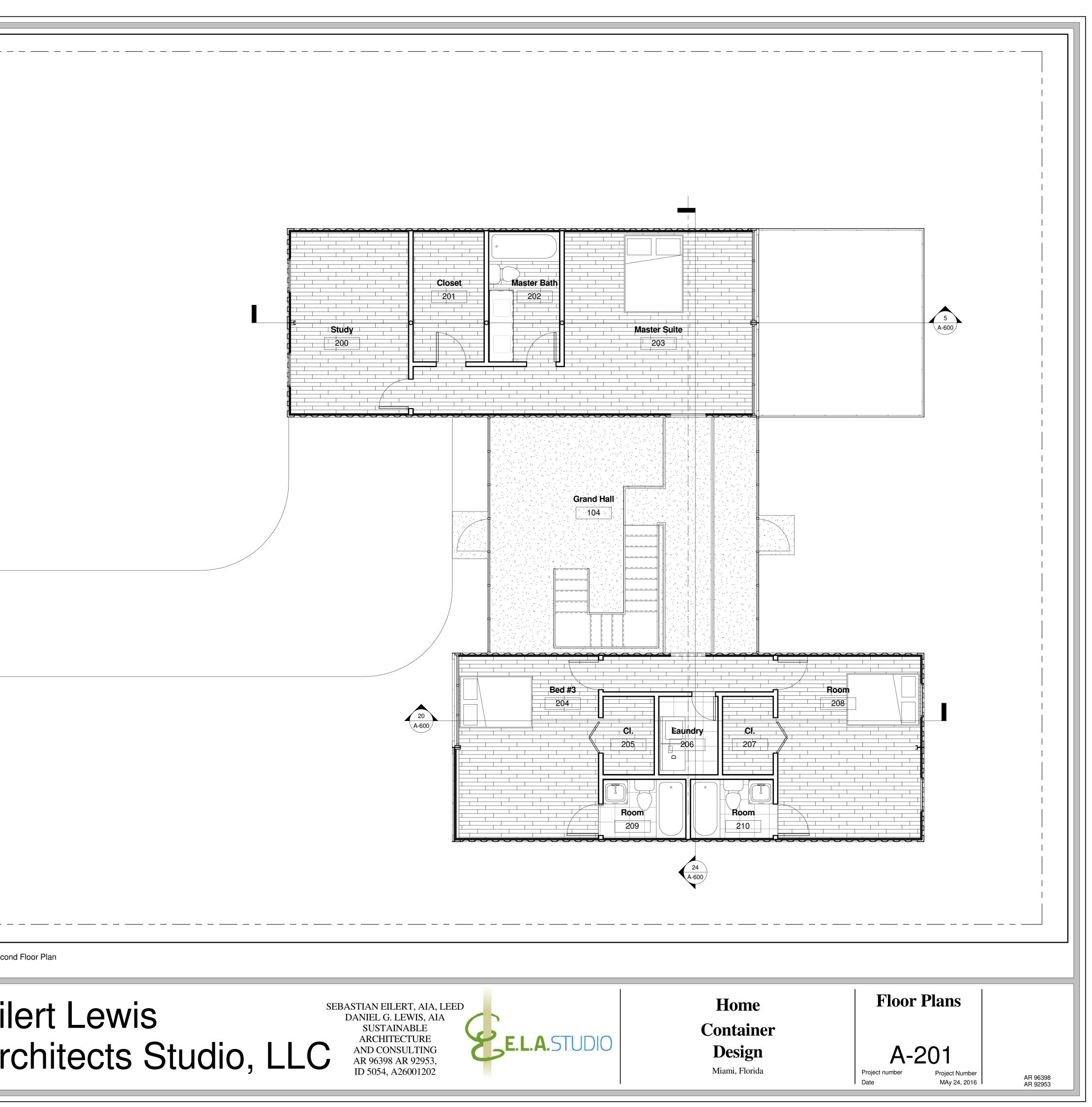
AR 96398 AR 92953

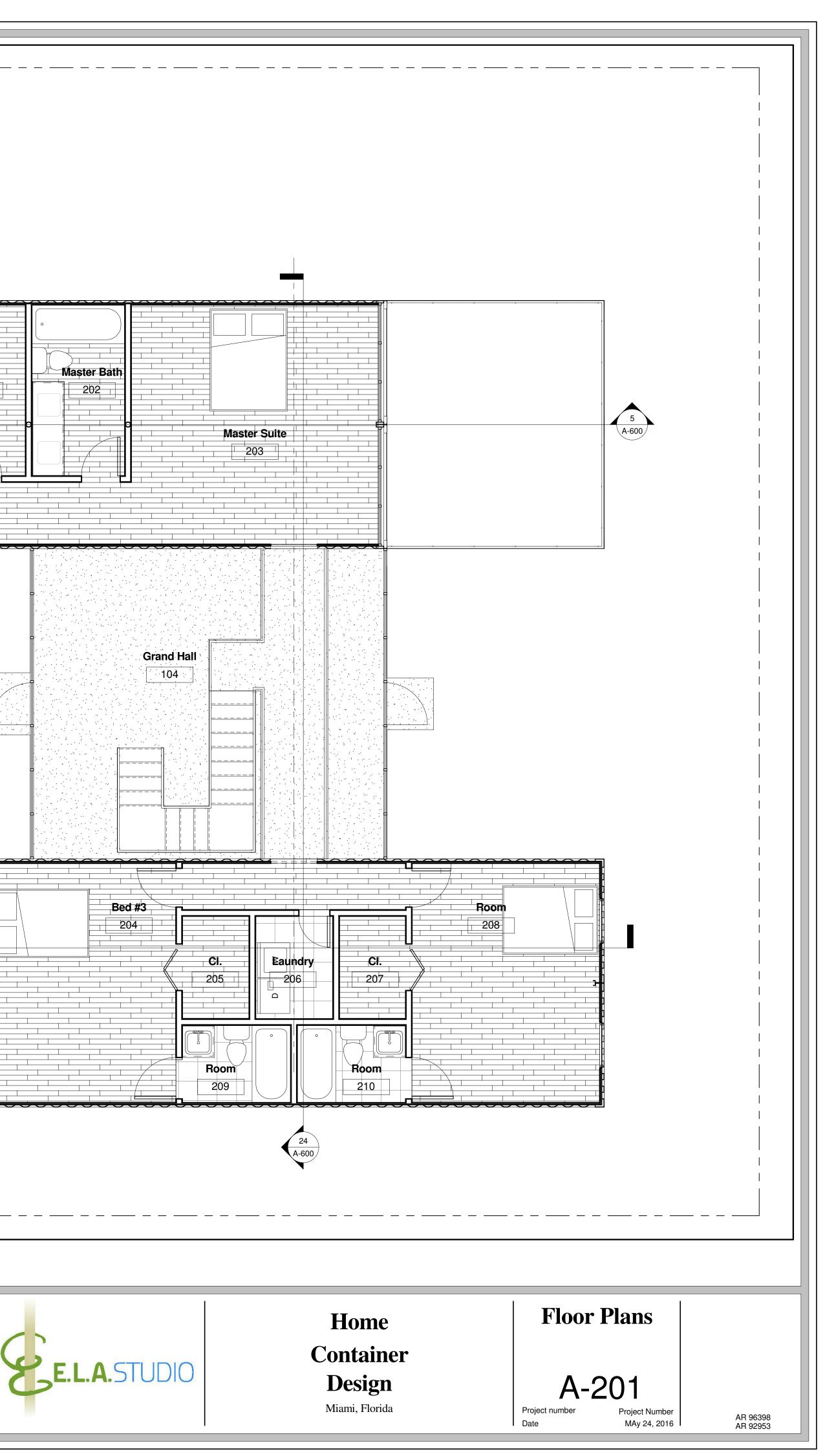
	8 N.T.S. NOT USED 6 1/4" = 1'-0" First F			
8 N.T.S. NOT USED 6 $1/4" = 1'-0"$ First F $\overline{\begin{aligned} \hline \begin{aligned} \hline \begi$	8 N.T.S. NOT USED 6 $1/4" = 1'-0"$ First F No. Description Date (3 0 5) 2 5 3 - 5 7 8 6 Ei 13063 SW 133rd Ct 13063 SW 133rd Ct -			
	Miami, FL 33186 AI	8 N.T.S. NOT USED	(3 0 5) 2 5 3 - 13063 SW 13	6 1/4" = 1'-0" First F 5 7 8 6 Ei 37d Ct





Drawir 8	h	ISED		Drawing # Scale: 6 1/4" = 1'-0" Secon
No.	Description	Date	(3 0 5) 2 5 3 13063 SW 1 Miami, FL	- 5 7 8 6 Ei 33rd Ct 33186 Ar



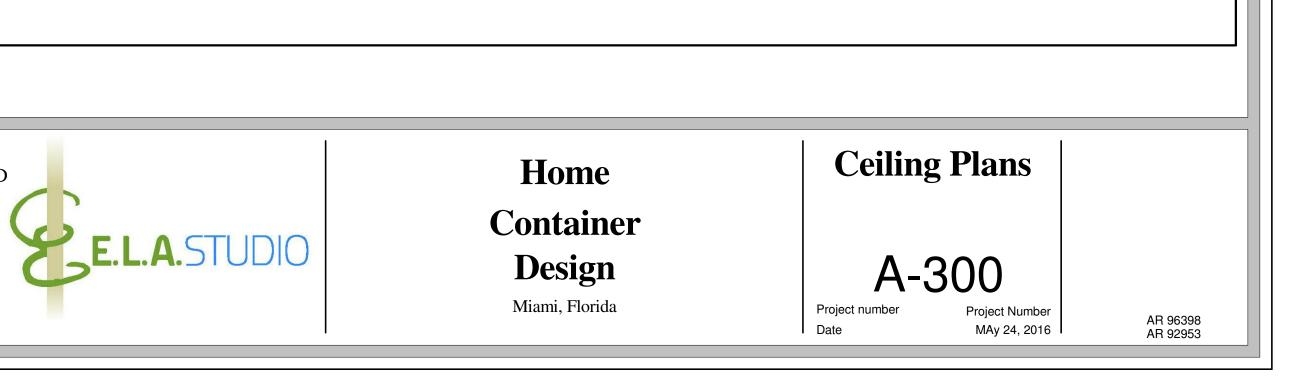


Drawing # Scale: 8 N.T.S. NOT USED	(3 0 5) 2 5 3 - 13063 SW 13 Miami, FL 3	^{Drawing #} Scale: 6 1/4" = 1'-0" First F 5 7 8 6 Ei 37d Ct 33186 Ar

Floor Ceiling Plan

ilert Lewis rchitects Studio, LLC

SEBASTIAN EILERT, AIA, LEED DANIEL G. LEWIS, AIA SUSTAINABLE ARCHITECTURE AND CONSULTING AR 96398 AR 92953, ID 5054, A26001202



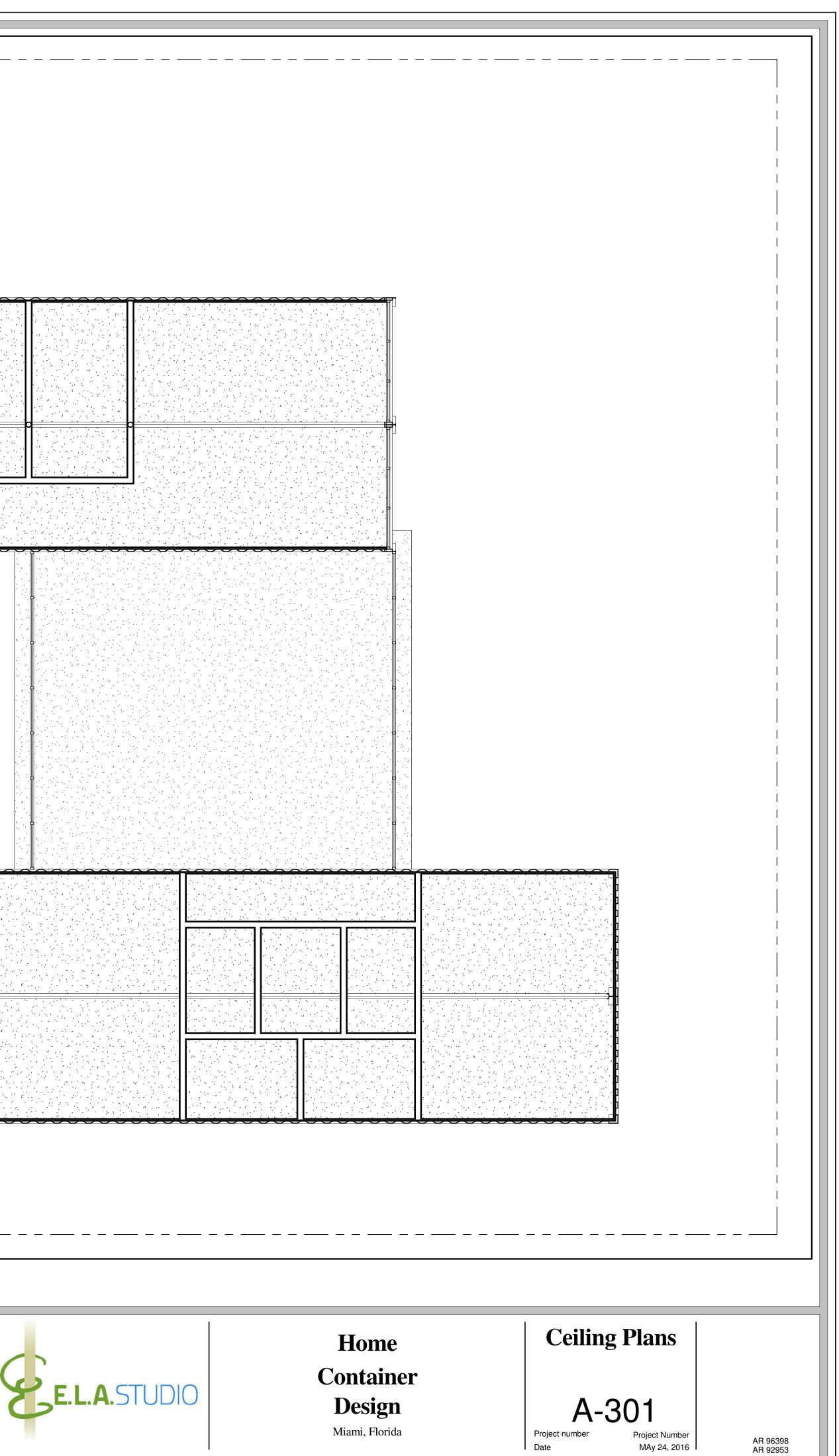
Drawing # Scale: 8 N.T.S. NOT USED		Drawing # Scale: 6 1/4" = 1'-0" Seco
No. Description Date		
	(3 0 5) 2 5 3 - 13063 SW 13 Miami, FL 3	5786 Ei Srd Ct 2196 Ar
	IVIIami, FL 3	00100

	~~	 ~~~	

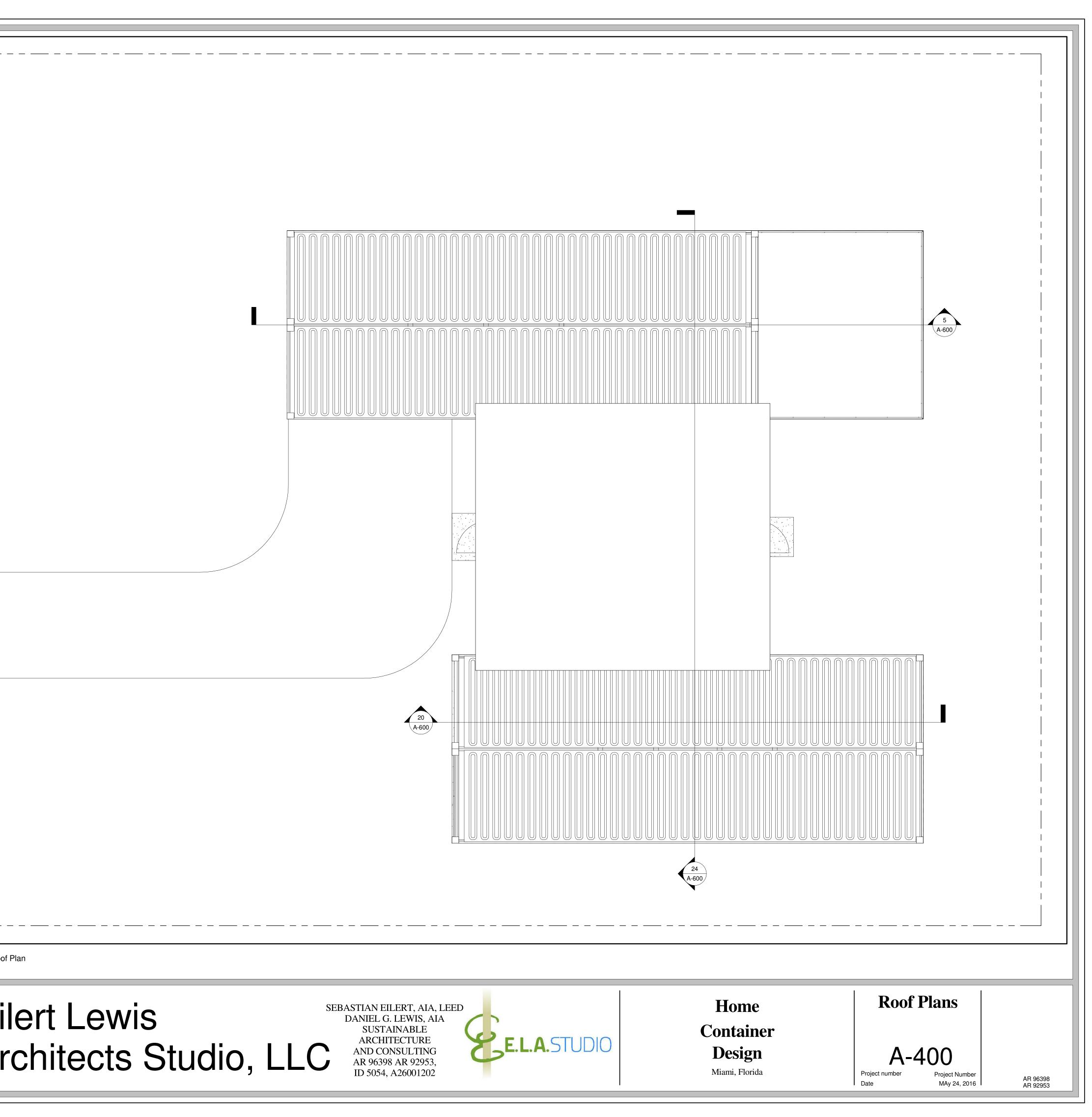
ond Floor Ceiling Plan

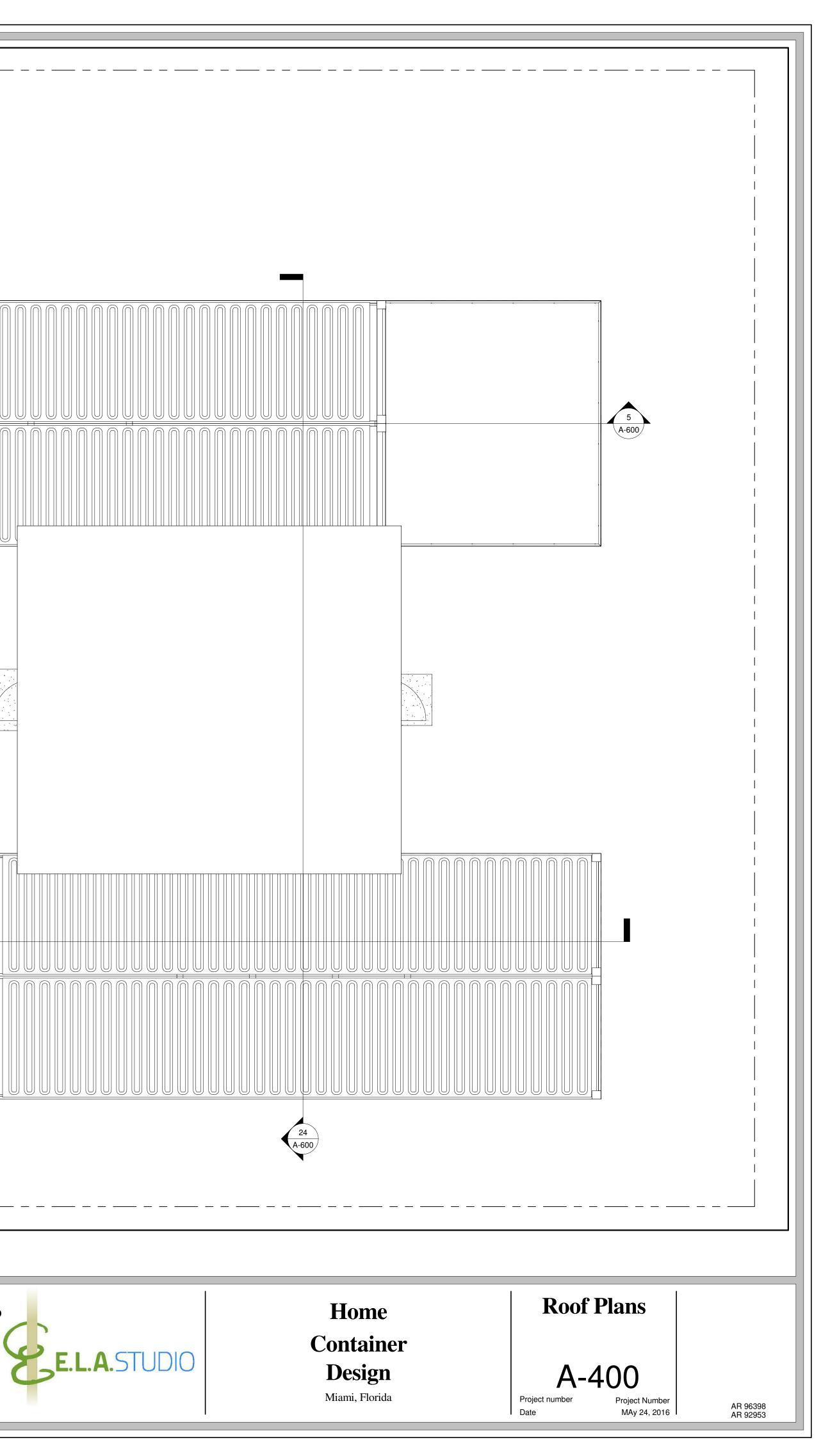
ilert Lewis rchitects Studio, LLC

SEBASTIAN EILERT, AIA, LEED DANIEL G. LEWIS, AIA SUSTAINABLE ARCHITECTURE AND CONSULTING AR 96398 AR 92953, ID 5054, A26001202



Drawing # Scale: 8 N.T.S. No. Description Date Image: Im	(3 0 5) 2 5 3 - 5 7 8 6 Ei 13063 SW 133rd Ct Miami, FL 33186 Ar



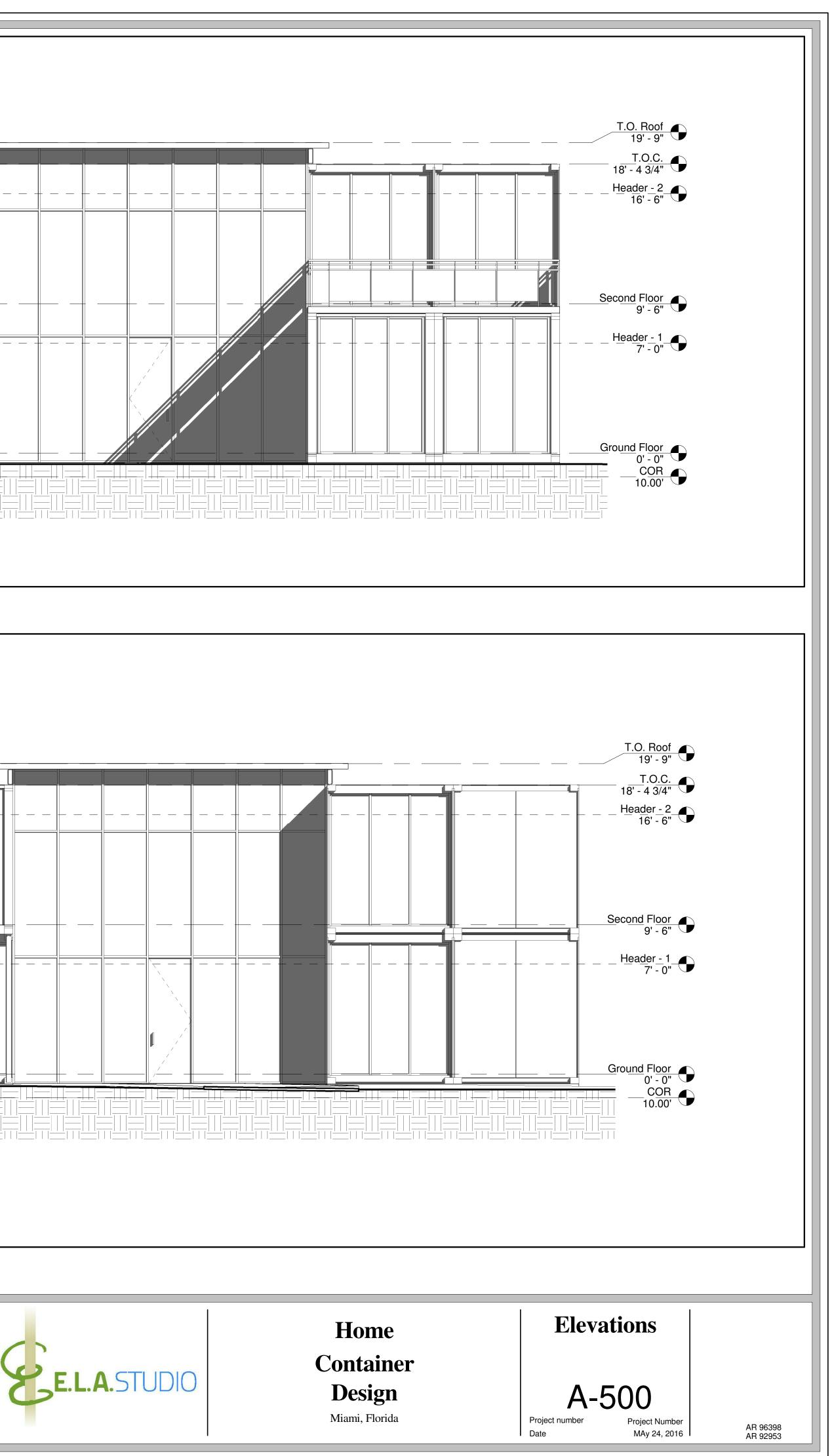


Drawing #		Scale:	
Drawing #		Ocaic.	
8	N.T.S.		N

NOT USED

No.	Description	Date





	Scale:	
N.T.S.		N

8

NOT USED

No.	Description	Date

