

#### **We Put Science To Work**

### Excitation of Structural Resonance Due to a Bearing Failure

**Robert A. Leishear** 

David B. Stefanko Jerald D. Newton

**IMECE 2007** 

ASME, International Mechanical Engineers Congress and Exposition



1

#### Introduction


- This paper relates system resonance to a detailed analysis of an incipient bearing failure for a 10,000 pound, 300 horsepower pump.
  - Imminent failure was prevented by recognizing and analyzing resonant equipment vibration.
  - To do so, vibration data for a pump installed in an operating nuclear facility was compared to vibration data from a pump at a test facility.
- This presentation includes: an equipment description; a description of the bearing failure; brief discussions of resonance and vibration monitoring techniques which are not detailed in the paper; and a discussion of the vibration analysis performed to prevent further damages expected to cost 2 million dollars.



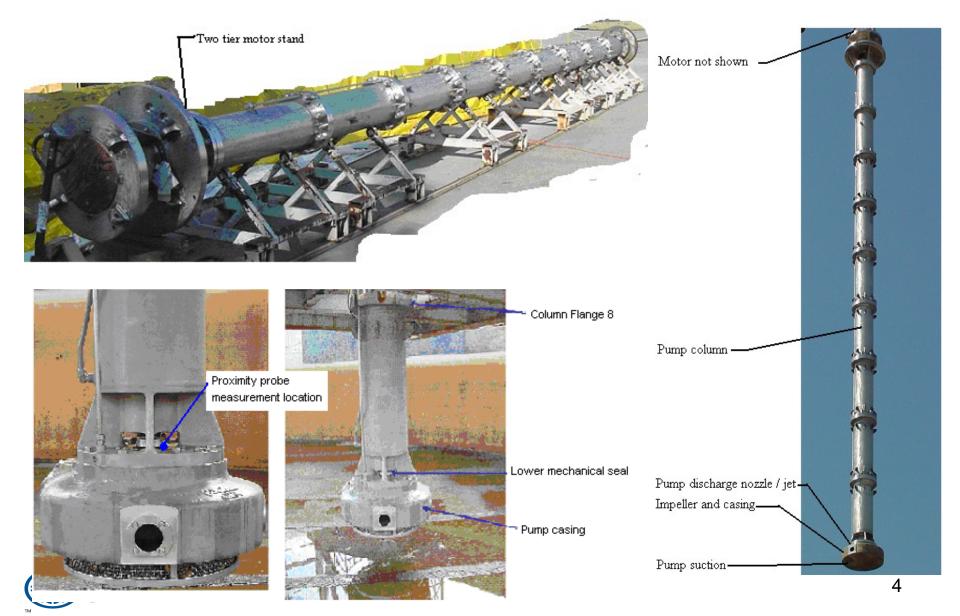
# Test Facility Vibration Data

 Vibration data was typically measured at numerous locations along the axis of the pump in both radial and axial directions.

RNL



## Vertical Pump Design



### Pump <sup>U</sup>Operation

- High velocity discharge jets are used to mix waste in 85 foot diameter by 30 foot high tanks.
- The tank at test facility is shown.

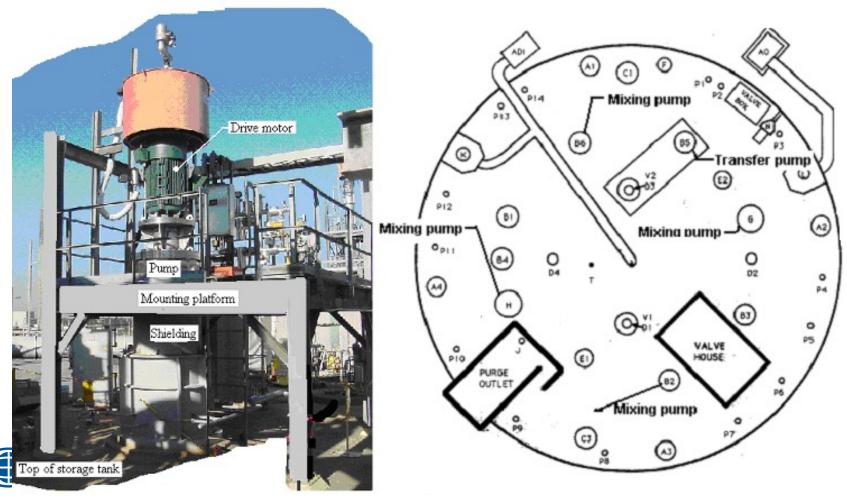


IJ



## Pump installation on a tank

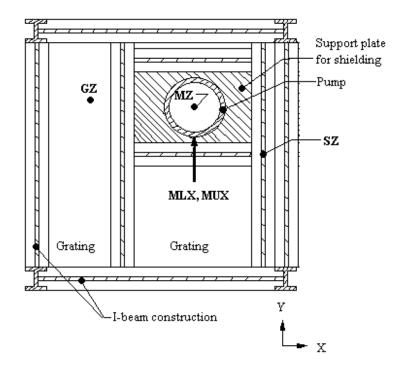
Pump used to mix nuclear waste in a 1.3 million gallon tank .



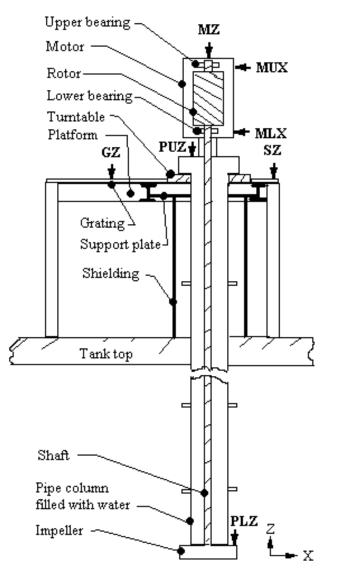
# Nuclear Facility Vibration Data

U

 In the facility, vibrations can only be measured near the motor, since the pump is inside the tank.







7

U

### Initial Data / Problem Definition

- Increased noise levels were observed by operators at an installed pump on a waste tank.
- Vibration levels were well below typically accepted values of 0.2 inches / second.
- According to established standards, the pump vibrations were acceptable.
- Further investigation was warranted.



IJ

#### Bearing Damage Found After Motor Replacement

- The race was cut to disassemble the bearing for inspection.
- The bearing cage was broken, the balls were dented and spalled, and the race was scored.



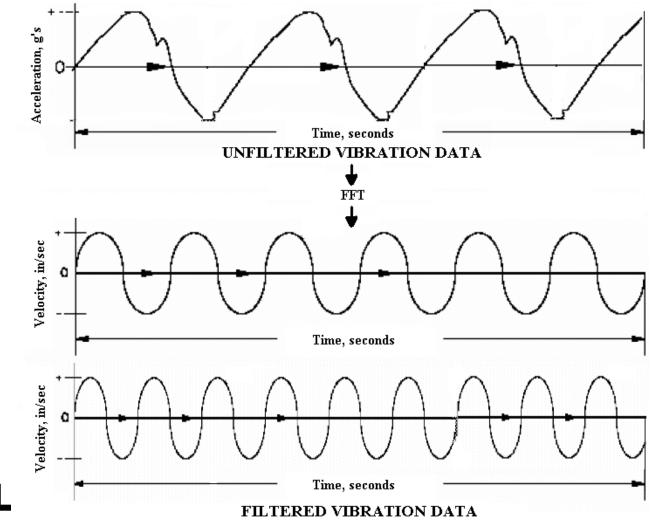






# Vibration Monitoring Techniques

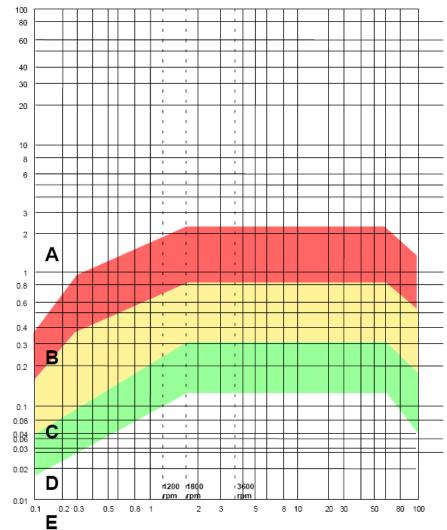
• Commercially available equipment used to measure accelerations, which were converted to velocities





## Vibration Acceptance Standards

- Commercially recommended standards are available.
- Vibration velocity is generally considered to be equivalent for different size equipment.
- Trending importance is recognized by vibration analysts, since the graphic approach is not always reliable.



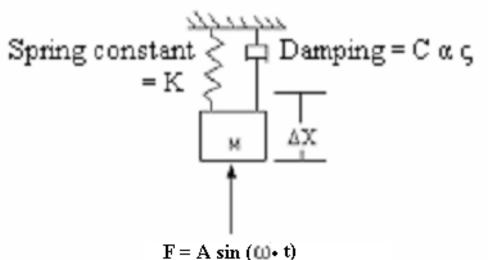


#### Source Frequency (in 1,000 cpm)

- Zone A: Danger imminent failure – Shut down immediately D: Fair E : Good B : Very Rough – Operate only if necessary
  - C : Rough Repair at next outage

## Resonance of Rotating Equipment

- In rotating equipment, resonance is achieved as the equipment vibration frequency,  $\omega$ , approaches the natural frequencies of the equipment,  $\omega_n$ .
  - Equipment frequency,  $\omega$ , is proportional to the rotational speed of the motor,  $\omega = 2 \cdot \pi \cdot f = 2 \cdot \pi \cdot rpm / 60$ .
  - Natural frequencies  $\omega_n$ , are the vibration modes inherent in any structure or its components.
- A SDOF system provides an approximation for the system response of rotating equipment.
- The SDOF model is developed from the equations of motion for a simple spring mass damper system

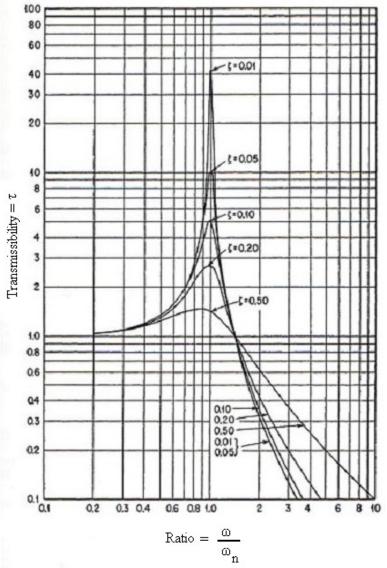




# Relationship Between Transmissibility and Frequency

IJ

- Solving the equations of motion, the transmissibility can be defined as the maximum, dynamic system response divided by the static response due to a slowly applied force, F.
  - If  $\omega$  is small the system acts as if a static load is harmonically applied.
  - If  $\omega$  is large, the system has a negligible response to an applied force.
  - If  $\omega = \omega_n$ , the system response is significantly greater than would be expected from a static load.





U

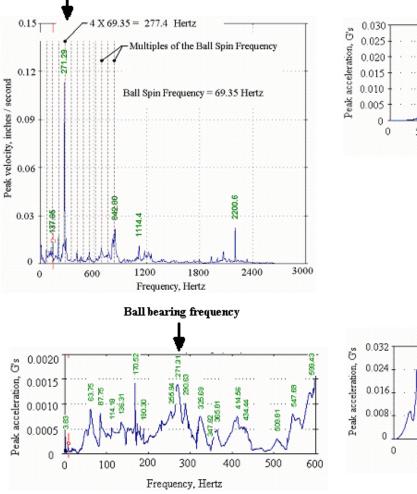
#### Vibration Analysis Results

- Minor vibrations at the bearing were transmitted to the pump, which were in turn were transmitted to the mounting platform, and then rattled the grating.
- The natural frequencies of the ball bearings, the pump, and the platform were nearly coincident, or resonant.
- Accordingly, the platform grating vibrated in response to the coupled resonances and vibrated at the random frequencies of the grating.
  - Noise was generated at the random frequencies of the grating.
  - The noise level increased to a point where conversations could not be heard within 40 feet of the pump.



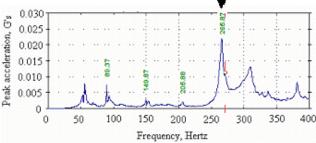
## Vibration Data

- The bearings, the platform, and the pump had nearly coincident, resonant vibrations at 271 Hz.
- Grating vibrations were random as the grating impacted the I-beams resulting from the Ibeam vibration.
- Note that the maximum vibrations are ≈ 0.1 inches / second at the bearing.
- This vibration magnitude is < 0.2 inches / second per typical acceptance criteria.

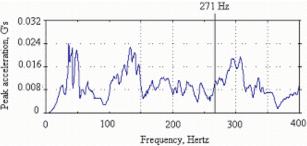


Axial pump frequency

U



Platform frequency



**Grating frequencies** 



## Deflection Due to Force Magnification

IJ

- The measured force from the pump will be tripled when it is transmitted to the platform.
- The pump displacement due to the bearing was calculated from the measured acceleration, such that

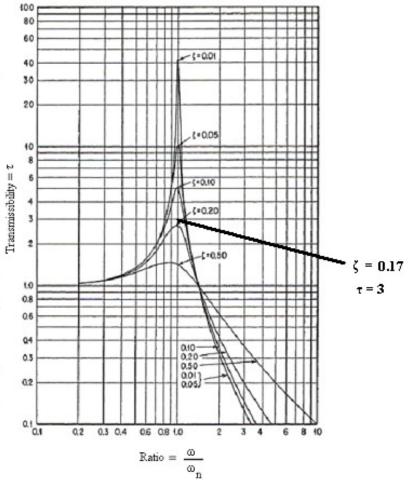
 $D_{pump} = 0.039$ \_inches\_peak\_to\_peak

• The beam deflection is then

 $D_{beam} = \tau \cdot D = 3 \cdot 0.039 = 0.120$ \_inches\_peak\_to\_peak

 and the deflection of the bearing due to spalling is approximately 1/80 inch

 $D_{bearing} = D/\tau = 0.039/3 = 0.013$ \_inches\_peak\_to\_peak

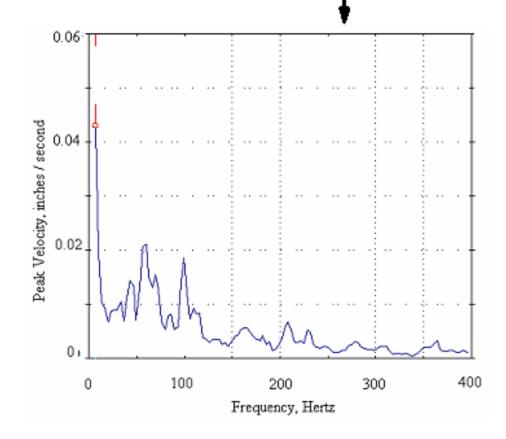




#### Vibrations After Motor Replacement

U

- Negligible vibration at the 271 Hz ball spin frequency.
- Bearing vibrations had increased by a factor of 30 since installation, and periodic vibration monitoring, or trending, may have found the failure earlier.





#### U

#### Conclusions

- Vibration acceptance criteria may be used for guidance on rotating equipment.
- Vibration acceptance criteria can be misleading, and vibration trending to assess equipment degradation is preferred to acceptance criteria.
- Although resonance is a familiar term, this paper provides the first well documented case to quantify the relationship between resonance and incipient machinery bearing failures.
- An understanding of structural resonance can prevent further equipment damage in operating facilities.

