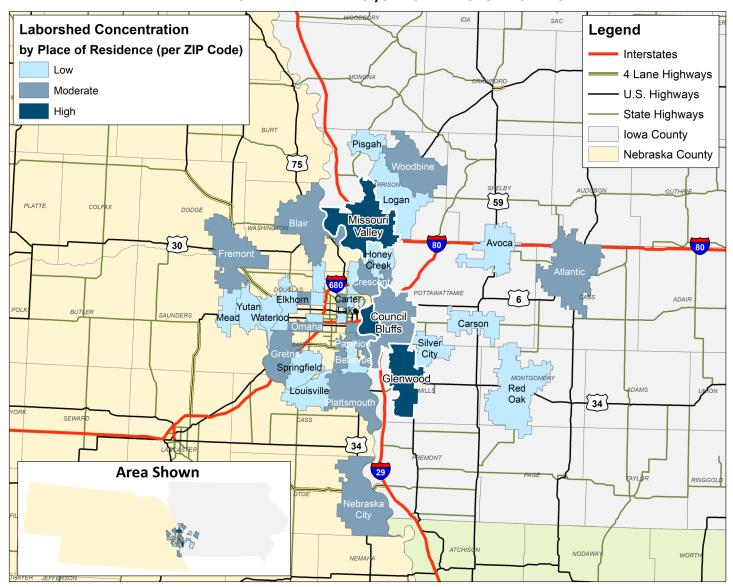
LABOR CHARACTERISTICS



ADVANCED MANUFACTURING

GREATER COUNCIL BLUFFS REGION

CONCENTRATION OF RESPONDENTS WITHIN THE LABORSHED AREA WITH TRANSFERABLE EXPERIENCE/SKILLS BY PLACE OF RESIDENCE



Workers who have transferable experience/skills in the industry are currently commuting an average of 18 miles one way for work. Those who are likely to change/accept employment are willing to commute an average of 27 miles one way for the right employment opportunity.

FOR MORE INFORMATION REGARDING THE GREATER COUNCIL BLUFFS REGIONAL LABORSHED, CONTACT:



Mills County Economic Development Foundation
403 Railroad Avenue
Glenwood, IA 51534

Phone: (402) 216-3963 | E-mail: arainbolt@millscountyiowa.com www.millscountyiowa.com

ABOR CHARACTERISTICS ADVANCED MANUFACTURING

- Chemical Equipment Operators and Tenders 0.8%
- Computer Hardware Engineers 0.8%
- Cutting, Punching & Press Machine Operators & Tenders 0.8%

ESTIMATED AVAILABLE LABOR PER OCCUPATIONAL CATEGORY:

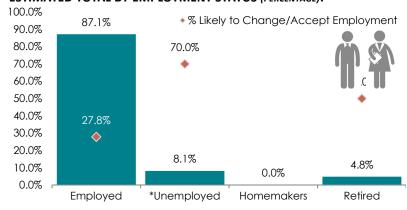
- Electrical and Electronic Engineering Technicians 0.8%
- Electricians 10.5%
- Electro-Mechanical Technicians 0.8%
- Engineering Technicians, Except Drafters, All Other 1.6%
- Engineers, All Other 4.8%
- First-Line Supervisors of Mechanics, Installers, and Repairers 4.8%
- First-Line Supervisors of Production and Operating Workers 3.2%
- Grinding, Lapping, Polishing, and Buffing Machine Tool Setters, Operators, and Tenders, Metal and Plastic - 0.8%
- Heavy and Tractor-Trailer Truck Drivers 22.6%
- Industrial Engineering Technicians 0.8%
- Industrial Machinery Mechanics 2.4%
- Industrial Production Managers 5.6%
- Industrial Truck and Tractor Operators 3.2%
- Installation, Maintenance, and Repair Workers, All Other 8.1%
- Laborers and Freight, Stock, and Material Movers, Hand 5.6%
- Light Truck or Delivery Services Drivers 1.6%
- Mechanical Engineering Technicians 0.8%
- Mechanical Engineers 2.4%
- Mixing and Blending Machine Setters, Operators, and Tenders 1.6%
- Multiple Machine Tool Operators & Tenders, Metal & Plastic 3.2%
- Packers and Packagers, Hand 1.6%
- Production Workers, All Other 2.4%
- Structural Metal Fabricators and Fitters 0.8%
- Team Assemblers 1.6%
- Water and Wastewater Treatment Plant and System Operators 0.8%
- Welders, Cutters, Solderers, and Brazers 4%
- Welding, Soldering & Brazing Machine Operators & Tenders 0.8%

UNDEREMPLOYMENT (ESTIMATED):

- Low hours 0.0%
- Low income 0.0%
- Mismatch of skills 4.8%
- Total 4.8%

(Individuals counted only once when estimating Total Underemployment.)

ESTIMATED TOTAL BY EMPLOYMENT STATUS (PERCENTAGE):




*Employment status is self-identified by the survey respondent. The unemployment percentage does not reflect the unemployment rate published by the U.S. Bureau of Labor Statistics, which applies a stricter definition.

EMPLOYMENT STATS:

- 65.3% paid an hourly wage
- 95.2% are/were employed full-time
- 4.8% are/were employed part-time
- 12.0% are/were self-employed
- 19.4% hold two or more jobs
- Currently working an average of 49 hours/week

EDUCATIONAL LEVEL:

(69.4% HAVE AN EDUCATION BEYOND HIGH SCHOOL)



CURRENT BENEFITS:

97.2% Vision Coverage, 91.7% Health/Medical Insurance, 88.9% 85.2% Pension/Retirement/401k, Disability Insurance, Paid Vacation, Dental Coverage, Life Insurance, Paid Holidays, Prescription Drug Coverage, 66.7% Wellness Program, 63.9%

DESIRED BENEFITS: Paid Vacation, 97.5% Dental Coverage, 95.0% Pension/Retirement/401k, 95.0% Disability Insurance, 92.5% Paid Holidays, 92.5% Coverage, 80.0% ncentive Reward Programs, Prescription Drug

TOP JOB SEARCH RESOURCES:

(For those seeking employment opportunities, by use.)

- Internet 75.6%
 - www.indeed.com
 - www.linkedin.com
 - Company/Organization Websites
- Networking through friends, family or acquaintances - 41.5%
- Private Employment Services 16.3%
- IowaWORKS Centers 14.6%



LABOR CHARACTERISTICS ADVANCED MANUFACTURING

OCCUPATION	OCCUPATIONAL CODE	MEAN WAGE	ENTRY WAGE	EXPERIENCED WAGE	MEDIAN WAGE	MEAN ANNUAL SALARY
Adhesive Bonding Machine Operators and Tenders	51-9191	\$20.36	\$16.04	\$22.52	\$21.36	\$42,344
Bus and Truck Mechanics and Diesel Engine Specialists	49-3031	\$24.16	\$17.17	\$27.65	\$23.73	\$50,249
Chemical Equipment Operators and Tenders	51-9011	\$28.10	\$20.50	\$31.90	\$24.22	\$58,443
Cleaning, Washing, and Metal Pickling Equipment Operators and Tenders	51-9192	\$22.26	\$16.97	\$24.91	\$20.54	\$46,310
Conveyor Operators and Tenders	53-7011	\$18.56	\$14.88	\$20.40	\$18.12	\$38,602
Cooling and Freezing Equipment Operators and Tenders	51-9193	\$21.05	\$18.71	\$22.22	\$20.44	\$43,780
Crane and Tower Operators	53-7021	\$25.23	\$18.36	\$28.66	\$24.79	\$52,480
Crushing, Grinding, and Polishing Machine Setters, Operators, and Tenders	51-9021	\$22.64	\$19.08	\$24.41	\$22.36	\$47,083
Cutting and Slicing Machine Setters, Operators, and Tenders	51-9032	\$17.24	\$15.55	\$18.09	\$17.30	\$35,858
Cutting, Punching, and Press Machine Setters, Operators, and Tenders, Metal and Plastic	51-4031	\$19.73	\$16.31	\$21.44	\$18.49	\$41,032
Electrical and Electronic Engineering Technicians	17-3023	\$37.65	\$26.37	\$43.29	\$39.03	\$78,316
Electrical and Electronics Repairers, Commercial and Industrial Equipment	49-2094	\$28.04	\$20.37	\$31.31	\$28.58	\$58,320
Electricians	47-2111	\$28.77	\$18.76	\$33.78	\$29.27	\$59,845
Electronic Equipment Installers and Repairers, Motor Vehicles	49-2096	\$15.97	\$11.58	\$18.16	\$17.05	\$33,214
Extruding and Drawing Machine Setters, Operators, and Tenders, Metal and	51-4021	\$25.33	\$18.91	\$28.54	\$27.11	\$52,680
Plastic				·		
First-Line Supervisors of Mechanics, Installers, and Repairers	49-1011	\$34.43	\$22.27	\$40.51	\$34.47	\$71,619
First-Line Supervisors of Production and Operating Workers	51-1011	\$31.39	\$22.54	\$35.82	\$30.48	\$65,290
Forging Machine Setters, Operators, and Tenders, Metal and Plastic	51-4022	\$18.32	\$15.77	\$19.59	\$17.80	\$38,098
Foundry Mold and Coremakers	51-4071	\$21.40	\$16.07	\$24.07	\$21.37	\$44,513
Furnace, Kiln, Oven, Drier, and Kettle Operators and Tenders Grinding, Lapping, Polishing, and Buffing Machine Tool Setters, Operators,	51-9051	\$18.88	\$14.11	\$21.26	\$18.32	\$39,265
and Tenders, Metal and Plastic Heat Treating Equipment Setters, Operators, and Tenders, Metal and Plastic	51-4033 51-4191	\$17.86 \$18.44	\$13.54 \$15.05	\$20.02 \$20.13	\$17.53 \$17.82	\$37,147 \$38,345
					\$23.04	
Heavy and Tractor-Trailer Truck Drivers	53-3032 17-2112	\$24.62 \$40.71	\$17.01 \$29.20	\$28.42 \$46.46	\$23.04	\$51,201 \$84,677
Industrial Engineers Industrial Machinery Mechanics	49-9041	\$27.40	\$23.20	\$30.49	\$28.37	\$56,997
Industrial Production Managers	11-3051	\$49.45	\$32.22	\$58.06	\$47.74	\$102,848
Industrial Truck and Tractor Operators	53-7051	\$20.04	\$17.44	\$21.34	\$18.85	\$41,687
Inspectors, Testers, Sorters, Samplers, and Weighers	51-9061	\$21.85	\$17.87	\$23.84	\$20.77	\$45,452
Installation, Maintenance, and Repair Workers, All Other	49-9099	\$21.57	\$15.83	\$24.45	\$22.91	\$44,871
Laborers and Freight, Stock, and Material Movers, Hand	53-7062	\$18.15	\$13.88	\$20.29	\$18.20	\$37,761
Lathe and Turning Machine Tool Setters, Operators, and Tenders, Metal and	51-4034	\$20.68	\$15.79	\$20.29	\$20.63	\$43,013
Plastic	F1 4102	¢22.56	¢1F.00	¢2F 0F	ຕ່ວງ ຄວ	¢46.025
Layout Workers, Metal and Plastic	51-4192	\$22.56	\$15.98	\$25.85	\$21.82	\$46,925
Light Truck or Delivery Services Drivers	53-3033	\$20.69	\$12.62	\$24.72	\$18.18	\$43,027
Machine Feeders and Offbearers	53-7063	\$18.61	\$15.64	\$20.09	\$18.45	\$38,699
Machinists County	51-4041	\$22.28	\$16.49	\$25.17	\$22.99	\$46,338
Maintenance and Repair Workers, General	49-9071	\$22.36	\$15.59	\$25.75	\$22.40	\$46,513
Maintenance Workers, Machinery	49-9043	\$27.40	\$22.03	\$30.09	\$26.24	\$56,996 \$60,091
Mechanical Drafters	17-3013	\$28.89	\$21.68	\$32.50	\$28.74	
Mechanical Engineers	17-2141	\$38.85	\$29.13		\$37.77	
Metal Workers and Plastic Workers, All Other	51-4199	\$28.16	\$17.70		\$31.96	
Metal-Refining Furnace Operators and Tenders	51-4051	\$20.94	\$16.85	\$22.98	\$20.43	\$43,550
Millwrights Missian and Blanding Machine Settors Operators and Tondon	49-9044	\$27.65			\$27.67	\$57,511
Mixing and Blending Machine Setters, Operators, and Tenders	51-9023	\$21.32	\$17.28	·	\$20.61	\$44,345
Model Makers, Metal and Plastic Molding, Coremaking, and Casting Machine Setters, Operators, and Tenders,	51-4061 51-4072	\$28.11 \$21.24	\$20.75 \$15.91	\$31.79 \$23.91	\$27.09 \$20.18	\$58,465 \$44,186
Metal and Plastic Multiple Machine Tool Setters, Operators, and Tenders, Metal and Plastic	51-4072	\$19.33	\$15.91	·	\$18.50	
Packaging and Filling Machine Operators and Tenders	51-9111	\$17.26	\$13.73	\$19.03	\$18.30	\$35,899
Packers and Packagers, Hand	53-7064	\$17.72	\$15.31	\$18.92	\$17.83	\$36,849
				· ·		
Patternmakers, Metal and Plastic	51-4062 51-4052	\$24.88 \$24.26	\$20.24 \$15.34		\$23.71 \$23.64	\$51,756 \$50,460
Pourers and Casters, Metal Production Workers, All Other				·		
Rolling Machine Setters, Operators, and Tenders, Metal and Plastic	51-9199 51-4023	\$17.91 \$19.50	\$12.98 \$14.94		\$18.35 \$19.19	\$37,263 \$40,553
Structural Metal Fabricators and Fitters	51-2041	\$23.29	\$18.13	· ·	\$23.88	
Water and Wastewater Treatment Plant and System Operators	51-8031	\$24.91	\$18.99	·	\$24.93	\$51,819
, ,	 					- : :

The 2023 lowa Wage data for the Greater Council Bluffs Laborshed area was produced by the Labor Force & Occupational Analysis Bureau to provide communities local information on wages by occupation. The source of the wage and employment data is based on the Short Term (2022-2024) Western lowa LWDA OEWS estimates. Additional occupational wage and employment data can be found at https://workforce.iowa.gov/laborshed.

51-4121

51-4122

\$22.07

\$22.34

\$17.88

\$19.90

\$24.16

\$23.57

\$21.88

\$23.18

\$45,899

\$46,475

Welding, Soldering, and Brazing Machine Setters, Operators, and Tenders

Welders, Cutters, Solderers, and Brazers