BELVEDERE MUNICIPAL UTILITY DISTRICT NOTICE OF MEETING

TO: THE BOARD OF DIRECTORS OF BELVEDERE MUNICIPAL UTILITY DISTRICT AND TO ALL OTHER INTERESTED PERSONS:

A: EL CONSEJO DE ADMINISTRACIÓN DEL DISTRITO DE SERVICIOS PÚBLICOS MUNICIPALES DE BELVEDERE Y A TODAS LAS OTRAS PERSONAS INTERESADAS:

Notice is hereby given pursuant to V.T.C.A., Government Code Chapter 551, that the Board of Directors of Belvedere Municipal Utility District (District) will hold a regular meeting, open to the public, on Tuesday, January 16, 2024 at 6:00 p.m., within the boundaries of the District, at the Belvedere Amenity Center, 17400 Flagler Drive, Austin, Texas, for the following purposes:

Por la presente se notifica de conformidad con V.T.C.A., Código de Gobierno Capítulo 551, que el Consejo de Administración del Distrito de Servicios Públicos Municipales de Belvedere celebrará una reunión regular, abierta al público, el martes 16 de enero de 2024, a las 6:00 p.m., dentro de los límites del Distrito, en The Belvedere Amenity Center, 17400 Flagler Drive, Austin, Texas, para los siguientes propósitos;

Meeting materials are available at www.belvederemud.org.

- 1. Call meeting to order and establish a quorum.
- 2. Discuss, consider, and take action as necessary regarding Preservation Ranch Development, including but not limited to, construction activities within the District.
- 3. Receive public comments.
- 4. Discuss, consider, and take action to approve minutes for the January 7, 2024 special meeting of the Board of Directors.
- 5. Discuss, consider, and take action as necessary concerning report from the District's Bookkeeper and Finance Committee, including:
 - a. Payment and ratification of invoices;
 - b. Coordination on bookkeeping matters;
 - c. TexPool investments; and
 - d. Reimbursement of costs to Belvedere HOA (HOA) pursuant to the Joint Use and Maintenance Agreement.
- 6. Discuss, consider, and take action to approve the audit for the period ending September 30, 2023.
- 7. Discuss, consider, and take action regarding report from the District liaison to the HOA and from the HOA liaison to the District.
- 8. Discuss, consider, and take action to adopt Order Calling Directors Election and authorize publication of notice (Discutir, considerar y tomar medidas para adoptar la Orden que Llama la Elección de Directores y autorizar la publicación del aviso).

- 9. Authorize execution of election agreement with Travis County (Autorizar la ejecución del acuerdo electoral con el Condado de Travis).
- 10. Discuss, consider, and take action regarding adoption of District Drainage System Issue Resolution Guidelines.
- 11. Discuss, consider, and take action regarding regulation, improvement, maintenance, and repair of existing and future assets owned or maintained by the District, including, but not limited to:
 - a. Report from the District's Engineer;
 - b. Vegetated filter strip inspections;
 - c. Notice of Violation concerning culvert/ditch work on property at 8316 Verde Mesa;
 - d. Update on culvert/ditch work along Springdale Ridge;
 - e. Playground maintenance work update; and
 - Trail maintenance.
- Discuss, consider, and take action on future meeting schedule. 12.
- 13. Adjournment.

EXECUTED this the 12th day of January, 2024.

Attorney for the District

BELVEDER Amicipal Utility District is committed to compliance with the Americans with Disabilities Act. serink, Actorney for the District, at (512) 322-5818, for information. modifications and equal access to communications will be provided upon request. Please call David Klein

Agenda Item No. 4

Discuss, consider, and take action to approve minutes for the January 7, 2024 special meeting of the Board of Directors.

MINUTES OF SPECIAL MEETING OF BOARD OF DIRECTORS

| THE STATE OF TEXAS | § |
|--------------------------------------|---|
| | § |
| COUNTY OF TRAVIS | § |
| | § |
| BELVEDERE MUNICIPAL UTILITY DISTRICT | § |

On January 7, 2024, the Board of Directors ("Board") of Belvedere Municipal Utility District (the "District") held a special meeting within the boundaries of the District at the Belvedere Amenity Center, 17400 Flagler Drive, Austin, Texas. A copy of the notice of meeting along with associated certificates of posting are attached hereto as **Exhibit "A"**.

The roll was called of the members of the Board, to-wit:

James Koerner President
Ronald Ubertini Vice President
Kim Clifford Secretary

Keri Parker Assistant Secretary Vito Sciaraffia Assistant Secretary

All of the Directors were present except for Director Sciaraffia, thus constituting a quorum of the Board. All Directors who attended voted on all Items that came before the Board. Other attendees included Breck Harrison of Jackson Walker, L.L.P. (on the phone) and Lynn Shermans as well as a members of the public who signed in as Randy Adams, Nieves Alfaro, Ed Lueckenhoff, Kris Simson and Rowan Scrawage (sp?) as was one other attendee whose signature was completely illegible.

- 1. <u>Call meeting to order and establish a quorum</u>. Director Koerner called the meeting to order at 6:00 p.m. He announced that all Directors were present except for Director Sciaraffia, and therefore a quorum of the Board was in attendance.
- 2. <u>Discuss, consider, and take action to approve minutes for the December 7, 2023 special meeting.</u> Director Koerner introduced this item, and a copy of the draft meting minutes are attached hereto as **Exhibit "B"**. Ron Ubertini moved to accept the December 7, 2023 special meeting minutes, as presented. Jim Koerner seconded the Motion and it was passed unanimously, 4-0. The Board then moved to Item 3 on the Agenda.
- 3. <u>Discuss, consider, and take action as necessary regarding Preservation Ranch Development, including, but not limited to, construction activities within the District and pending litigation.</u>
 Director Koerner introduced this item. He advised that at an appropriate time a community meeting would be held to answer any questions regarding the construction activity and the attendant litigation. He then called upon the members of the public in attendance for questions or comments.
 - Mr. Lueckenhoff inquired whether the installation of the 16" line alternative identified

by the Preservation Ranch Developer would involve digging up the street or drainage ditches along Flager Drive. Director Koerner advised that the Public Utility Easement is in the street. Director Clifford added that the Public Utility Easement could be slightly wider than the paved portion of the street.

- Mr. Adams expressed his opinion that the Preservation Ranch Developer should be responsible for the costs of repairing the streets and should make Belvedere whole.
- Mr. Alfaro expressed a concern about pressure losses from a connection into the Belvedere water system. He inquired whether the study used to approve the project originally had been updated due to the passage of time. He also commented that the 16" water line connection alternative would be more costly than what was originally proposed.
- Mr. Simpson inquired whether an engineering report was available. Director Koerner
 advised that the MUD and the HOA had engaged an engineering firm to assess the
 impacts of the Preservation Ranch connection and that any documents that can be
 shared will be shared at an appropriate time.
- Mr. Scrawage (sp?) called for recourse against the Preservation Ranch Developer and/or the West Travis County Public Utility Authority if water was not available.

Director Koerner thanked everyone for their attendance and then the Board moved to Item 4 on the Agenda.

The Board will meet in executive session to receive advice from its attorneys regarding 4. Preservation Ranch Development, including but not limited to, construction activities within the District and pending, in accordance with Texas Government Code § 551.071. Director Koerner introduced this Item, along with Item 3, and recommended that the Board go into executive session to discuss Item 3 under the consultation with attorney exception in Texas Government Code § 551.071. Director Clifford moved that the Board go into executive session at 6:08 P.M. to discuss Item 3. Director Ubertini seconded the Motion and the Motion passed unanimously, 4-0. At 7:25 P.M. Director Clifford moved to come out of executive session. Director Koerner seconded the Motion and the Motion passed unanimously, 4-0. Director Koerner announced that no action was taken in executive session. The Board then discussed the settlement terms that the Litigation Committee and the HOA President (with the assistance of outside counsel and the engineering consultant) had negotiated with the Preservation Ranch Developer and the West Travis County Public Utility Authority. Director Clifford moved that the Board authorize (i) settlement of the pending litigation styled Belvedere Homeowners Association, Inc. and Belvedere Municipal Utility District v. PRLT Partners, LLC and West Travis County Public Utility Agency, No. D-1-GN-23-008500 filed in the District Bounty of Travis County, Texas, 95th Judicial District, on the terms set forth on **Exhibit "C"**, which terms include (a) authorizing connection of the Preservation Ranch 12' waterline to the District's 8" water line under Flagler Road adjacent to Belvedere Lot 61 and (b) the conveyance of the District's interest in the 16" water line located in Belvedere for a nominal amount (i.e. \$10); (ii) the Litigation Subcommittee to take any and all actions necessary to finalize the settlement; and (iii) President and /or the Secretary to execute any and all documents necessary to affect such settlement. Director Parker seconded the Motion and it was passed unanimously 4-0.

The Board then took up item 5.

| 5. | Adjournment. seconded the Mo at 7:12 P.M. | Director Clifford otion and the Motion | | | _ | |
|-------|---|--|-----------|------------|-------|------|
| | PASSEI | D, APPROVED, AN | D ADOPT | ED this _ | | |
| [DIST | RICT SEAL] | | Kim Cliff | Ford, Secr | etary | |

Agenda Item No. 5

Discuss, consider, and take action as necessary concerning report from the District's Bookkeeper and Finance Committee, including:

- a. Payment and ratification of invoices;
- b. Coordination on bookkeeping matters;
- c. TexPool investments; and
- d. Reimbursement of costs to Belvedere HOA (HOA) pursuant to the Joint Use and Maintenance Agreement.

Belvedere MUD Board Meeting

January 16, 2024

Financial Information

Schedule of Cash Activity

BELVEDERE MUD SCHEDULE OF CASH ACTIVITY GENERAL FUND

MEETING DATE: JANUARY 16, 2024

| GENERAL FUND C | CHECKING ACCOUNT BALANCE | | | \$ 271,923.89 |
|----------------|-----------------------------------|--|------------------|------------------|
| Revenue: | | | | |
| Deposit Date | Description | M-10-4-1-1-1-1-1-1-1-1-1-1-1-1-1-1-1-1-1- | Amount | |
| | Transfer from Money Market | | - | |
| | | Total Deposits: | | \$ |
| • | ce last meeting on 8/15/23 | | | |
| 1478 | The Storm Law Firm | Legal Fees | \$ 1,912.50 | |
| 1479 | Quiddity | Engineering Fees | \$ 2,863.75 | |
| 1480 | Jackson Walker | Legal Fees | \$ 15,905.31 | |
| EFT | AT & T | Amenity Center Operations | \$ 154.58 | |
| EFT | Pedernales Electric Cooperative | Amenity Center Operations | \$ 231.30 | |
| 1481 | Sunscape Landscaping | Trail Maintenance | \$ 4,030.89 | |
| 1482 | Travis Central Appraisal District | Appraisal Fees | \$ 989.78 | |
| 1483 | Manuela's Cleaning | Amenity Center Operations | \$ 920.00 | |
| 1484 | Lynn Sherman | Legal Fees | \$ 10,042.81 | |
| EFT | AT & T | Amenity Center Operations | \$ 154.58 | |
| | | Total Expenditures: | | 37,205. |
| | Cash Balance Before | Expenditures | | \$ 234,718. |
| kpenditures: | | | | |
| Check Number | | | Amount | |
| 1485 | Montoya & Monzingo LLP | Accounting Fees | \$ 1,200.00 | |
| 1486 | Lloyd Gosselink | Legal Fees | \$ 16,856.00 | |
| 1487 | Quiddity Engineering, LLC | Engineering Fees | \$ 8,241.09 | |
| 1488 | Texas Disposal Systems | Trash Removal | \$ 14,917.02 | |
| 1489 | Sunscape Landscaping | Trail Maintenance | \$ 4,030.90 | |
| 1490 | West Davis & Company | Audit Fees | \$ 7,500.00 | |
| 1491 | Belvedere HOA | Amenity Center Operations | \$ 2,043.71 | |
| 1492 | Montoya & Monzingo LLP | Accounting Fees | \$ 1,200.00 | |
| Transfer | Belvedere - Debt Service | Property Taxes | \$ 4,966.37 | |
| Transfer | Belvedere - Debt Service | Property Taxes | \$ 146,588.10 | |
| | | Total Expenditures: | | \$ (207,543 |
| NDING BALANCE | - GENERAL FUND CHECKING AS OF | F JANUARY 16, 2024 | | \$ 27,175 |
| Transfer | Belvedere - Debt Service | Property Taxes Total Expenditures: F JANUARY 16, 2024 | 146,588.10 | 5 |
| ASH BALANCE - | GENERAL FUND - TEXPOOL | | | \$ 329,021 |
| | | | | |

The operating reserves are one to two times operating budget.

| CASH BALANCE | - DEBT SERVICE FUND - MONEY | MARKET | | \$ 53,063.94 |
|----------------|------------------------------|-----------------|------------------|------------------|
| Transfer | Operating Checking | Property Taxes | \$ 4,966.37 | |
| Transfer | Operating Checking | Property Taxes | \$ 146,588.10 | |
| | | Total Deposits: | | \$ 151,554.47 |
| Expenditures | 3 | | | |
| Wire | BOK Financial | BELV316UT | \$ 12,143.75 | |
| Wire | BOK Financial | BELV916UTR | \$ 49,700.00 | |
| Wire | BOK Financial | BELV218UTP | \$ 14,665.63 | |
| | | | | \$ 76,509.38 |
| ENDING CASH BA | ALANCE - DEBT SERVICE FUND - | MONEY MARKET | | \$ 128,109.03 |
| CASH BALANCE | - DEBT SERVICE - TEXPOOL | | | \$ 185,013.15 |
| TOTAL CASH BA | LANCE - DEBT SERVICE | | | \$ 313,122.18 |

Budget vs Actual

Belvedere Municipal Utility District Statement of Revenues and Expenditures Budget vs. Actual For the Year to Date Ended January 16, 2024 Unaudited

| | : | | ; | | Yea \ | Year to Date Variance | | 2024 | ~ > <u>'</u> | 2024 Annual Variance |
|---|------------|------------------------|-----|------------------------|----------|----------------------------|---|------------------|--------------|----------------------------|
| | \ \ | Year to Date Actual | Yea | Year to Date Budget | Unf | Favorable (Unfavorable) | | Annual Budget | | ravorable (Unfavorable) |
| Revenues | | | | | | | | | | |
| Maintenance Taxes Interest Income | € | 92,688 | € | 94,298 | ↔ | (1,581) | υ | 282,923 | 69 | (190,235) (8,248) |
| Total Revenues | | 94,440 | | 97,631 | | (3,191) | | 292,923 | | (198,483) |
| Expenditures | | | | | | | | | | |
| Solid Waste Disposal | | 29,500 | | 28,500 | | (1,000) | | 57,000 | | 27,500 |
| Legal Fees | | 44,716 | | 13,332 | | (31,384) | | 40,000 | | (4,716) |
| Audit Fees | | 7,500 | | 7,500 | | 1 | | 7,500 | | ı |
| Accounting Fees | | 4,800 | | 4,800 | | 1 | | 14,400 | | 9,600 |
| Engineering Fees | | 11,105 | | 666'6 | | (1,106) | | 30,000 | | 18,895 |
| Amenity Center Operations | | 16,163 | | 28,331 | | 12,168 | | 85,000 | | 68,837 |
| Drainage and Trail Maintenance | | 4,088 | | 13,332 | | 9,244 | | 40,000 | | 35,912 |
| Playscape Repairs and Maintenance | | 1 | | 3,333 | | 3,333 | | 10,000 | | 10,000 |
| Insurance | | 1,700 | | 1,667 | | (34) | | 5,000 | | 3,300 |
| Tax Appraisal and Collection Fees | | 1,535 | | 2,000 | | 465 | | 6,000 | | 4,465 |
| Bank Charges | | 1 | | 29 | | 29 | | 200 | | 200 |
| Other Fees | | 1 | | 33 | | 33 | | 100 | | 100 |
| Newspaper notices | | 1 | | 299 | | 299 | | 2,000 | | 2,000 |
| Website | | | | 167 | | 167 | | 200 | | 200 |
| Total Expenditures | | 121,107 | | 113,726 | | (7,381) | | 297,700 | | 176,093 |
| Projected Excess Revenue Over Expenditures | ક | (26,667) | ↔ | (16,095) | ↔ | (10,572) | σ | (4,777) | မှ | (21,890) |

Financial Statements

Belvedere Municipal Utility District Balance Sheet As of January 16, 2024

| | Jan 16, 24 |
|---|-------------------------------------|
| ASSETS Current Assets Checking/Savings | 07.475.00 |
| Checking Account - ABC Bank Money Market - ABC Bank TexPool | 27,175.20 5,830.63 329,021.54 |
| Total Checking/Savings | 362,027.37 |
| Accounts Receivable Taxes Receivable | 179,526.25 |
| Total Accounts Receivable | 179,526.25 |
| Total Current Assets | 541,553.62 |
| TOTAL ASSETS | 541,553.62 |
| LIABILITIES & EQUITY Liabilities Current Liabilities Other Current Liabilities Deferred Revenue | 179,526.25 |
| Total Other Current Liabilities | 179,526.25 |
| Total Current Liabilities | 179,526.25 |
| Total Liabilities | 179,526.25 |
| Equity Unassigned Net Income | 388,693.87 -26,666.50 |
| Total Equity | 362,027.37 |
| TOTAL LIABILITIES & EQUITY | 541,553.62 |

Belvedere Municipal Utility District Profit & Loss

October 1, 2023 through January 16, 2024

| | Oct 1, '23 - Jan 16, 24 |
|-------------------------------|-------------------------|
| Ordinary Income/Expense | |
| Income | |
| Interest Income | 1,751.84 |
| Income | |
| Property Taxes | 92,688.26 |
| Total Income | 92,688.26 |
| Total Income | 94,440.10 |
| Expense | |
| Amenity Center Operations | 16,162.09 |
| Trail Repairs | |
| Trail General Maintenance | 4,087.73 |
| Total Trail Repairs | 4,087.73 |
| Audit Fees | 7,500.00 |
| Bookkeeping Fees | 4,800.00 |
| Engineering | , |
| District Engineering | 11,104.84 |
| Total Engineering | 11,104.84 |
| Insurance | |
| Liability Insurance | 1,700.79 |
| Total Insurance | 1,700.79 |
| Legal Fees | 44,716.62 |
| Collection and Appraisal Fees | 1,534.58 |
| Waste Disposal | 29,499.95 |
| Total Expense | 121,106.60 |
| Net Ordinary Income | -26,666.50 |
| et Income | -26,666.50 |

Belvedere MUD-Debt Service Fund Balance Sheet

As of January 16, 2024

| | Jan 16, 24 |
|---|--------------------------|
| ASSETS Current Assets Checking/Savings | |
| MUD Debt Service Fund TexPool | 128,109.03 185,013.15 |
| Total Checking/Savings | 313,122.18 |
| Accounts Receivable Taxes Receivable | 295,859.50 |
| Total Accounts Receivable | 295,859.50 |
| Total Current Assets | 608,981.68 |
| TOTAL ASSETS | 608,981.68 |
| LIABILITIES & EQUITY Liabilities Current Liabilities Other Current Liabilities Deferred Revenue | 295,859.50 |
| Total Other Current Liabilities | 295,859.50 |
| Total Current Liabilities | 295,859.50 |
| Total Liabilities | 295,859.50 |
| Equity Restricted Net Income | 237,130.00 75,992.18 |
| Total Equity | 313,122.18 |
| TOTAL LIABILITIES & EQUITY | 608,981.68 |

Belvedere MUD-Debt Service Fund Profit & Loss

October 1, 2023 through January 16, 2024

| | Oct 1, '23 - Jan 16, 24 |
|---|-----------------------------|
| Ordinary Income/Expense Income Tax Revenue | 151,554.47 |
| Total Income | 151,554.47 |
| Expense Bond Principal Interest Expense Paying Agent Fee | 0.00 75,909.38 600.00 |
| Total Expense | 76,509.38 |
| Net Ordinary Income | 75,045.09 |
| Other Income/Expense Other Income Interest Income | 947.09 |
| Total Other Income | 947.09 |
| Net Other Income | 947.09 |
| Net Income | 75,992.18 |

Property Tax Statement

| | TOTAL | DISTRIBUTED | | 99. | 00. | 00. | 00. | 00. | 00. | 00. | 00. | 00. | 00. | 00. | 00. | 00. | 00. | 4.06- | 304.68 | 300.62 | 307996.85 | 308297.47 | |
|--|---|-------------|--|-------|------|-------|-------|-------|--------|-------|--------|-------|--------|-------|--------|-------|-------|---------------|----------|----------|-----------|-----------|------------------------|
| | OTHER PENALTY | COLLECTED | | 00. | 00. | 00. | 00. | 00. | 00. | 00. | 00. | 00. | 00. | 00. | 00. | 00. | 00. | 00. | 00. | 00. | 00. | 00. | |
| E 102 | LRP OTH | COLLECTED | 40 At 140 At | 8. | 00. | 00- | 00. | 00. | 00. | 00. | 00- | 00. | 00. | 00. | 00. | 00. | 00. | 00. | 00. | 00. | 00. | 00. | かって |
| .2024 PAGE | 1 1 1 1 1 1 1 1 1 1 1 1 1 1 1 1 1 1 1 | REVERSALS | | 00. | 00. | 00. | 00. | 00. | 00. | 00. | 00. | 00. | 00. | 00 | 00. | 00. | 00. | 00. | 00. | 00. | 00. | 00. | property tax recivable |
| DATE 01/02/2024 TO 2023 | I % d | COLLECTED | S | 00. | 00. | 00. | 00. | 00. | 00. | 00. | 00. | 00. | 00. | 00. | 00. | 00. | 00. | 00. | 364.42 | 364.42 | 00. | 364.42 | th tax |
| DATE 01 YEAR FROM 0000 TO 2023 | ENDING | TAX BALANCE | | 00. | 00. | 00. | 00. | 00. | 00. | 00. | 00, | 00. | 09' | 00. | 00. | 00. | 00. | 00. | 5711.39 | 5711.99 | 469673.76 | 475385.75 | 1 proper |
| | PERCENT | COLLECTED | | # # M | | % 00. | * 00. | * 00. | \$ 00. | * 00. | \$ 00. | * 00. | \$ 00. | % 00. | \$ 00. | % 00. | % 00. | 4.06-100.00 % | - 1.06-% | - 1.13-% | 39.61 % | 39.31 % | Jutstandling |
| TRAVIS COUNTY TAX OFFICE OVERALL COLL/DIST REPORT OM 10/01/2023 TO 12/31/2 ALL OTHERS | NET BASE TAX | COLLECTED | | 00. | 00. | 00. | 00. | 00. | 00. | 00 - | 00. | 00. | 00. | 00. | 00. | 00. | 00. | 4.06 | 59.74- | 63.80- | 307996.85 | 307933.05 | butst |
| TRAVIS COUNTY TAX OFFICE OVERALL COLL/DIST REPORT FROM 10/01/2023 TO 12/31/2023 ALL OTHERS | N | REVERSALS | | 00. | 00. | 00. | 00. | 00. | 00. | 00. | 00. | 00. | 00. | 00. | 00. | 00- | 00 | 4.06 | 1864.58 | 1868.64 | 00. | 1868.64 | |
| ŧ | BASE TAX | COLLECTED | | 00. | 00. | 00. | 00. | 00. | 00. | 00. | 00. | 00. | 00- | 00. | 00. | 00. | 00. | 00. | 1804.84 | 1804.84 | 307996.85 | 309801.69 | |
| E BALANCE 'R' REPOR | DEKE MOD TAX | ADJ | | 00- | 00. | 00. | 00. | 00. | 00. | 00. | 00. | 00. | 00. | 00. | 00. | 00. | 00. | 4.06- | 1864.58~ | 1868.64- | 00- | 1868.64- | |
| EIVABI | BEGINNING | TAX BALANCE | | 00. | 00. | 00. | 00. | 00. | 00. | 00. | 00. | 00. | 09. | 00. | 00. | 00. | 00. | 00. | 7516.23 | 7516.83 | 177670.61 | 785187.44 | |
| TXDIST1A RECI | 410 | YEAR | | 2002 | 2008 | 2009 | 2010 | 2011 | 2012 | 2013 | 2014 | 2015 | 2016 | 2017 | 2018 | 2019 | 2020 | 2021 | 2022 | TOTL | 2023 | ENTITY | |

DUISIAMUMY Property JAX ICCITATOR

Delot Service

2016=,31

2016=,31

2016=,29

2016=,29

2016=,29

2016=,29

2016=,29

2016=,29

2016=,29

4015,950,18

Operating: 0775
Debt Semile: 1275
Total: 2050

Current Invoices for Approval

Montoya & Monzingo, LLP

P.O. Box 2029 Pflugerville, TX 78691 (512) 251-5668

Invoice

| Date | Invoice # |
|-----------|-----------|
| 12/4/2023 | 30634 |

| Bill To | |
|--|--|
| Belvedere MUD P.O. Box 2029 Pflugerville, TX 78691 | |
| | |

| Description | | Amount |
|------------------------------------|-------|------------|
| December 2023 accounting services. | | 1,200.00 |
| | | |
| | | |
| | | |
| | | |
| | | |
| | | |
| | | |
| | | |
| | | |
| | | |
| | | |
| | | |
| | | |
| | | |
| | | |
| | | |
| Thank you for your business. | Total | \$1,200.00 |



816 Congress Avenue, Suite 1900 Austin, Texas 78701 Telephone: (512) 322-5800 Facsimile: (5 | 2) 472-0532

www.lglawfirm.com

November 29, 2023

Belvedere Municipal Utility District Attn Jeff Monzingo Montoya & Monzingo LLP P.O. Box 2029 Pflugerville, TX USA 78691-2029

Invoice:

97546417

Client:

2364

Matter:

Billing Attorney:

DJK

Tax ID#

74-2308445

INVOICE SUMMARY

For professional services and disbursements rendered through October 31, 2023:

RE: Belvedere Community

Professional Services \$ 3,546.00 Total Disbursements TOTAL THIS INVOICE

\$3,546.00

Lloyd Gosselink Rochelle & Townsend PC

is committed to offering a more secure, and convenient option to pay your bill using: Visa, MasterCard, Discover, and American Express and eCheck. A convenience fee applies.

Visit our website to make a payment at: https://www.lglawfirm.com/client-payment-information



816 Congress Avenue, Suite 1900 Austin, Texas 78701 Telephone: (512) 322-5800 Facsimile: (512) 472-0532

www.lglawfirm.com

December 19, 2023

Belvedere Municipal Utility District Attn Jeff Monzingo Montoya & Monzingo LLP P.O. Box 2029 Pflugerville, TX USA 78691-2029

Invoice:

97546891

Client:

2364

Matter:

0

Billing Attorney:

DJK

Tax ID#

74-2308445

INVOICE SUMMARY

For professional services and disbursements rendered through November 30, 2023:

RE: Belvedere Community

| Professional Services Total Disbursements | | \$ 13,310.00 <u>\$ 87.54</u> |
|---|-------------|---------------------------------|
| TOTAL THIS INVOICE | | \$ 13,397.54 |
| Less Payments Applied | | \$ -87.54 |
| BALANCE DUE THIS INVOICE | | \$ 13,310.00 |
| Unapplied Overpayment Balance | \$ 2,288.46 | |

Lloyd Gosselink Rochelle & Townsend PC

is committed to offering a more secure, and convenient option to pay your bill using:
Visa, MasterCard, Discover, and American Express and eCheck.

A convenience fee applies.

Visit our website to make a payment at: https://www.lglawfirm.com/client-payment-information



Invoice Total

\$8,241.09

Invoice #:

ARIV1010476

Invoice date: 12/14/2023 Project Number: 16654-0900-23

Belvedere Municipal Utility District Jeff Monzingo c/o Montoya & Monzingo 203 N. Railroad Avenue Pflugerville, TX 78660

PLEASE NOTE OUR REMIT INFO

REMIT ADDRESS:

ACH INFORMATION:

Quiddity Engineering, LLC P.O. 80x 664080 Dallas, TX 75266-4080 Truist Bank Account #: 76722129 Routing #: 021052053

Please send remittance advice to: AccountsReceivable@Quiddity.com

Payment Terms: Due upon Receipt

For professional services from 28-Oct-2023 through 24-Nov-2023

16654-0900-23

2023 General Consultation (Belvedere MUD)

16654-0900-23.001 - District Operations

| Role | Hours | Rate | Amount |
|---------------------------|-------|--------|----------|
| Design Engineer I | 2.00 | 125.00 | 250.00 |
| Design Engineer II | 1.25 | 145.00 | 181.25 |
| Professional Engineer III | 12.75 | 225.00 | 2,868.75 |
| Professional Engineer IV | 18.75 | 255.00 | 4,781.25 |
| Subtotal | 34.75 | | 8,081.25 |

| Category | | Vendor Id | Amount |
|----------|----------|-----------|--------|
| Mileage | | | 159.84 |
| | Subtotal | | 159.84 |

Services include monthly board meeting preparation and attendance; coordination of drainage complaint at 8305 Verde Mesa; site visit to observe ditch work at 8316 Verde Mesa; PFA documentation; coordination related to activity at Lot 61; research of district water line infrastructure, nearby water facilities, and the proposed Preservation Ranch development; and tasks supporting routine district operations.



TEXAS DISPOSAL SYSTEMS, INC.

PO BOX 674090 • Dallas, TX 75267-4090 1 (800) 375-8375 PHONE • (512) 421-1344 FAX www.texasdisposal.com

INVOICE

| • | |
|-------------------|---------------------|
| ACCOUNT #: | 1 -0114386 3 |
| ACCOUNT NAME: | BELVEDERE MUD |
| INVOICE DATE: | 01/01/2024 |
| INVOICE #: | 7654192 |
| PAY THIS AMOUNT: | 14,917.02 |
| SERVICE LOCATION: | VARIOUS RESIDENTIAL |

| DATE | DESCRIPTION | QTY. | TOTAL RATE AMOUNT |
|---------|---|------|----------------------|
| | ** Sub Acct: 1 - 6836 BARNES | , | |
| | 8509 SPRINGDALE RIDGE DR | • | |
| 1/01/24 | 96G-RES TRASH+3 CURB | 1.00 | 74.13 |
| | Total 74. | 13 | |
| | ** Sub Acct: 1 - 7595 HARGROVE | • | |
| | 8100 BELLANCIA DR | | |
| | 96G-RES TRASH+3 CURB | 1.00 | 74.13 |
| | Total 74. | 13 | |
| | ** Sub Acct: 1 - 8065 ATCHLEY | | |
| | 8817 BELLANCIA DR | | |
| | 96G-RES TRASH+3 CURB | 1.00 | 74.13 |
| | Total 74. | 13 | |
| | ** Sub Acct: 1 - 9881 NUGENT | | |
| * | 8401 LAKEWOOD RIDGE CV | | |
| | 96G-RES TRASH+3 CURB | 1.00 | 74.13 |
| | Total 74. | 13 | |
| | ** Sub Acct: 1 - 13827 COLEY, JAMIE | | |
| | 8324 VERDE MESA CV | | |
| | 96G-RES TRASH+3 CURB | 1.00 | 74.13 |
| | Total 74. | 13 | |
| | ** Sub Acct: 1 - 14993 SCHICKEL/SARKODI | | |
| | 8508 ROLLINS DR | | |
| | 96G-RES TRASH+3 CURB | 1.00 | 74.13 |
| | Total 74. | 13 | |
| | ** Sub Acct: 1 - 15794 GOFORTH | | |
| | 200 110001 1 10,01 001011111 | | |

IMPORTANT MESSAGE:

41599-4FDK

PAGE: 1 of 15

PAYMENT DUE UPON RECEIPT

PLEASE REMIT BOTTOM PORTION WITH YOUR PAYMENT

| INVOICE DATE | INVO | ICE# | DUE DATE |
|--------------|------|------|--------------|
| 01/01/2024 | 7654 | 192 | UPON RECEIPT |
| ACCT.# | | A | MOUNT DUE |
| 1 -0114386 | 3 | 1. | 4,917.02 |

Pay bill online @ texasdisposal.com. 41599-4FDK*TSI13ZJPR000023 655898E (PC2)

RETURN SERVICE REQUESTED

PO BOX 17126

AUSTIN, TX 78760-7126

Please check if address is incorrect and indicate change on reverse side.

TEXAS DISPOSAL SYSTEMS, INC.

0101143863765419200014917025



rliftfiligifiliftiffiligintliggiftiffiliginiffligint

JEFF MONZINGO P.O. BOX 2029 PFLUGERVILLE, TX 78691-2029 TEXAS DISPOSAL SYSTEMS, INC. PO BOX 674090 DALLAS, TX 75267-4090

նիկայիակարգինակիրահնիլիիիիիինիներինի

SERVICE LOCATION

BELVEDERE MUD VARIOUS RESIDENTIAL AUSTIN TX 78738

JEFF MONZINGO

| ACCOUNT# | INVOICE DATE | INVOICE# | PAGE | l |
|--------------|--------------|----------|---------|---|
| 1 -0114386 3 | 01/01/2024 | 7654192 | 2 of 15 | |

| DATE | DESCRIPTION | | QTY. R | TOTAL ATE AMOUNT |
|-------------|----------------------------------|-----------|--------|---------------------------------------|
| | 8325 LAKEWOOD RIDGE CV | | | |
| | 96G-RES TRASH+3 CURB | | 1.00 | 74.13 |
| | Total | 74.13 | | , |
| | ** Sub Acct: 1 - 16317 | EVANS | | |
| | 18309 FLAGLER DR | | 1. 00 | 74 10 |
| | 96G-RES TRASH+3 CURB Total | 74 12 | 1.00 | 74.13 |
| | ** Sub Acct: 1 - 114414 | 74.13 | | |
| | 7900 LYNCHBURG DR | MENAROFF | | |
| | 96G-RES TRASH+3 CURB | | 1.00 | 74.13 |
| | Total | 74.13 | 1.00 | 74.13 |
| | ** Sub Acct: 1 - 114415 | | | |
| | 7824 LYNCHBURG DR | ROBRINGIA | | • |
| · · · · · · | 96G-RES TRASH+3 CURB | | 1.00 | 74.13 |
| | Total | 74.13 | 2.00 | |
| | ** Sub Acct: 1 - 114416 | | | |
| | 7816 LYNCHBURG DR | | | |
| | 96G-RES TRASH+3 CURB | | 1.00 | 74.13 |
| | Total | 74.13 | | |
| | ** Sub Acct: 1 - 114417 | | | |
| | 7808 LYNCHBURG DR | | | |
| | 96G-RES TRASH+3 CURB | | 1.00 | 74.13 |
| | Total | 74.13 | | |
| | ** Sub Acct: 1 - 114418 | SIMPSON | | |
| | 7732 LYNCHBURG DR | | | • |
| | 96G-RES TRASH+3 CURB | | 2.00 | 74.13 |
| | Total | 74.13 | | |
| | ** Sub Acct: 1 - 114419 | MARSHALL | | * * * * * * * * * * * * * * * * * * * |
| | 7709 LYNCHBURG DR | | | |
| | 96G-RES TRASH+3 CURB | | 1.00 | 74.13 |
| | Total | 74.13 | | |
| | ** Sub Acct: 1 - 114420 | FOSSUM | | |
| | 18032 GLENVILLE CV | | 1 00 | 74.10 |
| | 96G-RES TRASH+3 CURB | 74.10 | 1.00 | 74.13 |
| | Total | 74.13 | | |
| | ** Sub Acct: 1 - 114421 | BRAND'I' | | |
| | 18000 GLENVILLE CV | | 1 00 | 74.13 |
| | 96G-RES TRASH+3 CURB | 74.13 | 1.00 | 74.13 |
| | Total ** Sub Acct: 1 - 114422 | | | |
| | 18033 GLENVILLE CV | DATTA | | |
| | 96G-RES TRASH+3 CURB | • | 2.00 | 74.13 |
| | Total | 74.13 | 2.00 | 71.10 |
| | ** Sub Acct: 1 - 114423 | | | |
| | 17929 FLAGLER DR | 110111 | | |
| | 96G-RES TRASH+3 CURB | | 2.00 | 74.13 |
| | Total | 74.13 | | |
| | ** Sub Acct: 1 - 114424 | | | |
| | 18128 FLAGLER DR | | | |
| | 96G-RES TRASH+3 CURB | | 1.00 | 74.13 |
| 1 | Total | 74.13 | | |
| 1 | ** Sub Acct: 1 - 114425 | | | |
| 1 | 8017 MAGNOLIA RIDGE CV | | | |
| | 96G-RES TRASH+3 CURB | • | 1.00 | 74.13 |
| | Total | 74.13 | | |
| | ** Sub Acct: 1 - 114646 | | | |
| | 17400 FLAGLER DR | | | |
| | 96G-RES TRASH+3 CURB | | 2.00 | 74.13 |
| 1 | 96G-RES TRASH XTRA CART | | 1.00 | 16.89 |



| ACCOUNT# | INVOICE DATE | INVOICE # | PAGE |
|--------------|--------------|-----------|---------|
| 1 -0114386 3 | 01/01/2024 | 7654192 | 3 of 15 |

| DATE DESCRIPTION | | | QTY. RATE | TOTAL E AMOUNT |
|--|------------|--|--------------|----------------------------------|
| Total | | 91.02 | | |
| ** Sub Acct: 1 - 114849 | HOLM | | | |
| 7716 LYNCHBURG DR | | | | |
| 96G-RES TRASH+3 CURB | | | 1.00 | 74.13 |
| Total | | 74.13 | | |
| ** Sub Acct: 1 - 115034 | MILLER | | | |
| 7901 LYNCHBURG DR | | | | |
| 96G-RES TRASH+3 CURB | | | 1.00 | 74.13 |
| Total | | 74.13 | | |
| ** Sub Acct: 1 - 117497 | DINGER | | | |
| 18041 GLENVILLE CV | | | | |
| 96G-RES TRASH+3 CURB | | | 1.00 | 74.13 |
| Total | | 74.13 | | |
| . ** Sub Acct: 1 - 117762 | BRADSHAW | | | |
| 7825 LYNCHBURG DR | | | | |
| 96G-RES TRASH+3 CURB | | | 1.00 | 74.13 |
| Total | | 74.13 | | |
| ** Sub Acct: 1 - 117860 | KOESTER | | | |
| 17945 FLAGLER DR | | | | |
| 96G-RES TRASH+3 CURB | | | 1.00 | 74.13 |
| Total | | 74.13 | | |
| ** Sub Acct: 1 - 118368 | KUCHLER | | | |
| 7817 LYNCHBURG DR | | | | |
| 96G-RES TRASH+3 CURB | | | 1.00 | 74.13 |
| Total | | 74.13 | | |
| ** Sub Acct: 1 - 120319 | RIEGER | | | |
| 8000 CARLTON RIDGE CV | | | | |
| 96G-RES TRASH+3 CURB | | | 1.00 | 74.13 |
| Total | 77.7.D.M. | 74.13 | | 74.13 91 191 191 191 |
| ** Sub Acct: 1 - 121009 | FALDYN | | | ά |
| 18025 GLENVILLE CV | | | 1 00 | 74 10 |
| 96G-RES TRASH+3 CURB | | 74.13 | 1.00 | 74.13 |
| Total | KN DOOD | 74.13 | | |
| ** Sub Acct: 1 - 121996 7800 LYNCHBURG DR | KAPOOK | | | |
| | | | 1.00 | 74.13 |
| 96G-RES TRASH+3 CURB Total | | 74.13 | 1.00 | 14.10 |
| ** Sub Acct: 1 - 122287 | DOI ON | 74.13 | | |
| 8133 MAGNOLIA RIDGE CV | FOTOM | | | |
| 96G-RES TRASH+3 CURB | | | 1.00 | 74.13 |
| Total | | 74.13 | 1.00 | 74,13 |
| ** Sub Acct: 1 - 123909 | SHULTZ | | | |
| 8016 MAGNOLIA RIDGE CV | | | | |
| 96G-RES TRASH+3 CURB | | | 1.00 | 74.13 |
| Total | | 74.13 | - | |
| ** Sub Acct: 1 - 124090 | UBERTINI | | | |
| 8401 BELLANCIA DR | | | | |
| 96G-RES TRASH+3 CURB | | | 1.00 | 74.13 |
| Total | | 74.13 | | |
| ** Sub Acct: 1 - 124149 | COCAVESSIS | | | |
| 18109 FLAGLER DR | | | | |
| 96G-RES TRASH+3 CURB | | | 1.00 | 74.13 |
| Total | | 74.13 | | |
| ** Sub Acct: 1 - 124668 | CROCKETT | | | |
| 8001 MAGNOLIA RIDGE CV | | | | |
| 96G-RES TRASH+3 CURB | | | 1.00 | 74.13 |
| Total | | 74.13 | | |
| ** Sub Acct: 1 - 124718 | WILES | | | |
| 18432 FLAGLER DR | | | | |
| 18432 FLAGLER DR | | Providencia di Singui (Approbato Appropria Constituto anno establica del 1974) | | |

| ACCOUNT# | INVOICE DATE | INVOICE # | PAGE |
|--------------|--------------|-----------|---------|
| 1 -0114386 3 | 01/01/2024 | 7654192 | 4 of 15 |

| DATE | DESCRIPTION | | QTY. RATE | TOTAL AMOUNT |
|------|---|-----------------------|-----------|-----------------|
| | 96G-RES TRASH+3 CURB | m | 1.00 | 74.13 |
| | Total ** Sub Acct: 1 - 125352 ROP | 74.13 | | |
| | 8025 CARLTON RIDGE CV | DEVIO | | |
| | 96G-RES TRASH+3 CURB | | 1.00 | 74.13 |
| | Total | 74.13 | | |
| | ** Sub Acct: 1 - 125687 BEG | CKER | | |
| | 7717 LYNCHBURG DR 96G-RES TRASH+3 CURB | | 1.00 | 74.13 |
| | Total | 74.13 | | |
| | ** Sub Acct: 1 - 125826 KE | LLY | | |
| | 8041 CARLTON RIDGE CV | | 1.00 | 74.13 |
| - | 96G-RES TRASH+3 CURB Total | 74.13 | 1.00 | , /4,13 |
| | ** Sub Acct: 1 - 126478 PA | | | |
| | 17937 FLAGLER DR | | | |
| · . | 96G-RES TRASH+3 CURB | 74 13 | 1.00 | 74.13 |
| | Total ** Sub Acct: 1 - 126666 RUI | 74.13 | | • |
| | 7708 LYNCHBURG DR | t 1 de Valuel Stad | | |
| | 96G-RES TRASH+3 CURB | | 1.00 | 74.13 |
| | Total | 74.13 | | |
| | ** Sub Acct: 1 - 127961 GUS 18016 GLENVILLE CV | ZIEJKA | | |
| | 96G-RES TRASH+3 CURB | | 1.00 | 74.13 |
| | Total | 74.13 | | |
| 1 | ** Sub Acct: 1 - 128525 WE: | ST | | |
| | 18200 FLAGLER DR 96G-RES TRASH+3 CURB | | 1.00 | 74.13 |
| 1 | Total | 74.13 | | |
| | ** Sub Acct: 1 - 128597 HA | RRIMAN | | |
| | 17736 FLAGLER DR | | 1.00 | 74.13 |
| | 96G-RES TRASH+3 CURB Total | 74.13 | 1.00 | 74.13 |
| * | ** Sub Acct: 1 - 128625 0' | | | |
| | 18308 FLAGLER DR | | 4 00 | 74 10 |
| | 96G-RES TRASH+3 CURB | 74.13 | 1.00 | 74.13 |
| | Total ** Sub Acct: 1 - 135928 WA | | | |
| | 8416 BELLANCIA DR | and darf de Victor de | | |
| | 96G-RES TRASH+3 CURB | | 1.00 | 74.13 |
| | Total | 74.13 | | |
| | ** Sub Acct: 1 - 136483 LT 17813 FLAGLER DR | NDEN | | |
| | 96G-RES TRASH+3 CURB | | 1.00 | 74.13 |
| | Total | 74.13 | | |
| | ** Sub Acct: 1 - 136802 DA | VIS | | |
| | 8408 BELLANCIA DR 96G-RES TRASH+3 CURB | | 1,00 | 74.13 |
| | Total | 74.13 | | – - |
| | ** Sub Acct: 1 - 138176 RE | NNELL | | |
| | 18425 FLAGLER DR | | 1.00 | 74.13 |
| | 96G-RES TRASH+3 CURB Total | 74.13 | T.00 | 74.13 |
| | ** Sub Acct: 1 - 139416 JA | | | |
| | 17737 FLAGLER DR | | 1 00 | 54.10 |
| | 96G-RES TRASH+3 CURB | 74.13 | 1.00 | 74.13 |
| | Total ** Sub Acct: 1 - 140184 PE | | | |



| ACCOUNT# | INVOICE DATE | INVOICE# | PAGE · | |
|--------------|--------------|----------|---------|--|
| 1 -0114386 3 | 01/01/2024 | 7654192 | 5 of 15 | |

| DATE | DESCRIPTION | | QTY. RAT | TOTAL E AMOUNT |
|------|--|--|----------|-------------------|
| | 7809 LYNCHBURG DR | | 4 0- | |
| | 96G-RES TRASH+3 CURB | 74.10 | 1.00 | 74.13 |
| | Total ** Sub Acct: 1 - 140185 M | 74.13 | | |
| | 8305 VERDE MESA CV | ILLONE, INCL | | |
| | 96G-RES TRASH+3 CURB | | 1.00 | 74.13 |
| | Total | 74.13 | | |
| | ** Sub Acct: 1 - 141679 R | ACHAL | | |
| | 18317 FLAGLER DR 96G-RES TRASH+3 CURB | | 1.00 | 74.13 |
| | Total | 74.13 | 1.00 | , 1 • ± 5 |
| | ** Sub Acct: 1 - 142850 W | ILSON | | |
| | 18417 FLAGLER DR | | | |
| | 96G-RES TRASH+3 CURB | 74.12 | 1.00 | 74.13 |
| | Total ** Sub Acct: 1 - 143066 H | 74.13 | | |
| | 17901 FLAGLER DR | ATTIOND | | |
| | 96G-RES TRASH+3 CURB | | 1.00 | 74.13 |
| | Total | 74.13 | | |
| | ** Sub Acct: 1 - 144327 R | USSELL | | |
| | 18441 FLAGLER DR 96G-RES TRASH+3 CURB | | 1.00 | 74.13 |
| | Total | 74.13 | 1.00 | 74.13 |
| | ** Sub Acct: 1 - 145046 S | | | |
| | 18301 FLAGLER DR | | | |
| | 96G-RES TRASH+3 CURB | 74.12 | 1.00 | 74.13 |
| | Total ** Sub Acct: 1 - 145047 H | 74.13 | | 74.13 |
| | 18449 FLAGLER DR | ONTOON | | |
| | 96G-RES TRASH+3 CURB | | 2.00 | 74.13 |
| | Total | 74.13 | | |
| | ** Sub Acct: 1 - 145098 B | AHIER | | |
| | 17701 FLAGLER DR 96G-RES TRASH+3 CURB | | 1.00 | 74.13 |
| | Total | 74.13 | 1.00 | , 1, 15 |
| | ** Sub Acct: 1 - 145134 K | ELLY | | |
| | 18029 FLAGLER DR | | | m., |
| | 96G-RES TRASH+3 CURB | 74 12 | 1.00 | 74.13 |
| | Total ** Sub Acct: 1 - 145712 S | 74.13 | | |
| | 18201 FLAGLER DR | 10111 | | |
| | 96G-RES TRASH+3 CURB | | 1.00 | 74.13 |
| | Total | 74.13 | | |
| | ** Sub Acct: 1 - 145784 L | UECHENOFF | | |
| | 17725 FLAGLER DR 96G-RES TRASH+3 CURB | | 1.00 | 74.13 |
| | Total | 74.13 | 2,00 | |
| | ** Sub Acct: 1 - 146541 W | | | |
| | 18208 FLAGLER DR | | | |
| | 96G-RES TRASH+3 CURB | 74 12 | 1.00 | 74.13 |
| | Total ** Sub Acct: 1 - 146898 C | 74.13 | | |
| | 8317 BELLANCIA DR | a -a - a - 1 - a - a - 1 - a - a - a - a | | |
| | 96G-RES TRASH+3 CURB | | 1.00 | 74.13 |
| | Total | 74.13 | | |
| | ** Sub Acct: 1 - 148421 L | ILLY | | |
| | 8200 BELLANCIA DR | | 1 00 | 7117 |
| | 96G-RES TRASH+3 CURB Total | 74.13 | 1.00 | 74.13 |

| ACCOUNT# | INVOICE DATE | INVOICE# | PAGE |
|--------------|--------------|----------|---------|
| 1 -0114386 3 | 01/01/2024 | 7654192 | 6 of 15 |

| DATE | DESCRIPTION | | | QTY. RATE | TOTAL AMOUNT |
|------|--|------------|-------|-----------|---------------------------------------|
| | ** Sub Acct: 1 - 148645 | BILBERY | | | |
| | 18209 FLAGLER DR | | | 1.00 | 74.13 |
| | 96G-RES TRASH+3 CURB | | 74.13 | 1.00 | 74.13 |
| • | Total | HOOVED | 74.13 | | |
| } | ** Sub Acct: 1 - 148734 8809 BELLANCIA DR | HOUVER | | | |
| | 96G-RES TRASH+3 CURB | | | 1.00 | 74.13 |
| | Total | | 74.13 | 1.00 | 14.13 |
| | ** Sub Acct: 1 - 149206 | BAKST | 74.15 | | |
|] | 17217 FLAGLER DR | Dinoi | | | |
| | 96G-RES TRASH+3 CURB | | | 1.00 | 74.13 |
| | Total | | 74.13 | | |
| , | ** Sub Acct: 1 - 150155 | SCHWAMB | | | |
| | 8601 BELLANCIA DR | | | | |
| | 96G-RES TRASH+3 CURB | | | 1.00 | 74.13 |
| , | Total | | 74.13 | | |
| | ** Sub Acct: 1 - 152178 | GOLDE | • | | |
| | 8301 BELLANCIA DR | | | | • |
| | 96G-RES TRASH+3 CURB | | | 1.00 | 74.13 |
| | Total | | 74.13 | | |
| | ** Sub Acct: 1 - 152188 | DUCHALA | | | |
| | 7724 LYNCHBURG DR | * | | | |
| | 96G-RES TRASH+3 CURB | | 7.4.0 | 1.00 | 74.13 |
| | Total | | 74.13 | | |
| | ** Sub Acct: 1 - 152605 | SARTAIN | | | |
| | 8300 BELLANCIA DR | | | 1.00 | 74.13 |
| | 96G-RES TRASH+3 CURB | | 74.13 | 1.00 | /4.13 |
| | 10001 | מסו כם | 74.13 | | |
| | ** Sub Acct: 1 - 152967 18416 FLAGLER DR | DOTCU | | | |
| | 96G-RES TRASH+3 CURB | | | 1.00 | 74.13 |
| | Total | | 74.13 | 1.00 | , 1.15 |
| | ** Sub Acct: 1 - 152990 | VILLAREAL | , 1 | | |
| 1 | 8301 VERDE MESA CV | | | | |
| | 96G-RES TRASH+3 CURB | | • | 1.00 | 74.13 |
| | Total | | 74.13 | | e e e e e e e e e e e e e e e e e e e |
| | ** Sub Acct: 1 - 153797 | KEIPER | | | |
| | 17113 FLAGLER DR | | | | |
| | 96G-RES TRASH+3 CURB | | | 1.00 | 74.13 |
| · | Total | | 74.13 | | |
| | ** Sub Acct: 1 - 154017 | NIEVES | | | |
| | 18225 FLAGLER DR | | | | |
| | 96G-RES TRASH+3 CURB | | | 1.00 | 74.13 |
| | Total | | 74.13 | | |
| | ** Sub Acct: 1 - 154025 | BRUNNER | | | |
| | 8617 BELLANCIA DR | | | 1 00 | 74 10 |
| | 96G-RES TRASH+3 CURB | | 74 10 | 1.00 | 74.13 |
| | Total | animaan | 74.13 | | |
| | ** Sub Acct: 1 - 154422 | CANDICE MA | ANIN | | |
| 1 | 8701 BELLANCIA DR | | | 1 00 | 74.13 |
| | 96G-RES TRASH+3 CURB | | 74.13 | 1.00 | 14.13 |
| | Total ** Sub Acct: 1 - 154825 | דדישומדם | 14.13 | | |
| | | TTTTMTTT | | | |
| | 17201 FLAGLER DR | | | 1.00 | 74.13 |
| | 96G-RES TRASH+3 CURB Total | | 74.13 | 1.00 | 77.13 |
| | ** Sub Acct: 1 - 154883 | VOLESKO TI | | | |
| | 8109 BELLANCIA DR | ,011510.0 | | | |
| | | | | 1.00 | 74.13 |
| (| 96G-RES TRASH+3 CURB | | | 1.00 | 74.13 |



000405 0509

648374 (PC0)

| ACCOUNT # | INVOICE DATE | INVOICE# | PAGE |
|--------------|--------------|----------|---------|
| 1 -0114386 3 | 01/01/2024 | 7654192 | 7 of 15 |

| DATE | DESCRIPTION | | QTY. RATE | TOTAL AMOUNT |
|--------|--|---------|-----------|-----------------|
| | Total | 74.13 | | |
| | ** Sub Acct: 1 - 155125 PRESTI | | | |
| | 17600 FLAGLER DR | | 4 00 | |
| | 96G-RES TRASH+3 CURB | | 1.00 | 74.13 |
| | Total | 74.13 | | |
| | ** Sub Acct: 1 - 155644 ODOM | | | |
| | 17801 FLAGLER DR 96G-RES TRASH+3 CURB | | 2.00 | 74.13 |
| } | Total | 74.13 | 2.00 | 74.15 |
| | ** Sub Acct: 1 - 156612 AUGUSTI | | | |
| | 8724 BELLANCIA DR | . 1 . 2 | | |
| | 96G-RES TRASH+3 CURB | | 1.00 | 74.13 |
| | Total | 74.13 | | |
| | ** Sub Acct: 1 - 157108 ABDALLA | H | | |
| 1 | 8201 BELLANCIA DR | | | |
| | 96G-RES TRASH+3 CURB | | 1.00 | 74.13 |
| | Total | 74.13 | | |
| | ** Sub Acct: 1 - 157135 DAVEY | | | |
| | 8808 BELLANCIA DR | | 1.00 | 74.13 |
| | 96G-RES TRASH+3 CURB Total | 74.13 | 1.00 | 74.13 |
| | ** Sub Acct: 1 - 157312 JONES | 74.13 | | |
| | 8524 BELLANCIA DR | | | |
| | 96G-RES TRASH+3 CURB | | 1.00 | 74.13 |
| | Total | 74.13 | | 4.1 |
| i : | ** Sub Acct: 1 - 157647 SNODGRA | SS | | |
| | 18045 FLAGLER DR | | | |
| | 96G-RES TRASH+3 CURB | | 1.00 | 74.13 8 |
| | Total | 74.13 | | 119, |
| | ** Sub Acct: 1 - 157803 GREENE | | | 6 |
| | 17100 FLAGLER DR | | 1 00 | 71.12 |
| | 96G-RES TRASH+3 CURB Total | 74.13 | 1.00 | 74.13 |
| | ** Sub Acct: 1 - 157903 RUDY | 74.13 | | |
| | 7619 LYNCHBURG DR | | | |
| | 96G-RES TRASH+3 CURB | | 1.00 | 74.13 |
| | Total | 74.13 | | |
| | ** Sub Acct: 1 - 158456 DUNCAN | | | |
| | 17117 FLAGLER DR | | | |
| | 96G-RES TRASH+3 CURB | | 1.00 | 74.13 |
| | Total | 74.13 | | |
| | ** Sub Acct: 1 - 158457 GLASSMA | N | | |
| | 8517 BELLANCIA DR | | 1.00 | 74.13 |
| | 96G-RES TRASH+3 CURB | 74.13 | 1.00 | 74.13 |
| | Total ** Sub Acct: 1 - 159588 WARREN | 14.13 | | |
| | 17212 FLAGLER DR | | | |
| | 96G-RES TRASH+3 CURB | | 1.00 | 74.13 |
| | Total | 74.13 | | - |
| | ** Sub Acct: 1 - 160500 VEDROS | | | |
| | 8101 MAGNOLIA RIDGE CV | | | |
| | 96G-RES TRASH+3 CURB | | 2.00 | 74.13 |
| | Total | 74.13 | | |
| | ** Sub Acct: 1 - 161437 ZIMMERM | AN | | |
| | 8716 BELLANCIA DR | | 1 00 | 7/17 |
| | 96G-RES TRASH+3 CURB | 74.13 | 1.00 | 74.13 |
| | Total ** Sub Acct: 1 - 161438 WILLIAM | | | |
| | 8125 MAGNOLIA RIDGE CV | J | | |
| | | | | |

| ACCOUNT# | INVOICE DATE | INVOICE# | PAGE |
|--------------|--------------|----------|---------|
| 1 -0114386 3 | 01/01/2024 | 7654192 | 8 of 15 |

| DATE | DESCRIPTION | | | QTY. RATE | TOTAL AMOUNT |
|------|---|----------------|---------|-----------|-----------------|
| | 96G-RES TRASH+3 CURB | | | 1.00 | 74.13 |
| | Total | | 74.13 | · | |
| | ** Sub Acct: 1 - 161439 | DE ROSA | | | |
| | 8300 VERDE MESA CV | | | 1 00 | 74 10 |
| | 96G-RES TRASH+3 CURB Total | | 74.13 | 1.00 | 74.13 |
| | ** Sub Acct: 1 - 162027 | DONOVAN | 74.13 | | |
| | 8616 BELLANCIA DR | DO140 V1114 | | | |
| | 96G-RES TRASH+3 CURB | | | 1.00 | 74.13 |
| | Total | | 74.13 | | |
| | ** Sub Acct: 1 - 164736 | POTTS | | | |
| | 8024 CARLTON RIDGE CV | | | 1 00 | 74.13 |
| | 96G-RES TRASH+3 CURB Total | | 74.13 | 1.00 | 74.13 |
| | ** Sub Acct: 1 - 164738 | ATKINS | 74.13 | | |
| | 8308 LAKEWOOD RIDGE CV | | | | |
| | 96G-RES TRASH+3 CURB | | | 1.00 | 74.13 |
| | Total | | 74.13 | | |
| | ** Sub Acct: 1 - 164739 | FREZON | i | | |
| | 8324 LAKEWOOD RIDGE CV 96G-RES TRASH+3 CURB | | | 1.00 | 74.13 |
| | Total | | 74.13 | 1.00 | 74.13 |
| | ** Sub Acct: 1 - 165327 | YOUNG | 7 | | |
| | 18325 FLAGLER DR | | | | |
| | 96G-RES TRASH+3 CURB | | | 2.00 | 74.13 |
| | Total | | 74.13 | | |
| | ** Sub Acct: 1 - 166651 8000 MAGNOLIA RIDGE CV | TRAWICK | | | |
| | 96G-RES TRASH+3 CURB | | | 1.00 | 74.13 |
| | Total | | 74.13 | | |
| | ** Sub Acct: 1 - 167567 | GUERRERO | | | |
| | 18216 FLAGLER DR | | | 1 00 | |
| | 96G-RES TRASH+3 CURB Total | | 74.13 | 1.00 | 74.13 |
| | ** Sub Acct: 1 - 172769 | DECARDENAS | | | |
| | 8117 BELLANCIA DR | | * | | |
| | 96G-RES TRASH+3 CURB | | | 1.00 | 74.13 |
| , | Total | | 74.13 | | |
| | ** Sub Acct: 1 - 174625 | LAOSA | | | |
| | 8317 VERDE MESA CV | | | 1.00 | 74.13 |
| | 96G-RES TRASH+3 CURB Total | | 74.13 | 1.00 | 74.15 |
| | ** Sub Acct: 1 - 175287 | GOLDE | | | |
| | 8217 BELLANCIA DR | | | | |
| | 96G-RES TRASH+3 CURB | | | 1.00 | 74.13 |
| | Total | DI ACIA | 74.13 | | |
| | ** Sub Acct: 1 - 175927 8321 VERDE MESA CV | BLACK | | | |
| | 96G-RES TRASH+3 CURB | | | 1.00 | 74.13 |
| | Total | | 74.13 | | |
| | ** Sub Acct: 1 - 175934 | NEALON | | | |
| | 18217 FLAGLER DR | | | 1 00 | |
| | 96G-RES TRASH+3 CURB | | 7/ 12 | 1.00 | 74.13 |
| | Total ** Sub Acct: 1 - 175961 | CASSARA | 74.13 | | |
| | 8312 LAKEWOOD RIDGE CV | O1 10 01 11 11 | | | |
| | 96G-RES TRASH+3 CURB | | | 1.00 | 74.13 |
| | Total | | 74.13 | | |
| · · | ** Sub Acct: 1 - 177001 | BRYSON | | | |



| (| ACCOUNT# | INVOICE DATE | INVOICE# | PAGE |
|---|--------------|--------------|----------|---------|
| | 1 -0114386 3 | 01/01/2024 | 7654192 | 9 of 15 |

| Control of the Contro | | | | | OTAL |
|--|---|------------|-----------|------|--------|
| DATE | DESCRIPTION | | | | MOUNT |
| | 17108 FLAGLER DR | | | 1 00 | 7/1 10 |
| | 96G-RES TRASH+3 CURB Total | | 74.13 | 1.00 | 74.13 |
| | ** Sub Acct: 1 - 177431 | KATHY | , , , , , | | |
| | 8313 LAKEWOOD RIDGE CV | | | | |
| | 96G-RES TRASH+3 CURB | | | 1.00 | 74.13 |
| | Total | DODDIGHT | 74.13 | | |
| | ** Sub Acct: 1 - 177433 8717 BELLANCIA DR | RODRIGUEZ | | | |
| | 96G-RES TRASH+3 CURB | | | 1.00 | 74.13 |
| | Total | | 74.13 | | |
| | ** Sub Acct: 1 - 177783 | CHRISTIAN | | | |
| | 17612 FLAGLER DR | | | 1.00 | 74.13 |
| | 96G-RES TRASH+3 CURB Total | | 74.13 | 1.00 | 74.13 |
| | ** Sub Acct: 1 - 179123 | BALDWIN | 71.10 | | |
| | 8101 BELLANCIA DR | | | | |
| | 96G-RES TRASH+3 CURB | | m | 1.00 | 74.13 |
| | Total | OHIEM? | 74.13 | | |
| | ** Sub Acct: 1 - 179509 8100 MAGNOLIA RIDGE CV | SHVETZ | | | |
| | 96G-RES TRASH+3 CURB | | | 1.00 | 74.13 |
| | Total | | 74.13 | | |
| | ** Sub Acct: 1 - 180872 | LOEPER | | | |
| | 8501 ROLLINS DR | | | 1 00 | 74 10 |
| | 96G-RES TRASH+3 CURB Total | | 74.13 | 1.00 | 74.13 |
| | ** Sub Acct: 1 - 182870 | HUMPHRIES | 74.13 | | 74.13 |
| | 8800 BELLANCIA DR | | | | 0119 |
| - | 96G-RES TRASH+3 CURB | | | 1.00 | 74.13 |
| | Total | | 74.13 | | |
| | ** Sub Acct: 1 - 182871 8517 ROLLINS DR | RELISTE | | | |
| | 96G-RES TRASH+3 CURB | | | 1.00 | 74.13 |
| | Total | | 74.13 | | |
| | ** Sub Acct: 1 - 182872 | FORD | | | |
| | 8404 LAKEWOOD RIDGE CV | | | 1 00 | 74 10 |
| | 96G-RES TRASH+3 CURB | | 74.13 | 1.00 | 74.13 |
| | Total ** Sub Acct: 1 - 183091 | GLASS | / T . T J | | |
| | 8304 LAKEWOOD RIDGE CV | 3200 | | | |
| | 96G-RES TRASH+3 CURB | | | 2.00 | 74.13 |
| | Total | DIII 001 | 74.13 | | |
| | ** Sub Acct: 1 - 184705 | DULTON, JA | MES | | |
| | 17837 FLAGLER DR 96G-RES TRASH+3 CURB | | | 1.00 | 74.13 |
| | Total | | 74.13 | | 1.13 |
| | ** Sub Acct: 1 - 184707 | SALVAGGIO | | | |
| | 17800 FLAGLER DR | | | 1 00 | m |
| | 96G-RES TRASH+3 CURB | | 74 12 | 1.00 | 74.13 |
| | Total ** Sub Acct: 1 - 184709 | GREENBERG | 74.13 | | |
| | 17713 FLAGLER DR | GINDLING | | | |
| | 96G-RES TRASH+3 CURB | | | 1.00 | 74.13 |
| | Total | | 74.13 | | |
| | ** Sub Acct: 1 - 184711 | MILLER | | | |
| | 8400 BELLANCIA DR 96G-RES TRASH+3 CURB | | | 1.00 | 74.13 |
| | Total | | 74.13 | | |
| Commence of the second | | | | | |

| ACCOUNT# | INVOICE DATE | INVOICE # | PAGE |
|--------------|--------------|-----------|----------|
| 1 -0114386 3 | 01/01/2024 | 7654192 | 10 of 15 |

| DATE | DESCRIPTION | | | QTY. | RATE | TOTAL AMOUNT |
|------|---|---------------|-------------|--|------|-----------------|
| | ** Sub Acct: 1 - 184712 | CARMEN | | | | |
| | 8600 BELLANCIA DR | | | | | |
| | 96G-RES TRASH+3 CURB | | | 1.00 | | 74.13 |
| | Total | | 74.13 | | | |
| | ** Sub Acct: 1 - 184713 | SCIARAFFIA | | | | |
| | 8312 VERDE MESA CV | | | 1.00 | | 74.13 |
| | 96G-RES TRASH+3 CURB Total | | 74.13 | 1,00 | | , 4, 20 |
| | ** Sub Acct: 1 - 184785 | KTNG | 74.10 | | | |
| | 17700 FLAGLER DR | 112110 | | | | |
| | 96G-RES TRASH+3 CURB | | | 1.00 | | 74.13 |
| | Total | | 74.13 | | | |
| | ** Sub Acct: 1 - 184786 | CHRISTIAN | | | | |
| | 17724 FLAGLER DR | | • | | | |
| | 96G-RES TRASH+3 CURB | | 54.40 | 1.00 | | 74.13 |
| | Total | DOUT THE | 74.13 | | | |
| | ** Sub Acct: 1 - 185163 | POOLIN | | | | |
| | 8700 BELLANCIA DR 96G-RES TRASH+3 CURB | | | 1.00 | * | 74.13 |
| | Total | | 74.13 | 1.00 | | 71.13 |
| | ** Sub Acct: 1 - 185754 | SORRENTINO | | | | |
| , , | 8509 ROLLINS DR | DOMMENTER | | | | |
| | 96G-RES TRASH+3 CURB | | | 1.00 | | 74.13 |
| | | | 74.13 | | | |
| | ** Sub Acct: 1 - 186369 | LEONARD | | | | |
| · | 17204 FLAGLER DR | | | | | |
| | 96G-RES TRASH+3 CURB | | | 1.00 | | 74.13 |
| | Total | | 74.13 | | | |
| | ** Sub Acct: 1 - 187509 | BLANTON CL. | T F.F.ORD | | | |
| | 8309 BELLANCIA DR | | | 1.00 | | 74.13 |
| | 96G-RES TRASH+3 CURB Total | | 74.13 | 1.00 | | 74.10 |
| | ** Sub Acct: 1 - 188883 | SCRANAGE | , 1.10 | | | |
| | 8609 ROLLINS DR | | | | | |
| · · | 96G-RES TRASH+3 CURB | | | 1.00 | | 74.13 |
| | Total | | 74.13 | | | |
| | ** Sub Acct: 1 - 188889 | SETH | | e e e | | |
| | 8516 BELLANCIA DR | | | | | |
| | 96G-RES TRASH+3 CURB | | | 1.00 | | 74.13 |
| | Total | ******* | 74.13 | | | |
| | ** Sub Acct: 1 - 189075 | HUFF | | | | |
| | 7700 LYNCHBURG DR | | | 2,00 | | 74.13 |
| | 96G-RES TRASH+3 CURB Total | | 74.13 | 2.00 | | , 4 • 10 |
| | ** Sub Acct: 1 - 189077 | MICKLE | , , , , , , | | | |
| | 8116 MAGNOLIA RIDGE CV | | | | | |
| | 96G-RES TRASH+3 CURB | | | 1.00 | | 74.13 |
| | Total | | 74.13 | | | |
| | ** Sub Acct: 1 - 195982 | DANIEL | | | | |
| | 8317 LAKEWOOD RIDGE CV | | | | | |
| | 96G-RES TRASH+3 CURB | | B. 10 | 1.00 | | 74.13 |
| | Total | | 74.13 | .* | | |
| | ** Sub Acct: 1 - 195983 | ORKIEN | | | | |
| | 17500 FLAGLER DR | | | 1.00 | | 74.13 |
| | 96G-RES TRASH+3 CURB Total | | 74.13 | 1.00 | | 74.10 |
| | ** Sub Acct: 1 - 196521 | ALAGNA | | | | |
| | 18401 FLAGLER DR | | | | | |
| 1 | 96G-RES TRASH+3 CURB | | | 1.00 | | 74.13 |
| V. | | | | A CONTRACTOR OF THE PARTY OF TH | | 648374 (PC0) |





| 1 -01143 | 86 3 | 01/01/2024 | 7654192 | 11 of 15 | |
|----------|------|--------------|-----------|----------|--|
| ACCOUN | T# | INVOICE DATE | INVOICE # | PAGE | |

| | | | 700- | | · · · · · · · · · · · · · · · · · · · |
|------------------|---------------------|-------------|-------|---------|--|
| | | | | | TOTAL |
| DATE DESCRIPTION | | | | QTY, RA | TE AMOUNT |
| | rotal | | 74.13 | | |
| | t: 1 - 196989 | LAWSON | | | |
| 8320 VERDE | | | | 1 00 | |
| 96G-RES TR | · · | | m | 1.00 | 74.13 |
| | Total | | 74.13 | | |
| | t: 1 - 197499 | HARWELL | | | |
| 8309 VERDE | | | | 1 00 | 7/ 10 |
| 96G-RES TR | ASH+3 CURB Fotal | | 74.13 | 1.00 | 74.13 |
| | t: 1 - 198517 | CANDEDC | 74.13 | | |
| 9 | OOD RIDGE CV | SANDERS | | | |
| 96G-RES TRA | | | | 1.00 | 74.13 |
| • | rotal | | 74.13 | 1.00 | 71.13 |
| | t: 1 - 198654 | ZERBY | 74.10 | | |
| 8801 BELLAN | | auno: | | | |
| 96G-RES TR | | | | 1.00 | 74.13 |
| · · | Total | | 74.13 | | |
| . | t: 1 - 198783 | TURLINGTON | | | |
| 17525 FLAG | | ··· = = *** | | | |
| 96G-RES TRA | | | | 1.00 | 74.13 |
| 1 | Total | | 74.13 | | |
| ** Sub Acct | t: 1 - 198785 | BENNETT | | | |
| 18009 FLAG | LER DR | | | | |
| 96G-RES TRA | ASH+3 CURB | | | 1.00 | 74.13 |
| | Total | | 74.13 | | |
| | t: 1 - 199798 | MCNIVEN | | | |
| 8508 BELLAI | | | | | 8 |
| 96G-RES TRA | | | | 1.00 | 74.13 § |
| | Total | | 74.13 | | 74.13 |
| | t: 1 - 202639 | RIVERS, DA | AATD | | à |
| 17912 FLAG | | | | 1 00 | .74 12 |
| 96G-RES TR | ASH+3 CURB Total | | 74.13 | 1.00 | 74.13 |
| 1 | t: 1 - 207424 | TACCIT! | 74.13 | | |
| 8609 BELLAI | | VOGI | | | |
| 96G-RES TR | | | | 1.00 | 74.13 |
| 3 | Total | | 74.13 | 1.00 | 74,10 |
| 1 | t: 1 - 207834 | SOUTH | 74.15 | | |
| 8500 BELLA | | 500111 | | | |
| 96G-RES TR | | | | 1.00 | 74.13 |
| 1 | Total | | 74.13 | _,,, | |
| | t: 1 - 209764 | ALANIZ | | | |
| | OOD RIDGE CV | | | | |
| 96G-RES TR | | | | 1.00 | 74.13 |
| | Total | | 74.13 | | |
| ** Sub Acct | t: 1 - 210006 | CRANE | | | |
| | ON RIDGE CV | | | | |
| 96G-RES TR | | | | 1.00 | 74.13 |
| | Total | | 74.13 | | |
| | t: 1 - 212414 | | | | |
| | GDALE RIDGE DE | 3 | | | |
| 96G-RES TR | | | | 1.00 | 74.13 |
| | Total | | 74.13 | | |
| • | t: 1 - 216417 | MORELAND | | | |
| 17112 FLAG | | | | 1 00 | 71 10 |
| 96G-RES TR | | | 74 10 | 1.00 | 74.13 |
| | Total | DIMCURS | 74.13 | | |
| | t: 1 - 217885 | RITCHER | | | |
| 8600 ROLLII | NO DK | | | | and the second s |

| ACCOUNT # | INVOICE DATE | INVOICE# | PAGE |
|--------------|--------------|----------|----------|
| 1 -0114386 3 | 01/01/2024 | 7654192 | 12 of 15 |

| (part | a-control. | | | OTV | DATE | TOTAL |
|--------|---|----------------|--------------|------|---------|--------------|
| DATE | DESCRIPTION | | | QTY | '. RATE | AMOUNT |
| | 96G-RES TRASH+3 CURB | | 74 10 | 2.00 | | 74.13 |
| | Total ** Sub Acct: 1 - 221576 | MCT A HIGHT TN | 74.13 | | | |
| | 17513 FLAGLER DR | FICHAOGITHIN | | | | |
| · | 96G-RES TRASH+3 CURB | | | 1.00 | | 74.13 |
| | Total | | 74.13 | | | |
| | ** Sub Acct: 1 - 222200 | ALTMAN | | | | |
| · | 8309 LAKEWOOD RIDGE CV | | | | | |
| | 96G-RES TRASH+3 CURB | | | 1.00 | • | 74.13 |
| | Total | ****** | 74.13 | | | |
| | ** Sub Acct: 1 - 224902 | HODLER | | | | |
| | 8608 BELLANCIA DR 96G-RES TRASH+3 CURB | | | 1.00 | | 74.13 |
| | Total | | 74.13 | 1.00 | | 74.15 |
| | ** Sub Acct: 1 - 228357 | SILVERS | , 11.10 | | | |
| | 8413 LAKEWOOD RIDGE CV | | | | | |
| | 96G-RES TRASH+3 CURB | | | 1.00 | | 74.13 |
| | Total | | 74.13 | | | |
| | ** Sub Acct: 1 - 228358 | PETRO | | | | |
| | 17613 FLAGLER DR | | | | | T (10 |
| • | 96G-RES TRASH+3 CURB | | | 1.00 | | 74.13 |
| | Total ** Sub Acct: 1 - 228771 | TIMDEDOMEDI | 74.13 | | | |
| | 18001 GLENVILLE CV | TONDERSIEDI | . | | | |
| | 96G-RES TRASH+3 CURB | | | 2.00 | | 74.13 |
| | Total | | 74.13 | | | |
| | ** Sub Acct: 1 - 229947 | AUGUSTINE | | | | |
| | 17824 FLAGLER DR | | | | | |
| | 96G-RES TRASH+3 CURB | | | 1.00 | | 74.13 |
| | Total | | 74.13 | | | |
| | ** Sub Acct: 1 - 232343 | FRIED | | | | |
| | 17601 FLAGLER DR 96G-RES TRASH+3 CURB | | | 1.00 | | 74.13 |
| | Total | | 74.13 | 1.00 | | 74.13 |
| | ** Sub Acct: 1 - 237748 | MAJOR | 74.13 | | | |
| | 8709 BELLANCIA DR | | | | | |
| | 96G-RES TRASH+3 CURB | | | 1.00 | | 74.13 |
| | Total | | 74.13 | | | |
| | ** Sub Acct: 1 - 237989 | COZART | | | | |
| | 18024 GLENVILLE CV | | | | | |
| · | 96G-RES TRASH+3 CURB | | 74 10 | 1.00 | | 74.13 |
| | Total | ETCHI ED | 74.13 | | | |
| | ** Sub Acct: 1 - 240979 18008 GLENVILLE CV | FICUTFK | | | | |
| | 96G-RES TRASH+3 CURB | | | 1.00 | | 74.13 |
| | Total | | 74.13 | 1.00 | | |
| | ** Sub Acct: 1 - 243661 | LEE | - | | | |
| | 8313 VERDE MESA CV | | | | | |
| | 96G-RES TRASH+3 CURB | | • | 1.00 | | 74.13 |
| | Total | | 74.13 | , | | |
| | ** Sub Acct: 1 - 243973 | CUNNINGHAM | | | | |
| | 18409 FLAGLER DR | | | 1 00 | | 7/ 10 |
| | 96G-RES TRASH+3 CURB | | 74.13 | 1.00 | | 74.13 |
| | Total ** Sub Acct: 1 - 244163 | DOI'K | 14.10 | | | |
| | 8516 ROLLINS DR | E OTIK | | | | |
| | 96G-RES TRASH+3 CURB | | | 1.00 | | 74.13 |
| | Total | | 74.13 | | | |
| (| ** Sub Acct: 1 - 245981 | GRAFT | | | | |
| V | | | | | | 648374 (PC0) |



| 1 | ACCOUNT # | INVOICE DATE | INVOICE# | PAGE |
|---|--------------|--------------|----------|----------|
| l | 1 -0114386 3 | 01/01/2024 | 7654192 | 13 of 15 |

| | | | | | TOTAL |
|--------------------------------|-------------|--|-----------|-----------|---------|
| DATE DESCRIPTION | | | | QTY. RATE | AMOUNT |
| 18017 GLENVILI | | | | 1 00 | 74.13 |
| 96G-RES TRASH- Tota | • | | 74.13 | 1.00 | /4.13 |
| ** Sub Acct: | | ALLISON | 74.10 | | |
| 8321 LAKEWOOD | RIDGE CV | | • | | |
| 96G-RES TRASH | | | 5.4.4.0 | 1.00 | 74.13 |
| Tota ** Sub Acct: | | TAMESON | 74.13 | | |
| 7909 LYNCHBUR | | UAMESON | | | |
| 96G-RES TRASH | | | | 1.00 | 74.13 |
| Total | | | 74.13 | | |
| ** Sub Acct: 7908 LYNCHBUR | | BERGER | | | |
| 96G-RES TRASH | | | | 1.00 | 74.13 |
| Total | al | | 74.13 | | |
| ** Sub Acct: | | JEFFERS | | | |
| 18224 FLAGLER 96G-RES TRASH | | | | 2.00 | 74.13 |
| Tot | | | 74.13 | 2,00 | , 11110 |
| ** Sub Acct: | | HILTON | | | |
| 8308 BELLANCI | | | | 1.00 | 74.13 |
| 96G-RES TRASH Tot | | | 74.13 | 1.00 | /4.13 |
| ** Sub Acct: | | ROGERS | , , , , , | · | |
| 8601 ROLLINS | | | | 1.00 | B.4. 10 |
| 96G-RES TRASH Tot | | | 74.13 | 1.00 | 74.13 |
| ** Sub Acct: | | KREISEL | 74.13 | | 74.13 |
| 18333 FLAGLER | | | | | Ō119 |
| 96G-RES TRASH | | | 74 10 | 1.00 | 74.13 |
| Tot ** Sub Acct: | | DAT.T. | 74.13 | | |
| 8117 MAGNOLIA | | DIIDD | | | |
| 96G-RES TRASH | | | | 1.00 | 74.13 |
| Tot | | IIA DIZEV | 74.13 | | |
| ** Sub Acct: 8816 BELLANCI | | HARVEI | | | |
| 96G-RES TRASH | | | | 1.00 | 74.13 |
| Tot | | | 74.13 | | |
| ** Sub Acct: 8609 SPRINGDA | | | | | |
| 96G-RES TRASH | | | | 1.00 | 74.13 |
| Tot | | | 74.13 | | |
| ** Sub Acct: | | GARDNER | | | |
| 17913 FLAGLER 96G-RES TRASH | | | | 2.00 | 74.13 |
| Tot | | | 74.13 | 2.00 | , 1, 13 |
| ** Sub Acct: | | LUCAS | | | |
| 8617 SPRINGDA | | } | | 1 00 | 74 12 |
| 96G-RES TRASH Tot | | | 74.13 | 1.00 | 74.13 |
| ** Sub Acct: | | JONES | , 4.10 | | |
| 8516 SPRINGDA | LE RIDGE DE | | | | |
| 96G-RES TRASH | | | 74 10 | 1.00 | 74.13 |
| Tot ** Sub Acct: | | BEARD | 74.13 | | |
| 8616 SPRINGDA | | | | | |
| 96G-RES TRASH | +3 CURB | | | 1.00 | 74.13 |
| Tot | al | an consorrance and the state of | 74.13 | | |

| ACCOUNT# | INVOICE DATE | INVOICE# | PAGE |
|--------------|--------------|----------|----------|
| 1 -0114386 3 | 01/01/2024 | 7654192 | 14 of 15 |

| DATE | DESCRIPTION | | QTY. RATE | TOTAL AMOUNT |
|----------|------------------------------------|---------|-----------|---------------------------------------|
| | ** Sub Acct: 1 - 288630 MILKIEWICZ | 7 | | |
| | 8601 SPRINGDALE RIDGE DR | | | |
| 9/30/23 | 96G TRASH@CURB+3 BAGS | | 1.00 | 24.71 |
| 10/31/23 | 96G TRASH@CURB+3 BAGS | | 1.00 | 24.71 |
| 11/30/23 | 96G TRASH@CURB+3 BAGS | • | 1.00 | 24.71 |
| | Total | 74.13 | | |
| • | ** Sub Acct: 1 - 290021 STARR | | | |
| | 17208 FLAGLER DR | | | |
| 1/01/24 | 96G-RES TRASH+3 CURB | | 1.00 | 74.13 |
| | Total | 74.13 | | |
| | ** Sub Acct: 1 - 292099 HALL | | | |
| | 8608 SPRINGDALE RIDGE DR | | | |
| 1 | 96G-RES TRASH+3 CURB | | 1.00 | 74.13 |
| | Total | 74.13 | | |
| | ** Sub Acct: 1 - 292118 SMITH | | | |
| | 18433 FLAGLER DR | | | |
| | 96G-RES TRASH+3 CURB | | 1.00 | 74.13 |
| | Total | 74.13 | | |
| | ** Sub Acct: 1 - 293380 SAUNDERS | | | |
| | 8124 MAGNOLIA RIDGE CV | | | |
| | 96G-RES TRASH+3 CURB | | 2.00 | 74.13 |
| | Total | 74.13 | | |
| | ** Sub Acct: 1 - 293382 CANAHUATE | | | |
| | 8308 VERDE MESA CV | | | |
| | 96G-RES TRASH+3 CURB | | 1.00 | 74.13 |
| * | Total | 74.13 | | |
| | ** Sub Acct: 1 - 293775 KAUACHI | | | |
| | 17104 FLAGLER DR | | | |
| | 96G-RES TRASH+3 CURB | | 1.00 | 74.13 |
| | Total | 74.13 | | |
| | ** Sub Acct: 1 - 297356 CARRELL | | | |
| | 8325 VERDE MESA CV | | | |
| | 96G-RES TRASH+3 CURB | | 1.00 | 74.13 |
| | Total | 74.13 | | |
| 1 | ** Sub Acct: 1 - 297359 MAXEY | | | |
| | 8216 BELLANCIA DR | | | |
| | 96G-RES TRASH+3 CURB | | 1.00 | 74.13 |
| | Total | 74.13 | | |
| | ** Sub Acct: 1 - 299503 WALTERS | | | |
| | 8301 LAKEWOOD RIDGE CV | | | |
| | 96G-RES TRASH+3 CURB | | 1.00 | 74.13 |
| | Total | 74.13 | | |
| | ** Sub Acct: 1 - 300579 SAMPSON | | | · |
| | 8316 VERDE MESA CV | | 1 00 | 74 40 |
| | 96G-RES TRASH+3 CURB | T.4.10 | 1.00 | 74.13 |
| | Total | 74.13 | | |
| | ** Sub Acct: 1 - 303970 MUSSILLO | | | |
| | 8304 VERDE MESA CV | | 1 00 | . 84 40 |
| | 96G-RES TRASH+3 CURB | | 1.00 | 74.13 |
| | Total | 74.13 | | |
| | ** Sub Acct: 1 - 306212 MOLLO | | | |
| | 8209 BELLANCIA DR | | 1 00 | 74 10 |
| | 96G-RES TRASH+3 CURB | 54 10 | 1.00 | 74.13 |
| | Total | 74.13 | | |
| | ** Sub Acct: 1 - 308249 KATHLYN | | | |
| | 8701 SPRINGDALE RIDGE DR | | 1 00 | 71 10 |
| | 96G-RES TRASH+3 CURB | m 4: 40 | 1.00 | 74.13 |
| | Total | 74.13 | | |
| | ** Sub Acct: 1 - 308561 HITZ | | | · · · · · · · · · · · · · · · · · · · |



| ACCOUNT # | INVOICE DATE | INVOICE# | PAGE |
|--------------|--------------|----------|----------|
| 1 -0114386 3 | 01/01/2024 | 7654192 | 15 of 15 |

| DATE | DESCRIPTION | | QTY. RATE | TOTAL AMOUNT |
|------|------------------------------|-----------|-----------|-----------------|
| X | 8517 SPRINGDALE RIDGE | | | |
| | 96G-RES TRASH+3 CURB | | 1.00 | 74.13 |
| | Total | 74.13 | | |
| | ** Sub Acct: 1 - 308627 PATE | EL . | | |
| | 8708 SPRINGDALE RIDGE DR | | | |
| | 96G-RES TRASH+3 CURB | | 1.00 | 74.13 |
| | Total | 74.13 | | |
| | ** Sub Acct: 1 - 309183 HURV | WITZ | | |
| | 8300 LAKEWOOD RIDGE CV | | | |
| | 96G-RES TRASH+3 CURB | | 1.00 | 74.13 |
| | Total | 74.13 | | |
| | ** Sub Acct: 1 - 309464 MONG | CRIEF | | |
| | 8408 LAKEWOOD RIDGE CV | | | |
| | 96G-RES TRASH+3 CURB | | 1.00 | 74.13 |
| | Total | 74.13 | | |
| | Total Invoice: | 14,917.02 | | |
| | Total Invoice: | 14,917.02 | | 14,917.02 |



INVOICE

Invoice:

19946

Invoice Date:

01/01/2024

BILL TO

PROPERTY ADDRESS

Belvedere Municipal Utility District C/O Montoya & Monzingo, LLP P.O. Box 2029 Pflugerville, TX 78691 Belvedere Municipal Utility District 17400 Flagler Drive Austin, TX 78738

Phone:512-251-5668 x25

| INVOICE | TERMS | ACCOUN | IT MANAGER |
|--|-----------------|------------------|--------------|
| 01/01/2024 | Net 30 | | Chris Madden |
| DESCRIPTION | | | PRICE |
| #27510 - Trail Maintenance Contract + HOA / 20 | 24 January 2024 | | \$4,030.90 |
| Trail Maintenance \$1,021.93 | | Subtotal: | \$4,030.90 |
| HOA /MUS Contract \$3,008.96 | | Sales Tax (.00%) | \$0.00 |
| | | INVOICE TOTAL: | \$4,030.90 |
| | MIII I I | Pay This Amount: | \$4,030.90 |

As of 11/1/2022, per the request of Belvedere MUD and Belvedere HOA, the full amount invoiced to MUD and HOA was split 50/50 between MUD and HOA.

Belvedere MUD is paying \$3,008.96 per month for services performed at Belvedere HOA.

We now offer ACH payment options. Please visit our portal at https://sunscape.propertyserviceportal.com/ or contact us at AP@Sunscapeaustin.com for more information.

Please use the new remittance address listed below when submitting payment:

Sunscape Landscaping • PO Box 423 • Pflugerville, TX 78660

WEST, DAVIS & COMPANY

A LIMITED LIABILITY PARTNERSHIP

Belvedere Municipal Utility District c/o Jeff Monzingo PO Box 2029 Pflugerville, TX 78691

December 31, 2023

Professional services involved with preparation of Audited Financial Statements for the year ended September 30, 2023

\$ 7,500.00

Thank you!

Belvedere - Due to HOA Aug - Dec 2023

| Vendor | Date | Amount Paid | Invoice | |
|---|------------|----------------|-------------|--------|
| 1 ABC HOME and COMMERCIAL SERVICES - Quarterly pest control | 8/7/2023 | \$ 231.66 | 667987690-1 | |
| 2 ABC HOME and COMMERCIAL SERVICES - Rodent Mgmt | 8/28/2023 | \$ 97,43 | 667987669-1 | |
| 3 ABC HOME and COMMERCIAL SERVICES - Rodent services | 11/1/2023 | \$ 97.43 | 667987669-2 | Part 1 |
| 4 ABC HOME and COMMERCIAL SERVICES - Rodent services | 10/21/2023 | \$ 97.43 | 667987669-2 | Part 2 |
| 5 ABC HOME and COMMERCIAL SERVICES - Quarterly Pest Control | 11/6/2023 | \$ 231.66 | 667987690-2 | Part 1 |
| 6 Stephens Enterprises -6.4 - 6. 17 | 9/1/2023 | \$ 240.60 | 410 | |
| 7 Stephen's Enterprise 7.2 - 7.15 | 7/17/2023 | \$ 196.00 | 413 | |
| 8 Stephen's Enterprise 7.16 - 7.29 | 7/30/2023 | \$ 196.00 | 414 | |
| 9 Stephen's Enterprise 11.19 - 12.2 | 12/2/2023 | \$ 359.95 | 423-B | |
| 10 Sunscape - Irrigation Repair | 7/31/2023 | \$ 295.55 | 18317 | |
| | | \$ 2,043.71 | | |

Michele Louis

From:

Scarlette Sobera <Scarlette.Sobera@fsresidential.com>

Sent:

Thursday, January 11, 2024 3:40 PM

To:

Michele Louis

Subject:

UPDATED REQUEST: Belvedere - Q3 & Q4 Mud expenses due to HOA

Attachments:

Stephens Enterprises 7.16.23 - 7.29.23.pdf; Stephens Enterprises 7.2.23 - 7.15.23.pdf; Stephens Enterprises 6.4.23 - 6.17.23.pdf; ABC Home & Commercial Services 11.6.23.pdf; ABC Home & Commercial Services 10.21.23.pdf; ABC Home & Commercial Services 11.1.23.pdf; ABC Home & Commercial Services 8.28.23.pdf; ABC Home & Commercial Services 8.7.23.pdf; Sunscape Aug 2023 Inv 18317.pdf; Stephen's Enterprises Inv. 423-B -Inv. with CORRECTIONS.pdf; Stephen's Enterprises hoa and mud receipt for invoice 423

3.pdf; MUD expenses due to Hoa for Q3 & Q4 2023.pdf

Dear Michele,

This is the updated list due to hoa and attached invoices/receipts.

I have Stephen's invoice 423-B, which is for the mail kiosk repair. There was an error on the calculation. I emailed him and asked for a corrected one. In the meantime, I attached the current one with the corrections made by hand for you. I will forward the corrected one once I receive it.

Thank you in advance.

Belvedere - Due to HOA Aug - Dec 2023

| Vendor | Date | Amount Paid | Invoice | |
|---|------------|--------------|-----------------|---------|
| ABC HOME and COMMERCIAL SERVICES - Quarterly pest control | 8/7/2023 | \$ 231.66 | 667987690- 1 | |
| ABC HOME and COMMERCIAL SERVICES - Rodent Mgmt | 8/28/2023 | \$ 97.43 | 667987669- 1 | |
| ABC HOME and COMMERCIAL SERVICES - Rodent services | 11/1/2023 | \$ 97.43 | 667987669- 2 | Pa 1 |
| ABC HOME and COMMERCIAL SERVICES - Rodent services | 10/21/2023 | \$ 97.43 | 667987669- 2 | Pa 2 |
| ABC HOME and COMMERCIAL SERVICES - Quarterly Pest Control | 11/6/2023 | \$ 231.66 | 667987690- 2 | Pa 1 |
| Stephens Enterprises -6.4 - 6. 17 | 9/1/2023 | \$ 240.60 | 410 | |
| Stephen's Enterprise 7.2 - 7.15 | 7/17/2023 | \$ 196.00 | 413 | |
| Stephen's Enterprise 7.16 - 7.29 | 7/30/2023 | \$ 196.00 | 414 | |
| Stephen's Enterprise 11.19 - 12.2 | 12/2/2023 | \$ 359.95 | 423-B | |
| Sunscape - Irrigation Repair | 7/31/2023 | \$ 295.55 | 18317 | |
| | | | | |

\$ 2,043.71



SCARLETTE SOBERA

Belvedere General Manager

17400 Flagler Drive | Austin, TX 78738 Direct 512,264.0560 Email scarlette.sobera@fsresidential.com belvedereaustin.com

24/7 Customer Care Center: 833.710.6867

Website | Facebook | LinkedIn | YouTube



From: Scarlette Sobera

Sent: Wednesday, December 27, 2023 5:14 PM **To:** Michele Louis <michele@jeffmcpa.com>

Subject: Belvedere - Q3 & Q4 Mud expenses due to HOA

Dear Michele,

Merry Christmas to you and your family...

Kindly see attached expense spreadsheet and invoices for reimbursement to the Belvedere HOA from August to December 2023.

Stephens Enterprises will be sending the invoice for the Mail Kiosk repairs directly to you for payment. It is around \$500. If he sends it to me instead, I will forward it to you.

Thank you in advance.

Regards,



SCARLETTE SOBERA

Belvedere Community Manager

17400 Flagler Drive | Austin, TX 78738 Direct 512.264.0560 Email <u>scarlette.sobera@fsresidential.com</u> belvedereaustin.com

24/7 Customer Care Center: 833.710.6867

Website | Facebook | Linkedin | YouTube

STEPHENC'S Enotemprises

11122 West Cave Blvd Dripping Springs, Texas 78620 Phone: 512-203-2227

Belvedere July 17, 2023 INVOICE 413

Send payment to:

For:

Stephen's Enterprises

Belvedere Homeowner Association

11122 West Cave Blvd

Maintenance

Dripping Springs, TX 78620

Payment is due upon receipt of this

invoice

DESCRIPTION

The following services were completed from July 2 – July 15

| Periodic trash pick-up on Hamilton pool Rd, Streets (HOA) | 2hrs |
|---|------|
| Community, Trails (MUD) | 4hrs |
| Trash (MUD) | 3hrs |
| Wipe down bollards in parking lot (HOA) | 1hr |

| (MUD)Labor – 7@ \$28.00 (Trash, Trails) | Total (MUD) | \$196.00 \$196.00 |
|---|-------------|----------------------|
| (HOA) labor – 3 @ \$28.00 | Total (HOA) | \$84.00 \$84.00 |
| | GRAND TOTAL | \$280.00 |

Please make checks payable to <u>Stephen's Enterprises</u> and mail to the address above. If you have any questions concerning this invoice, contact Stephen Bigley at 512-203-2227, or e-mail at stephen.bigley@rocketmail.com. Thank you for your prompt payment.

STEPHENC'S Endempruses

11122 West Cave Blvd Dripping Springs, Texas 78620 Phone: 512-203-2227

Belvedere Oct 10, 2023 INVOICE 419

Send payment to:

Stephen's Enterprises

11122 West Cave Blvd

Dripping Springs, TX 78620

For:

Belvedere Homeowner Association

Maintenance

Payment is due upon receipt of this

GRAND TOTAL \$280.00

invoice

DESCRIPTION

The following services were completed from Sept 24 – Oct 7

| Periodic trash pick-up on Hamilton pool Rd, Streets (HOA) | 2hrs |
|---|------|
| Community, Trails (MUD) | 4hrs |
| Trash (MUD) | 3hrs |
| Wipe down bollards in parking lot (HOA) | 1hr |

| (MUD)Labor – 7@ \$28.00 (Trash, Trails) | Total (MUD) | \$196.00 \$196.00 |
|---|-------------|----------------------|
| (HOA) labor – 3 @ \$28.00 | Total (HOA) | \$84.00 \$84.00 |

Please make checks payable to <u>Stephen's Enterprises</u> and mail to the address above. If you have any questions concerning this invoice, contact Stephen Bigley at 512-203-2227, or e-mail at stephen.bigley@rocketmail.com. Thank you for your prompt payment.



Bill To: BELVEDERE HOA 17400 FLAGLER DR AUSTIN, TX 78738-7663 Account Number 10511046 Invoice Date 11/6/2023 Invoice Number 667987690-2 P.O.

Service Location:

DISCOVER

Belvedere HOA 17400 Flagler Dr Austin, TX 78738-7663 Belvedere HOA

Price

| O - | | | | | |
|---------------|-------------|------|----|----|---|
| $\sim \alpha$ | ~ 1000 | | - | " | - |
| OCI | rvices |) FI | υv | IU | |
| | | | | | |

Service

Invoice Number 667987690-2

| Commercial Pest Control - Quarterl | y | \$214.00 |
|---|---|------------|
| Tax | | \$17.66 |
| Balance | | \$231.66 |
| Quarterly General Pest Control INC | LUDES 8 RBS | |
| | | |
| | | |
| | | • |
| | | |
| | Please return this portion with your paym | ent |
| Remit To ABC Home & Commercial Services ATTN: AUSTIN | Amount Paid: | Check No.: |
| 9475 E Hwy 290 Austin, TX 78724 512-837-9500 | Credit Card No.: | |
| www.abchomeandcommercial.com/austin austin@goanteater.com | Expiration: | |
| Account Number 10511046 | Signature: | |



BIII To: BELVEDERE HOA 17400 FLAGLER DR AUSTIN, TX 78738-7663 Account Number 10511046 Invoice Date 10/21/2023 Invoice Number 667987669-2 P.O.

Service Location:

Belvedere HOA 17400 Flagler Dr Austin, TX 78738-7663 Belvedere HOA

Services Provided

| Service | Price |
|--|---------|
| Rodent/Wildlife Management - Every-Other | \$90.00 |
| Тах | \$7.43 |
| Balance | \$97.43 |

Rodent Management Program Provides for ongoing control of rodents in the structure and coverage includes the physical control, trapping, and removal of animals. Sealing all ac lines holes, plumbing lines holes, vents, ridge cap, eaves, soffit vents and metal joints.

| Please return this portion with your payment | | |
|---|------------------|-------------|
| Remit To ABC Home & Commercial Services ATTN: AUSTIN | Amount Paid: | Check No.: |
| 9475 E Hwy 290 Austin, TX 78724 512-837-9500 | Credit Card No.: | CSV Code: |
| www.abchomeandcommercial.com/austin austin@goanteater.com | Expiration: | |
| Account Number 10511046 | Signature: | |










Account Number 10511046 Statement Date 11/01/2023 Last Payment 09/18/2023

Bill To: Belvedere HOA 17400 Flagler Dr Austin, TX 78738-7663

| Date | Invoice # | Service Address | Description | Amount | Balance |
|------------|-------------|--|--|--|---------|
| 10/21/2023 | 667987669-2 | BELVEDERE HOA 17400 Flagler Dr Austin, TX 78738-7663 | Rodent/Wildlife Management - Every-Other | \$97.43 | \$97.43 |
| Total | | | | nagramina digi haliyah kiriya magaman naga magaman digi yang magaman | \$97.43 |

Please return this portion with your payment



Account Number: 10511046 Amount Due: \$97.43

Remit To

ABC HOME & COMMERCIAL SERVICES ATTN: AUSTIN 9475 E HWY 290 AUSTIN, TX 78724

Check #:



BIII To: BELVEDERE HOA 17400 FLAGLER DR AUSTIN, TX 78738-7663 Account Number 10511046 Invoice Date 8/28/2023 Invoice Number 667987669-1 P.O.

Service Location:

Belvedere HOA 17400 Flagler Dr Austin, TX 78738-7663 Belvedere HOA

Services Provided

667987669-1

| Service | Price |
|--|---------|
| Rodent/Wildlife Management - Every-Other | \$90.00 |
| Tax | \$7.43 |
| Balance | \$97.43 |

Rodent Management Program Provides for ongoing control of rodents in the structure and coverage includes the physical control, trapping, and removal of animals. Sealing all ac lines holes, plumbing lines holes, vents, ridge cap, eaves, soffit vents and metal joints.

Remit To ABC Home & Commercial Services ATTN: AUSTIN 9475 E Hwy 290 Austin, TX 78724 512-837-9500 www.abchomeandcommercial.com/austin austin@goanteater.com Expiration: Account Number 10511046 Signature: Invoice Number









Bill To: BELVEDERE HOA 17400 FLAGLER DR AUSTIN, TX 78738-7663 Account Number 10511046 Invoice Date 8/7/2023 Invoice Number 667987690-1 P.O.

Service Location:

Belvedere HOA 17400 Flagler Dr Austin, TX 78738-7663 Belvedere HOA

| $\overline{}$ | | _ | | |
|---------------|-------|-------------|------|-----|
| .S.P | rvice | \circ P | ravi | ded |
| \sim | | 0 | | uvu |

Account Number 10511046

Invoice Number 667987690-1

| Service | | Price |
|---|--|------------|
| Commercial Pest Control - Quarte | ly | \$214.00 |
| Tax | | \$17.66 |
| Balance | | \$231.66 |
| Quarterly General Pest Control IN | CLUDES 8 RBS | |
| | | |
| | | |
| | | |
| | Please return this portion with your payment | t |
| Remit To ABC Home & Commercial Services ATTN: AUSTIN | Amount Paid: | Check No.: |
| 9475 E Hwy 290 Austin, TX 78724 512-837-9500 | Credit Card No.: | CSV Code: |
| www.abchomeandcommercial.com/austin austin@goanteater.com | Expiration: | |

Signature:









INVOICE

Invoice:

18317

Invoice Date:

07/31/2023

BILL TO

Belvedere HOA AAM-372

C/O FirstService Residential - AUSTIN 7 Lakeway Centre Court Austin, TX 78734

Phone:512.620.7092

PROPERTY ADDRESS

Belvedere HOA AAM-372

17400 Flagler Drive Austin, TX 78738

| INVOICE | TERMS | ACCOUNT MANAGER | |
|--|-------------------------------------|-------------------|---------------|
| 07/31/2023 | Net 30 | | Jesse Trevino |
| DESCRIPTION | | | PRICE |
| #26541 - Irrigation Repair T&M. Mainline repair at Amenity center. Megai | | Subtotal: | \$292.14 |
| called in service call | to ropan at / morney content mogali | Sales Tax (8.25%) | \$3.41 |
| | | INVOICE TOTAL: | \$295.55 |
| | | Pay This Amount: | \$295.55 |

TIME

Labor - 07/13/23 (2.64 x \$95.000)

TIME TOTAL

\$250.80

MATERIAL

1" Fitting (Material) (1.00 x \$3.998)
Irrigation Nozzle (Material) (1.00 x \$3.070)
MP Rotator Nozzle (Material) (1.00 x \$13.399)
Drip Fitting (Material) (2.00 x \$2.451)
1" Slip Fix (Material) (1.00 x \$15.970)
MATERIAL TOTAL

\$41.34



We now offer ACH payment options.

Contact us at AP@Sunscapeaustin.com for more information.

Please use the new remittance address listed below when submitting payment:

Sunscape Landscaping • PO Box 423 • Pflugerville, TX 78660

SALIKIDILIKUL, SI Reloggini Dilangan

11122 West Cave Blvd Dripping Springs, Texas 78620 Phone: 512-203-2227

Belvedere .

INVOICE 423-B

Dec 2, 2023

Send payment to: Stephen's Enterprises

Belvedere Homeowner Association

11122 West Cave Blvd

Maintenance

Dripping Springs, TX 78620

Payment is due upon receipt of this

invoice

For:

DESCRIPTION

The following services were completed from Nov19 – Dec 2

Install gravel @ mail center (MUD)
Install pavers at mail center (MUD)

4hrs

instan pavers at man center (MOD)

4hrs

(MUD) Receipts + 10% trip fee (MUD)Labor - 8@ \$28.00 (Trash, Trails)

\$135.95 \$244.00 224

Total (MUD)

\$3\\\9.95 359.95

Total (HOA)

GRAND TOTAL \$379.95 \$359.95

Please make checks payable to <u>Stephen's Enterprises</u> and mail to the address above. If you have any questions concerning this invoice, contact Stephen Bigley at 512-203-2227, or e-mail at stephen.bigley@rocketmail.com. Thank you for your prompt payment.



LOVE'S HOME CENTERS, LLC 12611 SUITE 100 SHOPS PKWY BEE CAVE, TX 78738 (512) 634-4432

- HILITARY - PERSONAL USE SALE -

- SALE -

SALES#: \$1948NCW 4835709 TRANS#: 330428889 11-18-23

| 65301 40-LB DECOMPOSED GRANITE | 50.20 |
|----------------------------------|--------------|
| 5.58 DISCOUNT EACH -0.56 | |
| 10 6 5.02 | |
| 460673 20.7-IN BRITT PRISM STONE | 22.24 |
| 6.18 DISCOUNT EACH -0.62 | |
| 4 9 5.56 | |
| 107204 LCC SYSTEM USE ONLY | 0.00 |
| | 20.11 |
| SUBTOTAL: | 72.44 |
| TOTAL TAX: | 5,98 |
| INVOICE 81014 FOTAL: | 78.42 |
| LAC: | 78,42 |

THANK YOU FOR YOUR MILITARY SERVICE

8.08

TOTAL DISCOUNT:

MU



APPLY @ CAREERS.HOMEDEPOT.COM HIRING MANAGER (512-263-0785) EXT 077

6531 00020 78640 SALE CASHIER YAEL 08/06/23 02:33 PM

4715409150008 8IN BLK TI <A> 10.98 CE 8" BLACKUV RESIST CABLE TIE 100PK

SUBTOTAL 10.98 SALES TAX 0.91TOTAL \$11,89 XXXXXXXXXXXXXX1604 HOME DEPOT 11.89 AUTH CODE 006665/4203002

PRO XTRA MEMBER STATEMENT

PRO XTRA ###-###-2227 SUMMARY

2023 PRO XTRA SPEND 08/05: INCLUDES: 2023 PROXTRA SAVINGS 08/05: \$472.92 \$56.71

As of 08/06/2023 your Paint Rewards



LOWE'S HOME CENTERS, LLC 12611 SUITE 100 SHOPS PKWY BEE CAUE, TX 78738 (512) 634-4432

- MILITARY - PERSONAL USE SALE -

- SALE -

SALESM: \$1946NCW 4835709 [RANSM: 277950746 11-18-23

65301 40-LB DECOMPOSED GRANITE 20.08 -0.56 5.50 DISCOUNT EACH 5.02 4 8 460673 20.7-IN BRITT PRISH STONE 22.24 6.18 DISCOUNT EACH -0.62 5,56 4 0 0.00 107204 LCC SYSTEM USE ONLY 42.32 SUBTOTAL: 3.49 TOTAL TAX: 45.81 INVOICE 80501 TOTAL: 45.81

TOTAL DISCOUNT:

4.72

THANK YOU FOR YOUR MILITARY SERUICE

LAC:

MYLUWE'S CARD HUMBER: 489001048430852

Montoya & Monzingo, LLP

P.O. Box 2029 Pflugerville, TX 78691 (512) 251-5668

Invoice

| Date | Invoice # |
|-----------|-----------|
| 1/12/2024 | 30655 |

| Bill To |
|------------------------|
| Belvedere MUD |
| P.O. Box 2029 |
| Pflugerville, TX 78691 |
| |
| |
| |

| Description | Aı | mount |
|-----------------------------------|-----------|------------|
| January 2024 accounting services. | | 1,200.00 |
| | | |
| | | |
| | | |
| | | |
| | | |
| | | |
| | | |
| | | |
| | | |
| | | |
| | | |
| | | |
| | | |
| | | |
| | | |
| | | |
| Thank you for your business. | Total | \$1,200.00 |



Corporate Trust Account Invoice Summary

Name of Issue:

Belvedere Municipal Utility District Unlimited Tax Bonds. Series 2016 \$1,000,000

Belvedere MUD c/o Montoya & Monzingo, LLP P.O. Box 2029 Pflugerville TX 78691

Debt Service

Ref. Number:

BELV316UT

For questions contact: Anthony Orozco 972-892-9973

DUE DATE 2/1/2024

Principal Outstanding

Principal Due Interest Due

Total Debt Service Due:

Semi Annual Paying Agent Fee:

TOTAL AMOUNT DUE:

\$825,000.00

\$0.00

\$11,943.75

\$11,943.75 **V**

\$200.00

\$12,143.75

Wire payments must be received 1 business day prior to Due Date Check & ACH Payments must be received 5 business days prior to the Due Date

IF REMITTING CHECK PAYMENT, PLEASE RETURN THE BOTTOM SECTION AND RETAIN TOP PORTION FOR YOUR RECORDS.

Name of Issue:

Belvedere Municipal Utility District Unlimited Tax Bonds, Series 2016 \$1,000,000

Remit Check To:

(Must be received 5 business days prior to Due Date) BOKF, NA Department 41113 PO Box 650020 Dallas, TX 75265

DUE DATE 2/1/2024

| Reference Number: | BELV316UT | |
|-----------------------|-------------|--|
| Net Amount Due: | \$12,143.75 | |
| Current Debt Service: | \$11,943.75 | |
| Paying Agent Fee: | \$200.00 | |
| Amount Enclosed: | | |

Wire/ACH Instructions:

(Wires must be received 1 business day prior to Due Date) (ACHs must be received 5 business day prior to Due Date)

BOKF, NA ABA 103900036

A/C Name: Wealth Management

A/C #: 600024642

REF: Texas Agency CT - BELV316UT



Corporate Trust Account Invoice Summary

Name of Issue:

Belvedere Municipal Utility District Unlimited Tax Refunding Bonds, Series 2016 \$3,570,000

Belvedere MUD c/o Montoya & Monzingo, LLP P.O. Box 2029 Pflugerville TX 78691

Ref. Number:

BELV916UTR

For questions contact: Anthony Orozco 972-892-9973

DUE DATE 2/1/2024

Principal Outstanding

\$2,645,000.00

Debt Service

Principal Due

\$0.00

Interest Due

\$49,500.00

Total Debt Service Due:

\$49,500.00 🗸

Semi Annual Paying Agent Fee:

\$200.00

TOTAL AMOUNT DUE:

\$49,700.00

Wire payments must be received 1 business day prior to Due Date Check & ACH Payments must be received 5 business days prior to the Due Date

IF REMITTING CHECK PAYMENT, PLEASE RETURN THE BOTTOM SECTION AND RETAIN TOP PORTION FOR YOUR RECORDS.

Name of Issue:

Belvedere Municipal Utility District Unlimited Tax Refunding Bonds, Series 2016 \$3,570,000

Remit Check To:

(Must be received 5 business days prior to Due Date) BOKF, NA Department 41113 PO Box 650020 Dallas, TX 75265

DUE DATE 2/1/2024

| Reference Number: | BELV916UTR |
|-----------------------|-------------|
| Net Amount Due: | \$49,700.00 |
| Current Debt Service: | \$49,500.00 |
| Paying Agent Fee: | \$200.00 |
| Amount Enclosed: | , |

Wire/ACH Instructions:

(Wires must be received 1 business day prior to Due Date) (ACHs must be received 5 business day prior to Due Date) $BOKF,\ NA$

ABA 103900036

A/C Name: Wealth Management

A/C #: 600024642

REF: Texas Agency CT - BELV916UTR



Corporate Trust Account Invoice Summary

Name of Issue:

Belvedere Municipal Utility District Unlimited Tax Park Bonds, Series 2018

Belvedere MUD c/o Montoya & Monzingo, LLP P.O. Box 2029 Pflugerville TX 78691

Ref. Number: BELV218UTP

For questions contact: Anthony Orozco 972-892-9973

DUE DATE 2/1/2024

Principal Outstanding \$945,000.00

Debt Service

Principal Due \$0.00 Interest Due \$14,465.63

Total Debt Service Due :

\$14,465.63

Semi Annual Paying Agent Fee:

\$200.00

TOTAL AMOUNT DUE:

\$14,665.63

Wire payments must be received 1 business day prior to Due Date Check & ACH Payments must be received 5 business days prior to the Due Date

IF REMITTING CHECK PAYMENT, PLEASE RETURN THE BOTTOM SECTION AND RETAIN TOP PORTION FOR YOUR RECORDS.

Name of Issue:

Belvedere Municipal Utility District Unlimited Tax Park Bonds, Series 2018

Remit Check To:

(Must be received 5 business days prior to Due Date) BOKF, NA Department 41113 PO Box 650020 Dallas, TX 75265

DUE DATE 2/1/2024

| Reference Number: | BELV218UTP |
|-----------------------|-------------|
| Net Amount Due: | \$14,665.63 |
| Current Debt Service: | \$14,465.63 |
| Paying Agent Fee: | \$200.00 |
| Amount Enclosed: | |

Wire/ACH Instructions:

(Wires must be received 1 business day prior to Due Date) (ACHs must be received 5 business day prior to Due Date) $BOKF,\ NA$

ABA 103900036

A/C Name: Wealth Management

A/C #: 600024642

REF: Texas Agency CT - BELV218UTP

Invoices Paid Between Board Meetings



INVOICE

Invoice # 1650 Date: 11/17/2023 Due Upon Receipt

The Storm Law Firm PLLC

15511 Hwy 71 W, Suite 110-400 Austin, TX 78738 United States

Jim Koerner

1121

Belvedere Municipal Utility District claims against WTCPUA seeking Temporary Restraining Order and Application for TRO for Trespass and Breach of Amended and Restated Water facilities Lease and Services Agreement

| Date | Attorney | Description | Quantity | Rate | Total |
|------------|----------|--|----------|----------|------------|
| 11/16/2023 | EBS | Telephone call with Jim Koerner from Belvedere MUD and Kim Clifford of Belvedere HOA regarding matter facts and need for Temporary Restraining Order and/or Temporary and Permanent Injunction. | 0.30 | \$375.00 | \$112.50 |
| 11/17/2023 | EBS | Legal research regarding injunctive relief under Tort Claims Act and common law Trespass. Telephone calls with Jim Koerner, Kim Klifford, and Counsel for the Belvidere HOA. Begin drafting Plaintiffs' Original Petition, Application for Temporary Restraining Order, and Application for Injunctive relief. | 4.80 | \$375.00 | \$1,800.00 |
| | | | Sub | total | \$1,912.50 |
| | | | - | Γotal | \$1,912.50 |

Detailed Statement of Account

Paud act 1478

Current Invoice

Invoice Number Due On Amount Due Payments Received Balance Due



Invoice Total

\$2,863.75

Invoice #:

ARIV1009003

Invoice date:

11/16/2023

Project Number: 16654-0900-23

Belvedere Municipal Utility District Jeff Monzingo c/o Montoya & Monzingo 203 N. Railroad Avenue Pflugerville, TX 78660

PLEASE NOTE OUR REMIT INFO

REMIT ADDRESS:

ACH INFORMATION:

Quiddity Engineering, LLC P.O. Box 664080 Dallas, TX 75266-4080 Truist Bank Account #: 76722129

TX 75266-4080 Routing #: 021052053
Please send remittance advice to:

AccountsReceivable@Quiddity.com

Payment Terms: Due upon Receipt

For professional services from 30-Sep-2023 through 27-Oct-2023

16654-0900-23

2023 General Consultation (Belvedere MUD)

16654-0900-23.001 - District Operations

| Role | Hours | Rate | Amount |
|---------------------------|-------|--------|----------|
| Admin II | 0.25 | 95.00 | 23.75 |
| Design Engineer II | 1.25 | 145,00 | 181.25 |
| Professional Engineer III | 2.75 | 225.00 | 618.75 |
| Professional Engineer IV | 8.00 | 255.00 | 2,040.00 |
| Subtotal | 12.25 | | 2,863.75 |

| Invoice subtotal | 2,863.75 |
|------------------|----------|
| Total | 2,863.75 |

Services Include: Storm Water Quality research and letter preparation; coordination with engineering subcommittee and district's attorney regarding storm water quality letter; review of easement for service request; and coordination with engineering subcommittee members regarding the draft drainage guidelines document.

Outstanding invoices

Invoice

Date


Balance

ARIV1007123

10/19/2023

10,388.75

Pand che# 1479 11/28/23



Remit by mail to: P. O. Box 130989

P. O. Box 130989 Dallas, TX 75313-0989

Remit by wire or ACH to:

Bank of America, N.A. Acct # 0180472852 Wire Routing # 026009593 ACH Routing # 111000025

Int'l use only: Swift Code: BOFAUS3N

Federal Tax ID: 75-0764921

Payment due upon receipt. Please include Invoice No. with remittance.

Ref No.: 166267-00001-RBH2

(512)236-2093/sbedinghaus@jw.com

Page 1

Invoice No: 1950300 Invoice Date: 12/08/2023

Belvedere Municipal Utility District Attention: Jim Koerner jimkoerner@ymail.com Austin, TX

Re:

Easement Dispute

FOR LEGAL SERVICES RENDERED and expenses incurred in connection with the above-referenced matter for the period ending November 28, 2023:

INVOICE SUMMARY

| Total Fees | \$36,976.00 |
|---|------------------|
| Less 15.00% Discount | <u>-5,546.40</u> |
| Net Fees | 31,429.60 |
| Total Expenses | 381.02 |
| Total Due This Invoice: | \$31,810.62 |
| AMOUNT DUE FROM Belvedere Municipal Utility District, paying 50.00% | \$15,905.31 |

Paid act 1480 12/11/23

Page 2

Invoice No: 1950300 Invoice Date: 12/08/23

| TIME DET | TAIL: <u>Timekeeper</u> | <u>Hours</u> | <u>Description</u> |
|----------|----------------------------|--------------|---|
| 11/19/23 | R. Harrison | 3.3 | Examine lease, plats, permits, correspondence and background information and assess claims and strategies for TRO and causes of action against Preservation Ranch and WTCPUA; confer with L. Sherman regarding documents and information needed; assess potential defensive arguments from Preservation Ranch and WTCPUA and responses to same. |
| 11/20/23 | R. Harrison | 4.2 | Analysis of immunity grounds and arguments for suing WTCPUA, and potential claims against developer; close review of lease agreement provisions; conference calls with L. Sherman, J. Koerner and K. Milkiewski regarding immunity issues, potential claims and remedies, and timing for TRO relief; outline petition and confer with D. Milios and L. Killeen regarding immunity exceptions and claims and causes of action. |
| 11/20/23 | L. Killeen | 3.4 | Review case file and key documents for use in drafting petition; discuss potential causes of actions; review immunity law in light of same. |
| 11/20/23 | M. Coronado | 1.6 | Research Texas Secretary of State corporate documents of Preservation Ranch and PRLT Partners and any potentially related entities and analysis of same in advance of filing petition. |
| 11/21/23 | R. Harrison | 1.4 | Analyze strategies for causes of action and remedies against developer and PUA; confer with L. Killeen regarding claims, remedies and strategies; confer with L. Sherman, J. Koerner and K. Milkiewicz regarding ongoing work and TRO strategies. |
| 11/21/23 | L. Killeen | 5.3 | Draft petition for temporary restraining order; temporary injunction and permanent injunction; review and draft causes of action for trespass, tortious interference with contract and related causes of action. |
| 11/22/23 | R. Harrison | 4.9 | Edit draft petition and application for injunctive relief; examine lease agreement, plats, CC&Rs, PUA agreement with PRLT and PRLT plans; extensive correspondence with L. Sherman, J. Koerner, K. Milkiewicz and C. Heyer regarding draft complaint, ongoing work on-site, and demand to developer; confer with D. Milios and L. Killeen regarding causes of action and immunity issues. |
| 11/22/23 | L. Killeen | 1.6 | Update draft petition and TRO request in line with B. Harrison comments; draft verifications for use with same. |
| 11/26/23 | R. Harrison | 3.2 | Analysis of causes of action and immunity arguments, client comments and proposed edits, and lease agreement language and potential remedies; confer with D. Milios regarding immunity issues; confer with L. Sherman regarding regulatory and statutory authority for WTCPUA actions; confer with L. Killeen regarding CC&Rs and application against third parties. |
| 11/26/23 | D. Milios | 3.7 | Review draft petition; review and analyze authorities concerning potential claims and immunity issues. |
| 11/26/23 | L. Killeen | 1.8 | Update draft petition and causes of actions; update draft exhibits and prepare same for filing. |

| ference 166267-0 | 0001-RBH2 | | Page 3 | Invoice No: 1950300 Invoice Date: 12/08/23 |
|---------------------|-------------|-------------------|--|--|
| <u>Date</u> | Timekeeper | Hours Description | | tion |
| 11/27/23 | N. Galton | 0.7 | Strategic conference with Breck Harris condemnation claim; Analysis of relate | |
| 11/27/23 | R. Harrison | 3.6 | Examine PUA maps and CIP and confopen questions; analysis of potential cand risks; conference call with K. Milking and L. Sherman regarding claims, supconfer with C. Heier regarding HOA isstrophy trees; revise draft petition to capclients and C. Heier; confer with D. Millicondemnation and takings claims again | laims against PUA and strategies ewicz, J. Koerner, K. Crawford porting documents and strategies sues, special warranty deed and oture comments and edits from ios regarding ultra vires, inverse |
| 11/27/23 | D. Milios | 2.1 | Review authorities concerning availabi in addition to trespass claim; advise Br | |
| 11/27/23 | L. Killeen | 1.3 | Review updated petition and review re ownership of adjacent development. | al property records regarding |
| 11/27/23 | M. Coronado | 0.2 | Review special warranty deed and con clean copy of same in advance of filing | |
| 1/28/23 | R. Harrison | 2.2 | Final revisions to petition and TRO approacher with court clerk for Judge Eiserle emergency setting; update to client teacorrespondence with PRLT counsel M and TRO setting; correspondence and counsel C. Dobson regarding medical and accommodations for same. | oh regarding requested am; conference call and . Baumgartner regarding lawsuit conference call with WTCPUA |
| 1/28/23 | R. Harrison | 1.9 | Conference call with J. Koerner regard at tonight's board meeting and prepara Sherman regarding board meeting; att brief board in executive session. | ations for same; confer with L. |
| 1/28/23 | D. Milios | 2.3 | Continue work on potential claims and potential taking of HOA property. | immunity issues related to PUA's |
| 11/28/23 | L. Killeen | 0.9 | Review updated exhibit package and prinalizing and filing petition. | provide final review before |
| Total Hours 49.6 | | 49.6 | | |
| | | | | |
| Total Fee: | S | | | \$36,976. |
| Less 15 N | 0% Discount | | | <u>-5,546.</u> |

Less 15.00% Discount <u>-5,546.40</u> \$31,429.60 Net Fees

zeference No.:

166267-00001-RBH2

Page 4

Invoice No: 1950300

Invoice Date: 12/08/23

Expenses:

Filing Fee -FileTime Invoice: Submission #81991968, Travis County - District Clerk Civil/Family 381.02

Total Expenses

381.02

Total Due This Invoice

AMOUNT DUE FROM Belvedere Municipal Utility District, paying 50.00%

\$31,810.62

\$15,905.31



BELVEDERE MUD PO BOX 2029 PFLUGERVILLE TX 78691-2029 Page:

Issue Date:

1 of 3

Account Number:

Nov 22, 2023

312935378

Want to stop receiving paper bills and enjoy the convenience of paperless billing? Enroll at att.com/paperless

Managing your AT&T bills, products, and services on the go? It's a snap with myAT&T. Go to att.com/myatt to sign in or sign up.

Total due

\$154.58

AutoPay is scheduled for: Dec 15, 2023

| Account summary | | |
|---------------------------|-----------------------|--------------------|
| Your last bill | \$154.58 -\$154.58 | |
| Payment, Nov 14 - Thank y | | |
| Remaining balance | \$0.00 | |
| | | |
| Service summary | | |
| Service summary Internet | Page 2 | \$86.02 |
| 5170 | Page 2 | \$86.02 \$68.56 |

Total due

\$154.58

AutoPay is scheduled to debit your bank account on Dec 15, 2023

Paid EFT 1416/13 Hecd 11/23/23

Ways to pay and manage your account:







NNNY

Questions? Call 888-554-4732

Monday through Friday, 8 a.m. - 5:30 p.m.

Report an outage: 888-883-3379 Se habla Español gec.coop

AUTOPAY AMOUNT

Member-owned since 1938 nonprofit

Account #: 3001549599

Member Name: **BELVEDERE MUD**

Director District:

Bill Date: 11/29/2023

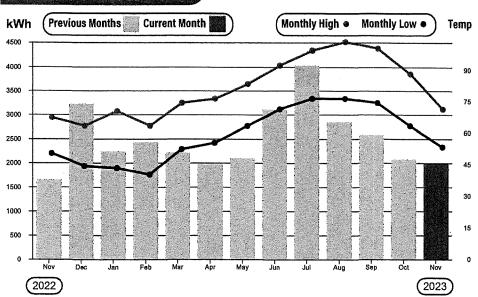
Service Address: 17400 FLAGLER DRIVE

Paid By Bank Draft 12/18/2023

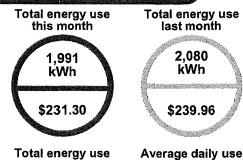
This bill does not reflect payments after 11/29/2023.

Charge detail found on the back of this page.

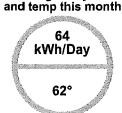
Monthly energy use



Energy comparison







IMPORTANT MEMBER INFORMATION

Winter is coming. Prepare your home for cold weather, and be sure to have your phone number and email on file with PEC for emergency notifications. PEC has worked hard preparing for the arrival of winter, and we want to help you do the same. Learn more at pec.coop/winter.

KEEP THIS STATEMENT FOR YOUR RECORDS
PLEASE DETACH AND RETURN BOTTOM PORTION WITH YOUR PAYMENT - WHEN PAYING IN PERSON BRING ENTIRE STATEMENT

Pedernales Electric Cooperative PO Box 1 • Johnson City, TX 78636 **Bill Date** Account # AutoPay Amount - DO NOT PAY Bank Draft on 12/18/2023

11/29/2023 3001549599 \$231.30

PEC Secure Pay Station barcode

Mail payment to:

Pedernales Electric Cooperative, Inc. PO Box 1 Johnson City, TX 78636-0001

7674 1 AB 0.537 BELVEDERE MUD PO BOX 2029 PFLUGERVILLE TX 78691-2029 7674 C-29





INVOICE

Invoice:

19620

Invoice Date:

12/01/2023

BILL TO

Belvedere Municipal Utility District C/O Montoya & Monzingo, LLP P.O. Box 2029 Pflugerville, TX 78691

Phone:512-251-5668 x25

PROPERTY ADDRESS

Belvedere Municipal Utility District 17400 Flagler Drive Austin, TX 78738

| INVOICE | TERMS | ACCOUNT MANAGER |
|-------------|--------|-----------------|
| 12/01/2023 | Net 30 | Chris Madden |
| DESCRIPTION | | DDICE |

#27510 - Trail Maintenance Contract + HOA / 2024 December 2023 \$4,030.89

Trail Maintenance \$1,021.93

HOA /MUS Contract \$3,008.96

Subtotal:

\$4,030.89 \$0.00

Sales Tax (.00%)
INVOICE TOTAL:

\$4.030.89

Pay This Amount:

\$4,030.89

As of 11/1/2022, per the request of Belvedere MUD and Belvedere HOA, the full amount invoiced to MUD and HOA was split 50/50 between MUD and HOA.

Belvedere MUD is paying \$3,008.96 per month for services performed at Belvedere HOA.

Parda 12/18/13

We now offer ACH payment options. Please visit our portal at https://sunscape.propertyserviceportal.com/ or contact us at AP@Sunscapeaustin.com/ for more information.

Please use the new remittance address listed below when submitting payment:

Sunscape Landscaping • PO Box 423 • Pflugerville, TX 78660

Thank you for your business!!

Page

1/1

TRAVIS CENTRAL APPRAISAL DISTRICT

850 E. Anderson Lane P.O. Box 149012 Austin, TX 78714

| | Invoice Date | Invoice Number |
|---------|--------------|----------------|
| Invoice | 12/1/2023 | 8653 |

Jurisdiction ID: 1K

Belvedere MUD P.O. Box 2029 Pflugerville, TX 78691 You may remit via ACH to Wells Fargo Bank, N.A., account #7556188477, ABA #111900659. Please send ACH remittance information to Lmann@tcadcentral.org.

To submit via wire, please contact the Finance Department.

| Invoice Date | Charge Code | Description | Amount |
|------------------|-------------------|----------------|-----------------|
| 12/1/2023 | Appraisal Revenue | Appraisal Fees | \$989.78 |
| | | | |
| | | | Poud CX#1482 |
| Due Date: 12/31/ | 2023 | d d | Total: \$989.78 |

8653

12/1/2023

| Invoice Date | Charge Code | Description | Amount |
|--------------|-------------------|----------------|----------|
| 12/1/2023 | Appraisal Revenue | Appraisal Fees | \$989.78 |
| | | | |

1K

Belvedere MUD

Total Due:

\$989.78

Due Date:

12/31/2023

Amount Remitted:

Please remit payment at your earliest convenience. Should you have any questions, please contact Leana H. Mann at (512)834-9317 Ext. 405 or by e-mail at Lmann@tcadcentral.org.



Manuela's Cleaning Services

Residentall/Commercial Cleaning

11122 West Cave Blvd Dripping Springs, Texas 78620 Phone: 512-203-2228

Belvedere

Invoice 132

Send payment to:

For:

Manuela's Cleaning Services 11122 West Cave Blvd Dripping Springs, TX 78620 Belvedere Amenity Center Payment is due upon receipt of this invoice

DESCRIPTION

The following cleaning services were performed at the Amenity Center (MUD)on the following dates:

Oct 7

Oct 14

Oct 21

Oct28

Paud CK# 1483 1418/23

Labor -4 Days @ 115.00

Totals: \$460.00

Please make payments to Manuela's Cleaning Services and mail to the address above. If you have any questions concerning this invoice, contact Manuela Bigley @ 512-203-2228, or e-mail at mlbigley1@yahoo.com. Thank you for your prompt payment.



Manuela's Cleaning Services

Residentall/Commercial Cleaning

11122 West Cave Blvd Dripping Springs, Texas 78620 Phone: 512-203-2228

Belvedere

Invoice 133

Send payment to:

For:

Manuela's Cleaning Services 11122 West Cave Blvd Dripping Springs, TX 78620 Belvedere Amenity Center Payment is due upon receipt of this invoice

DESCRIPTION

The following cleaning services were performed at the Amenity Center (MUD)on the following dates:

Nov 4

Nov 11

Nov 18

Nov 35

Paul act 1483 12/18/22

Labor -4 Days @ 115.00

Totals: \$460.00

Please make payments to Manuela's Cleaning Services and mail to the address above. If you have any questions concerning this invoice, contact Manuela Bigley @ 512-203-2228, or e-mail at mlbigley1@yahoo.com. Thank you for your prompt payment.

LYNN SHERMAN

P.O. Box 5605 Austin, TX 78763 • Phone: 512.431.6515 • LSHERMAN@H2OTX.COM

INVOICE

BILL T(): Belvedere Homeowners Association, Inc. c/o Mr. Keith Milkiewicz 1122 Colorado Street Austin, Texas 78701

INVOICE DATE 0001 12/15/2023

Belvedere Municipal Utility District c/o Mr. Jim Koerner 816 Congress Avenue, Suite 1900 Austin, Texas 78701

MATTER: PRLT Partners LLC water infrastructure extension

| DATE: | DESCRIPTION | HRS/QTY | RATE | AMOUNT |
|------------|---|---------|--------|----------|
| 11/17/2023 | correspondence and call with Connie Heyer; review case information forwarded by Connie Heyer; follow-up call with Connie Heyer; continue review of case information forwarded by Connie Heyer; correspondence and forwarding of case information to Breck Harrison; follow-up correspondence re; same; correspondence and call with Keith Milkiewicz; multiple correspondence and calls with Breck Harrison; multiple calls with Jim Koemer; continue review of case materials; conference call with clients and Breck Harrison to discuss Preservation Ranch's utility construction within clients' subdivision; calls and correspondence with Jim Koemer, Kim Clifford, Keith Milkiewicz, Connie Heyer and Breck Harrison | 5:12 | 425.00 | 2,210.00 |
| 11/19/2023 | continue review of materials forwarded by Connie Heyer and clients; forward same to Breck Harrison; multiple correspondence with Breck Harrison re: same | 1:00 | 425.00 | 425.00 |
| 11/20/2023 | extended call with Breck Harrison re: case issues; review immunity cases re: WTCPUA forwarded by Breck Harrison; continue review of materials forwarded by Connie Heyer and clients; review additional information forwarded by Connie Heyer; correspondence with Breck Harrison and Connie Heyer; conference call with clients re: strategy for responding to Preservation Ranch's utility construction within clients' subdivision without authority; follow-up call with Breck Harrison; continue case review and correspondence with Breck Harrison; calls to and with Connie Heyer; correspondence with Connie Heyer re: case matters, including open excavation, tree removal and fence removal; continue case review; further with correspondence with Breck Harrison and Connie Heyer | 4:48 | 425.00 | 2,040.00 |
| 11/21/2023 | call with Jim Koerner; call with US Fish & Wildlife Service field office; correspondence re: gate codes used by Preservation Ranch and security camera footage of entries; review correspondence to Connie Heryer from Bill McLean; correspondence with Breck Harrison re: TRO petition; correspondence from Keith Milkiewicz re: photos of Lot 61 clearing | 0:18 | 425.00 | 127.50 |
| 11/22/2023 | correspondence with Breck Harrison; correspondence from Kim Clifford re: Belvedere's Covenants, Conditions and Restrictions; | 0:30 | 425.00 | 212.50 |

| | call and correspondence with Connie Heyer; review materials forwarded by Connie Heyer; review draft TRO petition forwarded by Breck Harrison | | | |
|------------|---|------|--------|----------|
| 11/24/2023 | correspondence from Kim Clifford re: case issues; correspondence from Jim Koerner re: WTCPUA special board meeting called on 11/28 | 0:06 | 425.00 | 42.50 |
| 11/26/2023 | correspondence with Breck Harrison and clients; call with Breck Harrison; review WTPUA's statutory authority and possible entity specific legislation; review WTPUA's infrastructure/system maps and Capital Improvement Project information; call to Breck Harrison re: same; search for other agreements | 1:48 | 425.00 | 765.00 |
| 11/27/2023 | review current version of TRO and status of comments from legal counsel and clients; correspondence and call with Breck Harrison re: TRO; review WTCPUA system and CIP maps; correspondence with Breck Harrison and client re: status of infrastructure depicted on the foregoing maps; create "to do" list for calls and actions following filing of TRO; correspondence with clients; conference call with Breck Harrison; correspondence from Jim Koerner re: WTCPUA maps and review forwarded attachment; further correspondence with client's re: WTCPUA CIP program and the HPR 1280 pump station; prepare for and participate in conference call with clients; review final draft of TRO pleading; correspondence with Breck Harrison re: same | 2:42 | 425.00 | 1,147.50 |
| 11/28/2023 | team correspondence re: filing of TRO petition; calls with Breck Harrison re: same; forward same to Travis County attorneys office following call and voicemail to Julie Joe (Assistant County Attorney); call to Jim Koerner; correspondence from Breck Harrison re: scheduling of TRO hearing; call from Travis County Attorney's office re: TRO petition forwarded earlier; prepare for and attend Belvedere MUD board meeting (on location) | 4:06 | 425.00 | 1,742.50 |
| 11/28/2023 | travel to Belvedere MUD/HOA meeting (mileage) | 52 | 0.655 | 34.06 |
| 11/29/2023 | call to US Fish and Wildlife Service field office; call from Breck Harrison re: option of a "stand down" until temporary injunction hearing; correspondence with Breck Harrison | 0:12 | 425.00 | 85.00 |
| 11/30/2023 | correspondence with Amy Ybarra (Travis County Attomey's office) re: its approval of matters pertaining to Preservation Ranch; forward same to Breck Harrison and clients; call with Jim Koemer re: identifying and quantifying options for settlement; correspondence re: Rule 11 agreement; review same; correspondence with clients re: amount of outstanding utility bonds; call USFWS field office; call Solicitor General that represents the Austin USFWS field office in Austin; call Breck Harrison re: same; continued correspondence re: outstanding bonds; review last draft of Rule 11 agreement; call and correspondence with Ben Vaccaro (Solicitor General's office) re: USFWS buffer/property; correspondence with Ben Vaccaro forwarding TRO petition; assemble addition information and forward same to Ben Vaccaro; additional case correspondence; correspondence with Connie Heyer re: USFWS | 1:54 | 425.00 | 807.50 |
| 12/05/2023 | extended conference call with clients; begin review of contracts forwarded by clients; calls re: possible engineers to provide expert witness services; call from Breck Harrison re: scheduling | 1:36 | 425.00 | 680.00 |

| 06/2023 | correspondence from clients; correspondence and call from Breck Harrison re: updates; correspondence from Solicitor General's office; call Keith Milkiewicz; forward Solicitor General email to Connie Heyer requesting documents; brief review of documents forwarded by Connie Heyer; review all contracts forwarded by client | 2:42 | 425.00 | 1,147.50 |
|------------|---|------|--------|----------|
| 12/07/2023 | team conference call with Breck Harrison; call to former LCRA personnel; correspondence and call with Breck Harrison re: case issues; extended call with Ben Vaccaro, U.S. Solicitor General's office re: interest(s) of USFWS, if any; conference call with Breck Harrison and call with Jim Koemer re: upcoming Belvedere MUD board meeting; attend Belvedere MUD board meeting (on location) | 5:06 | 425,00 | 2,167.50 |
| 12/07/2023 | travel to Belvedere MUD meeting (mileage) | 52 | 0.655 | 34.06 |
| 12/08/2023 | email from Jim Koemer re: Dennis Lozano; email from Kim Cifford re: recovery of attorneys fees; email from Breck Harrison explaining governmental immunity and ultra vires acts; call from Jim Koemer; calls to engineering firms re: possible service as expert witness; call with Breck Harrison; calls with Dennis Lozano; call Jim Koemer; call with Breck Harrison re: updates; call Jim Koemer | 1:48 | 425.00 | 765.00 |
| 12/11/2023 | email from Breck Harrison re: meeting with PRLT, WTCPUA and their engineers to discuss possible solutions; call Dennis Lozano; call Don Rauschuber; calls with Breck Harrison; extended video conference call with Don Rauschuber to discuss existing infrastructure, infrastructure proposed by Preservation Ranch, related issues and possible solutions | 1:48 | 425.00 | 765.00 |
| 12/12/2023 | conference call with Jim Koerner; conference call with Breck Harrison; call with Don Rauschuber; call from Jim Koerner; call from Dennis Lozano; call Jim Koerner; call Dennis Lozano; conference call with Breck Harrison; calls with Don Rauschuber re: case issues; research WTCPUA's non-standard service agreement with PRLT Partners, LLC and/or Preservation Ranch and WTPCUA board actions related thereto | 2:24 | 425.00 | 1,020.00 |
| 12/13/2023 | forward information to Don Rauschuber re: WTCPUA approval of non-standard water services agreement for PRLT Partners; forward same to Breck Harrison noting that PRLT's service is contingent upon additional facilities have to be constructed on Hamilton Pool Road and other notable conditions; conference call with Don Rauschuber; call with Breck Harrison; work with Don Rauschuber re: preparation for video conference with engineers for PRLT and WTCPUA; video conference with PRLT, WTCPUA and their engineers; follow-up conference calls with Don Rauschuber; call with with Breck Harrison to update him on video conference with PRLT and WTCPUA; another conference call with Don Rauschuber re: preparation for upcoming meeting of attorneys; call with Jim Koerner; meeting with attorneys for PRLT and WTCPUA; call with Don Rauschuber to update him on results of same; report results of same to clients; correspondence with Kim Clifford and Jim Koerner re: payments for and ownership of 16-inch water line in Belvedere; correspondence with Breck Harrison re: information forwarded by Connie Heyer and the 16-inch water line in Belvedere | 7:48 | 425.00 | 3,315.00 |

14/2023

update email from Breck Harrison that he received from PRLT's legal counsel; conference calls and correspondence with Breck Harrison and Don Rauschuber re: next steps; correspondence with Breck Harrison re: dates for temporary injunction hearing; email from Breck Harrison re: feedback he is getting from PRLT's legal counsel; correspondence with clients

1:18 425.00

552.50

BALANCE DUE \$20,085.62

50% HOA = \$10,042.81 50% district = \$10,042.81

Pand CKH1484



BELVEDERE MUD PO BOX 2029 PFLUGERVILLE TX 78691-2029

Page: Issue Date: Account Number: 1 of 3 Dec 22, 2023 312935378

Managing your AT&T bills, products, and services on the go? It's a snap with myAT&T. Go to att.com/myatt to sign in or sign up.

Total due

\$154.58
AutoPay is scheduled for:

Jan 13, 2024

Account summary

Your last bill \$154.58

Payment, Dec 15 - Thank you! -\$154.58

Remaining balance \$0.00

Service summary

Internet Page 2 \$86.02

Phone *Page 2* \$68.56

Total services \$154.58

Total due \$154.58

AutoPay is scheduled to debit your bank account on Jan 13, 2024

Paid EFT 113/24 Recol 1/1/24

Ways to pay and manage your account:

myAT&T app iPhone and Android att.com/pay

Ordering, billing or support 800.321.2000 TTY: 800.651.5111

ABC Bank Statements

TexPool Statements



Drawer 9 Wolfforth, Texas 79382-0009

www.theabcbank.com

3691403

Belvedere Municipal Utility District General Funds PO Box 2029 Pflugerville TX 78691 

* Please help us keep your contact information updated. In the event of fraud or other related issues, it is important for us to be able to contact you. *

Checking Account

Account Title: Belvedere Municipal Utility District General Funds

| Business Checking Publi | | Enclosures/Images | 5 |
|-------------------------|-----------------------|----------------------------|---------------|
| Account Number | XXXXXXXXXXXX | Statement Dates 12/01/23 | thru 12/31/23 |
| Previous Balance | 30,089.77 | Days in the Statement Peri | od 31 |
| 17 Deposits/Credits | 242,867.89 | Average Ledger Balance | 110,618.01 |
| 7 Checks/Debits | 22,101.21 | Average Collected | 110,160.22 |
| Service Charge Amount | .00 | _ | |
| Interest Paid | .00 | | |
| Current Balance | 250,856.45 N ~ | | |

| | Total For This Period | Total Year-to-Date |
|--------------------|--------------------------|-----------------------|
| Overdraft Fees | \$.00 | \$.00 |
| Returned Item Fees | \$.00 | \$30.00 |

Deposits and Other Credits

| Date | Description | | Amount |
|-------|-------------|-------------|----------|
| 12/01 | PPD . | F746000192 | 4,504.39 |
| | CONS PAY | PT CLEARING | · |
| 12/04 | PPD | F746000192 | 4,124.03 |
| | CONS PAY | PT CLEARING | • |
| 12/05 | PPD | F746000192 | 6,638.62 |
| | CONS PAY | PT CLEARING | • |





Date 12/29/23 Primary Account XXXXXXXXXXX

Page



Belvedere Municipal Utility District General Funds PO Box 2029 Pflugerville TX 78691

Business Checking Public Funds

Deposits and Other Credits

| • • • • • • • • • • • • • • • • • • • | <u> </u> | | | |
|---------------------------------------|-------------|-----------------|--------|---|
| Date | Description | | | Amount |
| 12/07 | PPD | F746000192 | | 3,115.02 |
| | CONS PAY | PT CLEARING | | · |
| 12/08 | PPD | F746000192 | | 45.89 |
| | CONS PAY | PT CLEARING | | |
| 12/12 | PPD | F746000192 | | 10,102.34 |
| | CONS PAY | PT CLEARING | | , |
| 12/13 | PPD | F746000192 | | 2,248.35 |
| | CONS PAY | PT CLEARING | | _,_,_, |
| 12/13 | Deposit | | • | 7,195.70 |
| 12/14 | PPD | F746000192 | | 4,701.67 |
| | CONS PAY | PT CLEARING | | ,,,,,,,,,,,,,,,,,,,,,,,,,,,,,,,,,,,,,,, |
| 12/15 | PPD | F746000192 | | 9,912.34 |
| | CONS PAY | PT CLEARING | | -, |
| 12/19 | PPD | F746000192 | * | 14,424.76 |
| | CONS PAY | PT CLEARING | | , |
| 12/20 | PPD | F746000192 | | 4,641.92 |
| | CONS PAY | PT CLEARING | | ,,,,,,,,,,,,,,,,,,,,,,,,,,,,,,,,,,,,,,, |
| 12/21 | PPD | F746000192 | | 103,606.99 |
| | CONS PAY | PT CLEARING | | ,,,,,,,,,,,,,,,,,,,,,,,,,,,,,,,,,,,, |
| 12/22 | PPD | F746000192 | | 7,367.76 |
| | CONS PAY | PT CLEARING | | • |
| 12/27 | PPD | F746000192 | | 23,571.31 |
| | CONS PAY | PT CLEARING | | • |
| 12/28 | PPD | F746000192 | | 22,795.35 |
| | CONS PAY | PT CLEARING | | , |
| 12/29 | PPD | F746000192 | | 13,871.45 |
| | CONS PAY | PT CLEARING | | , |
| | | | | |
| | | | | |
| | | | | |
| | | | Debits | |
| Date | Description | | | Amount |
| 12/08 | PPD | 0000358635 | | 113.77- |
| | SPECTRUM | SPECTRUM | | |
| 12/18 | PPD | 9864031004 | | 154.58- |
| | Payment | ATT | | |
| 12/19 | CCD | 2740828412 | | 231.30- |
| | ELEC_BILL | Pedernales_Elec | | - · · · - - |
| | | | | |



Belvedere Municipal Utility District General Funds PO Box 2029 Pflugerville TX 78691

Business Checking Public Funds

xxxxxxxxxxxx (Continued)

Debits

Description 3001549599 Date

Amount

Checks

| 920.00 12/12 | 1479 | 2,863.75 15,905.31 |
|--------------|--------------|-----------------------|
| | 920.00 12/12 | 3_000 |

| Daily Balance I | Information | | | |
|--|---|----------------|--|--|
| Date 12/01 12/04 12/05 12/07 12/08 12/11 | Balance 34,594.16 38,718.19 43,444.31 46,559.33 46,491.45 45,571.45 | 12/15 12/18 | Balance Date 52,810.04 12/20 62,254.09 12/21 66,955.76 12/22 76,868.10 12/27 60,808.21 12/28 75,001.67 12/29 | Balance 79,643.59 183,250.58 190,618.34 214,189.65 236,985.00 250,856.45 |

End Of Statement



Drawer 9 Wolfforth, Texas 79382-0009

www.theabcbank.com

3675297

Belvedere Municipal Utility District Operating Money Market PO Box 2029 Pflugerville TX 78691 * Please help us keep your contact information updated. In the event of fraud or other related issues, it is important for us to be able to contact you. *

Checking Account

Account Title: Belvedere Municipal Utility District
Operating Money Market

| Money Market Public Fund | | Enclosures/Images | 11/20/22 |
|--------------------------|------------|-------------------------------|------------|
| Account Number XXX | XXXXXXXXXX | Statement Dates 11/01/23 thr | u 11/30/23 |
| Previous Balance | 5,830.63 | Days in the Statement Period | 30 |
| 1 Deposits/Credits | 55,000.00 | Average Ledger Balance | 16,827.13 |
| 2 Checks/Debits | 55,005.00 | Average Collected | 16,827.13 |
| Service Charge Amount | .00 | Interest Earned | 34.58 |
| Interest Paid | 34.58 | Annual Percentage Yield Earne | d 2.53% |
| Current Balance | 5,860.21 | 2023 Interest Paid | 587.83 |

| _ | Applications of | | | | Alegania and | | V-150 |
|---|-----------------|--------|--------|------|--------------|-----|-------|
| | epos | ite o | nd | Otho | 1.0 | rod | itc |
| | GUUG | illo o | IIIU I | ひいに | | ıcu | ILO. |

| Date | Description | | Amount |
|-------|----------------------|--------|-----------|
| 11/10 | Wire Transfer Credit | | 55,000.00 |
| 11/30 | Interest Deposit | | 34.58 |
| Date | Description | Debits | Amount |
| 11/10 | Wire Transfer Fee | | 5 . 00- |

Checks
Date Check No. Amount
11/16 55,000.00





Date 11/30/23 Primary Account XXXXXXXXXXXX

Page

Belvedere Municipal Utility District Operating Money Market PO Box 2029 Pflugerville TX 78691

Money Market Public Fund

XXXXXXXXXXXXXX

(Continued)

Daily Balance Information

| | | | | | | | ance | |
|------|--|--|-----|--|--|-----|------|--|
| Date | | | e | | | | | |
| | | | | | | | | |
| | | | | | | | | |
| | | | | | | | | |
| | | | | | | | | |
| | | | | | | | | |
| | | | | | | | | |
| 1/01 | | | 3 1 | | | 5.8 | | |
| | | | | | | | | |
| | | | | | | | | |
| | | | | | | | | |
| | | | 31 | | | 5.8 | | |
| 1/10 | | | | | | | | |
| | | | | | | | | |
| | | | | | | | | |
| | | | | | | | | |
| | | | | | | | | |
| | | | | | | | | |

INTEREST RATE SUMMARY

Date 10/31

Rate 2.500000%

End Of Statement





Drawer 9 Wolfforth, Texas 79382-0009

www.theabcbank.com

3690538

Belvedere Municipal Utility District Operating Money Market PO Box 2029 Pflugerville TX 78691 

* Please help us keep your contact information updated. In the event of fraud or other related issues, it is important for us to be able to contact you. *

Checking Account

Account Title: Belvedere Municipal Utility District
Operating Money Market

| Money Market Public Fun | d | Enclosures/Images | 0 |
|-------------------------|--------------|--------------------------------|----------|
| Account Number | XXXXXXXXXXXX | Statement Dates 12/01/23 thru | 12/31/23 |
| Previous Balance | 5,860.21 | Days in the Statement Period | 31 |
| Deposits/Credits | .00 | Average Ledger Balance | 5,860.21 |
| Checks/Debits | .00 | Average Collected | 5,860.21 |
| Service Charge Amount | | Interest Earned | 12.44 |
| Interest Paid | | Annual Percentage Yield Earned | 2.53% |
| Current Balance | 5,872.65 M | 2023 Interest Paid | 600.27 |

Deposits and Other Credits

Date

Description

12/31

Interest Deposit

Amount 12.44

Daily Balance Information

Date 12/01

Balance 5,860.21

Date 12/31


Balance 5,872.65

INTEREST RATE SUMMARY

Date 11/30

Rate 2.500000%

End Of Statement





Drawer 9 Wolfforth, Texas 79382-0009

www.theabcbank.com

3674418

Belvedere Municipal Utility District Debt Services PO Box 2029 Pflugerville TX 78691

Date 11/30/23 Page Primary Account XXXXXXXXXXXX

* Please help us keep your contact information updated. In the event of fraud or other related issues, it is important for us to be able to contact you. *

Checking Account

Account Title: Belvedere Municipal Utility District Debt Services

| Money Market Public Fun | d | Enclosures/Images | 0 |
|-------------------------|-------------|--------------------------------|-----------|
| Account Number | XXXXXXXXXXX | Statement Dates 11/01/23 thru | 11/30/23 |
| Previous Balance | 53,063.94 | Days in the Statement Period | 30 |
| Deposits/Credits | .00 | Average Ledger Balance | 53,063.94 |
| Checks/Debits | .00 | Average Collected | 53,063.94 |
| Service Charge Amount | .00 | Interest Earned | 109.04 |
| Interest Paid | 109.04 | Annual Percentage Yield Earned | 2.53% |
| Current Balance | 53,172.98 | 2023 Interest Paid | 4,502.61 |

Deposits and Other Credits

Date

Description

11/30

Interest Deposit

Amount 109.04

Daily Balance Information

Date 11/01

Balance 53,063.94

Date 11/30

Balance 53,172.98

INTEREST RATE SUMMARY

Date 10/31

Rate 2.500000%

End Of Statement



Agenda Item No. 6

Discuss, consider, and take action to approve the audit for the period ending September 30, 2023.

WEST, DAVIS & COMPANY

A LIMITED LIABILITY PARTNERSHIP

December 31, 2023

To the Board of Directors of the Belvedere Municipal Utility District

We have audited the September 30, 2023, financial statements of the Belvedere Municipal Utility District (the "District") and have issued our report thereon dated December 31, 2023. Professional standards require that we provide you with information about our responsibilities under generally accepted auditing standards, as well as certain information related to the planned scope and timing of our audit. We will be pleased to discuss the contents of this letter or any related questions of the District Board members at your convenience.

RESPONSIBILITY OF INDEPENDENT ACCOUNTANTS

Our responsibility under auditing standards generally accepted in the United States of America is to express an opinion on the financial statements of the District based on our audit. In carrying out this responsibility, we assessed the risk that the financial statements may contain a material misstatement, either intentional or unintentional, and designed and conducted an audit to provide reasonable, but not absolute, assurance of detecting misstatements that are material to the financial statements. We have completed the audit of the District's financial statements in accordance with government auditing standards generally accepted in the United States of America.

REPORT ISSUED ON 2023 AUDIT

We have issued our report, dated December 31, 2023, on the September 30, 2023, financial statements of the District. Our report is unqualified as to scope and accounting.

INTERNAL ACCOUNTING CONTROL

We considered the internal control structure in order to gain a basic understanding of the internal control policies and procedures in order to design an effective and efficient audit approach, not for the purpose of providing assurance on the internal control structure.

ACCOUNTING PRINCIPLES

Management employed appropriate accounting principles as described in Note A to the financial statements and made all required disclosures in the financial statements. We noted no transactions entered into by the District during the year that were both significant and unusual, and of which, under professional standards, we are required to inform you, or transactions for which there is a lack of authoritative guidance or consensus.

Telephone 512.922.8809 • Facsimile 512.340.0333

To the Board of Directors of the Belvedere Municipal Utility District Page 2

MANAGEMENT COOPERATION

We were given full access to accounting records, supporting documents and other information that we requested.

MANAGEMENT JUDGMENTS AND ACCOUNTING ESTIMATES

Significant judgments or estimates included in the financial statements are estimates of asset useful lives, depreciation expense, and certain liabilities including accrued expenses.

SIGNIFICANT AUDIT ADJUSTMENTS

We made no significant adjustments. No significant unadjusted differences existed at the end of the year.

MAJOR ISSUES DISCUSSED WITH MANAGEMENT PRIOR TO RETENTION

There were no major issues discussed with management prior to our retention regarding the application of accounting principles and auditing standards.

DISAGREEMENTS WITH MANAGEMENT

We had no disagreements with management of the District regarding the application of accounting principles, the scope of our audit, disclosures to be included in the financial statements or the wording of our report on the financial statements.

CONSULTATION WITH OTHER ACCOUNTANTS

Management informed us that there were no consultations with other independent accountants regarding the application of accounting or auditing matters during the year.

DIFFICULTIES ENCOUNTERED IN PERFORMING THE AUDIT

None.

This information is intended solely for the use of the District Board and should not be used for any other purpose. This restriction is not intended to limit the distribution of this report, which is a matter of public record.

Very truly yours,

West, Buis . Company

FINANCIAL STATEMENTS, SUPPLEMENTAL INFORMATION AND INDEPENDENT AUDITOR'S REPORT

FOR THE YEAR ENDED SEPTEMBER 30, 2023

WEST, DAVIS & COMPANY, LLP

Certified Public Accountants

Austin, Texas

Annual Financial Report For the Year Ended September 30, 2023

ANNUAL FILING AFFIDAVIT

| THE STATE OF TEXAS } |
|---|
| COUNTY OF TRAVIS } |
| I, James Koerner, President of the Belvedere Municipal Utility District hereby swear, or affirm, that |
| the district named above has reviewed and approved at a meeting of the Board of Directors of the |
| District on the 16th day of January 2024, its annual audit report for the fiscal year ended September |
| 30, 2023, and that copies of the annual report have been filed in the district office, located at 816 |
| Congress, Suite 1900, Austin, Texas. |
| The annual filing affidavit and the attached copy of the annual audit report are being submitted to the |
| Texas Commission on Environmental Quality in satisfaction of all annual filing requirements within |
| Section 49.194 of the Texas Water Code. |
| Date: January 16, 2024 By: |
| Sworn to and subscribed to before me this 16th day of January 2024. |
| Notary: |
| (Seal) |
| My Commission expires on:,, Notary Public in and for the State of Texas. |

Annual Financial Report For the Year Ended September 30, 2023

TABLE OF CONTENTS

| <u>Page</u> |
|---|
| FINANCIAL SECTION |
| Independent Auditor's Report on Financial Statements |
| Management's Discussion & Analysis (Required Supplementary Information) |
| Basic Financial Statements |
| Government-wide Financial Statements: |
| Statement of Net Assets and Reconciliation to Governmental Funds Balance Sheet |
| Revenues, Expenditures, and Changes in Fund Balances of Governmental Funds |
| Notes to the Financial Statements |
| Budgetary Comparison Schedule – General Fund30 |
| TEXAS COMMISSION ON ENVIRONMENTAL QUALITY SUPPLEMENTARY INFORMATION |
| Index of Supplemental Schedules Required by the Texas Commission on Environmental Quality |
| Supplemental Schedules |
| OTHER INFORMATION |
| Principal Taxpayers |
| Assessed Value by Classification |



West, Davis & Company

A LIMITED LIABILITY PARTNERSHIP

Independent Auditor's Report

Board of Directors Belvedere Municipal Utility District Austin, Texas

We have audited the accompanying financial statements of the governmental activities and each major fund of Belvedere Municipal Utility District (the District) as of and for the year ended September 30, 2023, and the related notes to the financial statements, which collectively comprise the District's basic financial statements as listed in the table of contents.

Opinions

In our opinion the financial statements referred to above present fairly, in all material respects, the financial position of the governmental activities and each major fund of the District as of September 30, 2023, and the changes in financial position for the year then ended in accordance with accounting principles generally accepted in the United States of America.

Basis for Opinions

We conducted our audit in accordance with auditing standards generally accepted in the United States of America. Our responsibilities under those standards are further described in the Auditor's Responsibilities for the Audit of the Financial Statements section of our report. We are required to be independent of the District and to meet our other ethical responsibilities, in accordance with the relevant ethical requirements relating to our audit. We believe that the audit evidence we have obtained is sufficient and appropriate to provide a basis for our audit opinions.

Responsibilities of Management for the Financial Statements

Management is responsible for the preparation and fair presentation of these financial statements in accordance with accounting principles generally accepted in the United States of America, and for the design, implementation, and maintenance of internal control relevant to the preparation and fair presentation of financial statements that are free from material misstatement, whether due to fraud or error.

In preparing the financial statements, management is required to evaluate whether there are conditions or events, considered in the aggregate, that raise substantial doubt about the District's ability to continue as a going concern for twelve months beyond the financial statement date, including any currently known information that may raise substantial doubt shortly thereafter.

Auditor's Responsibilities for the Audit of the Financial Statements

Our objectives are to obtain reasonable assurance about whether the financial statements as a whole are free from material misstatement, whether due to fraud or error, and to issue an auditor's report that includes our opinions. Reasonable assurance is a high level of assurance but is not absolute assurance and therefore is not a guarantee that an audit conducted in accordance with generally accepted auditing standards will always detect a material misstatement when it exists. The risk of not detecting a material misstatement resulting from fraud is higher than for one resulting from error, as fraud may involve collusion, forgery, intentional omissions, misrepresentations, or the override of internal control. Misstatements are considered material if there is a substantial likelihood that, individually or in the aggregate, they would influence the judgment made by a reasonable user based on the financial statements.

In performing an audit in accordance with generally accepted auditing standards, we:

- Exercise professional judgment and maintain professional skepticism throughout the audit.
- Identify and assess the risks of material misstatement of the financial statements, whether due to fraud or error, and design and perform audit procedures responsive to those risks. Such procedures include examining, on a test basis, evidence regarding the amounts and disclosures in the financial statements.
- Obtain an understanding of internal control relevant to the audit in order to design audit procedures that are appropriate in the circumstances, but not for the purpose of expressing an opinion on the effectiveness of the District's internal control. Accordingly, no such opinion is expressed.
- Evaluate the appropriateness of accounting policies used and the reasonableness of significant accounting estimates made by management, as well as evaluate the overall presentation of the financial statements.
- Conclude whether, in our judgment, there are conditions or events, considered in the aggregate, that raise substantial doubt about the District's ability to continue as a going concern for a reasonable period of time.

We are required to communicate with those charged with governance regarding, among other matters, the planned scope and timing of the audit, significant audit findings, and certain internal control-related matters that we identified during the audit.

Required Supplementary Information

Accounting principles generally accepted in the United States of America require that the management's discussion and analysis and the budgetary comparison information be presented to supplement the basic financial statements. Such information is the responsibility of management

and, although not a part of the basic financial statements, is required by the Governmental Accounting Standards Board, who considers it to be an essential part of financial reporting for placing the basic financial statements in an appropriate operational, economic, or historical context. We have applied certain limited procedures to the required supplementary information in accordance with auditing standards generally accepted in the United States of America, which consisted of inquiries of management about the methods of preparing the information and comparing the information for consistency with management's responses to our inquiries, the basic financial statements, and other knowledge we obtained during our audit of the basic financial statements. We do not express an opinion or provide any assurance on the information because the limited procedures do not provide us with sufficient evidence to express an opinion or provide any assurance.

Supplementary Information

Our audit was conducted for the purpose of forming opinions on the financial statements that collectively comprise the District's basic financial statements. The Texas Commission on Environmental Quality required supplemental schedules are presented for purposes of additional analysis and are not a required part of the basic financial statements. Such information is the responsibility of management and was derived from and relates directly to the underlying accounting and other records used to prepare the basic financial statements. The information has been subjected to the auditing procedures applied in the audit of the basic financial statements and certain additional procedures, including comparing and reconciling such information directly to the underlying accounting and other records used to prepare the basic financial statements or to the basic financial statements themselves, and other additional procedures in accordance with auditing standards generally accepted in the United States of America. In our opinion, the Texas Commission on Environmental Quality required supplemental schedules are fairly stated, in all material respects, in relation to the basic financial statements as a whole.

Other Information

Management is responsible for the other information included in the annual report. The other information comprises the property tax assessed value information but does not include the basic financial statements and our auditor's report thereon. Our opinions on the basic financial statements do not cover the other information, and we do not express an opinion or any form of assurance thereon.

In connection with our audit of the basic financial statements, our responsibility is to read the other information and consider whether a material inconsistency exists between the other information and the basic financial statements, or the other information otherwise appears to be materially misstated. If, based on the work performed, we conclude that an uncorrected material misstatement of the other information exists, we are required to describe it in our report.

Austin, Texas December 31, 2023

Management Discussion and Analysis For the Year Ended September 30, 2023

In accordance with Governmental Accounting Standards Board Statement 34 ("GASB 34"), the management of Belvedere Municipal Utility District (the "District") offers the following discussion and analysis to provide an overview of the District's financial activities for the year ended September 30, 2023. Since this information is designed to focus on current year's activities, resulting changes, and currently known facts, it should be read in conjunction with the District's financial statements that follow.

FINANCIAL HIGHLIGHTS

- **General Fund:** The unassigned fund balance at the end of the year was \$380 thousand, which was a decrease of \$82 thousand from the end of the previous year end. Revenue increased from \$224 thousand in the previous fiscal year to \$268 thousand in the current fiscal year primarily due to higher property tax valuation rates.
- **Debt Service Fund:** The fund balance restricted for debt service increased from \$236 thousand at the end of the previous fiscal year to \$237 thousand at the end of the current fiscal year which was consistent with designated debt service property tax collections necessary to cover principal and interest payments due on bonds payable. Tax revenue decreased from \$458 thousand to \$455 thousand over the previous fiscal year and debt service payments increased from the prior year. The District made bond principal payments of \$305 thousand and bond interest payments of \$161 thousand during the fiscal year.
- Governmental Activities: On a Government-wide basis for governmental activities, the District had revenues in excess of expenses of approximately \$126 thousand. Net position increased from \$500 thousand to \$626 thousand. This increase is primarily due to bond principal payments not being expensed on the full accrual basis of accounting used in the statement of activities presentation.

OVERVIEW OF THE DISTRICT

Belvedere Municipal Utility District (the District), a political subdivision of the State of Texas, was created by an order of the Texas Commission on Environmental Quality (TCEQ) on November 30, 2005 under Article XVI Section 59 of the Texas Constitution and operates pursuant to Chapters 49 and 54 of the Texas Water Code, as amended, and other general statutes of Texas applicable to municipal utility districts. The District was created and organized for the purpose of constructing water and drainage facilities and providing water services to residential and commercial establishments within the District and solid waste collection services. The District is also authorized to provide recreational facilities. The District is located entirely within Travis County.

Management Discussion and Analysis For the Year Ended September 30, 2023

USING THIS ANNUAL REPORT

The District's reporting is comprised of five parts:

- Management's Discussion and Analysis (this section)
- Basic Financial Statements
 - Statement of Net Position and Reconciliation to Governmental Funds Balance Sheet
 - Statement of Activities and Reconciliation to Statement of Revenues, Expenditures, and Changes in Fund Balances of Governmental Funds
- Notes to the Financial Statements
- Required Supplementary Information
- Texas Supplementary Information (required by the Texas Commission on Environmental Quality)

The Government-wide statements are reported using the flow of economic resources measurement focus and the full accrual basis of accounting. The Governmental Fund financial statements are reported using the current financial resources measurement focus and the modified accrual basis of accounting.

For purposes of GASB 34, the District is considered a special purpose government. This allows the District to present the newly required fund and government-wide statements in a single schedule. The requirement for fund financial statements that are prepared on the modified accrual basis of accounting is met with the "Governmental Funds Total" column. An adjustment column includes those entries needed to convert to the full accrual basis government-wide statements. Government-wide statements are comprised of the Statement of Net Position and the Statement of Activities.

OVERVIEW OF THE BASIC FINANCIAL STATEMENTS

The Statement of Net Position and Governmental Funds Balance Sheet includes a column (titled "Governmental Funds Total") that represents a balance sheet prepared using the modified accrual basis of accounting. The adjustments column converts those balances to a balance sheet that more closely reflects a private-sector business. Over time, increases or decreases in the District's net assets will indicate financial health.

The Statement of Activities and Governmental Funds Revenues, Expenditures, and Changes in Fund Balances includes a column (titled "Governmental Funds Total") that derives the change in fund balances resulting from current year revenues, expenditures, and other financing sources or uses. These amounts are prepared using the modified accrual basis of accounting. The adjustments column converts those activities to full accrual, a basis that more closely represents the income statement of a private-sector business.

Management Discussion and Analysis For the Year Ended September 30, 2023

The Notes to the Financial Statements provide additional information that is essential to a full understanding of the information presented in the *Statement of Net Position and Governmental Funds Balance Sheet* and the *Statement of Activities and Governmental Funds Revenues, Expenditures, and Changes in Fund Balances*.

The Required Supplementary Information presents a comparison statement between the District's adopted budget and its actual results.

FINANCIAL ANALYSIS OF THE DISTRICT AS A WHOLE

Summary Statement of Net Position

| | Governmental Activities | | | | | | |
|----------------------------------|-------------------------|---------|------|---------|------|--------|--|
| | | (in the | | | | | |
| | Sept | ember | Sep | otember | Inc | rease | |
| • | 20 |)23 | 2022 | | (Dec | rease) | |
| Current and Other Assets | \$ | 657 | \$ | 760 | \$ | (103) | |
| Capital and Non-Current Assets | | 4,440 | | 4,547 | | (107) | |
| Total Assets | | 5,097 | | 5,307 | | (210) | |
| | | | \ ~ | | | | |
| Current Liabilities | | 376 | | 392 | | (16) | |
| Long-Term Liabilities | | 4,095 | | 4,415 | | (320) | |
| Total Liabilities | | 4,471 | | 4,807 | | (336) | |
| | | | | | | | |
| Net Investment in Capital Assets | | - | | (200) | | 200 | |
| Restricted | | 242 | | 236 | | 6 | |
| Unrestricted | | 384 | | 464 | | (80) | |
| Total Net Position | \$ | 626 | \$ | 500 | \$ | 126 | |

The District's total assets were approximately \$5.1 million as of September 30, 2023. Of this amount, approximately \$647 thousand is accounted for by cash and short-term investments. The District had outstanding liabilities of approximately \$4.5 million. The District's unrestricted net assets, which can be used to finance day to day operations, totaled \$384 thousand.

Management Discussion and Analysis For the Year Ended September 30, 2023

Governmental Activities

Summary Statement of Activities

| | (in thousands) | | | | | |
|----------------------------|----------------|-----|-----|-----|--------|-------|
| | | | | | Incre | ase |
| | 2023 | | 202 | 22 | (Decre | ease) |
| Property Taxes | \$ | 707 | \$ | 669 | \$ | 38 |
| Reimbursements | | 2 | | 2 | | - |
| Interest | | 35 | | 5 | | 30 |
| Total Revenues | | 744 | | 676 | | 68 |
| | | | | | | |
| Solid Waste Disposal | | 56 | | 51 | | 5 |
| Operations and Maintenance | | 133 | | 109 | | 24 |
| Other | | 162 | | 112 | | 50 |
| Debt Service | | 160 | | 169 | | (9) |
| Depreciation | | 107 | | 107 | | |
| Total Expenses | | 618 | | 548 | | 70 |

 Change in Net Assets
 126
 128
 (2)

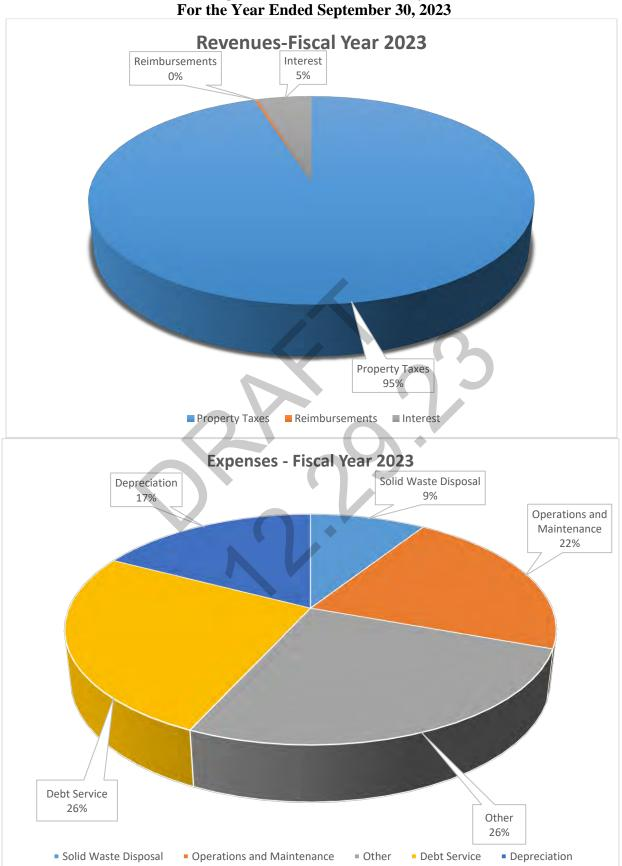
 Beginning Net Assets
 500
 372
 128

 Ending Net Assets
 \$ 626
 \$ 500
 \$ 126

Other Financing Sources (Uses)

Revenue was approximately \$744 thousand for the year ended September 30, 2023. Expenses and Other Financing Uses were approximately \$618 thousand for the year ended September 30, 2023. Net position increased about \$126 thousand primarily due to bond principal payments not being expensed on the full accrual basis of accounting used in the statement of activities presentation. The following charts summarize the sources of revenue and areas of expenses.

Management Discussion and Analysis For the Year Ended September 30, 2023



Management Discussion and Analysis For the Year Ended September 30, 2023

FINANCIAL ANALYSIS OF THE DISTRICT'S FUND LEVEL STATEMENTS

In comparison to the Government-wide statements, the Fund-level statements focus on the key funds of the District. The District uses fund accounting to ensure and demonstrate compliance with finance-related legal requirements.

The District reports the following types of Governmental funds: General Fund, Debt Service Fund and Capital Projects Fund. The focus of the District's Governmental funds is to provide information on near-term inflows, outflows, and available resources. Such information is useful in assessing the District's financing requirements. In particular, unassigned fund balance may serve as a useful measure of a government's net resources available at the end of the fiscal year.

Summary Balance Sheet

| | Governmen (in thou | | |
|--|-----------------------|---------------|------------|
| | September | September | Increase |
| | 2023 | 2022 | (Decrease) |
| Cash and Investments | \$ 647 | \$ 758 | \$ (111) |
| Accounts Receivable | 8 | - | 8 |
| Prepaid Expenses | 2 | 2 | |
| Total Assets | 657 | 760 | (103) |
| | | | |
| Accounts Payable | 30 | 60 | (30) |
| Deferred Inflow-Property Taxes | 8 | | 8 |
| Total Liabilities | 38 | 60 | (22) |
| | | | |
| Nonspendable | 2 | 2 | - |
| Restricted for Debt Service | 237 | 236 | 1 |
| Assigned for Reserve | - | - | - |
| Unassigned | 380 | 462 | (82) |
| Total Fund Balances | 619 | 700 | (81) |
| | | ф = сс | h (40C) |
| Total Liabilities and Fund Balances | <u>\$ 657</u> | <u>\$ 760</u> | \$ (103) |

Management Discussion and Analysis For the Year Ended September 30, 2023

The General Operating Fund, which pays for daily operating expenses, has an unassigned balance of \$380 thousand at the end of the current fiscal year. This is a decrease of \$82 thousand from the prior fiscal year.

The Debt Service Fund increased by \$1 thousand during the current fiscal year. This fund collected \$455 thousand in property taxes and remitted bond principal of \$305 thousand and bond interest of \$161 thousand during the year.

BUDGETARY HIGHLIGHTS

The Board of Directors adopted the fiscal year 2023 annual budget for the General Fund on September 20, 2022. The budget included revenues of \$250 thousand and expenditures of \$268 thousand. Actual revenue amounted to \$268 thousand and actual expenditures amounted to \$351 thousand. More detailed information about the District's budgetary comparison is presented in the Required Supplementary Information section.

CAPITAL ASSETS

The District has invested \$5.3 million in infrastructure. A summary of these assets is listed below:

Governmental Activities

Summary of Capital Assets

| | | (in thou | | | | | |
|-----------------------------------|-----------|----------|-----------|-------|------------|-------|--|
| | September | | September | | Increase | | |
| | 2023 | | 20 | 022 | (Decrease) | | |
| Drainage System | \$ | 2,274 | \$ | 2,274 | \$ | - | |
| Water System | | 2,150 | | 2,150 | | - | |
| Amenity Center | | 914 | | 914 | | - | |
| Accumulated Depreciation | | (898) | | (791) | | (107) | |
| Total Capital Assets (Net) | \$ | 4,440 | \$ | 4,547 | \$ | (107) | |

Management Discussion and Analysis For the Year Ended September 30, 2023

LONG TERM DEBT

The District has issued \$6.490 million in unlimited tax bonds and used the proceeds to acquire water, drainage and amenity facilities. Bonded indebtedness of the District at year end was \$4.42 million. More detailed information about the District's long-term debt is presented in the Notes to the Basic Financial Statements.

ECONOMIC FACTORS

The taxable assessed value of property within the District as of January 1, 2023 has been fixed by the Travis County Appraisal District at \$382 million. The tax rates adopted by the District on September 27, 2023 for the coming fiscal year are \$0.0775 for maintenance and operations and \$0.1275 for debt service. The District expects this to produce \$756 thousand in total property tax revenue for next year. The adopted budget for fiscal year 2024 projects a decrease of approximately \$11 thousand to the operating fund balance.

REQUESTS FOR INFORMATION

This financial report is designed to provide a general overview of the District's finances and to demonstrate the District's accountability for the funds it receives. Questions concerning any of the information provided in this report or requests for additional financial information should be addressed to the District in care of Lloyd Gosselink Rochelle and Townsend, PC, 816 Congress Avenue, Suite 1900, Austin, Texas 78701.



STATEMENT OF NET POSITION AND GOVERNMENTAL FUNDS BALANCE SHEET SEPTEMBER 30, 2023

| | GENERAL | DEBT SERVICE | | ГОТАL | ADJUST- MENTS | ATEMENT OF NET OSITION |
|---------------------------------------|------------|-----------------|----|---------|------------------|------------------------------|
| <u>ASSETS</u> | | | | | | |
| Cash | \$ 27,914 | \$ 52,955 | \$ | 80,869 | \$ - | \$ 80,869 |
| Investments | 382,282 | 184,175 | | 566,457 | - | 566,457 |
| Taxes Receivable | 2,618 | 4,899 | | 7,517 | - | 7,517 |
| Due from Other Fund | - | _ | | - | - | - |
| Prepaid Expenses | 1,700 | - | | 1,700 | - | 1,700 |
| Drainage System (net of depreciation) | - | - | | - | 1,804,980 | 1,804,980 |
| Water System (net of depreciation) | - | - | | - | 1,806,395 | 1,806,395 |
| Amenity Center (net of depreciation) | | - | | - | 828,889 | 828,889 |
| Total Assets | \$ 414,514 | \$ 242,029 | \$ | 656,543 | \$ 4,440,264 | \$ 5,096,807 |
| <u>LIABILITIES</u> | | | | | | |
| Accounts Payable | \$ 30,398 | \$ - | \$ | 30,398 | \$ 25,303 | \$ 55,701 |
| Due to Other Fund | - | _ | | _ · | _ | - |
| Bonds Payable in less than one year | | _ | | | 320,000 | 320,000 |
| Bonds Payable in more than one year | - | <u>-</u> | | | 4,095,000 | 4,095,000 |
| Total Liabilities | 30,398 | | | 30,398 | 4,440,303 | 4,470,701 |
| DEFERRED INFLOWS OF RESOURCES | | | 7 | | | |
| Property Taxes | 2,618 | 4,899 | | 7,517 | (7,517) | |
| Total Deferred Inflows | 2,618 | 4,899 | | 7,517 | (7,517) | |
| Total Deferred linews | 2,010 | | | 7,517 | (7,517) | |
| FUND EQUITY | | • | | | | |
| Nonspendable | 1,700 | - | | 1,700 | (1,700) | = |
| Restricted for Debt Service | /\ Y | 237,130 | | 237,130 | (237,130) | - |
| Investment in General Fixed Assets | - | - | | - | - | = |
| Assigned for Reserve | - | _ | | - | - | - |
| Unassigned | 379,798 | | | 379,798 | (379,798) | - |
| Total Fund Equity | 381,498 | 237,130 | | 618,628 | (618,628) | |
| Total Liabilities, Fund Equity & | | | | | | |
| Deferred Inflows of Resources | \$ 414,514 | \$ 242,029 | \$ | 656,543 | | |
| NET POSITION | | | | | | |
| Net Investment in Capital Assets | | | | | (39) | (39) |
| Restricted for Debt Service | | | | | 242,029 | 242,029 |
| Unrestricted | | | | | 384,116 | 384,116 |
| Total Net Position | | | | | \$ 626,106 | \$ 626,106 |

The notes to financial statements are an integral part of this statement.

STATEMENT OF ACTIVITIES AND GOVERNMENTAL FUNDS REVENUES, EXPENDITURES AND CHANGES IN FUND BALANCES FOR THE YEAR ENDED SEPTEMBER 30, 2023

| | | DEDT | | ADHIGT | STATEMENT |
|--|------------|-----------------|------------|------------------|------------------|
| DEVENHEC | GENERAL | DEBT SERVICE | TOTAL | ADJUST- MENTS | OF ACTIVITIES |
| REVENUES Proporty Toyon | \$ 243,955 | \$ 455,484 | \$ 699,439 | \$ 7,517 | \$ 706,956 |
| Property Taxes Reimbursements | 2,250 | \$ 433,464 | 2,250 | \$ 7,317 | 2,250 |
| Interest | 21,993 | 12,577 | 34,570 | - | 34,570 |
| TOTAL REVENUES | 268,198 | 468,061 | 736,259 | 7,517 | 743,776 |
| TOTAL REVENUES | 200,170 | 400,001 | 730,239 | 7,317 | 743,770 |
| EXPENDITURES | | | | | |
| Current: | | | | | |
| Solid Waste Disposal | 56,019 | _ | 56,019 | _ | 56,019 |
| Repairs and Maintenance | 20,033 | _ | 20,033 | _ | 20,033 |
| Amenity Center Operations | 112,464 | _ | 112,464 | _ | 112,464 |
| Accounting Fees | 14,400 | - | 14,400 | - | 14,400 |
| Audit Fees | 7,500 | - | 7,500 | - | 7,500 |
| Engineering Fees | 75,776 | | 75,776 | - | 75,776 |
| Legal Fees | 54,219 | - | 54,219 | - | 54,219 |
| Tax Assessor/Collector | 3,514 | - | 3,514 | _ | 3,514 |
| Director Salaries and Payroll Taxes | | - | - | <u>-</u> | - |
| Insurance | 4,045 | _ | 4,045 | - | 4,045 |
| Legal Notices | 2,832 | - | 2,832 | - | 2,832 |
| Miscellaneous | _ | _ | - | - | - |
| Depreciation & Amortization | - | - | _ | 106,764 | 106,764 |
| Debt Service: | | | | | |
| Fiscal Agent's Fees | _ | 1,307 | 1,307 | - | 1,307 |
| Interest | | 160,619 | 160,619 | (1,467) | 159,152 |
| Principal | | 305,000 | 305,000 | (305,000) | - |
| Capital Expenditures | | - | - | - | - |
| TOTAL EXPENDITURES | 350,802 | 466,926 | 817,728 | (199,703) | 618,025 |
| | | | | - | |
| OTHER FINANCING SOURCES (USES) | | | | | |
| Transfer (to) from Other Funds | | | | | |
| NET OTHER SOURCES (USES) | - | - | - | - | - |
| | | | | | |
| Excess (Deficit) of Revenues and Other | (02 (04) | 1 125 | (01.460) | 01.460 | |
| Financing Sources over Expenditures | (82,604) | 1,135 | (81,469) | 81,469 | - |
| Change in Net Position | | | | 125,751 | 125,751 |
| E IDI ALID SI DI I | 464 100 | 225 005 | 700 007 | (100 740) | 500.255 |
| Fund Balance/Net Position - Beginning | 464,102 | 235,995 | 700,097 | (199,742) | 500,355 |
| Fund Balance/Net Position - Ending | \$ 381,498 | \$ 237,130 | \$ 618,628 | \$ 7,478 | \$ 626,106 |

The notes to financial statements are an integral part of this statement.

BELVEDERE MUNICIPAL UTILITY DISTRICT NOTES TO THE FINANCIAL STATEMENTS FOR THE YEAR ENDED SEPTEMBER 30, 2023

1. Summary of Significant Accounting Policies

The basic financial statements of Belvedere Municipal Utility District (the District) have been prepared in conformity with accounting principles applicable to governmental units which are generally accepted in the United States of America. The Governmental Accounting Standards Board ("GASB") is the accepted standard setting body for establishing governmental accounting and financial reporting principles. The more significant of the accounting policies are described below.

Belvedere Municipal Utility District (the District), a political subdivision of the State of Texas, was created by an order of the Texas Commission on Environmental Quality (TCEQ) on November 30, 2005 under Article XVI Section 59 of the Texas Constitution and operates pursuant to Chapters 49 and 54 of the Texas Water Code, as amended, and other general statutes of Texas applicable to municipal utility districts. The District is subject to the continuing supervisory jurisdiction of the TCEQ.

The District is empowered, among other things, to finance, purchase, construct, operate and maintain all works, improvements, facilities and plants necessary for the supply and distribution of water and the control and diversion of storm water. The District may issue bonds and other forms of indebtedness to purchase or construct such facilities. The District may also provide solid waste collection and disposal services. The District is also empowered to establish, operate and maintain fire-fighting facilities, independently or with one or more conservation and reclamation districts, after approval by the TCEQ and the voters of the District. Additionally, the District may, subject to certain limitations, develop and finance recreational facilities.

The District is located approximately 23 miles west of downtown Austin on Hamilton Pool Road, just west of State Highway 71. The District lies wholly outside the extraterritorial jurisdiction of any city, town, or village of the State of Texas. Development of land within the District began in October 2005. The District has been developed for single family residential use. Hamilton Bee Cave, L.P. (Developer) has financed the design and construction of water and drainage facilities on land within the District. The District and Developer entered into an agreement whereby the District agreed to reimburse the Developer for its costs for the construction of facilities to the extent allowed by TCEQ. As of March 15, 2016, the District has reimbursed the Developer for all facilities constructed by the Developer and the Developer has transferred and conveyed the facilities to the District. On May 13, 2006, the District held a bond election whereby voters authorized the Board of Directors of the District to issue up to \$6,700,000 in unlimited tax bonds for water and drainage facilities and up to \$1,220,000 in unlimited tax bonds for recreational facilities.

BELVEDERE MUNICIPAL UTILITY DISTRICT NOTES TO THE FINANCIAL STATEMENTS FOR THE YEAR ENDED SEPTEMBER 30, 2023

1. Summary of Significant Accounting Policies (continued)

These financial statements report the financial activity of Belvedere Municipal Utility District. The reporting entity of the District encompasses those activities and functions over which the District's elected officials exercise significant oversight or control. The District is governed by a five member Board of Directors (the Board) that has been elected by District residents. The funds and account groups presented in this report are within the oversight responsibility of the Board, in accordance with Governmental Accounting Standards Board (GASB) Codification of Governmental Accounting and Financial Reporting Standards Part II, Financial Reporting. There are no component units of the District, nor is the District a component unit of any other entity.

A. Basis of Presentation, Basis of Accounting

In accordance with GASB Statement No. 34, the District has elected to combine their Government-wide and Governmental Fund Financial Statements into one set of financial statements with a reconciliation of the individual line items in a separate column on the financial statements.

Government-wide Financial Statements:

The **Statement of Net Position** and the **Statement of Activities** include the financial activities of the overall government. Governmental activities are generally financed through property taxes.

The **Statement of Activities** presents a comparison between direct expenses and program revenues for each function of the District's governmental activities. Direct expenses are those that are specifically associated with a program or function and, therefore, are clearly identifiable to a particular function.

Fund Financial Statements:

The governmental fund financial statement columns are labeled **Government Funds Balance Sheet** and **Governmental Funds Revenue**, **Expenditures and Changes in Fund Balance**. In the fund financial statements, the accounts of the District are organized on the basis of funds, each of which is considered a separate accounting entity. The emphasis of fund financial statements is on major governmental funds, each displayed in a separate column. The District reports the following major governmental funds:

General Fund: This is the District's primary operating fund. It accounts for all financial resources of the District except those required to be accounted for in another fund.

1. Summary of Significant Accounting Policies (continued)

Debt Service Fund: The Debt Service Fund is used to account for the accumulation of financial resources for, and the payment of, general long term debt principal and interest.

Capital Projects Fund: The Capital Projects Fund is used to account for the acquisition or construction of major capital facilities. Principal sources of revenue are municipal long-term debt proceeds and interest income.

B. Measurement Focus, Basis of Accounting

The Government-wide financial statements are reported using the flow of economic resources measurement focus and the accrual basis of accounting. Revenue is recorded when earned and expenses are recorded when a liability is incurred, regardless of the timing of related cash flows. Property taxes are recognized as revenue in the year for which they are levied.

Governmental Fund Financial Statements: Governmental funds are reported using the current financial resources management focus and the modified accrual basis of accounting. Under this method, revenues are recognized when measurable and available. The District does not consider revenues collected after its year end to be available in the current period. Revenues from local sources consist primarily of property taxes. Miscellaneous revenues are recorded as revenues when received in cash because they are generally not measurable until actually received. Investment earnings are recorded as earned, since they are both measurable and available. Expenditures are recorded when the related fund liability is incurred, except for principal and interest on long term debt, which is recognized as an expenditure to the extent that it has matured. General capital asset acquisitions are reported as expenditures in major governmental funds. Proceeds of general long term debt are reported as other financing sources.

C. Fund Balances

The District has adopted GASB Statement No. 54 Fund Balance Reporting and Governmental Fund Type Definitions which establishes fund balance classifications that comprise a hierarchy based primarily on the extent to which a government is bound to observe constraints imposed upon the use of the resources reported in governmental funds.

Those fund balance classifications are described below.

<u>Nonspendable</u> – Amounts that cannot be spent because they are either not in a spendable form or are legally or contractually required to be maintained intact.

1. Summary of Significant Accounting Policies (continued)

<u>Restricted</u> – Amounts that can be spent only for specific purposes because of constraints imposed by external providers, or imposed by constitutional provisions or enabling legislation.

<u>Committed</u> – Amounts that can only be used for specific purposes pursuant to approval by formal action by the Board.

<u>Assigned</u> – For the General Fund, amounts that are appropriated by the Board or Board designee, if any, that are to be used for specific purposes. For all other governmental funds, any remaining positive amounts not previously classified as nonspendable, restricted or committed.

<u>Unassigned</u> – Amounts that are available for any purpose; these amounts can be reported only in the District's General Fund.

Fund balance of the District may be committed for a specific purpose by formal action of the Board, the District's highest level of decision-making authority. Commitments may be established, modified, or rescinded only through a resolution approved by the Board. The Board has not delegated the authority to assign fund balance.

D. Budget

The Board adopted an annual budget for the General Fund on the basis consistent with generally accepted accounting principles. The District's Board of Directors utilizes the budget as a management tool for planning and cost control purposes. All annual appropriations lapse at fiscal year end.

E. Pensions

The District has not established a pension plan.

F. Cash and Cash Equivalents

These include cash on deposit as well as investments with maturities of three months or less at the time of purchase.

G. Prepaid Items

Certain payments to vendors reflect costs applicable to future periods and are recorded as prepaid assets in both the government-wide and fund financial statements. Prepaid assets are charged to expenditures when consumed.

1. Summary of Significant Accounting Policies (continued)

H. Capital Assets

Capital assets, which include Easements, Water Distribution System, Water Quality Ponds and Organizational Costs are reported in the Government-wide column in the Statement of Net Assets. Capital assets are defined by the District as assets with an initial, individual cost of at least \$1,000. Public domain ("infrastructure") capital assets including water, and drainage systems, are capitalized as acquired. Items purchased or acquired are reported at historical cost or estimated historical cost. Contributed fixed assets are recorded as capital assets at estimated fair value at the time received. Capital assets are depreciated using the straight line method over their estimated useful lives of 50 years.

I. Interfund Transactions

Transfers from one fund to another fund are reported as interfund receivable and payables if there is intent to repay that amount and if the debtor fund has the ability to repay the advance on a timely basis. Operating transfers represent legally authorized transfers from the fund receiving resources to the fund through which the resources are to be expended.

J. Long-Term Debt

Unlimited tax bonds, which have been issued to acquire capital assets, are to be repaid from tax revenues of the District. In the Government-wide financial statements, long-term debt and other long-term obligations are reported as liabilities in the applicable governmental activities. Bond premiums and discounts are deferred and amortized over the life of the bonds. Bonds payable are reported net of the applicable bond premium or discount. Bond issuance costs are expensed as incurred.

In the fund financial statement, governmental fund types recognize bond premiums and discounts, as well as bond issuance costs, during the current period. The face amount of debt issued is reported as other financing sources. Premiums and discounts on debt issuances are reported as other financing sources and uses. Issuance costs, whether or not withheld from the actual debt proceeds received, are reported as expenditures.

K. Deferred Outflows and Inflows of Resources

GASB Statement No. 63, Financial Reporting of Deferred Outflows of Resources, Deferred Inflows of Resources, and Net Position, provides guidance for reporting the financial statement elements of deferred outflows of resources, which represent the consumption of the District's net position that is applicable to a future reporting period, and deferred inflows of resources, which represent the District's acquisition of net position applicable to a future reporting period. GASB Statement No. 63 became effective for fiscal

1. Summary of Significant Accounting Policies (continued)

years beginning after December 15, 2011 and has been implemented in the financial statements.

GASB Statement No. 65, *Items Previously Reported as Assets and Liabilities*, establishes accounting and financial reporting standards that reclassify, as deferred outflows of resources or deferred inflows of resources, certain items that were previously reported as assets and liabilities and recognizes, as outflows of resources or inflows of resources, certain items that were previously reported as assets and liabilities. GASB Statement No. 65 is effective for fiscal years beginning after December 15, 2012 and has been implemented in these financial statements.

2. Cash and Investments

The investment policies of the District are governed by State statute and an adopted District Investment Policy that includes depository contract provisions and custodial contract provisions. Major provisions of the District's Investment Policy include: depositories must be FDIC-insured Texas banking institutions; depositories must fully insure or collateralize all demand and time deposits; securities collateralizing time deposits are held by independent third party trustees.

Cash – At year end, deposits were held by the District's depository bank in accounts that were secured at the balance sheet date by Federal Deposit Insurance Corporation (FDIC) coverage or by pledged collateral held by the District's agent bank in the District's name.

Investments - The District is required by Government Code Chapter 2256, The Public Funds Investment Act, to adopt, implement, and publicize an investment policy. That policy must be written; primarily emphasize safety of principal and liquidity; address investment diversification, yield, and maturity and the quality and capability of investment management; and include a list of the types of authorized investments in which the investing entity's funds may be invested; and the maximum allowable stated maturity of any individual investment owned by the entity.

The Public Funds Investment Act ("Act") requires an annual audit of investment practices. Audit procedures in this area conducted as part of the audit of the general purpose financial statements disclosed that in the areas of investment practices, management reports and establishment of appropriate policies, the District adhered to the requirement of the Act. Additionally, investment practices of the District were in accordance with local policies.

2. Cash and Investments (continued)

The Act determines the types of investments which are allowable for the District. These include, with certain restriction, (1) obligations of the US Treasury, certain US Agencies, and the State of Texas, (2) certificates of deposit, (3) certain municipal securities, (4) money market savings accounts, (5) repurchase agreements, (6) banker's acceptances, (7) mutual funds, (8) investment pools, (9) guaranteed investment contracts, and (10) commercial paper.

The District categorizes its fair value measurements within the fair value hierarchy established by generally accepted accounting principles. The hierarchy is based on the valuation inputs used to measure the fair value of the asset. Level 1 inputs are quoted prices in active markets for identical assets; Level 2 inputs are significant other observable inputs; Level 3 inputs are significant unobservable inputs.

The District's investments at year end are shown below.

| | Fair Value | | | |
|-------------------|------------|--------|-----------------|------------|
| <u>Investment</u> | Level | Rating | <u>Maturity</u> | Fair Value |
| TexPool | N/A | AAAm | 1 day average | \$566.457 |

Analysis of Specific Cash and Investment Risks – GASB Statement No. 40 requires a determination as to whether the District was exposed to the following specific investment risks at year end and, if so, the reporting of certain related disclosures.

Credit Risk – Credit risk is the risk that an issuer or other counterparty to an investment will not fulfill its obligations. The ratings of securities by nationally recognized rating agencies are designed to give an indication of credit risk. At year end, the District was not significantly exposed to credit risk.

Custodial Credit Risk – Deposits are exposed to custodial credit risk if they are not covered by depository insurance and the deposits are uncollateralized, collateralized with securities held by the pledging financial institution, or collateralized with securities held by the pledging financial institution's trust department or agent but not in the District's name.

Investment securities are exposed to custodial credit risk if the securities are uninsured, are not registered in the name of the government, and are held by either the counterpart or the counterparty's trust department or agent but not in the District's name. At year end, the District was not exposed to custodial credit risk.

Concentration of Credit Risk – This risk is the risk of loss attributed to the magnitude of a government's investment in a single issuer. At year end, the District was not exposed to concentration of credit risk.

2. Cash and Investments (continued)

Interest Rate Risk – This is the risk that changes in interest rates will adversely affect the fair value of an investment. At year end, the District was not exposed to interest rate risk.

Foreign Currency Risk – This is the risk that exchange rates will adversely affect the fair value of an investment. At year end, the District was not exposed to foreign currency risk.

Investment Accounting Policy – The District's general policy is to report money market investments and short-term participating interest-earning investment contracts at amortized cost and to report nonparticipating interest-earning investment contracts using a cost-based measure. However, if the fair value of an investment is significantly affected by the impairment of the credit standing of the issuer or by other factors, it is reported at fair value. All other investments are reported at fair value unless a legal contract exists which guarantees a higher value. The term "short-term" refers to investments which have a remaining term of one year or less at time of purchase. The term "nonparticipating" means that the investment's value does not vary with market interest rate changes. Nonnegotiable certificates of deposit are examples of nonparticipating interest-earning investment contracts.

Public Funds Investment Pools – Public funds investment pools in Texas ("Pools") are established under the authority of the Interlocal Cooperation Act, Chapter 79 of the Texas Government Code, and are subject to the provisions of the Public Funds Investment Act (the "Act"), Chapter 2256 of the Texas Government Code. In addition to other provisions of the Act designed to promote liquidity and safety of principal, the Act requires Pools to: 1) have an advisory board composed of participants in the Pool and other person who do not have a business relationship with the Pool and are qualified to advise the Pool; 2) maintain a continuous rating of no lower than AAA or AAA-m or an equivalent rating by at least on nationally recognized rating service; and 3) maintain the market value of its underlying investment portfolio with one half of one percent of the value of its shares.

The District's investments in Pools are reported at an amount determined by the fair value per share of the Pool's underling portfolio, unless the Pool is 2a7-like, in which case they are reported at share value. A 2a7-like Pool is one which is not registered with the Securities and Exchange Commission ("SEC") as an investment company, but nevertheless has a policy that it will, and does, operate in a manner consistent with the SEC's Rule 2a7 of the Investment Company Act of 1940.

2. Cash and Investments (continued)

TexPool – The District invests in the Texas Local Government Investment Pool (TexPool), which is a local government investment pool that was established in conformity with the Interlocal Cooperation Act, Chapter 791 of the Texas Government Code, and operates under the Public Funds Investment Act, Chapter 2256 of the Texas Government Code. The State Comptroller of Public Accounts oversees TexPool. Federated Investors, Inc. is the administrator and investment manager of TexPool under a contract with the State Comptroller. In accordance with the Public Funds Investment Act, the State Comptroller has appointed the TexPool Investment Advisory Board to advise with respect to TexPool. The board is composed equally of participants in TexPool Portfolios and other persons who do not have a business relationship with TexPool Portfolios and are qualified to advise in respect to TexPool Portfolios. The Advisory Board members review the investment policy and management fee structure. TexPool is rated AAAm by Standard & Poor's and operates in a manner consistent with the SEC's Rule 2a7 of the Investment Company Act of 1940. All investments are stated at amortized cost, which usually approximates the market value of the securities. The stated objective of TexPool is to maintain a stable average \$1.00 per unit net asset value; however, the \$1.00 net asset value is not guaranteed or insured. The financial statements can be obtained from the Texas Trust Safekeeping Trust Company website at www.ttstc.org.

3. Property Taxes

Property taxes are considered available when collected within the current period or expected to be collected soon enough thereafter to be used to pay liabilities of the current period. The District levies its taxes on October 1 in conformity with Subtitle E, Texas Property Tax Code. Taxes are due upon receipt of the tax bill and are past due and subject to interest if not paid by February 1 of the year following the October 1 levy date. The assessed value of the property tax roll on January 1, 2022, upon which the levy for the 2022-23 fiscal year was based, was \$321,371,942. Taxes are delinquent if not paid by June 30. Delinquent taxes are subject to both penalty and interest charges plus delinquent collection fees for attorney costs.

The tax rates assessed for the year ended September 30, 2023, to finance General Fund operations and the payment of principal and interest on general obligation long-term debt were \$0.0775 and \$0.1450 per \$100 valuation, respectively, for a total of \$0.2225 per \$100 valuation.

Current tax collections for the year ended September 30, 2023 were 98.93% of the year end adjusted tax levy. Delinquent taxes are prorated between maintenance and debt service based on rates adopted for the year of the levy. The District is prohibited from writing off real property taxes without specific statutory authority from the Texas Legislature. As of September 30, 2023, property taxes receivable, totaled \$2,618 and \$4,899 for the General and Debt Service Funds, respectively.

4. Capital Assets

In February, 2010, October, 2011, and March, 2016, the District acquired \$4,009,347 of Water Distribution Facilities and Drainage Facilities serving the District's residents. Under an Amended and Restated Water Facilities Lease and Services Agreement between the District and the West Travis County Public Utility Agency (the PUA), all of the District's internal Water Distribution Facilities are leased to the PUA in exchange for the PUA's agreement to provide retail water service to the District's residents. The PUA is responsible for their operation and maintenance.

During previous years, the District acquired an amenity center that serves the District's residents. During the current fiscal year, the District had no capitalized additions.

These facilities are being depreciated over 50 years using the straight-line method. Depreciation and amortization in the amount of \$106,764 has been charged to system operations for the year for these assets. A summary of changes in capital assets follows:

| | Balance | | | Balance |
|-----------------------------------|--------------|-------------|------------------|--------------|
| Capital Assets: | 9/30/2022 | Additions | Deletions | 9/30/2023 |
| Drainage System | \$ 2,274,396 | \$ - | \$ - | \$ 2,274,396 |
| Water System | 2,150,469 | | - | 2,150,469 |
| Amenity Center | 913,306 | | | 913,306 |
| Total | 5,338,171 | - | | 5,338,171 |
| Accumulated Depreciation: | | • | | |
| Drainage System | (423,929) | (45,488) | - | (469,417) |
| Water System | (301,063) | (43,010) | - | (344,073) |
| Amenity Center | (66,151) | (18,266) | | (84,417) |
| Total | (791,143) | (106,764) | | (897,907) |
| Total Capital Assets (Net) | \$ 4,547,028 | \$(106,764) | \$ - | \$ 4,440,264 |

5. Bonds

At an election held within the District on May 13, 2006, voters authorized a total of \$7,920,000 unlimited tax bonds for the purpose of purchasing, constructing, acquiring, owning, improving, extending, maintaining, repairing, or operating a waterworks system, a drainage and storm water system and recreational facilities for the District. The District's bonds are collateralized by the levy of an annual ad valorem tax against all taxable property within the District. The District has no direct borrowings or direct placement debt.

5. Bonds (continued)

In February 2010, the District issued \$2,350,000 of these bonds dated January 15, 2010. The bonds mature serially on August 1, in each year 2013 through 2030, in principal amounts set forth on the following page. Bonds maturing on or after August 1, 2021, are subject to redemption, in whole or in part, on August 1, 2019, or on any date thereafter, at a price equal to the principal amount thereof plus accrued interest thereon to the date fixed for redemption. Bonds maturing in the years 2023, 2024, 2026 and 2030 are also subject to mandatory sinking fund redemption.

In October 2011, the District issued \$1,920,000 of these bonds dated October 1, 2011. The bonds mature serially on August 1, in each year 2014 through 2036, in principal amounts set forth on the following page. Bonds maturing on or after August 1, 2021, are subject to redemption, in whole or in part, on August 1, 2021, or on any date thereafter, at a price equal to the principal amount thereof plus accrued interest thereon to the date fixed for redemption. Bonds maturing in the years 2021, 2023, 2024, 2026, 2028, 2031 and 2036 are also subject to mandatory sinking fund redemption.

In March 2016, the District issued \$1,000,000 of these bonds dated February 15, 2016. The bonds mature serially on August 1, in each year 2019 through 2039, in principal amounts set forth on the following page. Bonds maturing on or after August 1, 2024, are subject to redemption, in whole or in part, on August 1, 2023, or on any date thereafter, at a price equal to the principal amount thereof plus accrued interest thereon to the date fixed for redemption. Bonds maturing in the years 2026, 2029, 2033, 2035, 2037, and 2039 are also subject to mandatory sinking fund redemption.

In August 2016, the District issued \$3,570,000 of Unlimited Tax Refunding Bonds dated August 15, 2016. The bonds mature serially on August 1, in each year 2017 through 2036, in principal amounts set forth on the following page. Bonds maturing on or after August 1, 2027, are subject to redemption, in whole or in part, on August 1, 2026, or on any date thereafter, at a price equal to the principal amount thereof plus accrued interest thereon to the date fixed for redemption. Bonds maturing in the years 2033, and 2036 are also subject to mandatory sinking fund redemption.

In February 2019, the District issued \$1,220,000 of these bonds dated February 27, 2019. The bonds mature serially on August 1, in each year 2019 through 2039, in principal amounts set forth on the following page. Bonds maturing on or after August 1, 2026, are subject to redemption, in whole or in part, on August 1, 2025, or on any date thereafter, at a price equal to the principal amount thereof plus accrued interest thereon to the date fixed for redemption. Bonds maturing in the years 2028, 2030, 2032, 2034, 2036, and 2038 are also subject to mandatory sinking fund redemption.

5. Bonds (continued)

These bonds are described as follows:

| | Original | Installments | | | |
|--------------|--------------|----------------|----------------|----------------|--------------------|
| <u>Issue</u> | Issue Amount | (In Thousands) | Final Maturity | Interest Rates | Outstanding |
| Series 2010 | \$2,350,000 | \$65 to 225 | 2030 | 4.00-5.70% | \$ -0- |
| Series 2011 | \$1,920,000 | \$40 to 145 | 2036 | 4.25-5.00% | \$ -0- |
| Series 2016 | \$1,000,000 | \$25 to 145 | 2039 | 2.00-3.50% | \$ 825,000 |
| Series 2016 | R\$3,570,000 | \$45 to 360 | 2036 | 2.00-4.00% | \$2,645,000 |
| Series 2019 | \$1,220,000 | \$40 to 160 | 2038 | 2.00-3.25% | \$ 945,000 |

The change in bonds is as follows:

| | Balance | | | Balance |
|-----------------------------------|--------------|-----------|------------------|--------------|
| Bonds: | 9/30/2022 | Additions | Deletions | 9/30/2023 |
| Unlimited Tax Bonds, Series 2016 | \$ 860,000 | \$ | \$ (35,000) | \$ 825,000 |
| Unlimited Tax Bonds, Series 2016R | 2,870,000 | - | (225,000) | 2,645,000 |
| Unlimited Tax Bonds, Series 2018 | 990,000 | | (45,000) | 945,000 |
| Total Bond Indebtedness | \$ 4,720,000 | \$ - | \$(305,000) | \$ 4,415,000 |

Redemption

Series 2010 Bonds maturing on or after August 1, 2021, are subject to redemption, in whole or in part, on August 1, 2019, or on any date thereafter at a price equal to the principal amount thereof plus unpaid accrued interest from the most recent interest payment date to the date fixed for redemption. Additionally, term bonds maturing on in the years 2023, 2024, 2026 and 2030 are subject to mandatory sinking fund redemption.

Series 2011 Bonds maturing on or after August 1, 2021, are subject to redemption, in whole or in part, on August 1, 2021, or on any date thereafter at a price equal to the principal amount thereof plus unpaid accrued interest from the most recent interest payment date to the date fixed for redemption. Additionally, term bonds maturing on in the years 2021, 2023, 2024, 2026, 2028, 2031 and 2036 are subject to mandatory sinking fund redemption.

5. Bonds (continued)

Series 2016 Bonds maturing on or after August 1, 2024, are subject to redemption, in whole or in part, on August 1, 2023, or on any date thereafter, at a price equal to the principal amount thereof plus unpaid accrued interest from the most recent interest payment date to the date fixed for redemption. Additionally, term bonds maturing in the years 2026, 2029, 2033, 2035,

2037 and 2039 are also subject to mandatory sinking fund redemption.

Series 2016R Bonds maturing on or after August 1, 2027, are subject to redemption, in whole or in part, on August 1, 2026, or on any date thereafter, at a price equal to the principal amount thereof plus unpaid accrued interest from the most recent interest payment date to the date fixed for redemption. Additionally, term bonds maturing in the years 2033 and 2036 are also subject to mandatory sinking fund redemption.

Series 2019 Bonds maturing on or after August 1, 2026, are subject to redemption, in whole or in part, on August 1, 2025, or on any date thereafter, at a price equal to the principal amount thereof plus unpaid accrued interest from the most recent interest payment date to the date fixed for redemption. Additionally, term bonds maturing in the years 2028, 2030, 2032, 2034, 2036 and 2038 are also subject to mandatory sinking fund redemption.

Debt Service Requirements

Debt service requirements on long-term debt as of the end of the year are as follows:

| Ending September 30, | Principal | | <u>Interest</u> | | <u>Totals</u> |
|----------------------|------------------|-----------|-----------------|----|---------------|
| 2024 | \$ | 320,000 | \$ 151,819 | \$ | 471,819 |
| 2025 | | 340,000 | 140,175 | | 480,175 |
| 2026 | | 355,000 | 127,731 | | 482,731 |
| 2027 | | 370,000 | 114,781 | | 484,781 |
| 2028 | | 385,000 | 101,131 | | 486,131 |
| 2029-2033 | | 1,520,000 | 303,764 | | 1,823,764 |
| 2034-2038 | | 1,050,000 | 103,081 | | 1,153,081 |
| 2039-2043 | | 75,000 | 2,625 | | 77,625 |
| Totals | \$ | 4,415,000 | \$ 1,045,107 | \$ | 5,460,107 |

5. Bonds (continued)

Advance Refunding of Debt

GASB Statement No. 7, Advance Refundings Resulting in Defeasance of Debt, provides that refunded Debt and assets placed in escrow for the payment of related debt service be excluded from the financial statements. As of September 30, 2023, outstanding balances of bond issues that have been refunded and defeased in-substance by placing existing assets and the proceeds of new bonds in an irrevocable trust to provide for all future debt service payments are as follows:

| Bond Issue | <u>Amount</u> |
|-------------|---------------|
| Series 2010 | \$1,285,000 |
| Series 2011 | \$1,375,000 |

6. Risk Management

The District is exposed to various risks of loss related to torts, theft, damage or destruction of assets, errors and omissions, and natural disasters. During the year, the District obtained liability coverage.

7. Contingencies

In the opinion of the District, no significant contingencies or reportable litigation exist as of the end of the current fiscal year.

8. Estimates

The preparation of financial statements in accordance with U.S. generally accepted accounting principles requires management to make estimates and assumptions that affect the amounts reported in the financial statements and accompanying notes. Actual results may differ from those estimates.

9. Subsequent Events

The District has evaluated subsequent events as of December 31, 2023, the date the financial statements were available to be issued.

10. Reconciliation of Government-wide and Fund Financial Statements

Adjustments to convert the Governmental Funds Balance Sheet to the Statement of Net Assets are as follows:

| Governmental Funds Total Fund Balances | \$ 618,628 |
|--|-------------|
| Capital assets used in governmental activities are not financial | |
| resources and, therefore, are not reported in the funds | 4,440,264 |
| Long-term liabilities (bonds payable) are not due and payable in | |
| the current period and, therefore, are not reported in the funds | (4,415,000) |
| Interest is accrued on outstanding debt in the government-wide | |
| statements, whereas in the governmental funds, an interest | |
| expenditure is reported when made and not accrued in the funds | (25,303) |
| Deferred tax revenue is not available to pay for current period | |
| expenditures and, therefore, is deferred in the funds | 7,517 |
| | |
| Total Net Assets | \$ 626,106 |

10. Reconciliation of Government-wide and Fund Financial Statements (continued)

Amounts reported for governmental activities in the Statement of Activities are different from the Governmental Funds Statement of Revenues, Expenditures and Changes in Fund Balance as follows:

| Governmental Funds Excess of Revenues over Expenditures | \$ (81,469) |
|---|-------------|
| Revenues in the Statement of Activities that do not provide current financial resources are not reported as revenues in the funds Change in Deferred Tax Revenue | 7,517 |
| Governmental funds report capital outlays as expenditures | 7,517 |
| however, in the Statement of Activities, the cost of those assets is | |
| allocated over their estimated useful lives as depreciation expense | |
| Capital Outlay | - |
| Depreciation Expense | (106,764) |
| Governmental funds report principal payments as expenditures | |
| however, in the Statement of Activities, these payments are not | |
| reported as operating expenses | |
| Bond Principal | 305,000 |
| Governmental funds do not report the change in accrued interest | |
| as an expenditure, however, in the Statement of Activities, this | |
| change in the amount accrued is reported as an expense | |
| Accrued Interest | 1,467 |
| Bond Proceeds are reported as other financing sources in the | |
| governmental funds and thus contribute to the change in | |
| fund balance. In the Statement of Net Position, however, | |
| issuing debt increases long-term liabilities and does not | |
| affect the Statement of Net Position | |
| Bond Proceeds | |
| Change in Net Assets | \$ 125,751 |

REQUIRED SUPPLEMENTARY INFORMATION

COMBINED STATEMENT OF REVENUES, EXPENDITURES AND CHANGES IN FUND BALANCES - GENERAL FUND BUDGET AND ACTUAL FOR THE YEAR ENDED SEPTEMBER 30, 2023

| | | AIGINAL UDGET | IENDED UDGET | A | CTUAL | RABLE ORABLE) |
|--|----|------------------|-----------------|----|----------|------------------|
| REVENUES | | | | | | |
| Property Taxes | \$ | 244,405 | \$ 244,405 | \$ | 243,955 | \$ (450) |
| Reimbursements | | - | - | | 2,250 | 2,250 |
| Interest | | 6,000 | 19,000 | | 21,993 | 2,993 |
| TOTAL REVENUES | | 250,405 | 263,405 | | 268,198 | 4,793 |
| EXPENDITURES | | | | | | |
| Current: | | | | | | |
| Solid Waste Disposal | | 55,000 | 56,019 | | 56,019 | - |
| Landscaping | | - | - | | - | - |
| Maintenance | | 23,000 | 23,000 | | 20,033 | 2,967 |
| Amenity Center | | 85,000 | 120,000 | | 112,464 | 7,536 |
| Accounting Fees | | 14,400 | 14,400 | | 14,400 | - |
| Audit Fees | - | 7,500 | 7,500 | | 7,500 | - |
| Engineering Fees | | 30,000 | 70,000 | | 75,776 | (5,776) |
| Legal Fees | | 40,000 | 45,000 | | 54,219 | (9,219) |
| Tax Assessor/Collector | | 6,000 | 6,000 | | 3,514 | 2,486 |
| Director Salaries and Payroll Taxes | | - | /) - | | - | - |
| Insurance | | 4,000 | 4,132 | | 4,045 | 87 |
| Legal Notices | | 2,000 | 2,000 | | 2,832 | (832) |
| Bank Charges and Other | | 800 | 800 | | - | 800 |
| Debt Service: | | | | | | - |
| Fiscal Agent's Fees | | -/- | - | | - | - |
| Interest | | - | - | | - | - |
| Principal | | _ | - | | - | - |
| Capital Expenditures | | - | - | | - | - |
| TOTAL EXPENDITURES | | 267,700 | 348,851 | | 350,802 | (1,951) |
| Excess (Deficit) of Revenues Over Expenditures | | (17,295) | (85,446) | | (82,604) | 2,842 |
| Transfers (to) from Other Funds | | - | - | | - | - |
| Fund Balance - Beginning of Year | | 464,102 | 464,102 | | 464,102 | |
| Fund Balance - End of Year | \$ | 446,807 | \$ 378,656 | \$ | 381,498 | \$ 2,842 |

See accompanying independent auditor's report

TEXAS COMMISSION ON ENVIRONMENTAL QUALITY SUPPLEMENTARY INFORMATION

BELVEDERE MUNICIPAL UTILITY DISTRICT INDEX OF SUPPLEMENTAL SCHEDULES REQUIRED BY THE TEXAS WATER COMMISSION FOR THE YEAR ENDED SEPTEMBER 30, 2023

(Schedules included are checked; explanatory notes are provided for omitted schedules).

[√] Schedule of Services and Rates
[√] Schedule of General Fund Expenditures
[√] Temporary Investments
[√] Analysis of Taxes Levied and Receivable
[√] General Long Term Debt Service Requirements by Years
[√] Analysis of Changes in General Long Term Debt
[√] Comparative Schedule of Revenues and Expenditures - General Fund
[√] Comparative Schedule of Revenues and Expenditures - Debt Service Fund
[√] Board Members, Key Personnel, and Consultants

BELVEDERE MUNICIPAL UTILITY DISTRICT SERVICES AND RATES SEPTEMBER 30, 2023

1. Services Provided by the District:

Drainage Solid Waste Disposal

2. Retail Rates Based on 5/8" Meter

| | | | Flat | Rate per first | Rate per add'l |
|-------------|---------|---------|------|----------------|----------------|
| | Minimum | Minimum | Rate | 1000 Gallons | 1000 Gallons |
| | Charge | Usage | Y/N | Over Minimum | Over Minimum |
| Water: | \$ N/A | N/A | N/A | \$ N/A | \$ N/A |
| Wastewater: | \$ N/A | N/A | N/A | \$ N/A | \$ N/A |
| Surcharge: | -0- | | | | |

Total water and wastewater charges per 10,000 gallons usage: \$ N/A

3. Retail Service Provided: Number of retail water and/or wastewater connections.

| | | | Inactive |
|-----------------------|-------------|-------------|-------------|
| | Active | Active | Connections |
| | Connections | EFSC | (EFSC) |
| Single Family & Total | N/A | N/A | N/A |

4. Total Water Consumption During the Fiscal Year:

Gallons pumped into system: N/A Gallons billed to customers: N/A

- **5. Standby Fees:** The District does not assess standby fees.
- 6. Anticipated sources of funds to be used for debt service payments: Ad Valorem taxes

7. Location of District:

The District is located entirely within Travis County.

The District is not located within any city.

The District is not located within any city ETJ.

The general membership of the Board is not appointed by an office outside the District.

SCHEDULE OF GENERAL FUND EXPENDITURES YEAR ENDED SEPTEMBER 30, 2023

Current:

| <u>Current:</u> | | |
|-------------------------------|----|---------|
| Purchased Services for Resale | | |
| Water | \$ | - |
| Wastewater | | - |
| Connection Fees | | |
| Professional Fees | - | |
| Audit | | 7,500 |
| Engineering | | 75,776 |
| Legal | | 54,219 |
| | - | 137,495 |
| Contracted Services | | |
| Accounting | | 14,400 |
| Tax Appraisal/Collection | | 3,514 |
| | | 17,914 |
| Utilities | | |
| Solid Waste Disposal | | 56,019 |
| | | 56,019 |
| Administrative | | |
| Insurance | | 4,045 |
| Legal Notices | | 2,832 |
| Miscellaneous | | - |
| | | 6,877 |
| Maintenance | | |
| Amenity Center Maintenance | | 20,033 |
| Amenity Center Operations | | 112,464 |
| | | 132,497 |
| Capital Expenditures | | |
| TOTAL EXPENDITURES | \$ | 350,802 |

Number of persons employed by the District: <u>-0-</u>

See accompanying independent auditor's report

TEMPORARY INVESTMENTS SEPTEMBER 30, 2023

| Funds | Identification or Certificate Number | Interest Rate | Maturity Date | Balance at End of Year | Accrued Interest Receivable at End of Year |
|---|--|------------------|------------------|------------------------------|--|
| GENERAL FUND State Investment Pool Total | ***0002 | 5.36% | N/A | 382,282 382,282 | |
| DEBT SERVICE FUND State Investment Pool Total | ***0001 | 5.36% | N/A | \$ 184,175 184,175 | \$ - - |
| TOTALS - ALL FUNDS | | | 0- | \$ 566,457 | \$ - |

ANALYSIS OF TAXES LEVIED AND RECEIVABLE YEAR ENDED SEPTEMBER 30, 2023

| | | MAI | NTENANCE TAXES | SE | DEBT RVICE AXES |
|--|-----------------|-------------|-------------------|-----|-----------------------|
| Taxes Receivable, Beginning of Year | | \$ | - | \$ | - |
| 2022 Original Levy | | | 249,063 | | 465,989 |
| Adjustments | | | (3,530) | | (7,553) |
| Add: Penalty & Interest | | | 1,040 | | 1,946 |
| Total to be accounted for Tax collections: | | _ | 246,573 | | 460,382 |
| Current year | | | 244,147 | | 455,891 |
| Prior years | | | (192) | | (407) |
| Total Collections | | _ | 243,955 | | 455,484 |
| Taxes Receivable, End of Year | | <u></u> | 2,618 | \$ | 4,898 |
| 2022 | 2021 | 2020 | 2019 | | 2018 |
| Property Valuations: | | | | | |
| Land & Improvements <u>321,371,942</u> | 252,706,306 217 | ,593,475 20 | 07,053,470 | 203 | ,075,961 |
| Tax Rates Per \$100 Valuation: | | | | | |
| Debt Service tax rates \$ 0.1450 | \$ 0.1800 \$ | 0.2000 \$ | 0.2000 | \$ | 0.2000 |
| Maintenance tax rates0.0775 | 0.0850 | 0.0950 | 0.1200 | | 0.1500 |
| Totals \$ 0.2225 | \$ 0.3200 \$ | 0.3500 \$ | 0.3700 | \$ | 0.3895 |
| Original Tax Levy \$ 715,053 | \$ 669,672 \$ | 641,901 \$ | 662,571 | \$ | 710,766 |

GENERAL LONG TERM DEBT SERVICE REQUIREMENTS-BY YEARS YEAR ENDED SEPTEMBER 30, 2023

| DUE DURING FISCAL YEARS ENDING | TOTAL PRINCIPAL DUE | | INT | OTAL EREST DUE | TOTAL PRINCIPAL AND INTEREST DUE | | | | |
|--------------------------------------|---------------------------|---------|-----|----------------------|----------------------------------|-----------|--|--|--|
| | | | | | | | | | |
| 2024 | \$ | 35,000 | \$ | 23,888 | \$ | 58,888 | | | |
| 2025 | | 35,000 | | 23,144 | | 58,144 | | | |
| 2026 | | 40,000 | | 22,400 | | 62,400 | | | |
| 2027 | | 40,000 | | 21,550 | | 61,550 | | | |
| 2028 | | 40,000 | | 20,550 | | 60,550 | | | |
| 2029 | | 45,000 | | 19,550 | | 64,550 | | | |
| 2030 | | 45,000 | | 18,425 | | 63,425 | | | |
| 2031 | | 50,000 | | 17,075 | | 67,075 | | | |
| 2032 | | 50,000 | | 15,575 | | 65,575 | | | |
| 2033 | | 55,000 | | 14,075 | | 69,075 | | | |
| 2034 | | 55,000 | | 12,425 | | 67,425 | | | |
| 2035 | | 60,000 | | 10,775 | | 70,775 | | | |
| 2036 | | 65,000 | • | 8,975 | | 73,975 | | | |
| 2037 | | 65,000 | | 7,025 | | 72,025 | | | |
| 2038 | | 70,000 | | 5,075 | | 75,075 | | | |
| 2039 | | 75,000 | | 2,625 | | 77,625 | | | |
| 2040 | | - (| | - | | - | | | |
| | \$ | 825,000 | \$ | 243,132 | \$ | 1,068,132 | | | |
| | | | | | | | | | |

GENERAL LONG TERM DEBT SERVICE REQUIREMENTS-BY YEARS YEAR ENDED SEPTEMBER 30, 2023

| ANTOAL REQUIREMENTS FOR SERIES 2010K | ANNUAL REC | QUIREMENTS F | OR SERIES 2016R |
|--------------------------------------|------------|--------------|-----------------|
|--------------------------------------|------------|--------------|-----------------|

| | THAT THE REQUIREMENTS I ON SERIES 2010K | | | | | | | | |
|----------------------|---|-----------|-----|---------|---------------|-----------|--|--|--|
| DUE TOTAL | | TO | TAL | TOTAL | | | | | |
| DURING FISCAL | PRI | PRINCIPAL | | EREST | PRINCIPAL AND | | | | |
| YEARS ENDING | | DUE | D | UE | INTEREST DUE | | | | |
| 2024 | \$ | 235,000 | \$ | 99,000 | \$ | 334,000 | | | |
| 2025 | | 255,000 | | 89,600 | | 344,600 | | | |
| 2026 | | 265,000 | | 79,400 | | 344,400 | | | |
| 2027 | | 275,000 | | 68,800 | | 343,800 | | | |
| 2028 | | 290,000 | | 57,800 | | 347,800 | | | |
| 2029 | | 315,000 | | 46,200 | | 361,200 | | | |
| 2030 | | 330,000 | | 33,600 | | 363,600 | | | |
| 2031 | | 105,000 | | 20,400 | | 125,400 | | | |
| 2032 | | 105,000 | | 17,250 | | 122,250 | | | |
| 2033 | | 110,000 | | 14,109 | | 124,109 | | | |
| 2034 | | 115,000 | | 10,800 | | 125,800 | | | |
| 2035 | | 120,000 | | 7,350 | | 127,350 | | | |
| 2036 | | 125,000 | | 3,750 | | 128,750 | | | |
| 2037 | | . | | - | | - | | | |
| 2038 | | - | | - | | - | | | |
| 2039 | | - | | _ | | - | | | |
| 2040 | | - (| | - | | - | | | |
| | \$ | 2,645,000 | \$ | 548,059 | \$ | 3,193,059 | | | |
| | | | | | | | | | |

GENERAL LONG TERM DEBT SERVICE REQUIREMENTS-BY YEARS YEAR ENDED SEPTEMBER 30, 2023

| | | 111110111111111111111111111111111111111 | B & C III III | IBI (I S I SIL SI | | 710 |
|----------------------|-----|---|---------------|-------------------|---------------------|-----------|
| DUE | T | OTAL | T | OTAL | T | OTAL |
| DURING FISCAL | PRI | NCIPAL | INT | EREST | PRINCIPAL AND | |
| YEARS ENDING |] | DUE |] | DUE | INTEREST DUE | |
| 2024 | \$ | 50,000 | \$ | 28,931 | \$ | 78,931 |
| 2025 | | 50,000 | | 27,431 | | 77,431 |
| 2026 | | 50,000 | | 25,931 | | 75,931 |
| 2027 | | 55,000 | | 24,431 | | 79,431 |
| 2028 | | 55,000 | | 22,781 | | 77,781 |
| 2029 | | 60,000 | | 21,131 | | 81,131 |
| 2030 | | 60,000 | | 19,331 | | 79,331 |
| 2031 | | 60,000 | | 17,531 | | 77,531 |
| 2032 | | 65,000 | | 15,731 | | 80,731 |
| 2033 | | 65,000 | | 13,781 | | 78,781 |
| 2034 | | 70,000 | | 11,831 | | 81,831 |
| 2035 | | 70,000 | | 9,731 | | 79,731 |
| 2036 | | 75,000 | | 7,544 | | 82,544 |
| 2037 | | 80,000 | | 5,200 | | 85,200 |
| 2038 | | 80,000 | | 2,600 | | 82,600 |
| 2039 | | - | | - | | - |
| 2040 | | - (| | - | | - |
| | \$ | 945,000 | \$ | 253,916 | \$ | 1,198,916 |
| | | | | | | |

GENERAL LONG TERM DEBT SERVICE REQUIREMENTS-BY YEARS YEAR ENDED SEPTEMBER 30, 2023

ANNUAL REQUIREMENTS FOR ALL SERIES

| | MINIONE REQUIREMENTS FOR THE SERIES | | | | | | | | |
|----------------------|-------------------------------------|-----------|-----|-----------------|--------------|---------------|--|--|--|
| DUE | TOTAL | | TO | TAL | TOTAL | | | | |
| DURING FISCAL | PRINC | IPAL | INT | INTEREST | | PRINCIPAL AND | | | |
| YEARS ENDING | DU | E | Ι | OUE | INTEREST DUE | | | | |
| 2024 | \$ | 320,000 | \$ | 151,819 | \$ | 471,819 | | | |
| 2025 | | 340,000 | | 140,175 | | 480,175 | | | |
| 2026 | | 355,000 | | 127,731 | | 482,731 | | | |
| 2027 | | 370,000 | | 114,781 | | 484,781 | | | |
| 2028 | | 385,000 | | 101,131 | | 486,131 | | | |
| 2029 | | 420,000 | | 86,881 | | 506,881 | | | |
| 2030 | | 435,000 | | 71,356 | | 506,356 | | | |
| 2031 | | 215,000 | | 55,006 | | 270,006 | | | |
| 2032 | | 220,000 | | 48,556 | | 268,556 | | | |
| 2033 | | 230,000 | | 41,965 | | 271,965 | | | |
| 2034 | | 240,000 | | 35,056 | | 275,056 | | | |
| 2035 | | 250,000 | | 27,856 | | 277,856 | | | |
| 2036 | | 265,000 | | 20,269 | | 285,269 | | | |
| 2037 | | 145,000 | | 12,225 | | 157,225 | | | |
| 2038 | < 4 | 150,000 | | 7,675 | | 157,675 | | | |
| 2039 | | 75,000 | | 2,625 | | 77,625 | | | |
| 2040 | | - (| | - | | - | | | |
| | \$ 4 | 1,415,000 | \$ | 1,045,107 | \$ | 5,460,107 | | | |
| | | | | | | | | | |

ANALYSIS OF CHANGES IN GENERAL LONG TERM DEBT YEAR ENDED SEPTEMBER 30, 2023

| | SERIES 2016 | | SERIES 2016R | | SERIES 2018 | | ŗ | FOTALS |
|---|----------------|-------------------------------------|-----------------|---------------|----------------|---------------|----------------|---------------|
| Interest Rate | - | 2.00 - 3.50% | 2.0 | 00 - 3.00% | 2.00 | 0 - 3.25% | | |
| Dates Interest Payable | | 2/1:8/1 | 2 | 2/1:8/1 | 2/ | 1:8/1 | | |
| Maturity Dates | 8/ | 1/18 to 8/1/39 | 8/1/ | 17 to 8/1/36 | 8/1/1 | 7 to 8/1/38 | | |
| Bonds Outstanding-Beginning | \$ | 860,000 | \$ | 2,870,000 | \$ | 990,000 | \$ | 4,720,000 |
| Bonds Sold During the Year Bonds Defeased During the Year Retirements During the Year | | (35,000) | | (225,000) | | - (45,000) | | (305,000) |
| Bonds Outstanding-Ending | \$ | 825,000 | \$ | 2,645,000 | \$ | 945,000 | \$ | 4,415,000 |
| Interest Paid During the Year | \$ | 24,588 | \$ | 105,750 | \$ | 30,281 | \$ | 160,619 |
| Accrued Interest Purchased Change in Accrued Interest Payable | | (117) | | (1,125) | | (225) | | - (1,467) |
| Interest on Financial Statements | \$ | 24,471 | \$ | 104,625 | \$ | 30,056 | \$ | 159,152 |
| Paying Agent | | BOKF | | BOKF | Ι | BOKF | | |
| | | Tax Bonds | Ot | her Bonds | Oth | er Bonds | Refu | anding Bonds |
| Bond Authority: Amount Authorized By Voters Amount Issued Remaining To Be Issued | \$ \$ \$ | 7,920,000 6,490,000 1,430,000 | \$ \$ \$ | - - - | \$ \$ \$ | - - - | \$ \$ \$ | 3,570,000 |
| Debt Service Fund Cash and Temporary Inv | estme: | nts balances as of | Septem | aber 30, 2023 | | | \$ | 237,130 |
| Average annual debt service payment (principal & interest) for remaining term of all debt | | | | | | | \$ | 341,257 |

COMPARATIVE SCHEDULE OF REVENUES AND EXPENDITURES - GENERAL FUND FOR THE FIVE YEARS ENDED SEPTEMBER 30, 2023

| | AMOUNTS | | | | | | |
|----------------------------------|-------------|-------------|--------------|-------------|------------|--|--|
| | 2023 | 2022 | 2021 | 2020 | 2019 | | |
| REVENUES | | | | | | | |
| Property Taxes | \$ 243,955 | \$ 218,489 | \$ 214,743 | \$ 247,567 | \$ 303,226 | | |
| Reimbursements | 2,250 | 1,961 | 18,824 | - | - | | |
| Interest | 21,993 | 3,433 | 1,700 | 6,942 | 11,335 | | |
| TOTAL REVENUES | 268,198 | 223,883 | 235,267 | 254,509 | 314,561 | | |
| <u>EXPENDITURES</u> | | | | | | | |
| Current: | | | | | | | |
| Solid Waste Disposal | 56,019 | 50,794 | 47,335 | 44,760 | 43,384 | | |
| Repairs and Maintenance | 20,033 | 22,613 | 19,633 | 22,777 | - | | |
| Amenity Center Operations | 112,464 | 86,859 | 95,996 | 61,693 | 33,277 | | |
| Accounting Fees | 14,400 | 14,400 | 14,400 | 14,400 | 14,400 | | |
| Audit Fees | 7,500 | 7,500 | 7,500 | 7,500 | 7,500 | | |
| Engineering Fees | 75,776 | 35,787 | 26,133 | 61,606 | 17,018 | | |
| Legal Fees | 54,219 | 46,103 | 50,990 | 74,983 | 62,880 | | |
| Tax Assessor/Collector | 3,514 | 4,395 | 2,983 | 3,313 | 3,537 | | |
| Director Salaries and Tax | | -(| - | - | - | | |
| Insurance | 4,045 | 2,708 | 2,669 | 3,022 | 2,566 | | |
| Legal Notices | 2,832 | 897 | 285 | 985 | 628 | | |
| Bank Charges and Other | - | - | - | - | 18 | | |
| Fiscal Agent Fees | - (| | - | - | - | | |
| Capital Expenditures | | - | 238,840 | | | | |
| TOTAL EXPENDITURES | 350,802 | 272,056 | 506,764 | 295,039 | 185,208 | | |
| OTHER FINANCING SOURCES (U | SES) | | | | | | |
| Other | <u>-</u> | | 31,368 | | | | |
| Excess (Deficit) of | | | | | | | |
| Revenues over Expenditures | \$ (82,604) | \$ (48,173) | \$ (240,129) | \$ (40,530) | \$ 129,353 | | |

COMPARATIVE SCHEDULE OF REVENUES AND EXPENDITURES - GENERAL FUND FOR THE FIVE YEARS ENDED SEPTEMBER 30, 2023

| DEDCEN | $T \cap$ | r dri | TIEC |
|--------|----------|-------|------|
| PERCEN | I U | r Ke | ULS |

| - | 2023 | 2022 | 2021 | 2020 | 2019 |
|-------------------------------|-----------|------|-------|------|------|
| <u>REVENUES</u> | | | | | |
| Property Taxes | 91% | 98% | 91% | 97% | 96% |
| Reimbursements | 1% | 1% | 8% | 0% | 0% |
| Interest | 8% | 2% | 1% | 3% | 4% |
| TOTAL REVENUES | 100% | 100% | 100% | 100% | 100% |
| <u>EXPENDITURES</u> | | | | | |
| Current: | | | | | |
| Solid Waste Disposal | 21% | 23% | 20% | 18% | 14% |
| Repairs and Maintenance | 7% | 10% | 8% | 9% | 0% |
| Amenity Center Operations | 42% | 39% | 41% | 24% | 11% |
| Accounting Fees | 5% | 6% | 6% | 6% | 5% |
| Audit Fees | 3% | 3% | 3% | 3% | 2% |
| Engineering Fees | 28% | 16% | 11% | 24% | 5% |
| Legal Fees | 20% | 21% | 22% | 29% | 20% |
| Tax Assessor/Collector | 1% | 2% | 1% | 1% | 1% |
| Director Salaries and Tax | 0% | 0% | 0% | 0% | 0% |
| Insurance | 2% | 1% | 1% | 1% | 1% |
| Legal Notices | 1% | 0% | 0% | 0% | 0% |
| Bank Charges and Other | 0% | 0% | 0% | 0% | 0% |
| Fiscal Agent Fees | 0% | 0% | 0% | 0% | 0% |
| Capital Expenditures | 0% | 0% | 102% | 0% | 0% |
| TOTAL EXPENDITURES | 131% | 122% | 215% | 116% | 59% |
| OTHER FINANCING SOURCES (USE: | <u>S)</u> | | | | |
| Other | 0% | 0% | 13% | 0% | 0% |
| Excess (Deficit) of | | | | | |
| Revenues over Expenditures | -31% | -22% | -102% | -16% | 41% |

COMPARATIVE SCHEDULE OF REVENUES AND EXPENDITURES - DEBT SERVICE FUND FOR THE FIVE YEARS ENDED SEPTEMBER 30, 2023

| | | | AMOUNTS | | |
|---------------------------------------|------------|------------|----------------|-------------|-------------|
| | 2023 | 2022 | 2021 | 2020 | 2019 |
| <u>REVENUES</u> | | | | | |
| Property Taxes | \$ 455,484 | \$ 458,163 | \$ 443,633 | \$ 414,456 | \$ 403,748 |
| Interest | 12,577 | 1,679 | 884 | 3,540 | 5,742 |
| TOTAL REVENUES | 468,061 | 459,842 | 444,517 | 417,996 | 409,490 |
| EXPENDITURES | | | | | |
| Debt Service | | | | | |
| Fiscal Agent Fees | 1,307 | 1,326 | 1,854 | 1,749 | 2,267 |
| Interest | 160,619 | 168,644 | 175,694 | 182,444 | 188,681 |
| Principal | 305,000 | 285,000 | 275,000 | 270,000 | 250,000 |
| TOTAL EXPENDITURES | 466,926 | 454,970 | 452,548 | 454,193 | 440,948 |
| OTHER FINANCING SOURCES Bond Proceeds | | | | _ | _ |
| Excess (Deficit) of | | |) * | | |
| Revenues over Expenditures | \$ 1,135 | \$ 4,872 | \$ (8,031) | \$ (36,197) | \$ (31,458) |

COMPARATIVE SCHEDULE OF REVENUES AND EXPENDITURES - DEBT SERVICE FUND FOR THE FIVE YEARS ENDED SEPTEMBER 30, 2023

| DED | CENT | \mathbf{OE} | DEV | ENUES |
|-----|------|---------------|-----|-------|
| | | | | |

| - | 2023 | 2022 | 2021 | 2020 | 2019 |
|----------------------------|------|------|------|------|------|
| REVENUES | | | | | |
| Property Taxes | 97% | 100% | 100% | 99% | 99% |
| Interest | 3% | 0% | 0% | 1% | 1% |
| TOTAL REVENUES | 100% | 100% | 100% | 100% | 100% |
| EXPENDITURES | | | | | |
| Debt Service | | | | | |
| Fiscal Agent Fees | 0% | 0% | 0% | 0% | 1% |
| Interest | 34% | 37% | 40% | 44% | 46% |
| Principal | 65% | 62% | 62% | 65% | 61% |
| TOTAL EXPENDITURES | 100% | 99% | 102% | 109% | 108% |
| OTHER FINANCING SOURCES | | | | | |
| Bond Proceeds | 0% | 0% | 0% | 0% | 0% |
| Excess (Deficit) of | | | | | |
| Revenues over Expenditures | 0% | 1% | -2% | -9% | -8% |

BOARD MEMBERS, KEY PERSONNEL, AND CONSULTANTS YEAR ENDED SEPTEMBER 30, 2023

DISTRICT MAILING ADDRESS: <u>c/o Lloyd Gosselink Rochelle & Townsend 816 Congress Av #1900 Austin TX 78701</u>

DISTRICT BUSINESS TELEPHONE NUMBER: (512) 322-5800

LIMITS ON FEES OF OFFICE THAT A DIRECTOR MAY RECEIVE DURING A FISCAL YEAR: \$7,200

| NAMES | TERM OF OFFICE | SAL. FYE 9 | | REIMBURSEM FYE 9/30/2 | | TITLE AT YEAR END |
|--------------------------------|---------------------|---------------|--------|--------------------------|---|----------------------|
| <u>DIRECTORS</u> | | | | | | |
| James Koerner | Elected 5/22-5/26 | \$ | - | \$ | - | President |
| Ronald Ubertini | Elected 5/20-5/24 | | - | | - | Vice-President |
| Kim Clifford | Elected 5/20-5/24 | | - | | - | Secretary |
| Vito Sciaraffia | Appointed 1/23-5/26 | V | - | \sim | - | Asst Sec |
| Keri Parker | Appointed 5/22-5/26 | | - | | - | Asst Sec |
| Payments to Retiring Directors | (24) | \$ | (-) | \$ | | |
| | | 2 | | 3 | | |
| CONSULTANTS | | • | | | | |
| Lloyd Gosselink Rochelle & T | Sownsend, PC | \$ | 54,219 | \$ | - | Attorney |
| Quiddity | | \$ | 75,776 | \$ | - | Engineer |
| West Davis and Company, LL | P | \$ | 7,500 | \$ | - | Auditor |
| Montoya & Monzingo | | \$ | 14,400 | \$ | - | Accountant |
| Travis County Tax Collector | | \$ | 3,514 | \$ | - | Tax Collector |



PRINCIPAL TAXPAYERS SEPTEMBER 30, 2023

| | Taxpayer | Taxable Assessed Value | % of 2023 Certified Taxable Assessed Value |
|------------|----------|------------------------------|--|
| Individual | | \$ 3,818,175 | 1.00% |
| Individual | | 3,172,283 | 0.83% |
| Individual | | 3,132,537 | 0.82% |
| Individual | | 2,994,697 | 0.78% |
| Individual | | 2,872,385 | 0.75% |
| Individual | | 2,871,054 | 0.75% |
| Individual | | 2,850,000 | 0.75% |
| Individual | | 2,765,718 | 0.72% |
| Individual | | 2,750,000 | 0.72% |
| Individual | | 2,723,948 | 0.71% |
| Total | | \$ 29,950,797 | 7.83% |

ASSESSED VALUE BY CLASSIFICATION SEPTEMBER 30, 2023

| Type of Property | 2023 Taxable Assessed Value |
|-----------------------------------|--|
| Land | \$ 169,736,873 |
| Improvements | 319,886,014 |
| Personal Property | 87,693 |
| Less: Homestead Cap | (105,454,484) |
| Total Assessed Valuation | 384,256,096 |
| Exemptions | 1,916,020 |
| Total Taxable Appraised Valuation | \$ 382,340,076 |

See accompanying independent auditor's report

Agenda Item No. 8

Discuss, consider, and take action to adopt Order Calling Directors Election and authorize publication of notice (*Discutir*, considerar y tomar medidas para adoptar la Orden que Llama la Elección de Directores y autorizar la publicación del aviso).

ORDER CALLING 2024 DIRECTORS ELECTION

| § | | | | |
|---|--|--|--|--|
| § | | | | |
| TRICT § | | | | |
| are Municipal Utility District (the "District") met in ue notice, at The Belvedere Amenity Center, 17400 eeting place within the boundaries of the District, on alled of the members of the Board of Directors, to wit: | | | | |
| r President ni Vice President Secretary Assistant Secretary Assistant Secretary | | | | |
| ent, except Director | | | | |
| ness conducted by the Board, Director loved its adoption, which motion was seconded by an and the question being put to the Board of Directors, te: | | | | |
| "; "No" | | | | |
| The Order thus adopted is as follows: | | | | |
| | | | | |

WHEREAS, Section 49.103 of the Texas Water Code requires that elections for members of the board of a district shall be held on the uniform election date established by the Texas Election Code in May of even-numbered years; and

WHEREAS, Sections 2.051-2.053 of the Texas Election Code establish a procedure for declaring unopposed candidates elected to office without holding the election; and

WHEREAS, in the interest of increasing the efficiency and effectiveness of local governments, local governments may contract or agree with each other to perform governmental functions and services in accordance with Chapter 791 of the Texas Government Code; and

WHEREAS, Section 31.092 of the Texas Election Code authorizes the county elections officer to contract with the governing body of a political subdivision situated wholly or partly in the county served by the officer to perform election services in any one or more elections ordered by the political subdivision; and

WHEREAS, the Board of Directors of the District contracts with Travis County for the provision of election services and is contracting with those entities with overlapping jurisdictions for joint elections; and

WHEREAS, the Board of Directors wishes to proceed with the ordering of the directors' election to be held on May 4, 2024; and

WHEREAS, in the event the directors' election is uncontested, the Board of Directors will follow the procedures for election of unopposed candidate established by Section 2.051-2.053 of the Texas Election Code.

NOW THEREFORE, BE IT ORDERED BY THE BOARD OF DIRECTORS OF BELVEDERE MUNICIPAL UTILITY DISTRICT THAT:

<u>Section 1</u>: The matters and facts set out in the preamble of this order are hereby found and declared to be true and complete.

Section 2: An election shall be held by the District on the 4th of May, 2024, between the hours of 7:00 a.m. and 7:00 p.m., at the polling place locations on **Exhibit A**, places which the Board of Directors of the District, after duly considering the requirements of the Texas Election Code, finds to be proper places for conducting said election, pursuant to an agreement under Section 31.092, Texas Election Code, at which there shall be submitted the question of the election of two (2) directors, each of whom will serve four (4) year terms.

Section 3: Voting in said election on Election Day and during early voting by personal appearance shall be by the use of the Election Systems & Software Express Vote System, which shall have available both English and Spanish and shall conform to the requirements of the Texas Election Code. Oral bilingual assistance shall be available during the election and may be obtained by contacting the Presiding Judge.

The electronic voting equipment used in the election shall include the names of all candidates for the office of director who filed applications to have their names printed on the ballot by 5:00 p.m. seventy-eight (78) days prior to the election and blank spaces for write-in votes. Any person interested in applying to be a candidate for the office of director may obtain an application to have his/her name printed on the ballot at the offices of the District's General Counsel, Lloyd Gosselink Rochelle & Townsend, P.C., 816 Congress Avenue, Suite 1900, Austin, Texas 78701, during the hours of 8:30 a.m. to 5:30 p.m.; or by sending an email to elections@lglawfirm.com. The deadline for candidates to file applications to have their name on the ballot is 5:00 p.m. on February 16, 2024, and the deadline for write-in candidates to file a declaration of write-in candidacy is 5:00 p.m. on February 20, 2024.

Each voter may vote for up to two (2) candidates on the ballot for director by placing an "X" in the square beside the person's name or by writing the name or names of a person or persons who file a valid declaration of write-in candidacy in the blank spaces provided.

Section 4: The boundaries of the District are hereby designated as and shall constitute one (1) election precinct. The District will contract with Travis County to conduct the election in accordance with an Election Agreement. Pursuant to the Election Agreement, Travis County will designate the Presiding Judge. The Presiding Judge may appoint, as he or she deems necessary, clerks to assist in the conduct of the election.

The Travis County Election Officers shall serve as the Early Voting Clerks to conduct early voting. Early voting in the election by personal appearance shall begin on April 22, 2024 and shall continue through April 30, 2024, except for Sundays and official state holidays. The places as designated by Travis County and at which early voting shall be conducted are listed on the attached **Exhibit B**.

The early voting clerk's mailing address to which ballot applications and ballots to be voted by mail may be sent is:

Belvedere Municipal Utility District c/o Lloyd Gosselink Rochelle & Townsend, P.C. 816 Congress Avenue, Suite 1900 Austin, Texas 78701. ATTN: David J. Klein elections@lglawfirm.com

District website: www.belvederemud.org

The last day to submit to the District a request for ballot by mail is April 23, 2024.

Pursuant to the Election Agreement, Travis County will designate the Presiding Judge of the Early Ballot Board, the members of which shall be the precinct election officers serving the election precinct as provided in Section 87.004 of the Texas Election Code.

<u>Section 5</u>: The election shall be held and conducted and returns made to this Board of Directors in accordance with the Texas Election Code, as amended.

<u>Section 6</u>: All qualified resident electors of the District shall be entitled to vote in the election.

<u>Section 7</u>: The Secretary of the Board of Directors is hereby directed to determine if the candidates are unopposed for election based on the following conditions:

(1) Only one candidate's name is to be placed on the ballot for each director position available, and

(2) No candidate's name is to be placed on a list of write-in candidates for the office of director.

If such circumstances exist, the Secretary of the Board of Directors shall certify in writing which, if any, candidates are unopposed for election to the office of director. The certification shall be delivered to the Board of Directors as soon as possible after the filing deadlines for placement on the ballot and list of write-in candidates. On receipt of the certification, the Board of Directors may declare each unopposed candidate elected to office, the election for that position will not be held, and a copy of the order declaring the candidate elected shall be posted at the polling place on Election Day.

<u>Section 8</u>: Pursuant to Section 31.123, Texas Election Code, the Secretary of the Board hereby appoints David J. Klein, Lloyd Gosselink Rochelle & Townsend, P.C., 816 Congress Avenue, Suite 1900, Austin, Texas 78701 as the District's agent for this election.

Section 9: To the extent the results of the election are not declared in accordance with Section 7 of this Order, the Secretary of the Board is hereby directed to provide notice of this election, in English and Spanish, by any one or more of the following methods in accordance with Section 4.003, Texas Election Code:

- (1) By publishing the notice at least once, not earlier than the 30th day or later than the 10th day before Election Day in a newspaper of general circulation in the territory if none is published in the jurisdiction of the authority responsible for giving the notice; or
- (2) By posting, not later than the 21st day before Election Day, a copy of the notice at a public place in each election precinct that is in the jurisdiction of the authority responsible for giving the notice; or
- (3) By mailing, not later than the 10th day before Election Day, a copy of the notice to each registered voter of the territory that is covered by the election and is in the jurisdiction of the authority responsible for giving the notice.

<u>Section 10</u>: The President and Secretary are authorized and directed to take any action necessary to carry out the provisions of this order.

PASSED AND APPROVED THE 16th day of January, 2024.

| ATTEST: | James Koerner President, Board of Directors |
|--|---|
| Kim Clifford Secretary, Board of Directors | |
| (DISTRICT SEAL) | |

EXHIBIT A

Travis County Election Day Locations

EXHIBIT B

Travis County Early Voting Locations

Agenda Item No. 11

Discuss, consider, and take action regarding regulation, improvement, maintenance, and repair of existing and future assets owned or maintained by the District, including, but not limited to:

- a. Report from the District's Engineer;
- b. Vegetated filter strip inspections;
- c. Notice of Violation concerning culvert/ditch work on property at 8316 Verde Mesa;
- d. Update on culvert/ditch work along Springdale Ridge;
- e. Playground maintenance work update; and
- f. Trail maintenance.



January 12, 2024

Board of Directors
Belvedere Municipal Utility District
c/o Lloyd Gosselink Rochelle & Townsend, P.C.
816 Congress Ave., Suite 1900
Austin, TX 78701

Re: Monthly Status Report

Belvedere MUD Regular Board Meeting of January 16, 2024

Dear Directors:

The following is a brief summary that describes our activities since the last meeting:

1. Drainage Facilities

- a. <u>Verde Mesa Cove</u>— The district issued a violation at 8313 Verde Mesa regarding drainage ditch modifications. The engineering subcommittee agreed to work with the homeowner and builder to ensure the ditch grading is acceptable.
- b. <u>Lakewood Ridge Cove</u>- We coordinated with the engineering subcommittee to review a proposed response to a resident related to proposed ditch grading.
- c. Ditch lining evaluations No report at this time.
- d. <u>Drainage System Issue Resolution Guidelines</u> We collaborated with the engineering subcommittee to review Quiddity's suggested edits to the guidelines dated 09/12/23. After review and discussion with the subcommittee, the subcommittee agreed to move forward with the version of the guidelines dated 9/12/23. A copy of the guidelines is attached.

Board Action: Consider approval of the drainage guidelines.

- 2. Water Quality Facilities No report at this time
- 3. Trail Facilities
 - a. <u>Maintenance</u> No report at this time.
- 4. **Preservation Ranch** We have coordinated with the subcommittee for the Preservation Ranch development items and have researched existing Belvedere waterlines as requested. Copies of Belvedere plans have been provided to the subcommittee.



Board of Directors Belvedere MUD Page 2 January 12, 2024

Should you have any questions or need additional information, please notify us.

Sincerely,

Meagan Norris, P.E.

Meaganforis

MNN/mnn

K:\16654\16654-0900-23 2023 General Consultation (Belvedere MUD\Meeting Files\Status Reports\Status Report for Belvedere 20240112.docx

DRAFT (9/12/23)

Belvedere Municipal Utility District Drainage System Issue Resolution Guidelines

The Belvedere Municipal Utility District (District) owns and operates the drainage facilities serving the District. Design Criteria and Requirements for the District's Drainage System (DDC&R) are as established by the District's Engineer. The District Engineer shall monitor the proper operation and maintenance of the District's drainage facilities. The Board shall from time to time approve updates to the DDC&R including, but not limited to additions or alterations to the District's Drainage System due to erosion, flooding, variation in expected water flows or changes in water pathways, as recommended by the District Engineer.

Lot drainage shall follow the natural drainage to the street, utility easement or natural grade elevations. Each Owner is responsible for managing lot surface drainage. All requirements of the District or other governmental agencies also must be met. It is the Owner's responsibility to determine compliance with all District or other governmental requirements. Consistent therewith, a lot owner shall direct rainwater and/or irrigation runoff from his or her lot to appropriate drainage areas or easements so as to minimize the impact of the runoff on neighboring lots. If an issue regarding runoff is brought to the attention of the Board, the Board (with guidance from the District Engineer) may, in its sole discretion, seek to help facilitate identification of the source of any problem and/or recommend a resolution thereof. However, resolution of any such matter shall remain the responsibility of the relevant lot owners.

A lot owner is also responsible for ensuring that all Improvements on his or her lot are in compliance with the DDC&R. If changes are made to the DCC&R, the lot owner shall be responsible for bringing any lot Improvements into compliance. The Board (with guidance from the District Engineer) shall provide guidance to the lot owner with regards to what is required to come into compliance. However, any additional costs incurred by the Board (including legal and engineering fees) to bring an Improvement into compliance will be the responsibility of the lot owner. Notwithstanding the foregoing, if a change to the DDC&R for a given lot is caused by (i) Improvements on or topography changes to one or more lots and/or common areas other than the lot where the change is required or (ii) increases in expected water flows or changes in water pathways, the Board (with guidance from the District Engineer) shall assist in determining the party (or parties) responsible for implementing the required changes and the extent to which each party shall bear the costs thereof.

If changes to the DDC&R are located on common areas within the District or caused by alterations to the topography directly attributable to acts undertaken by the District, the District shall bear (i) the responsibility for implementing the changes to the DDC&R and (ii) all of the cost thereof.