

KT-670/650/560

Thermal Imaging Camera index: WMXXKT670, WMXXKT650, WMXXKT560



OVERVIEW

The Sonel KT Series Thermal Imagers are budget-friendly yet offer highly accurate temperature measurements. Robustly designed and constructed, they are ideally suited for:

- » Troubleshooting electrical installations, wiring, panels, motors, breakers, transformers, switchgear, and electrical equipment;
- » Monitoring the thermal performance of industrial manufacturing processes;
- » Identifying overheating of mechanical and electro-mechanical components;
- » Inspecting buildings for insulation leaks, energy audits, HVAC/R equipment, water damage, and pests;
- » Locating hidden heat sources (of people, animals, objects) in dark / low-light conditions.


USER FRIENDLY OPERATION

The user-friendly design, light weight, and intuitive handling make Sonel thermal cameras a pleasure to use. Experienced or new users needing a professional diagnostic tool will find the menus easy to navigate via the touchscreen. Both the touchscreen and the lens swivel independently to view objects of interest that are difficult to access from any angle.

KEY FEATURES

- » Removable Li-ion battery with 4 hour working time;
- » 5" large rotating touchscreen with no image cropping;
- » High brightness display gives detailed information in high ambient light or outdoors:
- » Save IR images and videos (to SD card or directly to a PC);
- » Built-in Report module for complete thermal analysis in the camera;
- » View images as: IR, visual, "picture in picture" and MIF mode (combined visual and IR):
- » Add voice and text notes, draw graphical symbols (arrows or circles) on images
- » 5Mpix visual camera;
- » GPS, digital compass, LED flashlight and laser pointer;
- » Micro USB 2.0, Wi-Fi, Bluetooth®, Gigabit Ethernet, Mini USB and SD slot for data transfer;
- » ThermoAnalyze2 Software for PC.





page 1 / 4 www.sonel.pl/en



SPECIFICATIONS

Model	KT-560	KT-650	KT-670	
Detector type	384x288 640x480			
Spectral range	8 to 14 um			
Thermal sensitivity	50mk	40mk	30mk	
Lens (FOV /focal length	21.7°*16.4/25mm, 24.6°*18.5/25mm, (optional: 40.5°*31.0°/11.8mm or 10.0°*7.5°/55mm) (optional: 45.4°*34.9°/13mm or 11.3°*8.5°/55mm)			
Display	5", 1280x720, HQ touch LCD			
Viewfinder	1280x960 LCOS			
Picture type	IR image/Visual image/PIP/MIF (combined)			
Zoom	1 to 4x 1 to 10x		1 to 10x	
Temperature range	Filter 1: -20°C to 150°C / -4°F to 302°F Filter 2: 150°C to 800°C / 302°F to 1472°F Optional Filter: up to 2000°C / 3632°F			
Accuracy	±2°C or 2% of reading			
Image Analysis Modes	5 points, 2 lines, 5 polygons; temperature display: min, max, avg; isotherm; dew point; temperature alarm	8 points, 8 lines, 8 polygons; temperature display: min, max, avg; isotherm; dew point; temperature alarm	10 points, 10 lines, 10 polygons; temperature display: min, max, avg; isotherm; dew point; temperature alarm	
Palette	8		10	
Emissivity	adjustable from 0.01 to 1.00 or from the list of materials			
Measurement correction	adjustable: distance, relative humidity, ambient temperature			
File format	JPG			
Notes to pictures	Voice note (up to 60s), text, graphical		Voice note (up to 60s), text, graphical, additional visual pictures	
Reports module	Reports to PDF, printing via WiFi directly from the camera, or via PC			
Video file format	H.264 (with temperature info)			
Built-in functions	Visual camera 5MP, LED flashlight, GPS, laser pointer, microphon, loudspeaker, digital compass light sensor			
Wireless communication	WiF	i	WiFi / Bluetooth®	
Interface	SD card, LAN 1 Gb/s, mini HDMI, micro USB 2.0			
Power supply	Li-ion battery (work time >4 hours), built-in charger, AC adapter 110-230 V, 50/60Hz			
Work temperature	-15°C to 50°C / 5°F to 122°F			
Storage temperature	-40°C to 70°C / -40°F to 158°F			
Humidity	10% to 95%			
Shock / vibration	25G, IEC 60068-2-29/ 2G, IEC 60068-2-6			
Casing	IP54			
Weight		1.3 kg / 2.9 lbs (with battery)		

page 2 / 4 www.sonel.pl/en




STANDARD ACCESSORIES:

Rechargeable Li-Ion battery	WAAKU18
Power adapter	WAZASZ13
USB cable(A to Micro B Type)	WAPRZUSBMICRO
RJ45 cable	WAPRZRJ45
HDMI cable	WAPRZHDMI
16G SD memory card	WAPOZSD16
Shoulder strap	WAPOZPAS3
Soft carrying bag, M11	WAFUTM11
Rugged carrying case, hard, L9	WAWALXL9

ADDITIONAL ACCESSORIES:

External battery charger	WAZASZ14
HDMI to RCA converter	WAADAHDMIXRCP
High temp filter	WAADAOF1
42.1°×32.2°/13mm wide angle lens (KT-560)	WAADAO13V560
10.4°×7.8°/55mm tele lens (KT-560)	WAADAO55V560
45.4°×34.9°/13mm wide angle lens (KT-657/670)	WAADAO13V650
11.3°×8.5°/55mm tele lens (KT-650/670)	WAADAO55V650

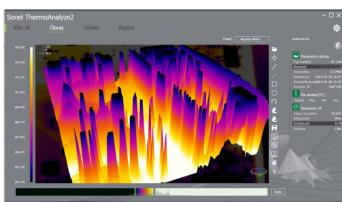




page 3 / 4 www.sonel.pl/en



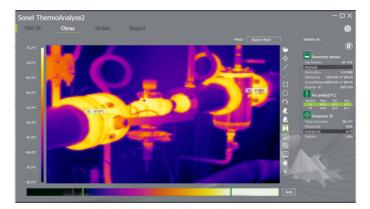


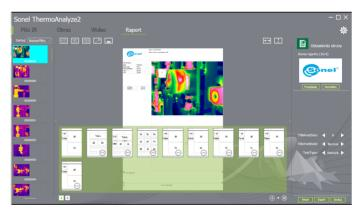


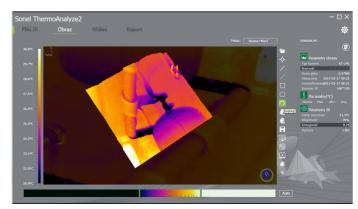
SONEL THERMOANALYZE 2

Software for analyses and reports, included in the thermal imager kit.

- capability of correcting emissivity factor for part of or the entire thermal image – the factor can be corrected for each selected area individually,
- » selection of analysed areas selecting a rectangular, oval or area of any shape,
- » readout of temperature at any point placing the cursor over the "Information" window results in the continuous readout of the temperature and current coordinates as well as other available saved information (maximum temperature, humidity, emissivity),
- » use of Infra Fusion technology a thermal image is overlaid on part of the visual image in any user-selected palette. The thermal image is overlaid with selected transparency, thus allowing for the optimal presentation and the marking of areas of interest, especially, if it is difficult to visually compare spots in the thermogram with the details of the visual image of the object under observation,
- » determining and readout of the minimum, maximum and average temperature for the entire area, as well as for each selected area. Selection of a section (straight line or polyline),
- » creation of reports in a simple way, a report can include all the required elements – thermal images, corresponding visual images,
- » records of all the introduced corrections as well as characteristic points in order to enable further analysis at a later date,
- » selection of the visually optimal colour palette (from 9 palettes available in the software) for the best visual presentation of temperature changes. Definition of the temperature range for the best presentation of temperature distribution (manual or automatic mode available),
- » this software has an unlimited license it can be used simultaneously on many PCs.







page 4 / 4 www.sonel.pl/en