






Warm woods. Classic details. Modern conveniences. Kemper helps you create rooms that are as beautiful as they are functional.

Precision engineered and backed by our
Limited Lifetime Warranty, Kemper cabinets give
you years of performance and pleasure.

- 04 Bathrooms
- 18 Organization
- 20 Door Styles
- 30 Finishes
- 33 Hardware
- 34 Construction











- 1. UTILITY EASY ACCESS CABINET
- 2. STRAIGHT ANGLE CROWN MOULDING
- 3. CABMAT™












- 1. COSMETIC ORGANIZER
- 2. VANITY CHROME ROLL-OUT RACK
- 3. FURNITURE VALANCE TOEKICK
- 4. INVERTED FRAME ON BASE CABINET











- 1. VANITY U-SHAPED ROLLOUTS
- 2. VANITY WALL CABINET WITH TOWEL BAR
- 3. VANITY SINK BASE SUPERCABINET™ WITH WASTEBASKET
- 4. VANITY BASE EASY REACH CABINET









- 1. VANITY MIRROR
- 2. QUEEN ANNE LEG
- 3. BAROQUE MOULDING INSERT









- 1. VANITY COSMETIC CENTER DRAWER BASE CABINET
- 2. VANITY SINK BASE SUPERCABINET™
- 3. LINEN CLOSET CABINET







- 1. 5-PIECE DRAWER FRONT
- 2. VANITY HAMPER











- 1. WINE STORAGE CABINET; WALL OPEN CABINET
- 2. TOEKICK TULIP FOOT
- 3. FLUTED FILLER
- 4. LYNDHURST ART GLASS



ORGANIZATION



- 1. VANITY COSMETIC DRAWER
- 2. LINEN CLOSET WITH REMOVABLE HAMPER
- 3. VANITY SINK BASE CABINET WITH WASTEBASKET
- 4. WINE STORAGE CABINET; WALL OPEN CABINET

- 5. VANITY PULLOUT CABINET
- 6. TWO DRAWER BASE CABINET WITH ROLL TRAY
- 7. STRAIGHT TAMBOUR CABINET
- 8. VANITY CHROME ROLLOUT RACK
- 9. BASE OPEN CABINET
- 10. REMOVABLE HAMPERS

- 11. VANITY SINK BASE SUPERCABINET™
- 12. VANITY COSMETIC CENTER BASE CABINET
- 13. VANITY U-SHAPED ROLLOUTS
- 14. VANITY BASE EASY REACH CABINET
- 15. LINEN CLOSET WITH CHROME ROLLOUT RACKS

• Distressing Technique Available

MAPLE MAPLE



Amstead full overlay



Amstead full overlay slab drawer front option



Ashridge full overlay



Baxter full overlay



Bellmont • full overlay



Dutton full overlay



Fairbrook partial overlay



Fairbrook Arch partial overlay



Hardin full overlay



Hardin full overlay slab drawer front option



Butler full overlay



Butler full overlay slab drawer front option



Caprice full overlay



Cotter full overlay



Cotterfull overlay slab drawer front option



Herrington • full overlay



Herrington •
full overlay
5-piece drawer front option



Herrington Arch • full overlay



Larson full overlay



Larsonfull overlay
5-piece drawer front option



Darby • full overlay



Darby • full overlay slab drawer front option



Dewitt • partial overlay



Dewitt •
partial overlay
raised drawer front option



Dewitt Arch • partial overlay



Lawton full overlay



Lawtonfull overlay
5-piece drawer front option



Lynnville full overlay



Lynnvillefull overlay
5-piece drawer front option



Kingston • full overlay

MAPLE



Kingston • full overlay 5-piece drawer front option



Manchester partial overlay



Northrope full overlay



* Optional Solid Reverse Raised Center Panel Available

• Distressing Technique Available

Northrope full overlay 5-piece drawer front option



Provence • full overlay



Branson • partial overlay



Branson Cathedral • partial overlay



Copley • full overlay



Copley Arch • full overlay



Danbury partial overlay



Provence • full overlay 5-piece drawer front option



Provence Arch • full overlay



Rennie full overlay



Rennie full overlay 5-piece drawer front option



Rennie Arch full overlay



Danbury Cathedral partial overlay



Dewitt • partial overlay



Dewitt • partial overlay raised drawer front option



Dewitt Arch • partial overlay



Larson full overlay



Springdale Arch • partial overlay



Springdale • partial overlay



Warwick full overlay



Whitman * full overlay



Whitman * full overlay slab drawer front option



Larson full overlay 5-piece drawer front option



Northrope full overlay



Northrope full overlay 5-piece drawer front option



Wakefield partial overlay



Wakefield Cathedral partial overlay

24



Gallatin •
full overlay
5-piece drawer front option



Henshaw • partial overlay



Larson full overlay



Larson
full overlay
5-piece drawer front option



Gallatin • full overlay



Gallatin ●
full overlay
5-piece drawer front option



Henshaw • partial overlay



Larsonfull overlay
5-piece drawer front option



Lawton full overlay



Lawtonfull overlay
5-piece drawer front option



Kingston • full overlay



Kingston •
full overlay
5-piece drawer front option



Northrope full overlay



Lawton full overlay



Lawtonfull overlay
5-piece drawer front option



Northrope full overlay



full overlay

Northrope full overlay 5-piece drawer front option



Whitman * full overlay



Northrope full overlay 5-piece drawer front option



Whitman * full overlay



Whitman *
full overlay
slab drawer front option



Whitman *
full overlay
slab drawer front option

Distressing Technique Available



Amstead full overlay



Amstead full overlay slab drawer front option



Ashridge full overlay



Baxter full overlay



Bellmont • full overlay



Dutton full overlay



Fairbrook partial overlay



Fairbrook Arch
partial overlay



Distressing Technique Available

Hardin full overlay



Hardin full overlay slab drawer front option



Butler full overlay



Butlerfull overlay
slab drawer front option



Caprice full overlay



Cerise • partial overlay



Cerise Arch • partial overlay



Herrington • full overlay



Herrington •
full overlay
5-piece drawer front option



Herrington Arch • full overlay



Kingston • full overlay



Kingston • full overlay 5-piece drawer front option



Cotter full overlay



Cotter full overlay slab drawer front option



Dewitt • partial overlay



Dewitt •
partial overlay
raised drawer front option



Dewitt Arch • partial overlay



Larson full overlay



Larsonfull overlay
5-piece drawer front option



Lawton full overlay



Lawtonfull overlay
5-piece drawer front option



Lynnville full overlay

DOOR STYLES

- * Optional Solid Reverse Raised Center Panel Available
- Distressing Technique Available

PURESTYLE™ **CHERRY** THERMOFOIL



Lynnville full overlay 5-piece drawer front option



Northrope full overlay



Northrope full overlay 5-piece drawer front option



Rennie full overlay



Rennie full overlay 5-piece drawer front option



Sebring full overlay



Sebring full overlay 5-piece drawer front option



Shafer full overlay



Vaille full overlay



Rennie Arch full overlay



Warwick full overlay



Whitman * full overlay



Whitman * full overlay slab drawer front option

SPECIALTY LAMINATE



Troxel full overlay



Taro full overlay



White



White with Metallic

HICKORY



Emmett • partial overlay



Emmett Cathedral partial overlay



Whitman full overlay



Whitman * full overlay slab drawer front option

ALUMINUM FRAME DOORS*



Aluminum Finish with Matching Panel



Brushed Stainless Finish with Matching Panel



Brushed Stainless Finish with Frost Glass



Oil Rubbed Bronze Finish with Frost Glass



White Powder Coat Finish with Frost Glass

Also available in Aluminum Finish with Frost Glass

28

FINISHES

- · Not available on Caprice
- Heirlooming available (except on Caprice Black)
- + Heirlooming not available

- Available on Shafer
- · Not available on Caprice
- Heirlooming available
- ▲ Available on Taro Available on Troxel

MAPLE

* The door and/or drawer front center panel may be constructed of Medium Density Fiberboard (MDF), except Warwick and Lynnville door styles, or when Distressing or Heirlooming is specified.

Storm

STANDARD FINISHES























Tundra

WOOD TONE GLAZES •







Palomino

Sahara



Whiskey Black

Seal

OPAQUES **


















Cloud+

Black

30

Coconut+

Forest Floor

Dover+



Maritime



Pearl+

Pearl with

Pearl with

Grey Stone+

Amaretto Crème+

OPAQUE GLAZES ***



Cloud with Amaretto Crème+

Cloud with

0asis

Toasted Almond+









Tidal Mist



Toasted Almond+

Amaretto Crème+







Toasted Almond+

Dover with

Grey Stone+

Dover with

Amaretto Crème+





Egret with

Egret with

Toasted Almond+

Amaretto Crème+





Maritime with

Toasted Almond









Pearl with Toasted Almond+

CHERRY


Brierwood

Havana

STANDARD FINISHES













Natural







WOOD TONE GLAZES •

Henna

Coffee





HICKORY

Black Forest

STANDARD FINISHES



Light

Seal



Natural

Thatch



Palomino







THERMOFOIL

WOOD TONE GLAZES



Coffee

PURESTYLE™



STANDARD FINISH

SPECIALTY LAMINATE STANDARD FINISHES











kempercabinets.com/finishes

FINISHES

Heirlooming available

ALDER / RUSTIC ALDER

STANDARD FINISHES



Brierwood











Havana



Natural

Sahara

Seal

Thatch



Wheat

WOOD TONE GLAZES











OAK

32

STANDARD FINISHES



Cattail













Sahara







Tundra

WOOD TONE GLAZES










OPAQUES •

HEIRLOOMING

Add character and depth to select finishes with over-sanding on edges and profiles for a naturally worn-to-the-wood appearance that says old world charm. Available in the following finishes: Black, Forest Floor, Juniper Berry, Maritime, Oasis, Storm and Tidal Mist. See your designer for availability on trim pieces.

DISTRESSING

Our distressing technique creates a finish with unique and appealing imperfections, such as dents, wormholes, chisel marks and other natural wear signs. Available on solid raised panel doors: Bellmont, Branson, Cerise, Copley, Darby, Dewitt, Emmett, Gallatin, Hardin, Henshaw, Herrington, Kingston, Provence, and Springdale. Not available on Coconut, Dover, Pearl or White.



HARDWARE

TRADITIONAL



TRANSITIONAL



CONTEMPORARY



- HEFTY 3/8" THICK LOAD-BEARING PANEL EXTENDS THE ENTIRE WIDTH AND HEIGHT OF THE WALL CABINET
- PROVIDES UNWAVERING STRUCTURAL SUPPORT FOR THE LIFE OF THE WALL CABINET
- NO CENTER DIVIDER OBSTRUCTING ACCESS TO ITEMS







• Undermount, full-extension

FOR DRAWERS







PERFORMANCE: QUIET WITH OUR SMART STOPTM CLOSING MECHANISMS

SMART STOP IHC HINGES FOR DOORS Premium integrated hinges with adjustability



SMART STOP IHC FOR ROLL TRAYS

 Smooth closing action standard on roll trays



1/2" THICK SIDES, TOP & BOTTOM

 Substantial thickness for strong. consistent durability.

Kemper® construction materials start with high-quality furniture

board, a choice material commonly used throughout the industry, as

standard. However, when plywood is desired, Kemper offers various

options that meet your budget and

project requirements.



1/2" THICK I-BEAM BRACES

 Front-to-back lineal braces integrate sides, back and face frame for construction, shipping and installation stability.



DOVETAIL DRAWER WITH ¾" NOMINAL THICK ALL-WOOD SIDES & FULL **EXTENSION GUIDES**

- Furniture quality joinery for lasting performance.
- Includes protective clear-coat for easy wiping and cleaning.
- Undermount guides allow drawer to extend completely.



34" THICK ADJUSTABLE **SHELVING**

- Thickness enhances interior cabinet stability and support of large loads.
- Secured with clips at ends and back for extra support.





*All plywood components meet ANSI/HPVA HP-1 standards, and may contain MDF or particleboard.





Finished veneer for visible ends



ALL PLYWOOD* A mark of quality craftsmanship



NATURAL FINISHED VENEER INTERIOR

 A standard feature on All Plywood* Construction cabinets



BEAUTY, FUNCTION, STRENGTH, PERFORMANCE. NOW AND FOUREVER™

These are the 4 pillars underlying our guiding philosophy.

They are why Kemper is a name trusted by professionals and embraced by homeowners.

A brand respected for staying a step ahead of emerging trends while knowing exactly where your needs lie today.

This is what makes FourEver Quality Assurance from Kemper unique in the industry. It's a promise we've been keeping right from the start: To deliver Beauty, Function, Strength and Performance with every order, every install, and every follow-up.







Since 1926 Kemper Cabinets has earned its reputation as one of America's top cabinet makers. From the design of the doors and drawer fronts to the choice of materials, finishes, hardware, and storage solutions, Kemper delivers just-what-you-wanted results that are built to last.









www.kempercabinets.com

Kemper is a certified brand in the Kitchen Cabinet Manufacturers Association (KCMA) Environmental Stewardship Program. The program recognizes companies that demonstrate an ongoing commitment to environmental practices and sustainability.

Styles, product availability and construction may vary slightly from those shown in this catalog due to material availability and/or design evolution. Specifications are subject to change without notice. For more details check with your designer.

Product photography and illustrations have been reproduced as accurately as printing technologies permit. To ensure highest satisfaction, we strongly recommend you view an actual sample for best color, wood grain and finish representation.

Front cover image: Caprice Maple Forest Floor