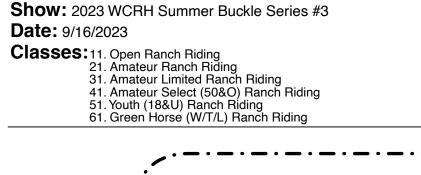
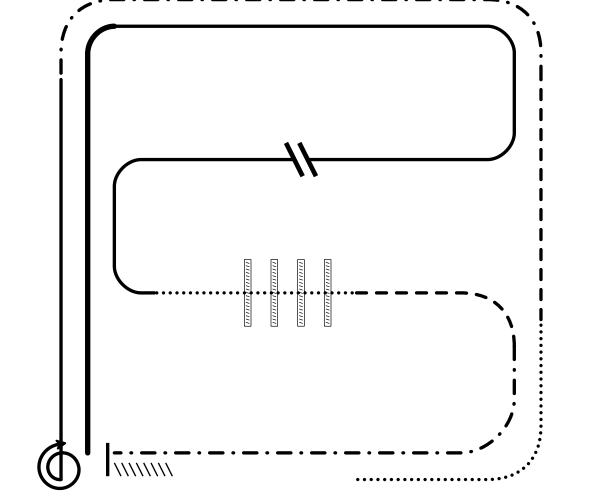
RANCH RIDING

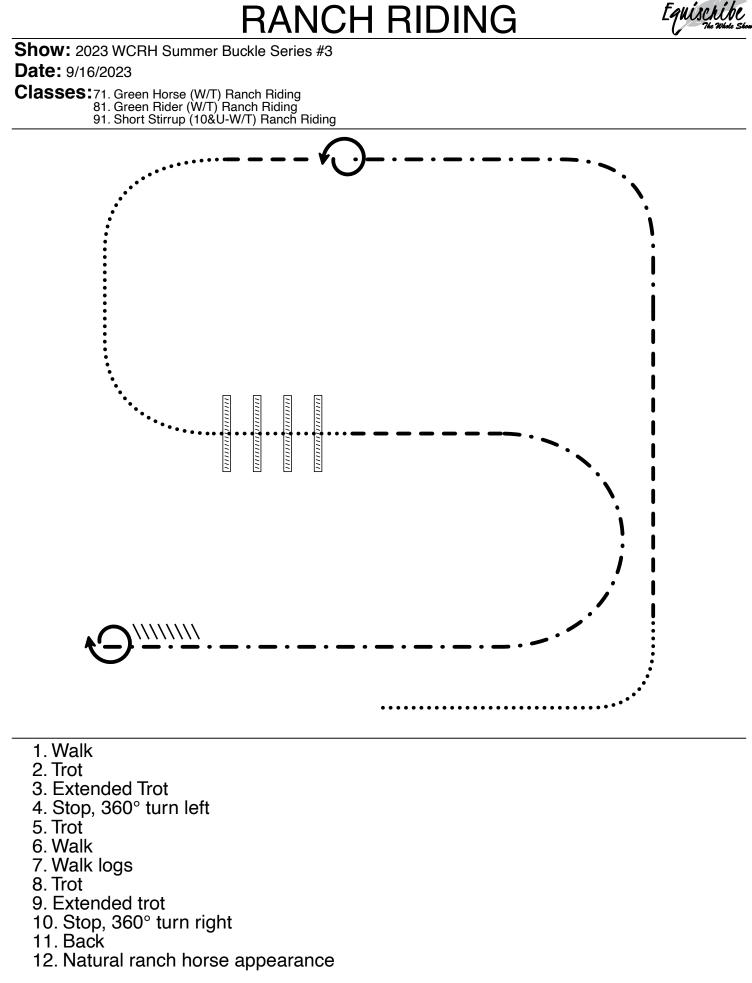


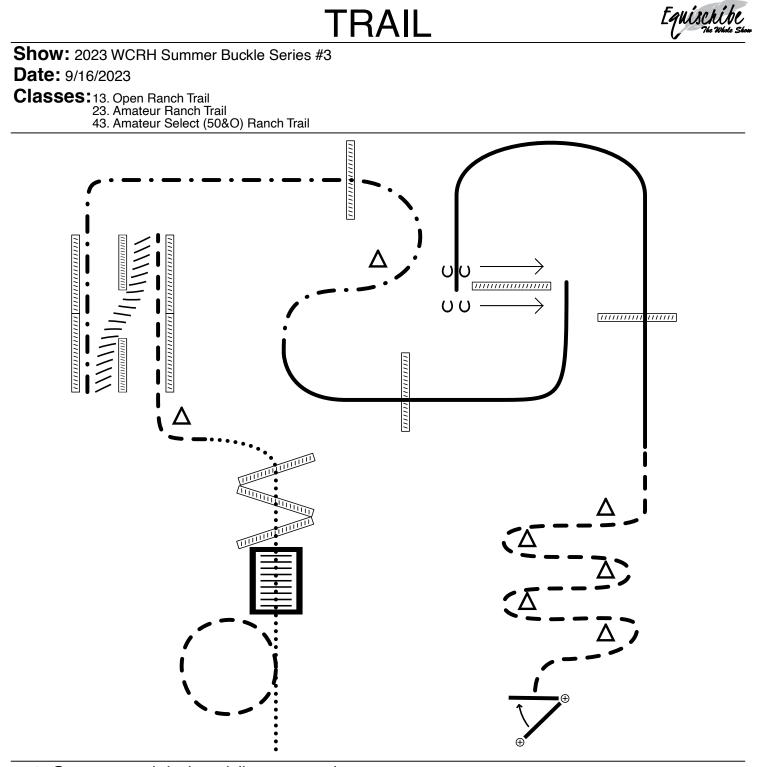




- 1. Walk
- 2. Trot
- 3. Extended Trot
- 4. Lope left lead
- 5. Stop, 540° turn right 6. Extended lope
- 7. Collected lope right lead
- 8. Change leads (simple or flying) and continue left lead
- 9. Walk
- 10. Walk logs
- 11. Trot
- 12. Extended trot
- 13. Stop and back
- 14. Natural ranch horse appearance

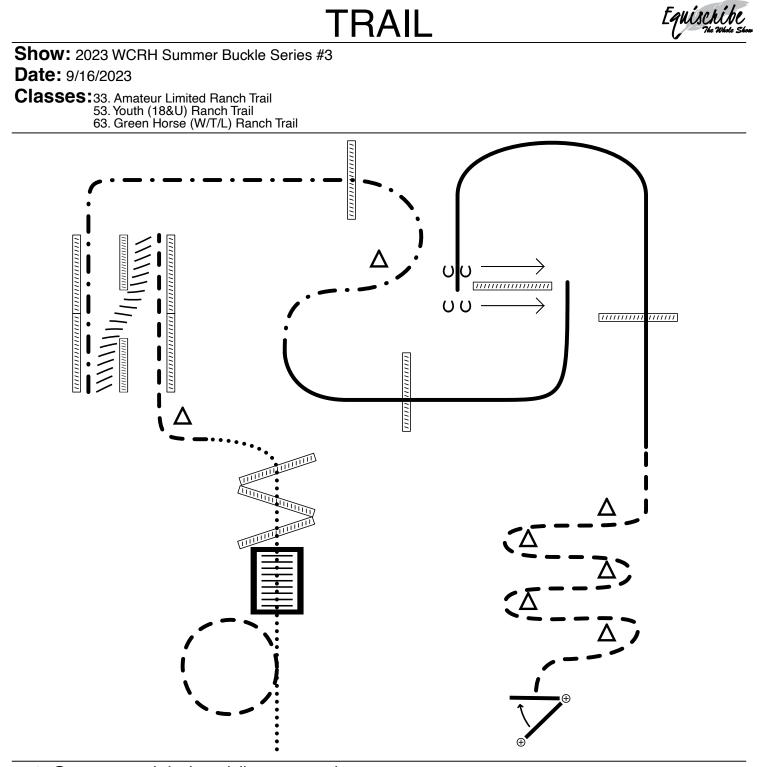






- 1. Open gate right hand (leave open)
- 2. Trot around stumps
- 3. Lope left lead over log and as shown
- 4. Stop, sidepass log left5. Lope right lead and over log
- 6. Extended trot as shown, over log and into chute
- 7. Stop and back chute as shown
- 8. Trot
- 9. Walk, walk over logs, cross bridge and walk to drag
- 10. Drag log, replace rope

Walk to exit

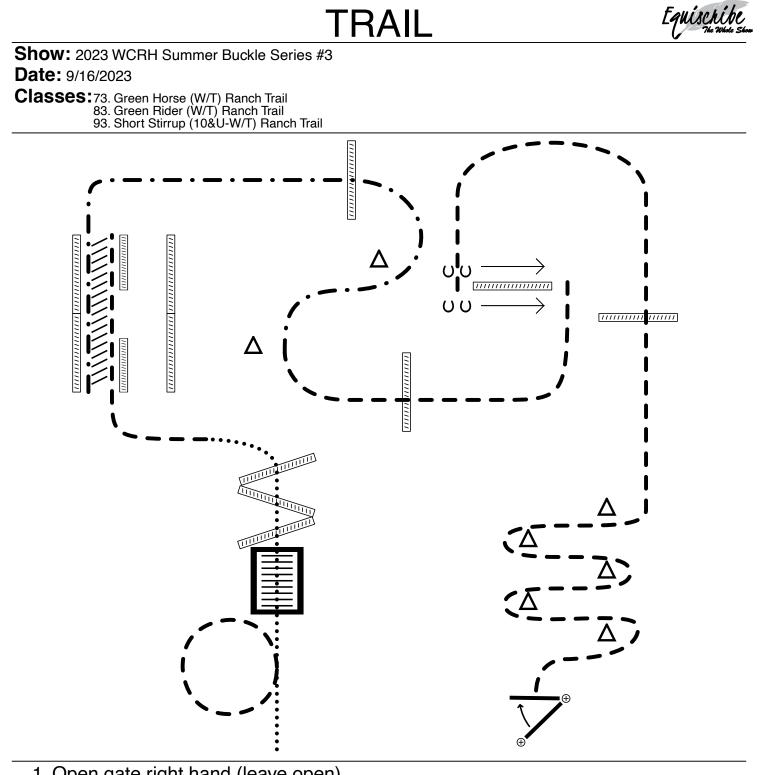


- 1. Open gate right hand (leave open)
- 2. Trot around stumps
- 3. Lope left lead over log and as shown
- 4. Stop, sidepass log left5. Lope right lead and over log
- 6. Extended trot as shown, over log and into chute
- 7. Stop and back chute as shown
- 8. Trot

9. Walk, walk over logs, cross bridge and walk to drag

10. Trot around drag as shown

Walk to exit



- 1. Open gate right hand (leave open)
- 2. Trot around stumps
- 3. Trot over log and as shown
- 4. Stop, sidepass log left
- 5. Trot, trot over log
- 6. Extended trot as shown, over log and into chute
- 7. Stop and back chute as shown
- 8. Trot
- 9. Walk, walk over logs, cross bridge and walk to drag
- 10. Trot around drag as shown

Walk to exit