Щ ПРП

CENTER FOR HEALTH POLICY INDIANA UNIVERSITY RICHARD M. FAIRBANKS SCHOOL OF PUBLIC HEALTH

March 2019

research brief

19-H03

Medication-Assisted Treatment in Indiana

۲

Summary

 (\bullet)

- Opioid misuse and addiction continues to affect many Americans.
- Medication-assisted treatment (MAT) using methadone, buprenorphine, or extended-release naltrexone in combination with behavioral therapy is the most effective intervention for opioid use disorders (OUDs).
- Despite its effectiveness, methadone to treat OUDs is not widely available. Buprenorphine is more accessible, as it can be prescribed by medical doctors, nurse practitioners, and physician assistants who have received specialized training and obtained a waiver from the DEA. Naltrexone is a non-narcotic and can be prescribed by any healthcare professional who has prescription privileges.
- Approximately 664 healthcare providers in Indiana are authorized to prescribe buprenorphine. Despite the availability of prescribers, the negative consequences related to opioid use disorders continue to climb in Indiana.
- Buprenorphine may not be having the impact it could, both nationally and locally, as a large percentage of healthcare workers who are authorized to prescribe buprenorphine either do not prescribe it or prescribe it to far fewer patients than they could.
- The reasons for not prescribing buprenorphine are numerous and include a lack of time, lack of adequate reimbursement, burdensome paperwork requirements, a lack of knowledge of substance use disorders, and a general reluctance to work with persons who have opioid use disorders.
- To enhance the use of buprenorphine and other forms of MAT, policy makers could consider encouraging medical schools to enhance their curriculum to include more training on substance use disorders; encourage the Substance Abuse and Mental Health Services Administration to eliminate or at least reduce the paperwork requirements and fees associated with buprenorphine prescribing; ensure that insurance coverage is available for all forms of MAT; and work to decrease the stigma surrounding persons with opioid use disorders and the medications that are used to treat them.

IUPUI CENTER FOR HEALTH POLICY INDIANA UNIVERSITY RICHARD M. PARBANNS SCHOOL OF PUBLIC BRATH

()

Opioid misuse and addiction continues to be a significant public health problem, contributing to an ever increasing number of overdose deaths and costing the nation over \$504 billion annually [1]. The current issue brief will describe the benefits of medication-assisted treatment (MAT) on opioid misuse and related consequences.

Prevalence of Opioid Use Disorders

Opioid use disorder (OUD) is best conceptualized as a chronic, relapsing disorder of the brain characterized by increasing levels of problematic opioid use and negative physical, social, and other consequences. Sustained use of opioids often results in dependence, a condition where the body essentially needs opioids to function and without them, a person will experience unpleasant withdrawal symptoms. In some people, continued long-term use can lead to addiction, a pattern of severe and compulsive drug seeking where an individual spends the majority of his or her time using the drug or trying to acquire it [2, 3].

Many people in the United States initially developed an OUD through the use of prescription analgesics either from long-term use for treating chronic pain or through deliberate misuse. As the availability of these drugs has declined, some individuals turned to heroin, which, in recent years, has become more accessible, potent, and cheaper. Due to its greater availability, the first experience with opioids for many individuals is now heroin or even stronger, illicitly manufactured synthetic opioids, such as Fentanyl [4]. The National Survey on Drug Use and Health (NSDUH) estimated that in 2017, just over two million U.S. residents 12 years of age or older (0.8% of population) had an opioid use disorder with 1.7 million suffering from prescription pain reliever use disorder and 0.7 million from heroin use disorder [5]. OUDs are associated with many serious adverse outcomes including fatal and nonfatal overdoses, transmission of HIV and hepatitis, criminal activity, lost productivity, and premature death. During 2017, a total of 62,604 Americans died from an opioid-related drug

overdose; more than in any other year since the epidemic started in the early part of the century [6].

There are currently no prevalence estimates for OUD in Indiana. However, data from the 2017 NSDUH suggest that approximately 4.9% of Hoosiers 12 years of age or older had misused prescription opioids and 0.4% had used heroin at least once in the past year; rates that are similar to those seen in the rest of the country [5]. Assuming that Indiana's OUD rate is close to the national rate (0.8%), we estimate that nearly 44,000 Hoosiers 12 years of age or older are suffering from an opioid use disorder; although this figure is likely an underestimate as the NSDUH does not include misuse of synthetic opioids in its calculations [5]. Most people cannot recover from OUDs without the help of treatment. While treatment for opioid use disorders can take the form of psychotherapy or 12-step support groups such as Narcotics Anonymous, these approaches by themselves rarely result in successful outcomes [7, 8]. The most efficacious, evidence-based, and recommended form of treatment for OUD is medication assisted treatment (MAT) which combines specific FDA-approved medications and psychosocial interventions to help individuals enter and maintain recovery [2, 3, 9-12].

Medication-Assisted Treatment

MAT combines medication with psychosocial interventions so that persons with OUDs can return to living more stable lives. In the United States, there are currently three pharmaceuticals approved for treating OUD: methadone, buprenorphine, and naltrexone.

Methadone

Methadone is a synthetically produced opioid which has been used to treat OUD since the late 1960s. Methadone is classified by the U.S. Drug Enforcement Agency as a Schedule II narcotic due to its high potential for misuse. Pharmacologically, methadone is a full opioid agonist and functions by binding to specific opioid receptors in the brain.

MARCH 2019

Unlike many other opioids, methadone enters the blood stream slowly and produces little to no euphoric effect, especially at the doses used for treatment. When given according to recommended guidelines, methadone can reduce drug cravings, prevent withdrawal symptoms, and block the effect of other opioids that a person may ingest. Because individuals on methadone experience a reduction in drug seeking behavior, they are typically able to become more fully functioning members of their families and society in general. Most of methadone's side effects are relatively innocuous; however, one significant concern is that when taken at high doses, methadone can lead to respiratory depression which in extreme cases can result in death [2, 12-15].

Extensive research has shown that when properly administered, persons taking methadone stay in treatment longer, stop or greatly decrease their

use of illicit opioids, engage in less drugrelated crime, reduce their level of HIV-riskrelated behaviors such as drug injection or prostitution, and have a significantly lowered risk of death, especially from overdose [12-14, 16-19].

()

IUPUI **CENTER FOR HEALTH POLICY**

INDIANA UNIVERSITY RICHARD M. FAIRBANKS SCHOOL OF PUBLIC HEALTH

Approximately 4.9% of Hoosiers 12 years of age or older had misused prescription opioids and 0.4% had used heroin at least once in the past year; rates that are similar to those seen in the rest of the country

receptors in the brain, which reduces drug cravings and prevents withdrawal symptoms. Buprenorphine exits the blood stream slowly, allowing for daily or sometimes less frequent dosing. Buprenorphine has

alternative to methadone. Unlike methadone. whose effect increases in relation to the dose. buprenorphine's effect plateaus at approximately 16 milligrams. This property of buprenorphine reduces the likelihood of misuse and significantly lowers the risk of respiratory depression. Because of the way buprenorphine binds to opioid receptors, it is able to block the effects of other opioids that a person may ingest and, in some cases, can actually initiate withdrawal in persons who have recently used opioids. Buprenorphine does pose some abuse potential if pills are crushed and injected. To prevent such misuse, the most common form of the product used in the U.S. combines buprenorphine

treatment are requirements that persons report to the OTP daily to receive their medication, agree to random urine screens, and participate in regular psychotherapy or risk termination from treatment [12].

Buprenorphine

۲

In order to expand access to MAT, the federal government passed the Drug Addiction Treatment Act (DATA) in 2000. DATA gives physicians and other approved providers the ability to prescribe Schedule III medications to treat substance misuse from community settings, such as private offices, hospitals, or community health centers [22]. The first, and so far only drug, to receive DATA approval is buprenorphine. Buprenorphine is considered a partial opioid agonist. As such, it has properties that are less intense than those of a full agonist such as methadone. Like methadone, buprenorphine works by binding to certain opioid

other characteristics that make it an attractive

Despite methadone's benefits, a number of factors have limited its widespread use. Because of its Schedule II classification, methadone treatment is highly regulated and can only be provided through federally-recognized opioid treatment programs (OTPs). The number of OTPs across the nation is relatively small and most operate in urban settings, making access challenging for persons in rural or remote areas. Treatment at OTPs is typically reserved for individuals considered to have a serious level of OUD [12, 20]. Caseloads in most OTPs are limited and waiting lists of up to two years are not uncommon, a factor which places persons on these waiting lists at increased risk for death [21]. Other factors that limit access to methadone

IUPUI CENTER FOR HEALTH POLICY INDIANA UNIVERSITY RICHARD M. FARBANNS SCIOOL OF PUBLIC HEALTH

with naloxone. When taken orally, naloxone has no impact on the action of buprenorphine. However, if someone were to crush and then inject the medication, the naloxone would lead to immediate opioid withdrawal [23-26].

Physicians have had the ability to prescribe buprenorphine for OUD since 2002. Revisions to the Drug Addiction Treatment Act in 2016 extended these prescribing privileges to physician assistants (PAs) and advanced practice nurses (APNs). In order to prescribe buprenorphine as part of MAT, providers need to apply for a waiver; this includes completing a required training (8 hours of training for physicians and 24 hours for PAs and APNs). Also, prescribers must comply with DEA-approved guidelines for record-keeping and agree to DEA audits. All providers are allowed to treat up to 30 patients for the first year and may then apply to increase their patient limit to 100. Physicians may subsequently increase their maximum patient caseload to 275 after one year of holding a 100-patient limit waiver [22].



Naltrexone

()

Naltrexone has been FDA-approved to treat both opioid and alcohol use disorders. Unlike methadone and buprenorphine, naltrexone is not a narcotic. Being an opioid antagonist, the drug binds to opioid receptors without activating them, thereby, effectively blocking the receptors and preventing any opioid-induced effects, such as euphoria. Because naltrexone blocks all effects of opioids in the body, it is also effective in reducing a person's risk of opioid overdose.

Naltrexone is not a drug that has been restricted by the DEA and can be prescribed by any physician without additional training or certification [2, 13, 27]. Naltrexone is available in an oral form for daily use and in an injectable, extended-release, formulation that is administered on a monthly basis. A drawback to naltrexone treatment is that it can only be started after a person has gone through opioid detoxification, otherwise, he or she will experience immediate opioid withdrawal symptoms [13, 27]. Naltrexone has been studied less than either methadone or buprenorphine. Oral naltrexone has been found to be ineffective in the treatment of OUD due to poor compliance with daily dosing [28]. Extended-release naltrexone has been shown to be effective in reducing opioid use compared to no treatment and performs similarly to buprenorphine [29-33]. Because naltrexone is not a controlled substance, it is gaining increasing use in criminal justice settings where concerns over diversion, negative attitudes toward methadone and buprenorphine, and preferences for abstinence-based treatment are common [34-36]. Among persons who begin treatment in correctional settings, naltrexone has been shown to reduce opioid use once these individuals return to the community; however, naltrexone has not been shown to reduce the likelihood of future arrests or re-incarceration [37, 38].

Impact of MAT on Outcomes

Of the three drugs approved for MAT, buprenorphine is currently the most widely used. Significant research has been conducted to determine how well buprenorphine works in reducing the negative consequences associated with OUD. Most research has focused on the impact of buprenorphine on overdose-related mortality, retention in treatment, the use of illicit opioids, risk behaviors related to the transmission

CENTER FOR HEALTH POLICY

4

IUPUI CENTER FOR HEALTH POLICY INDIANA UNIVERSITY RICHARD M. FARBANNS SCIOOL OF PUBLIC HEALTH

of HIV and HCV; and criminal behavior. Because methadone treatment is considered by many to be the "gold standard" for MAT, much of the research on buprenorphine has used methadone as a comparison.

Mortality

Several studies which have looked at the impact of MAT on mortality have compared methadone and buprenorphine to no treatment. The conclusion of these studies is that persons who are receiving MAT have a significantly reduced risk of death from overdose as well as from other causes compared to persons who receive no treatment. Buprenorphine and methadone were found to be equally effective in reducing mortality among persons suffering from OUDs with the risk of death dropping more the longer people remained in treatment [39-41].

Retention in Treatment

()

The impact of MAT on keeping people in treatment is important as the longer someone stays in treatment, the more likely it is that they will be able to stabilize their life, learn new coping skills, get physically healthier, and have a better chance at sustained recovery. People who receive MAT stay in treatment for longer periods of time, compared to those who don't receive MAT. Studies show that higher doses of buprenorphine are better at keeping people in treatment compared to lower doses; however, when compared to methadone, methadone is more effective at retaining persons in treatment than either low or high doses of buprenorphine [42, 43]. Methadone's advantage in retaining people in treatment may not be seen in actual practice; however, as many physicians do not follow recommended dosage guidelines for methadone [14].

Reduction of Illicit Opioid Use

Reducing the use of illicit opioids is a critical step for achieving sustained recovery. Research shows that when persons are receiving buprenorphine or methadone, their use of illicit opioids decreases significantly. Results from studies comparing buprenorphine to methadone are somewhat varied with some showing methadone as more effective while others report that buprenorphine and methadone are equally as effective in suppressing illicit opioid use. The primary difference in these studies is the use of higher or lower doses of buprenorphine. Higher doses of buprenorphine are more effective than lower doses at reducing illicit opioid use [44-48]. Again, in real-world clinical settings, little difference may be noted between methadone and buprenorphine due to physician prescribing practices [14].

HIV and HCV

MAT is an important tool in reducing the transmission of HIV and hepatitis C. Compared to persons not in treatment, those receiving buprenorphine have a significantly lower risk of acquiring HIV [49]. The lowered risk is due primarily to a decrease in HIV-risk-related behaviors among treated individuals. Persons receiving either methadone or buprenorphine are less likely to engage in injection drug use, share injection equipment, have multiple sexual partners, or exchange sex for drugs or money [49-52].


Buprenorphine can also help stop the spread of the hepatitis C virus (HCV). Individuals who inject drugs and are subsequently treated with buprenorphine, have a significantly lower rate of HCV infection compared to those who do not receive treatment [53]. Among individuals who have already contracted HCV, the use of buprenorphine is associated with a greater likelihood of being referred for care, receiving an HCV-specific evaluation, being offered HCV treatment, and consequently receiving it [54].

Criminal Behavior

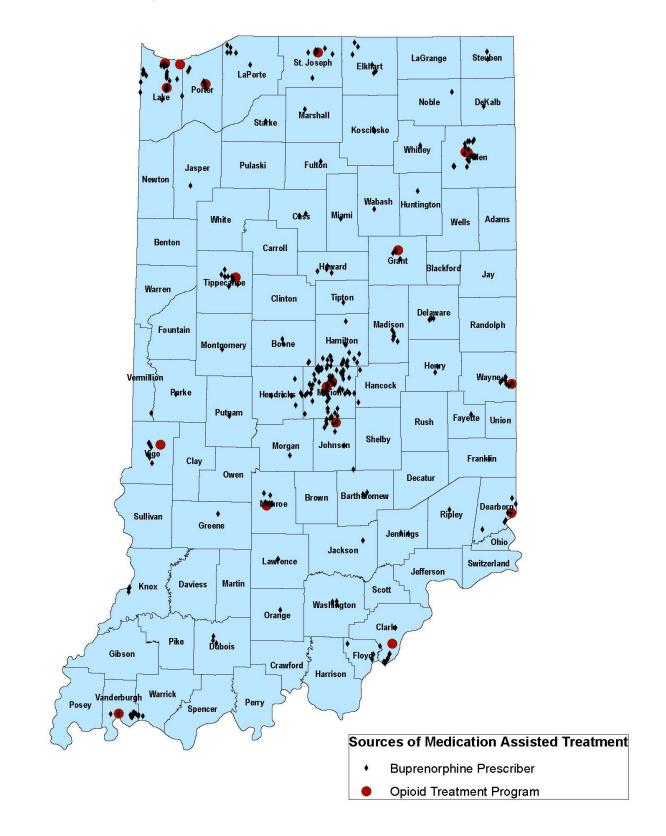
Individuals suffering from OUD often engage in criminal activities as a means to obtain money for drugs. Three long-term follow-up studies of persons who were receiving either buprenorphine or methadone found that during treatment, persons on these medications had significantly fewer

5

 (\bullet)



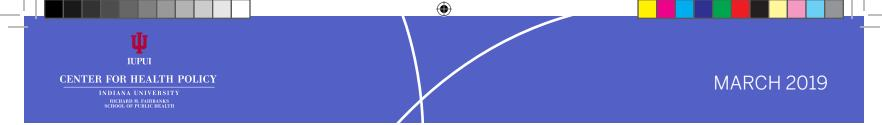
Map 1. Medication-Assisted Treatment in Indiana

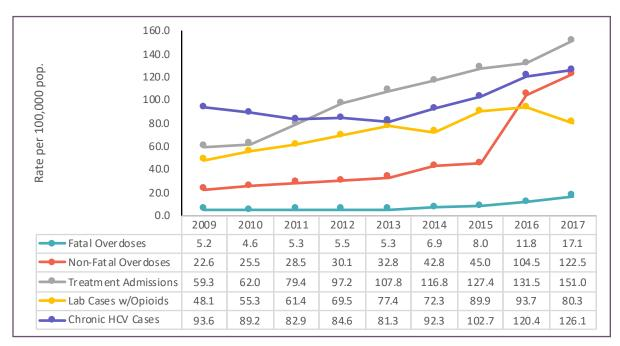


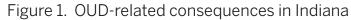
CENTER FOR HEALTH POLICY

۲

6







Sources: Overdose and HCV data, ISDH; Treatment admission data, Indiana Department of Mental Health and Addictions; Lab cases with opioids, Indiana State Police.

criminal convictions and engaged in less criminal activity than during periods when they were not in treatment. In no study were any differences noted in rates of criminal activity among persons that favored the use of methadone over buprenorphine [55-57].

Other Benefits

()

Treatment with buprenorphine has also been tied to other benefits. Individuals receiving treatment are more likely to be in some form of psychosocial therapy, be employed, have fewer visits to the emergency department, show improvement in their OUD, and overall be functioning more effectively in their day-to-day lives [47, 48, 58].

MAT in Indiana

The goal of expanding access to MAT, and to buprenorphine in particular, is to bring about a decrease in the rate of OUD-related consequences, especially overdose deaths. Access to methadone has increased locally in recent years with 18 OTPs now operating in the state (see Map 1). Since 2002, the number of professionals able to prescribe buprenorphine in Indiana has risen from 17 to approximately 664, i.e., a current rate of 9.9 prescribers for every 100,000 Hoosiers [59]. Despite this growth, compared to other states, Indiana, ranks 25th in the country for the availability of buprenorphine prescribers and 34th in the country for opioid-related deaths¹ [6, 59].

In Indiana, opioid-related consequences continue to climb despite the increase in MAT. In 2017, the state reported an overdose rate of 17.1 deaths per every 100,000 people, the highest ever recorded. 2017 also saw record rates of non-fatal overdoses, cases of chronic hepatitis-C infection, and substance use treatment admissions where opioid use was indicated (see Figure 1).

¹Lower numbers on rankings indicate a lower rate of providers and a higher rate of overdose deaths.

 (\bullet)

IUPUI CENTER FOR HEALTH POLICY INDIANA UNIVERSITY RICHARD M. FARRANSA SCIOOL OF PUBLIC HEALTH

Access to Buprenorphine

Distribution of Providers

While increasing the number of buprenorphine prescribers is an important step in building capacity, so too is having them strategically distributed throughout the country. Ideally larger concentrations of providers would be present in high-need areas, such as counties that have high rates of fatal opioid overdoses, regardless of where these areas are located. While this type of growth has happened in some states, the general pattern across the nation is for the rate of prescribers to be considerably higher in urban rather than rural areas with a large number of US counties having no buprenorphine-waivered physicians. Consequently, in many parts of the country, including many counties in the Midwest, a mismatch exists where the need for opioid treatment is high but the availability of providers is low or nonexistent [60-64]. As noted above, Indiana's distribution of providers reflects the national pattern with more providers located in urban areas and significantly fewer practicing in areas with a high need for them.



Lack of Prescribing

۲

It is estimated that approximately half of all people with an OUD could be receiving treatment if waivered providers were prescribing to their maximum capacity [65]. Unfortunately, in many cases, waivered providers may hold a waiver but choose not to use it. For example, in one survey of rural physicians who held waivers, 53% were not currently treating any patients with buprenorphine [66]. Another study of waivered physicians who were and were not on SAMHSA's directory found that 20%-35% were not actively prescribing with a third study reporting that most waivered physicians have months where they write no buprenorphine prescriptions whatsoever [67, 68]. Among healthcare professionals who do prescribe buprenorphine, the majority practice below their treatment capacity with most seeing fewer than 30 patients at any given time [10, 67-71]. Additionally, for the patients they do treat, many providers are providing them with buprenorphine for periods of less than two months and at dosages that are below recommended guidelines, practices that can prevent patients from receiving the full benefit of the drug [70, 72].

Barriers to Prescribing

۲

Physicians who choose not to obtain a waiver or choose not to prescribe buprenorphine to their maximum capacity cite a number of barriers. The most commonly reported barriers to prescribing are lack of knowledge and training in treating addictions, a lack of access to addiction experts for consultation purposes and insufficient time to add buprenorphine prescribing to their workload [71, 73-78]. Other barriers that physicians noted as reasons for not choosing to prescribe buprenorphine are lack of adequate insurance reimbursement. concerns about diversion of medication, beliefs that persons addicted to opioids are difficult to work with and cannot be trusted, a belief that drugs for OUD simply replace one addiction for another. and a lack of desire to deal with the cumbersome regulations and oversight imposed by the federal government [65, 73, 74, 76, 77, 79]. Medical providers who choose not to obtain waivers cite similar barriers.

Success Stories

Although the barriers noted above seem daunting to overcome, two examples show how increasing the supply of providers and improving access to treatment can lead to significant drops in overdose deaths and other OUD-related consequences. *City of Baltimore*

8

 (\bullet)

IUPUI CENTER FOR HEALTH POLICY INDIANA UNIVERSITY RICHARD M. FARRANNS SCHOOL OF PUBLIC HEALTH

During the early 1990's, the city of Baltimore, Maryland had one of the highest rates of heroin overdose deaths in the country. Starting in 1998, city officials and public health agencies worked together to increase funding for substance use treatment and subsequently implemented a number of novel approaches to expand access to methadone, such as easing restrictions on where

methadone clinics could be located and the use of interim methadone treatment (i.e., methadone which is provided without counseling

The rates of OUD and their related consequences continue to rise at both the national and local levels.

if there are waiting lists). These efforts led to a significant increase in the number of residents receiving methadone. Once buprenorphine became available in 2002, the city subsidized the training expenses for physicians who wished to obtain a buprenorphine waiver, implemented buprenorphine programs in drug treatment programs and community health centers, included buprenorphine in its Medicaid drug formulary, and enrolled as many people as possible into Medicaid. The enhanced capacity which came about from these efforts resulted in a significant rise over time in the number of people receiving buprenorphine. By 2009, over 15,000 people were on some form of MAT. an increase of 276% from 1995. The overall impact of increasing access to MAT, and buprenorphine in particular, was a drop of over 50% in the number of overdose deaths in the city [80, 81].

France

۲

At approximately the same time that Baltimore was experiencing its problems, France was struggling with similar issues of increasing heroin use and overdose deaths. Access to methadone was restricted to three treatment centers in the country and, as in the US, was highly regulated. In 1995, France approved buprenorphine for the treatment of OUD. To encourage use of and access to buprenorphine, the French government established relatively lax regulations which allowed any physician to prescribe buprenorphine with no requirement for additional training. Additionally, the French healthcare system classified OUD as a chronic health condition, meaning physicians would be reimbursed 100% when they cared for someone with this diagnosis. These factors accounted for rapid and widespread growth in the

> use of buprenorphine throughout the country. At the same time, the French government relaxed restrictions on methadone, making it available in opioid

treatment centers across the country, allowed patients to receive their daily dose at pharmacies, and gave family physicians the authority to monitor patients on methadone from their office once patients had been stabilized. These initiatives led to a rapid increase in the number of individuals receiving MAT to the point that by 2006, over two thirds of opioid-dependent individuals in France were in treatment, most of whom were using buprenorphine. Among persons who receive MAT, decreases have been noted in injection drug use, needle sharing, polysubstance use, as well as improvements in employment, housing and other indicators of social functioning. At the population level, MAT expansion lead to a 74% decrease in opioid-related deaths in France in the first four years after buprenorphine was introduced [82-84].

Recommendations

9

()

The rates of OUD and their related consequences continue to rise at both the national and local levels. MAT is a highly effective, evidence-based form of treatment, shown to decrease opioid use, criminal behavior, drug injecting, needle sharing, and death from overdose. Although methadone has been used to treat opioid use disorders for decades, the restrictions imposed on it by the federal government prevent widespread use. Buprenorphine was introduced in 2002 in order to increase access to MAT by allowing

MARCH 2019

IUPUI CENTER FOR HEALTH POLICY INDIANA UNIVERSITY RICHARD M. PAURANSKS SCHOOL OF PUBLIC HEALTH

healthcare professionals to treat persons with OUD in their offices. Despite increases in the number of physicians who are able to prescribe buprenorphine, there are still barriers to accessing this form of treatment. The following recommendations may help encourage greater expansion of the buprenorphine workforce and greater utilization of buprenorphine by waivered providers.

- Provide physicians, physician assistants, and advanced practice nurses with greater training on substance use disorders, addiction, and medication-assisted treatment as part of their standard medical education. Nearly 50% of waivered providers are psychiatrists while only 3% are family physicians, the group of providers with whom most individuals suffering from an OUD will likely have contact [61]. In one survey of family physicians, the majority expressed a willingness to prescribe buprenorphine but believed they needed more education, training, and support from other prescribers before they would feel comfortable doing so [75]. Providers, especially those in remote areas, may benefit from continuing educational support in the form of Project ECHO (Extension for Community Healthcare Outcomes) which can virtually connect frontline practitioners with experts in the field to provide mentoring, practical knowledge, and support for the use of buprenorphine [85, 86].
- At the federal level, SAMHSA could consider eliminating or reducing the fees associated with training as this may be a barrier for some providers. Alternatively, Indiana might consider following the lead of Baltimore, MD, and reimburse providers for the expenses they incurred in obtaining their waiver. Another option would be to eliminate the need for a waiver in order to prescribe buprenorphine, which would allow all doctors to do so, and remove the need for a patient limit, so that doctors can prescribe to as many patients as they wish [87].

- In many surveys, physicians reported that treating patients with buprenorphine required a significant time investment due to increased record keeping demands and the need to be prepared for unannounced DEA audits [74, 88]. SAMHSA and the DEA could remove or at least streamline the additional record keeping requirements currently in place as a way to make it more likely that waivered providers will actually prescribe.
- Indiana policymakers could work to ensure that buprenorphine remains on the Medicaid preferred drug formulary, remove any preauthorization requirements for MAT drugs as these create additional burden for physicians and delay services, and encourage widespread enrollment of eligible people who may need treatment into Medicaid system [87].
- At the local, state, and national level, efforts need to be made to reduce stigma around OUD and medication-assisted treatment. A reason commonly cited by physicians for not wanting to prescribe buprenorphine was the belief that persons with OUD are difficult, will misuse or divert their medication, will drive their other patients away, and will essentially turn them into "drug dealers" [74, 77, 79].

CENTER FOR HEALTH POLICY

۲

10

۲




Appendix I

To determine the severity of a county's opioid-related problems, we created a composite index of opioid indicators which could be used to rank counties from lowest to highest in severity. Table 1 describes the variables used to create the composite index.

Table 1. Variables used to create composite index of OUD consequences

Consequences		Source
Opioid-related overdose deaths, 2016-2017	Rate per 100,000	Indiana State Department of Health
Non-fatal opioid-related emer- gency department visits, 2017	Rate per 100,000	Indiana State Department of Health
Non-fatal opioid-related inpatient hospitalizations, 2017	Rate per 100,000	Indiana State Department of Health
Drug lab investigations for opi- oids, 2017	Rate per 100,000	Indiana State Police
Substance Abuse Treatment Ad- missions where Opioid Use was reported, 2017	Rate per 100,000	Indiana Division of Mental Health and Addictions

۲



OUD Severity Scores by County²

We created the index following methods developed by the University of Wisconsin to produce its annual County Health Rankings. In order to standardize the variables, each rate was converted to a z score. The ranking was determined by summing the z scores and sorting them from lowest to highest. Low scores represented few opioid-related problems while higher scores represented more significant problems [89]. According to the table below, Spencer County exhibited the least opioid-related problems (Rank 1), while Wayne County displayed the most (Rank 92) in Indiana.

County	Rank	County	Rank	County	Rank	County	Rank
Spencer	1	Marshall	28	Johnson	55	Wabash	82
Warren	2	Posey	29	Kosciusko	56	Howard	83
Carroll	3	Sullivan	30	Ripley	57	Vermillion	84
LaGrange	4	Ohio	31	Rush	58	Blackford	85
Martin	5	Pike	32	Porter	59	Delaware	86
Daviess	6	Putnam	33	Lake	60	Marion	87
Tipton	7	Jasper	34	Miami	61	Randolph	88
Benton	8	Henry	35	Vanderburgh	62	Starke	89
Fountain	9	Fulton	36	Tippecanoe	63	Fayette	90
Noble	10	DeKalb	37	Washington	64	Jay	91
Orange	11	Decatur	38	Switzerland	65	Wayne	92
Dubois	12	Hendricks	39	Dearborn	66		
Knox	13	Vigo	40	Pulaski	67		
Perry	14	Franklin	41	Montgomery	68		
Greene	15	Parke	42	Bartholomew	69		
Clay	16	Allen	43	Madison	70		
Brown	17	Monroe	44	LaPorte	71		
Adams	18	Wells	45	Floyd	72		
Steuben	19	Clinton	46	Warrick	73		
Whitley	20	Harrison	47	Scott	74		
Owen	21	Cass	48	Shelby	75		
Jefferson	22	Boone	49	St. Joseph	76		
Crawford	23	Newton	50	Grant	77		
Gibson	24	Union	51	Morgan	78		
Lawrence	25	White	52	Jennings	79		
Hamilton	26	Huntington	53	Jackson	80		
Elkhart	27	Hancock	54	Clark	81		

²Higher numbers on the rank indicate greater severity of OUD consequences

CENTER FOR HEALTH POLICY

()

References

IUPUI CENTER FOR HEALTH POLICY

> INDIANA UNIVERSITY RICHARD M. FAIRBANKS SCHOOL OF PUBLIC HEALTH

1. Council of Economic Advisers. Council of economic advisers' report: The underestimated cost of the opioid crisis. 2017; Available from: https://www.whitehouse.gov/briefings-statements/cea-report-underestimated-cost-opioid-crisis/.

۲

- 2. National Institute on Drug Abuse (NIDA), Medications to treat opioid use disorder. 2018.
- 3. Volkow, N.D., et al., Prevention and treatment of opioid misuse and addiction: a review. JAMA Psychiatry, 2018.
- 4. Cicero, T.J., M.S. Ellis, and Z.A. Kasper, Increased use of heroin as an initiating opioid of abuse. Addictive Behaviors, 2017. 74: p. 63-66.
- 5. Substance Abuse and Mental Health Services Administration, Key substance use and mental health indicators in the United States: Results from the 2016 National Survey on Drug Use and Health 2017, Center for Behavioral Health Statistics and Quality, Substance Abuse and Mental Health Services Administration: Rockville, MD.
- 6. Centers for Disease Control and Prevention. CDC WONDER Multiple Cause of Death Data. 2018; Available from: https://wonder.cdc.gov/mcd.html.
- 7. Brown, A.R., A systematic review of psychosocial interventions in treatment of opioid addiction. Journal of Social Work Practice in the Addictions, 2018. 18(3): p. 249-269.
- 8. Veilleux, J.C., et al., A review of opioid dependence treatment: pharmacological and psychosocial interventions to treat opioid addiction. Clinical Psychology Review, 2010. 30: p. 155-166.
- 9. Sigmon, S.C., Access to treatment for opioid dependence in rural America: challenges and future directions. JAMA Psychiatry, 2014. 71(4): p. 359-360.
- 10. Sigmon, S.C., The untapped potential of office-based buprenorphine treatment. JAMA Psychiatry, 2015. 72(4): p. 395-396.
- 11. Gordon, A.J. and M.M. Krumm, Buprenorphine for opioid dependence, in Intervension for addiction: comprehensive addictive behaviors and disorders, volume 3, P.M. Miller, Editor. 2013, Academic Press: San Diego, CA.
- 12. Weschsberg, W. and J.J. Kasten, Methadone maintenance treatment in the US: a practical question and answer guide. 2007, New York, NY: Springer Publishing Company.
- 13. Bart, G., Maintenance medication for opiate addiction: the foundation of recovery. Journal of Addictive Diseases, 2012. 31: p. 207-225.
- 14. Maremmani, I. and G. Gerra, Buprenorphine-based regimens and methadone for the medical management of opioid dependence: selecting the appropriate drug for treatment. The American Journal on Addictions, 2010. 19: p. 557-568.
- 15. Dole, V.P., M.E. Nyswander, and M.J. Kreek, Narcotic blockade. Archives of Internal Medicine, 1966. 118(304-309).
- 16. Marsch, L.A., The efficacy of methadone maintenance interventions in reducing illicit opiate use, HIV risk behavior and criminality: a meta-analysis. Addiction, 1998. 93(4): p. 515-532.
- 17. Russolillo, A., et al., Associations between methadone maintenance treatment and crime: A 17-year longitudinal cohort study of Canadian provincial offenders. Addiction, 2017. 113: p. 656-667.
- 18. Mattick, R.P., et al., Methadone maintenance therapy versus no opioid replacement therapy for opioid dependence. Cochrane Database of Systematic Reviews, 2009. 3.
- 19. Gryzynski, J., et al., Patient perspective on choosing buprenorphine over methadone in an urban, equal-access system. The American Journal of Addictions, 2013. 22: p. 285-291.
- 20. McElrath, K., Medication assisted treatment for opioid addiction in the United States: critique and commentary. Substance Use and Misuse, 2017.
- 21. Peles, E., S. Schreiber, and M. Adelson, Opiate-dependent patients on a waiting list for methadone maintenance treatment are at high risk for mortality until treatment entry. Journal of Addiction Medicine, 2013. 7(3): p. 177-182.
- 22. Substance Abuse and Mental Health Services Administration. Buprenorphine. 2016; Available from: https://www.samhsa.gov/medication-assisted-treatment/treatment/buprenorphine.
- 23. Bartholow, L.A.M. and J. Pope, Use of buprenorphine to treat opioid use disorder. Journal of Psychosocial Nursing, 2018. 56(110): p. 9-12.
- 24. Donaher, P.A. and C. Welsh, Managing opioid addiction with buprenorphine. American Family Physician, 2006. 73: p. 1573-1578.

13

- 25. McCance-Katz, E.F., Office-based buprenorphine treatment for opioid-dependent patients. Harvard REview of Psychiatry, 2004. 12(6): p. 321-338.
- 26. Walsh, S.L. and T. Eisenberg, The clinical pharmacology of buprenorphine: extending from the laboratory to the clinic. Drug and Alcohol Dependence, 2003. 70: p. S13-S27.
- Brewer, C. and E. Krupitsky, Antagonists for the treatment of opioid dependence, in Interventions for addiction: comprehensive addictive behaviors and disorders, P.M. Miller, Editor. 2013, Academic Press: San Diego, CA. p. 427-437.

- 28. Minozzi, S., et al., Oral naltrexone maintenance treatment for opioid dependence. Cochrane Database of Systematic Reviews, 2011(2).
- 29. Comer, S.D., et al., Injectable, sustained-release naltrexone for the treatment of opioid dependence. Archives of General Psychiatry, 2006. 63: p. 210-218.
- 30. Jarvis, B.P., et al., Extended-release injectable naltrexone for opioid use disorder: a systematic review. Addiction, 2018. 113: p. 1188-1209.
- 31. Johansson, B.A., M. Berglund, and A. Lindgren, Efficacy of maintenance treatment with naltrexone for opioid dependence: a meta-analytical review. 2015: University of York Centre for Reviews and Dissemination.
- 32. Krupitsky, E., et al., Injectable extended-releasenaltrexone for opioid dependence: a double-blind, placebocontrolled, multicentre randomised trial. Lancet, 2011. 377: p. 1506-1513.
- 33. Tanum, L., et al., Effectiveness of injectable extended-release naltrexone vs daily buprenorphine-naloxone for opioid dependence: a randomized clinical noninferiority trial. JAMA Psychiatry, 2017. 74(12): p. 1197-1205.
- 34. Belenko, S., M. Hiller, and L. Hamilton, Treating substance use disorders in the criminal justice system. Current Psychiatry Reports, 2013. 15(11).
- 35. Friedmann, P.D., et al., Medication-assisted treatment in criminal justice agencies affiliated with the criminal justicedrug abuse treatment studies (CJ-DATS): availability, barriers, & intentions. Substance Abuse, 2012. 33(1): p. 9-18.
- 36. Koppel, S. and P. Skolnick, One good decision: The policy argument for extended release naltrexone in the criminal justice setting. Journal of Drug POlicy Analysis, 2017.
- 37. Moore, K.E., et al., Effectiveness of medication assisted treatment for opioid use in prison and jail settings: A metaanalysis and systematic review. Journal of Substance Abuse Treatment, 2019. 99: p. 32-43.
- 38. Soares, W.E., et al., Incidence of future arrests in adults involved in the criminal justice system with opioid use disorder receiving extended release naltrexone compared to treatment as usual. Drug and Alcohol Dependence, 2019. 194: p. 482-486.
- 39. Gibson, A., et al., Exposure to opioid maintenance treatment reduces long-term mortality. Addiction, 2008. 103: p. 462-468.
- 40.Larochelle, M.R., et al., Medication for opioid use disorder after nonfatal opioid overdose and association with mortality: a cohort study. Annals of Internal Medicine, 2018. 169: p. 137-145.
- 41. Sordo, L., et al., Mortality risk during and after opioid substitution treatment: systematic review and meta-analysis of cohort studies. British Medical Journal, 2017. 357: p. j1550.
- 42. Hser, Y., et al., Treatment retention among patients randomized to buprenorphine/naloxone compared to methadone in a multi-site trial. Addiction, 2013. 109: p. 79-87.
- 43. Timko, C., et al., Retention in medication-assisted treatment for opiate dependence: a systematic review. Journal of Addictive Diseases, 2015.
- 44. Amato, L., et al., An overview of systematic reviews of the effectiveness of opiate maintenance therapies: available evidence to inform clinical practice and research. Journal of Substance Abuse Treatment, 2005. 28: p. 321-329.
- 45. Mattick, R.P., et al., Buprenorphine maintenance versus placebo or methadone maintenance for opioid dependence. Cochrane Database of Systematic Reviews, 2004. 3(3).
- 46. Nielsen, S., et al., Opioid agnoist treatment for pharmaceutical opioid dependent people. Cochrane Database of Systematic Reviews, 2016. 5(CD011117).
- 47. Parran, T.V., et al., Long-term outcomes of office-based buprenorphine/naloxone maintenance therapy. Drug and Alcohol Dependence, 2010. 106(1): p. 56-60.
- 48. Weiss, R.D., et al., Long-term outcomes from the national drug abuse treatment clinical trials network prescription opioid addiction treatment study. Drug and Alcohol Dependence, 2015. 150: p. 112-119.
- 49. Sullivan, L.E. and D.A. Fiellin, Buprenorphine: its role in preventing HIV transmission and improving the care of HIVinfected patients with opioid dependence. HIV/AIDS 2005. 41: p. 891-896.

CENTER FOR HEALTH POLICY

IUPUI CENTER FOR HEALTH POLICY

> INDIANA UNIVERSITY RICHARD M. FAIRBANKS SCHOOL OF PUBLIC HEALTH

> > 14

()



- 50. Gowing, L., et al., Oral substitution treatment of injecting opioid users for prevention of HIV infection (review). Cochrane Database of Systematic Reviews, 2011. 8(CD004145).
- 51. Sullivan, L.E., et al., Buprenorphine/naloxone treatment in primary care is associated with decreased human immunodeficiency virus risk behaviors. Journal of Substance Abuse Treatment, 2008. 35: p. 87-92.
- 52. Woody, G., et al., HIV risk reduction with buprenorphine-naloxone or methadone: findings from a randomized trial. Journal of Acquired Immune Deficiency Syndrome, 2015. 66(3): p. 288-293.


- 53. Tsui, J.I., et al., Association of opioid agnosit therapy with lower incidence of hepatitis C virus infection in young adult injection drug users. JAMA Internal Medicine, 2014. 174(12): p. 1974-1981.
- 54. Norton, B.L., et al., Retention in buprenorphine treatment is associated with improved HCV care outcomes. Journal of Substance Abuse Treatment, 2017. 75: p. 38-42.
- 55. Soykas, M., et al., Criminal behavior in opioid-dependent patients before and during maintenance therapy: 6-year follow-up of a nationally representative cohort sample. Journal of Forensic Sciences, 2012. 57(6): p. 1524-1530.
- 56. Teeson, M., et al., One year outcomes for heroin dependence: findings from the Austrlian Treatment Outcome Study (ATOS). Drug and Alcohol Dependence, 2006. 83: p. 174-180.
- 57. Bukten, A., et al., Engagement with opioid maintenance treatment and reductions in crime: a longitudinal national cohort study. Addiction, 2011. 107: p. 393-399.
- Schwarz, R., et al., Retention on buprenorphine treatment reduces emergency department utilization, but not hospitalization among treatment-seeking patients with opioid dependence. Journal of Substance Abuse Treatment, 2012. 43(4): p. 451-457.
- 59. Substance Abuse and Mental Health Services Administration. Behavioral Health Treatment Services Locator. Available from: https://findtreatment.samhsa.gov/.
- 60. Andrilla, C.H.A., et al., Geographic distribution of providers with a DEA waiver to prescribe buprenorphine for the treatment of opioid use disorder: a 5-year update. The Journal of Rural Health, 2019. 35: p. 108-112.
- 61. Rosenblatt, R.A., et al., Geographic and specialty distribution of US physicians trained to treat opioid use disorder. Annals of Family Medicine, 2015. 13: p. 23-26.
- 62. Dick, A.W., et al., Growth in buprenorphine waivers for physicians increased potential access to opioid agnoist treatment, 2002-11. Health Affairs, 2015. 34(6): p. 1028-1034.
- 63. Jones, C.W., et al., Comparison between buprenorphine provide availability and opioid deaths among US counties. Journal of Substance Abuse Treatment, 2018. 93: p. 19-25.
- 64. Knudsen, H.K., et al., Buprenorphine physician supply: Relationship with state-level prescription opioid mortality. Drug and Alcohol Dependence, 2017. 173: p. S55-S64.
- 65. Huhn, A.S. and K.E. Dunn, Why aren't physicians prescribing more buprenorphine. Journal of Substance Abuse Treatment, 2017. 78: p. 1-7.
- 66. Andrilla, C.H.A., C. Coulthard, and D.G. Patterson, Prescribing practices of rural physicians waivered to prescribe buprenorphine. American Journal of Preventive Medicine, 2018. 54(6S3): p. S208-S214.
- 67. Arfken, C.L., et al., Expanding treatment capacity for opioid dependence with office-based treatment with buprenorphine: National surveys of physicians. Journal of Substance Abuse Treatment, 2010. 39: p. 96-104.
- 68. Thomas, C.P., et al., Prescribing patterns of buprenorphine waivered physicians. Drug and Alcohol Dependence, 2017. 181(S55-S64): p. 213-218.
- 69. Kermack, A., et al., Buprenorphine prescribing practice trends and attitudes among New York providers. Journal of Substance Abuse Treatment, 2017. 74: p. 1-6.
- 70. Stein, B.D., M. Sorbero, and A.W. Dick, Physician capacity to treatment opioid use disorder with buprernorphineassisted treatment. Journal of the American Medical Association, 2016. 316(11): p. 1211-1212.
- 71. Walley, A.Y., et al., Office-based management of opioid dependence with buprenorphine: clinical practices and barriers. Journal of General Internal Medicine, 2008. 23(9): p. 1393-1398.
- 72. MacDonald, K., et al., Buprenorphine maintenance treatment of opiate dependence: correlations between prescriber beliefs and practices. Substance Use and Misuse, 2016. 51(1): p. 85-90.
- 73. Andrilla, C.H.A., C. Coulthard, and E. Larson, Barriers rural physicians face prescribing buprenorphine for opioid use disorder. Annals of Family Medicine, 2017. 15: p. 359-362.
- 74. Barry, D.T., et al., Integrating buprenorphine treatment into office-based practice: a qualitative study. Journal of General Internal Medicine, 2008. 24(2): p. 218-225.

IUPUI CENTER FOR HEALTH POLICY

> INDIANA UNIVERSITY RICHARD M. FAIRBANKS SCHOOL OF PUBLIC HEALTH

15

()



- 75. Cunningham, C.O., et al., Attending physicians' and residents' attitudes and beliefs about prescribing buprenorphine at an urban teaching hospital. Family Medicine, 2006. 38(5): p. 336-340.
- 76. DeFlavio, J.R., et al., Analysis of barriers to adoption of buprenorphine maintenance therapy by family physicians. Rural and Remote Health, 2015. 15: p. 3019.
- 77. Mendoza, S., Rivera-Cabrero, and H. Hanson, Shifting balme: buprenorphine prescribers, addiction treatment, and prescription monitoring in middle-class America. Transcultural Psychiatry, 2016. 53(4): p. 465-487.
- 78. Van Boekel, L., et al., Stigma among health professionals towards patients with substance use disorders and its consequences for healthcare delivery. Drug and Alcohol Dependence, 2013. 131: p. 23-35.
- 79. Gordon, A.J., et al., Facilitators and barriers in implementing buprenorphine in the Veterans Health Administration. Psychology of Addictive Behaviors, 2011. 25(2): p. 215-234.
- 80. Schwartz, R.P., et al., Opioid agnoist treatments and heroin overdose deaths in Baltimore, Maryland, 1995-2009. American Journal of Public Health, 2013. 103(5): p. 917-922.
- 81. Schwartz, R.P., et al., Heroin use, HIV-risk, and criminal behavior in Baltimore: Findings from clinical research. Journal of Addictive Disorders, 2015. 34(0): p. 151-161.
- 82. Auriacombe, M., et al., French field experience with buprenorphine. American Journal of Addictions, 2004. 13(suppl 1): p. S17-S28.
- 83. Fatseas, M. and M. Auriacombe, Why buprenorphine is so successful in treating opiate addiction in France. Current Psychiatry Reports, 2007. 9: p. 358-364.
- 84. Fatseas, M., et al., Buprenorphine in the treatment of opioid addiction: The French experience, in Textbook of Addiction Treatment: International Perspectives, N. el-Guebaly, Editor. 2015, Springer-Verlag: Italia.
- 85. University of New Mexico School of Medicine. Project ECHO. 2018; Available from: https://echo.unm.edu/about-echo-2/.
- 86. Komaromy, M., et al., Project ECHO (Extension for Community Healthcare Outcomes): a new model for education primary care providers about treatment of substance use disorders. Substance Abuse, 2016. 37(1): p. 20-24.
- 87. Haffajee, R.L., A.S.B. Bohnert, and P.A. Lagisetty, Policy pathways to address provider workforce barriers to buprenorphine treatment. American Journal of Preventive Medicine, 2018. 54(6S3): p. S230-S242.
- 88. Albright, J., et al., Psychiatrist characteristics that influence use of buprenorphine medication-assisted treatment. Journal of Addiction Medicine, 2010. 4(4): p. 197-203.
- 89. University of Wisconsin Ppulation Health Institute. County health rankings and roadmaps: building a culture of health, county by county. 2018; Available from: www.countyhealthrankings.org.

The mission of the Center for Health Policy is to conduct research on critical health-related issues and translate data into evidencebased policy recommendations to improve community health. The CHP faculty and staff collaborate with public and private partners to conduct quality data driven program evaluation and applied research analysis on relevant public health issues. The Center serves as a bridge between academic health researchers and federal, state, and local government as well as healthcare and community organizations.

Author(s): Harold Kooreman, MA, MSW

Please direct all correspondence and questions to: Marion Greene, PhD, MPH, Center for Health Policy, IU Richard M. Fairbanks School of Public Health at IUPUI, 1050 Wishard Blvd, RG 5192, Indianapolis, IN 46202; Email: msgreene@iu.edu; Phone: (317)278-3247