## ENTRE/MATIC



**Amarr** Residential Garage Doors

www.amarr.com



**Openings in Steel.** Express your style in steel. Amarr garage doors make it happen.

Exceptional performance, low maintenance and durability, available in nine steel collections.

From classic carriage house designs to contemporary flush panels,

get a striking look that stands the test of time.

- 2 AMARR CARRIAGE COURT
- 4 AMARR CARRIAGE COURT OPTIONS
- 6 AMARR CLASSICA®
- 8 AMARR CLASSICA® & DECORATIVE HARDWARE OPTIONS
- 10 AMARR OAK SUMMIT®
- 12 AMARR HILLCREST
- 14 AMARR DESIGNER'S CHOICE
- 16 AMARR HERITAGE™
- 18 AMARR STRATFORD®
- 20 AMARR LINCOLN
- 22 AMARR OLYMPUS
- 24 WINDOW & COLOR OPTIONS
- 25 SPECIFICATIONS

## Amarr steel garage doors are built with low-maintenance, heavy-duty steel. Choose from 1000 single, 2000 double, 3000 triple or 4000 four-layer construction for your desired level of energy efficiency and noise control. Experience the strength, security, and peace of mind you get with steel. CONSTRUC

## STEEL

### 1000

#### Single-Layer: Steel

Amarr Classica, Hillcrest, Oak Summit, Heritage, Lincoln & Stratford

- · Heavy-duty Exterior Steel
- Durable, Reliable, Low Maintenance



## 2000

#### Double-Layer: Steel + Insulation

Amarr Classica, Hillcrest, Oak Summit, Heritage, Lincoln & Stratford

- Heavy-duty Exterior Steel
- Durable, Reliable, Low Maintenance
- Environmentally Safe Polystyrene Thermal Insulation with Vinyl Backing
- **Energy Efficient**
- Quiet Operation



## 3000

## Triple-Layer: Steel + Insulation + Steel

Amarr Classica, Hillcrest, Oak Summit, Olympus, Designer's Choice, Heritage, Lincoln & Stratford

- · Heavy-duty Exterior and Interior Steel
- Durable, Reliable, Low Maintenance
- Environmentally Safe Polystyrene or Polyurethane Thermal Insulation
- Superior Energy Efficiency
- **Extra Quiet Operation**



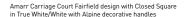






- \* For True White Bead Board only.
  \*\* For all panels and colors except True White Bead Board.
  - † For True White Short Panel only. ‡ For all panels and colors except True White Short Panel.








## 4000

## Four-Layer: Overlay + Steel + Insulation + Steel

Amarr Carriage Court

- · Heavy-duty Exterior and Interior Steel
- Durable, Reliable, Low Maintenance
- **Environmentally Safe** Polystyrene Thermal Insulation
- **Energy Efficient**
- **Extra Quite Operation**





Amarr Classica Tuscany design with Madeira windows in True White

Bradbury design with 3 Lite Arch windows in Sandtone/White with Canterbury decorative hardware



## AMARR CARRIAGE COURT

Distinctly defined. Amarr Carriage Court garage doors increase a home's curb appeal and the highly defined carriage house designs are easily visible from the end of the driveway.

Built with durable composite overlay trim and insulated steel-backed sections, these garage doors provide energy efficiency, noise reduction and innovative design to your home.



A wide variety of unique carriage house designs available in four color options.

See page 25 for complete specifications.

## CC4000

Four-Layer: Overlay + Steel + Insulation + Steel

# R-VALUE **6.48**

#### **Decorative Windows & Hardware**

Choose from a variety of optional decorative windows & hardware to match your home's design.

See page 4 for all window options. See page 9 for all hardware options.



## DESIGNS



\*Closed Square only.

## AMARR CARRIAGE COURT OPTIONS

TOP SECTIONS

Available for BRADBERRY, KENSINGTON, LAURELBAY, PINETOP, ROSEMONT and SEABROOK with CLEAR, OBSCURE or INSULATED GLASS

#### CLOSED SQUARE (104)



#### CLEAR SQUARE (115)



3 LITE SQUARE (106)



4 LITE SQUARE (107)



6 LITE SQUARE (112)



8 LITE SQUARE (113)



#### CLOSED ARCH (105)



CLEAR ARCH (114)



3 LITE ARCH (110)



4 LITE ARCH (111)



6 LITE ARCH (108)



8 LITE ARCH (109)



Available for ARCADIA\*, ASHLEY, BROOKLAND\*, DARBY, CHARLTON, FAIRFIELD, GREENBRIAR, MAGNOLIA\*, MIDDLETON, NEWBERRY, RAVENWOOD\* and TANGLEWOOD

\*Closed Square only.

CLOSED SQUARE (104)



CLOSED ARCH (105)



## CONSTRUCTION

## 

## CC4000

#### Four-Layer: Overlay + Steel + Insulation + Steel

- 2" thick door with polystyrene insulation and steel interior
- Built with 1-3/8" steel section and 5/8" composite overlay trim

## OVERLAY TRIM



- 5/8" thick composite overlay trim of reclaimed wood fiber and thermoplastic polymer
- Coped edge design
- · Sustainable, green building material
- Resists rot, decay, and fungal growth
- · Won't flake, blister, peel, pit or corrode

#### WINDOWS



- Large rectangular or arched window designs in 24" top sections
- 5/8" thick decorative window grilles with coped edges
- Available in Clear, Obscure or Insulated glass

## COLORS


Actual paint colors may vary from samples shown.



TRUE WHITE / WHITE (W1)



WICKER TAN / WHITE (K1)



ALMOND / WHITE (A1)



SANDTONE / WHITE (S1)

Door, window, and overlay can be painted using 100% acrylic exterior latex paint with a Light Reflective Value (LRV) of 8 or higher. Contact paint manufacturer for LRV ratings.

#### DOOR WIDTHS

Only available in widths shown; not available in odd widths



12°, 14° & 15' WIDE

8', 9' & 10' WIDE





\*Available in Ashley, Charlton, Greenbriar and Laurelbay (no window options).

#### DOOR HEIGHTS

Available in 6'6" – 10' heights in 3" increments†







<sup>†</sup>Rosemont not available in 8'3", 8'9", 9'3" and 9'9"; Tanglewood not available in 6'3" and 7'3" door heights.

#### WARRANTY

- Lifetime limited warranty on finish
- 5-year limited warranty on materials and workmanship
- 5-year limited warranty on hardware
- 10-year limited warranty on window and overlay discoloration
- 5-year limited warranty on overlay delamination

Newberry design with Closed Square in Sandtone/White with Canterbury decorative handles



Northampton design with Madeira windows in Walnut with Canterbury handles and hinges





## AMARR CLASSICA®

Looks can be deceiving. From a distance, you see wood. Up close, it's sturdy, durable, low-maintenance steel.

The Amarr Classica collection of carriage house doors. Precision-shaped doors in fresh, clean, classic carriage house styles that go up and down like traditional garage doors. Three-section tall designs, instead of four, help deliver a more authentic carriage house look. Deception never looked so good.



Unique three-section tall carriage house style doors available in seven stamped-steel panel designs.

See page 25 for complete specifications.



**CL1000** Single-Layer: Steel

**CL2000** 

Double-Layer: Steel + Insulation

**CL3000** 

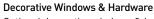
Triple-Layer: Steel + Insulation + Steel

R-VALUE 13.35

\* For Amarr Classica CL3000 only.

Cortona with Americana Windows (C57)





Optional decorative windows & hardware, reminiscent of authentic hardware found on original carriage houses, adds character to your door.

See pp. 8–9 for all window and hardware options.

Santiago with Seine Windows (S8)



Bordeaux with Closed Square (B2)



DESIGNS

Tuscany with Closed Arch (T1)















COLORS Actual paint colors may vary from samples shown. Amarr steel doors are pre-painted; for custom colors, exterior latex paint must be used.







SANDTONE (ST)















GOLDEN OAK (OK)†



WALNUT (NT)†





MAHOGANY (MY)†

See page 24 for more information.†

## AMARR CLASSICA® & DECORATIVE HARDWARE OPTIONS

## GLASS OPTIONS







## TOP SECTIONS

CLOSED ARCH • Available for TUSCANY [T1],
SANTIAGO [S1], LUCERN [L1], VALENCIA [V1], CORTONA [C1]





















\*Tempered obscure glass with baked-on ceramic design. Design visibility varies due to lighting.

Visit amarr.com and access the Amarr Door Designer to view specific designs in various architectural styles.





NO INSERT



DANUBE (4)+



MADEIRA (5)+



NILE (6) †



RHINE (7) +



SEINE (8)+



THAMES (10)+



<sup>†</sup>Window inserts shown on Clear glass. Design also available with Obscure, Frost or Dark Tint glass.

## AMARR CLASSICA® TWO-TONE PAINT OPTIONS\*

BASE DOOR

			DAJL	DOOK		
PANEL	TRUE WHITE	ALMOND	WICKER TAN	SANDTONE	TERRATONE	DARK BROWN
TRUE WHITE						
ALMOND						
WICKER TAN						
SANDTONE						
TERRATONE						
DARK BROWN						
<b>HUNTER GREEN</b>						
GRAY						

\*Price upcharge applies.

## DECORATIVE HARDWARE & LOCK

#### ALUMINUM

Available for Amarr Carriage Court, Classica, Oak Summit, Hillcrest, Designer's Choice, and Coastal collections.



10-1/2" HANDLES‡

17" STRAP HINGES WITH CLAVOS<sup>†</sup>

3-1/2" RING HANDLES





**CANTERBURY** 

 $^\dagger$ Hinges with Clavos not recommended for arched openings.  $^\ddagger$ Not for use with high lift installations.

#### STAMPED STEEL

Available for Amarr Carriage Court, Classica, Oak Summit, Hillcrest, Designer's Choice, and Coastal collections.



## MAGNETIC ABS VINYL

Available for Amarr Carriage Court\*\*, Classica, Oak Summit, Hillcrest, Designer's Choice and Coastal\*\* collections.



4" RING HANDLES







18" STRAP HINGES

1-3/4" CLAVOS



**NOTTINGHAM** CLAVOS

<sup>\*\*2-</sup>sided adhesive disks must be purchased separately.

Long Bead Board design with Moonlite DecratTrim in True White with Blue Ridge handles and hinges





## AMARR OAK SUMMIT®

Self-Expression shouldn't cost a fortune. With the Amarr Oak Summit collection it won't.

These durable steel doors offer an attractive carriage house look. Choose from a variety of door colors, decorative hardware, and window accents.

Customize your home with our most affordable carriage house door.



The Amarr Oak Summit collection is available in four carriage house designs with your choice of eleven colors.

See page 25 for complete specifications.

Raised with Jardin DecraGlass (RS75)

**0S1000** Single-Layer: Steel

**052000** 

Double-Layer: Steel + Insulation

053000

Triple-Layer: Steel + Insulation + Steel

#### **Decorative Windows & Hardware**

Give your door a unique carriage house look with a variety of decorative window & hardware options.

See page 9 for all decorative hardware options, page 24 for window options.

Raised with Stockton DecraTrim (RS20)



Long Bead Board with Sunray DecraTrim (LPBB27)



Bead Board with Prairie DecraTrim (BB21)



Recessed with Arched Thames DecraTrim (RE31)



## DESIGNS



Long Bead Board (LPBB) 





COLORS Actual paint colors may vary from samples shown. Amarr steel doors are pre-painted; for custom colors, exterior latex paint must be used.



























\*Color only available in Amarr Oak Summit 0S3000.
† Price upcharge applies.





## AMARR HILLCREST

Beauty that's more than skin deep. With the Amarr Hillcrest collection, you get more than a custom carriage house look with a wide range of colors, decorative hardware and window styles.

You get exceptional style and durability with conventional hardware at a competitive price.

The Amarr Hillcrest. Value is a beautiful thing.



The Amarr Hillcrest collection is available in four carriage house designs with your choice of ten color options.

See page 25 for complete specifications.

Long Bead Board with Closed Square (LPBB)



HI2000

Double-Layer: Steel + Insulation

H13000

Triple-Layer: Steel + Insulation + Steel



\* For Amarr Hillcrest HI3000 only.

**Decorative Windows & Hardware** 

Choose DecraTrim window inserts or DecraGlass windows to coordinate with your home's design along with optional decorative hardware.

See page 24 for all window options. For decorative hardware, see page 9.

Raised with Waterford DecraTrim (RS25)



Recessed with Stockton Decratrim (RE20)



Bead Board with Cascade DecraTrim (BB23)



Recessed with Mission DecraGlass (RE71)




## DESIGNS









COLORS Actual paint colors may vary from samples shown. Amarr steel doors are pre-painted; for custom colors, exterior latex paint must be used.

















GOLDEN OAK (OK)†



WALNUT (NT)†





MAHOGANY (MY)+

See page 24 for

Bead Board design with Stockton DecraTrim in True White with Blue Ridge handles and hinges



## AMARR DESIGNER'S CHOICE

Design and energy efficiency make the Amarr Designer's Choice doors popular models.

With triple-layer construction and superior insulation R-value of 19.40\*, these durable,

low-maintenance doors give you the ultimate in quiet operation and energy efficiency.



The Amarr Designer's Choice model is available in four carriage house designs and eight color options.

See page 25 for complete specifications.

Bead Board with Cascade DecraTrim (BB23)

## DC3200

Triple-Layer: Steel + Insulation + Steel



\* For True White Bead Board only. 13.35 R-value for all other panels and colors.

#### **Decorative Windows & Hardware**

Choose from DecraTrim inserts or DecraGlass windows to best coordinate with your home.

See page 24 for all window options. For decorative hardware, see page 9.

Long Bead Board with Stockton DecraTrim (LPBB20)



Raised Closed (RS)





Recessed with Moonlite DecraTrim (RE24)



## DESIGNS









COLORS Actual paint colors may vary from samples shown. Amarr steel doors are pre-painted; for custom colors, exterior latex paint must be used.



















WALNUT (NT)† MAHOGANY (MY)†



Long Panel design with Prairie DecraGlass in Walnut



## AMARR HERITAGE™



Tradition never goes out of style. Choose from four different panel designs to create the steel garage door you always wanted. The Amarr Heritage collection features low-maintenance, heavy gauge steel doors in your choice of traditional styles.

Great looks for years to come.



The Amarr Heritage collection is available in a variety of panel designs and colors.

See page 25 for complete specifications.

Flush Panel (FP)\* with Short Panel Obscure windows

## HR1000 Single-Layer: Steel

**HR2000** 

Double-Layer: Steel + Insulation

## **HR3000**

Triple-Layer: Steel + Insulation + Steel

#### **Decorative Windows & Hardware**

Choose from contemporary or craftsmen DecraGlass windows or DecraTrim window inserts to coordinate with your home.

See page 24 for all window options, page 9 for decorative lock option.

Long Panel with Moonlite DecraTrim (LP24)






Short Panel with Americana DecraGlass (SP57)



Short Panel with Stockton DecraTrim (SP20)





## MOSAIC WINDOW OPTIONS

Short Panel (SP) Long Panel (LP) Flush Panel (FP)\*



With Mosaic Window Options you decide the number and location of windows to create the door design you want.

Visit amarr.com/mosaic for design inspirations.



COLORS Actual paint colors may vary from samples shown. Amarr steel doors are pre-painted; for custom colors, exterior latex paint must be used.











(BL)† Winter 2018











MAHOGANY (MY)† Woodgrain finishes are dual directional for all panel designs.



DESIGNS

Short Panel design in Golden Oak



## AMARR STRATFORD®



Time-honored style. The Amarr Stratford collection offers four traditional designs,

11 color choices, and 21 decorative window options. This durable and low-maintenance collection provides section interfaces designed to reduce the risk of serious finger and hand injuries.

The Amarr Stratford collection. A statement of style.



The Amarr Stratford collection is available in a variety of panel designs and 11 colors.

See page 25 for complete specifications.

ST1000 Single-Layer: Steel

**ST2000** 

Double-Layer: Steel + Insulation

**ST3000** 


Triple-Layer: Steel + Insulation + Steel

#### **Decorative Windows & Hardware**

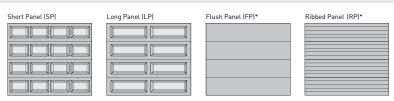
Choose from contemporary or craftsmen DecraGlass windows or DecraTrim window inserts to coordinate with your home.

See page 24 for all window options, page 9 for decorative lock option.

Long Panel with Heartland DecraGlass (SP70)



## DESIGNS



## MOSAIC WINDOW OPTIONS

With Mosaic Window Options you decide the number and location of windows to create the door design you want. Visit amarr.com/mosaic for design inspirations.



COLORS Actual paint colors may vary from samples shown. Amarr steel doors are pre-painted; for custom colors, exterior latex paint must be used.























MAHOGANY (MY)†



Woodgrain finishes are dual directional for all panel designs



## AMARR LINCOLN

Traditional style. Exceptional value. The Amarr Lincoln collection combines unique, yet timeless traditional designs and color options with the durability & strength of steel and conventional hardware.

Along with 21 decorative window choices, this affordable collection delivers premium style at a competitive price. The Amarr Lincoln. A new tradition of style and value.



The Amarr Lincoln collection is a traditional door offered in Short, Long, Flush, or Ribbed panel designs and ten color options.

See page 25 for complete specifications.

Short Panel with Chalet DecraGlass (SP56)

## LI1000

Single-Layer: Steel

## L12000

Double-Layer: Steel + Insulation

## L13000

Triple-Layer: Steel + Insulation + Steel

#### **Decorative Windows**

Choose from DecraTrim window inserts or DecraGlass windows to coordinate with your home's design.

See page 24 for all window options.



\* For Amarr Lincoln LI3000 only.



Long Panel with Cascade DecraTrim (LP23)






Short Panel with Prairie DecraTrim (SP21)

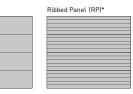


## DESIGNS









\*Available in Amarr Lincoln LI3000 on

## MOSAIC WINDOW OPTIONS

With Mosaic Window Options you decide the number and location of windows to create the door design you want.
Visit amarr.com/mosaic for design inspirations.



COLORS Actual paint colors may vary from samples shown. Amarr steel doors are pre-painted; for custom colors, exterior latex paint must be used.























Woodgrain finishes are dual directional for all panel designs.






## AMARR OLYMPUS

When it comes to ultimate protection, the Amarr Olympus stands tall.

With triple-layer construction and superior insulation R-value of 19.40\*, these durable,

low-maintenance doors give you the ultimate in quiet operation and energy efficiency.



The Amarr Olympus model is available in Short Panel and Long Panel designs and your choice of eight color options.

See page 25 for complete specifications.

Short Panel with Prairie DecraTrim (SP21)

## **OL3200**

Triple-Layer: Steel + Insulation + Steel

R-VALUE 19.40\*

\* For True White Short Panel only. 13.35 R-value for all other panels and colors.

#### **Decorative Windows**

Choose from DecraTrim inserts or DecraGlass windows to best coordinate with your home.

See page 24 for all window options.

Long Panel with Moonlite DecraTrim (LP24)





Short Panel (SP) with Short Panel Clear windows



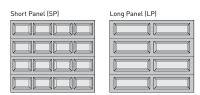
Long Panel with Thames DecraTrim (LP30)



Short Panel with Riviera DecraGlass (SP55)



## DESIGNS



## MOSAIC WINDOW OPTIONS

With Mosaic Window Options you decide the number and location of windows to create the door design you want. Visit amarr.com/mosaic for design inspirations.



COLORS Actual paint colors may vary from samples shown. Amarr steel doors are pre-painted; for custom colors, exterior latex paint must be used.



ALMOND (AL)
















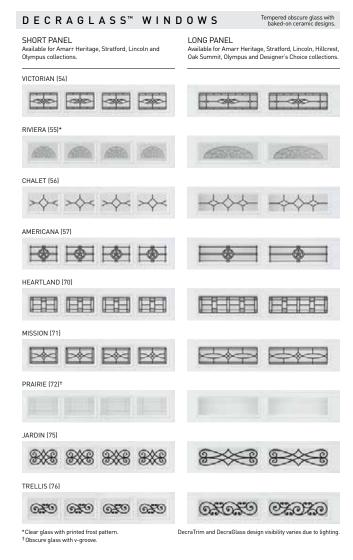
WALNUT (NT)† MAHOGANY (MY)†



## WINDOW & COLOR OPTIONS



Visit amarr.com and access the Amarr Door Designer to view door designs, window options and colors in various architectural styles or upload a picture of your own home.




## MOSAIC WINDOW OPTIONS

The choice is yours. Add visual interest to your contemporary, mid-century modern or transitional home. With Mosaic Window Options for Amarr Heritage, Stratford, Lincoln and Olympus steel garage doors short or long panel windows with clear or obscure glass can be placed in any standard position\*\*. Visit amarr.com/mosaic for design inspirations.



\*Window design options may vary based on door width.











WICKER SANDTONE TERRATONE TAN (ST) (TT)











CHARCOAL

GRAY Winter 2018



BLACK (BL)‡





GOLDEN OAK (OK)‡





MAHOGANY (MY)‡



Amarr Color Zone‡
Over 500 factory-applied colors. Visit a Sherwin-Williams store to select the SnapDry™paint color of your choice. SHERWIN

WILLIAMS.

‡Price upcharge applies.

## SPECIFICATIONS

18 Designs   7 D	Amarr				CARR	CARRIAGE	HOUS	E DE	SIGN							TRADI	RADITIONAL D	AL DE	ESIGN			
State   Stat	CITONOGEN		AMARR		AMARR	AMARR	AMARR		AMARR	AMARR	AMARR				AMARR	AMARR	AMARR			_	_	AMARR
1	EN I REMAIIC		CLASSICA CL1000		CLASSICA CL3000	SUMMIT 0S1000	SUMMIT 0S2000		HILLCREST F	HIZ000	HI3000				HERITAGE S HR3000	ST1000	STZ000					OLYMPUS OL3200
1 Note   19 No	PANEL DESIGNS (Safe Guard)		`	`	`	`	`	`					`	`	`	`	`	`				
1   1   1   1   1   1   1   1   1   1	Short														•							
1   1   1   1   1   1   1   1   1   1	Long																					•
	Flush										Ī		Ī						Ī			
1   1   1   1   1   1   1   1   1   1	Ribbed	6																				
1	ırnage House	18 Designs	-	/ Designs	-	4 Designs	-	-	-	-	-	4 Designs										
	NSTRUCTION LAYERS	4	-	2	က	-	2	က	-	2	က	က	-	2	က	-	2	က	-	2	က	က
Part	Steel																					
	Steel + Insulation			•			•			•				•			•			•		
National content   Section   Secti	Steel + Insulation + Steel											•										•
California   Cal	Overlay + Steel + Insulation + Steel	•																				
Page	OR THICKNESS	2" (5.1cm)	2"(51cm)	2" (51cm)	2"(51cm)	2"(5.1cm)	+-	_	$\vdash$	$\vdash$	$\vdash$	-	$\vdash$	$\vdash$	-	$\vdash$	+-		$\vdash$	$\vdash$	2" (5.1cm)	2" (5.1cm)
1484   1584   1584   1585   1584   1585   1584	ULATION	Polystyrene <sup>1</sup>			Polvurethane	+	_			_		-		_	_	_				_		olvurethane
100   100	ALUE?	6.48			13.35		_	6.48		_		3.40713.35**		_	9.05		_	6.48		_		940 <sup>†</sup> /13.35 <sup>‡</sup>
	THOUSE IT	2		5	200		10:0	2				800		5	8		5	2				
Mail of the color of the colo	EL INICANESS	02 70/70	24.00	24.00	DE /07 an	26.00	25.00	02 707 20	25.00		_	00 70/70	24.00	24.00	24 /07 20	200	50	02 707 20	25.00	25.00	00 76/76	02 767 20
	nge (ga)	21/21 ga	24 hq		23/21 gd	23 gd		21121 gd					ph 4-7		24/2/ gd	23 ga		21121 gd	2.3 ga			21121 ya
State	uge (mm)	0.42/0.42mm	U.b Imm		U.53/U.4ZIIIII	0.53mm		.4Z/0.4Zmm	-			_	0.6 IMM		.b1/0.42mm	U.53mm		.4Z/0.4Zmm	U.53mm			.42/U.42IIIIII
State	STATES THE CTILLE																					
State	VANIZED END STILES			•		•									•		•		•			
State	RMAL SEAL	•										*•										+•
State   Continue   C	TOM WEATHER SEAL																					
Priories   France   F	el Retainer		•	•	•	•	•		•	•		*•		•		•			•	•		**•
Note	minum Retainer	•																				
Sample   S	-uded Vinyl										•	*•										<b>-</b> •
State-sign   State	DRATIVE WINDOW OPTIONS	•	•	•	•	•				•	•								•			
Accordance   Accordance with Distriction   Accordance with Distr	DOW GLASS OPTIONS																					
NSTERNING	" (0.24cm) Single Strength									•										•		
NS   NS   NS   NS   NS   NS   NS   NS	(0.32cm) Tempered 2X Strength			•																		
NS   NS   NS   NS   NS   NS   NS   NS	ar Insulated																		Ī			
NS	cure	•	•	•	•	•		•	•	•	•	•		•	•	•	•	•	•	•	•	•
National Plane	sté																					
NS   No.	k Tint⁵		•	•	•	•	•	•	•	•	•	•		•		•		•	•	•		•
NS	DRATIVE HARDWARE OPTIONS	•	•				•	•	•			•										
1	RIOR COLOR OPTIONS																					
Area   Lifetime   Li	e White (TW)	•																				
1	ond (AL)	~			•	•	•	•		•		•		•	•	•		•				
The state of the testing   The white Bead Board only, Bead on the fire testing   The white Bead Board only, Bead on the fire the strong   The white Bead Board only, Bead on the fire testing   The white Bead Board only, Bead on the fire testing   The white Bead Board only, Bead on the fire testing   The white Bead Board only, Bead on the fire testing   The white Bead Board only, Bead on the fire testing   The white Bead Board only, Bead on the fire testing   The white Bead Board only, Bead on the fire testing   The white Bead Board only, Bead on the fire testing   The white Bead Board only, Bead on the fire testing   The white Board Board only, Bead on the fire testing   The white Board Board only, Bead on the fire testing   The white Board Board only, Bead on the fire testing   The white Board Board only, Bead on the fire testing   The white Board Board only, Bead on the fire testing   The white Board Board only, Bead on the fire testing   The white Board Board only, Bead on the fire testing   The white Board Board only, Bead on the fire testing   The white Board Board only, Bead on the fire testing   The white Board Board only, Bead on the fire testing   The white Board Board only, Bead on the fire testing   The white Board Board only, Bead o	ker Tan (WK)	•																				
The state   The contract of	dtone (ST)	3	•	•	•		•	•	•	•		•		•	•	•	•	•		•		•
ARE WITH         1 Insulation on Annarr brand and smelpender testing.         2 Nears         1 True White Band Board only Based on testing.         3 Years         1 True White Band Board only Based on testing.         4 It should be developed index fire testing.         4 It should	ratone (TT)				•		•															
ARE WITH   Lifetime	k Brown (DN)		•	•	•	•		•	•	•	•	•		•	•	•			•	•	•	•
ARE WITH Lifetime Lif	nter Green (HG)										Ī								Ī		Ī	
**ARE WITF         5 Years         3 Years         1 Year         2 Years         1 Year         2 Years         3 Years         1 Year         3 Years         4 Year         3 Years         3 Years	ıy (GY)							•										•				
ARE WITY 5 Years 3 Years 5 Years Lifetime Lifeti	arcoal Gray 6		•	•	•									,	,							
ARE WITY 5 Years 1/16time Lifetime Life	ick (BL)				3							•	*									•
ARE WITY 5 Years 1 Years 25 Years Ulfetime Lifetime Lifet	taen oak tok)																					•
AREWIYS S Years 1 Year 2 Years 1 Year 2 Years 1 Year 2 Years 1 Year 2 Years 1 Year 3 Years 1 Year 3 Years 1 Year 3 Years 1 Year 4 Year 5 Years 1 Year 6 Years 1 Year 6 Years 1 Year 7 Year 7 Year 7 Year 7 Year 8 Years 1 Year 7 Years 1 Year 7 Years 1 Year 7 Years 1 Year 7 Years 1 Year 8 Years 1 Year 8 Years 1 Year 8 Years 1 Year 8 Years 1 Year 1 Years	thogany (MY)																					
YARE WTY:         Lifetime	ID LOAD* AVAILABLE	•			•					•	•	•							•	•	•	
5 Years   3 Years   5 Years   Lifetime   1 Year   1 Year   2 Years   3 Years   3 Years   1 Year   2 Years   3 Years   1 Year   3 Years   1 Year   3 Years   1 Year   1 Year   1 Year   1 Year   3 Years   1 Year   1 Year   1 Year   1 Year   3 Years   1 Year   1	NT FINISH WARRANTY	Lifetime	Lifetime	Lifetime	Lifetime	15 Years	25 Years	Lifetime	$\vdash$		Lifetime		Lifetime	Lifetime	Lifetime	15 Years	25 Years	Lifetime	15 Years	25 Years	Lifetime	Lifetime
usation on Amarr brand 2. Calculated door section R-value is "All panels and colors except # All panels and colors except to the short Panel white Short Panel."  True White Bad Baard.  True White Short Panel on the Short Panel only, Based on True White Short Panel only, Based only, Bas	RKMANSHIP/HARDWARE WTY <sup>5</sup>	5 Years	3 Years	5 Years	Lifetime	1 Year	2 Years	3 Years			3 Years		3 Years	5 Years	Lifetime	1 Year	2 Years	3 Years	1 Year	2 Years	3 Years	Lifetime
Hamespread, and smoke * True White Bead Board only, Based on † True White Short Panel only, Based on 3 With White Overlay.  developed index fire testing. independent laboratory test results. independent laboratory test results. 4 It is your responsibility to make sure your 6 Auaitahla Winter 2M.R.	SAFE Pinch Insu	llation on Ama	rr brand self-ignition,		<sup>2</sup> Calculated in accorda	I door section nce with DAS	R-value is MA TDS-163.		panels and co	lors except Board.		‡ Allpanel True Whi	s and colors te Short Pan	except el.	us .	For complete visit amarr.co	warranty de	ails,	NOTE: 0 and wid	Optional door ths are availa	locks and var ble thruyour	ous height local
	1	eloped index fi	smoke re testing.		* True White independe	Bead Board out laboratory	only. Basedo test results.		ae White Shor Iependent labo	t Panel only. E vratory test re	sased on sults.		te Overlay. responsibilit	y to make sur	9	your tocat An	narr deater.		garage	door dealer.		



**Our Philosophy.** Since 1951, we have successfully raised the standards of quality, value, and dependability in the garage door industry. Today, with the same promise of individual attention and great value for all our customers, we remain committed to offering Amarr products and services that raise those standards even higher.

Visit amarr.com for additional products, such as Amarr by Design custom wood carriage house doors, specialty doors, garage flooring, accessories, and a full line of Amarr commercial sectional, rolling slat, and rolling steel doors.

Your Local Amarr Dealer:

## Entrematic

165 Carriage Court Winston-Salem, NC 27105 800.503.DOOR www.amarr.com







Entrematic, Amarr, Classica, Heritage, Stratford, and Oak Summit as words and logos are trademarks owned by Entrematic Group AB or companies within the Entrematic Group.

Door specifications and technical data subject to change without notice. Sectional door products from Entrematic may be the subject of one or more U.S. and/or foreign, issued and/or pending, design and/or utility patents.

©Entrematic Group AB 2017. All rights reserved. Printed in USA Form #6451117/55M/GVS



