

PRODUCT RANGE 2020

SINKS TAPS ACCESSORIES

Contents

Sinks

Bespoke	10
Axix Range	12
Zen Range	27
Zen15 Range	47
Zen15 PVD Range	61
Zen I-F Range	65
Zen15 I-F Range	71
Zen15 XXL Range	79
Zen15 Belfast Range	83
Zen10 Options Range	85
Accessible Range	93
Accessory Trough Range	95
LuxsoPlus Range	99
Etro Range	111
Razor10 Range	121
Forza Range	125
Bordo Range	129
Velore Range	133
<u>purquartz</u> Blade Range	137
<u>purquartz</u> Shard Range	141
<u>purquoritz</u> Cava Range	145
Argilla Fireclay Range	149
Etro Ceramic Bange	155

Traditional Taps

Base unit size quide

Care & Cleaning

Warranty

Rodez Moulins	190 191
Taps	
	405
Courbe	195
Cascata	196
Waste Bins	197
Sinks/Taps quick ref	199
Accessories quiek ref	200

Taps

Fontaine	158
Courbe	159
Cascata	160
Pluie	161
Davanti	162
Curvato	163
Ruscello	164
1810XXX	165
Pendenza	166
Davanti Pull out spray	167
Grande	168
Versare	169
Finire Knurled	170
Aero	171
Novanta	172
Spirale Spring	173
Spriale Knurled	174
Spirale	175
Spirale Colours	176
Spruzzo	177
Curvato Trio filter tap	178
1810 XXX <u>purquartz</u> effect	180
Courbe Duo - Black purquartz effect	181
Courbe Duo - White purquantz effect	182
Courbe - Chrome <u>purquartz</u> effect	183
Cascata - Chrome <u>purquartz</u> effect	184
Courbe - Copper <u>purquantz</u> effect	185
Cascata - Copper <u>purquartz</u> effect	186
Courbe - Gold Brass <u>purquartz</u> effect	187
Cascata - Gold Brass purquaitz effect	188

Ranges...

Bespoke

The 1810 Bespoke service allows you to create a unique sink design to your own specification.

Axix Range

This unique concept allows for a combination of solid surface, quartz or stone and a contemporary designed sink.

Zen Range

The Zen range is a contemporary linear design with striking square and rectangular bowls.

Zen15 Range

The Zen15 range has a contemporary linear design with a subtle 15mm internal radius.

Zen15 PVD Range

A selection of handmade bowls finished in a durable PVD coating.

Zen I-F Range

The Zen I-F range are handmade insets with a slim 1.5mm profile for a flush look.

Zen15 I-F Range

The Zen15 I-F range are handmade insets with a 15mm internal radius

Zen15 XXL Range

The Zen15 XXL range are extra large handmade undermounts with a 15mm internal radius.

Zen15 Belfast Range
A contemporary option to a traditional Belfast sink which looks perfect in both traditional and modern kitchen designs.

- Iooko perioti ii boti ii daliloidi did iiiodelii kitolicii d

Zen10 Options Range
 A range of contemporary undermount sinks with a choice of versatile accessories to turn your sink into a multi-purpose workstation.

9 Accessible Range
A sink and tap combination suitable for use in accessible kitchens

Accessory Trough Range
The versatile Accessory Trough range is the perfect final touch to every kitchen.

LuxsoPlus Range
The Luxsoplus range is a contemporary design with 25mm radius corners.

Etro Range

The Etro range has a curved classic design.

Razor Range

A range of stainless steel inset sinks featuring a 10mm radius and contemporary 'Razor' edge profile.

Forza Range

The handmade Forza range feature a 10mm internal radius and benefit from 1.2mm thick steel providing strength and durability.

Bordo Range

13

A range of inset sinks featuring the latest in contemporary design.

Velore Range

The Velore range combines modern design, high specification and competitive pricing.

<u>ourquartz</u> Blade Range

A range of inset Purquartz sinks in a choice of six popular colourways.

<u>purquartz</u> Shard Range

Quartz insets in a choice of contemporary colours.

<u>purquartz</u> Cava Range

Quartz undermounts for a contrasting finish to your solid surface.

Argilla Fireclay Range

A range of highly durable white fireclay sinks featuring a non-porous surface with an everlasting shine.

Etro Ceramic Range

The Etro Ceramic range has a curved classic design.

Contemporary Taps

1810 taps are available in a variety of contemporary and classic designs. All are supplied with a Neoperl Aerator for a non-splash creamy flow

OUTQUARTZ Taps

A selection of 1810 taps that will match perfectly

with your Purquartz sink.

Traditional Taps

A range of timeless kitchen taps to compliment classic kitchen styles.

20 Taps

QFIT taps can be installed single-handedly in approximately seven minutes and their unique installation method eliminates remedial work.

21 Waste bins and Quick Ref Guide

Welcome...

to The 1810 Company.

We supply an evergrowing range of sinks, taps and accessories, and that's it! We have a simple philosophy, which is to supply innovative and contemporary European design in a wide range of standard and more unique size combinations, appealing to those who appreciate superior quality and style.



All our products are in stock and despatched from our UK distribution centre on a next working day delivery service (cut-off times apply).

www.the1810company.co.uk

















Islington Trade Showroom

Our dedicated trade showroom is located in the Business Design Centre, London. The majority of our sinks and taps are showcased here together with our latest products and innovations.

As we hold regular trade events at the showroom, we would recommend that you telephone ahead of your visit to ensure that there will be someone available to meet with you.

Address.

Suite 303, Business Design Centre Upper Street, The Angel, London N1 0QH

Tel. 07754 757322

Email. sales@the1810company.co.uk

Opening hours: Mon - Fri: 9am - 5pm

Visiting us

By train: We are 5 minutes walk from The Angel tube station (Northern line) allowing you to travel to and from Central London in minutes. Just a little further in the opposite direction is Highbury and Islington with great underground and overground connections.

By car: Driving to the venue is simple as we are located just outside the congestion charge zone on the A1, there is also a NCP car park onsite





What our customers say about us..

Using the 1810 product gives us more scope and flexibility entering the project market for sinks & taps, the product is the perfect fitment for new builds and as a personal user of their tap & sink it's something we can easily promote in volume with the brand customer satisfaction. The aftersales is the best we have come across for

many years.

Liam Hopper, Leicht Contracts Ltd

We choose to use The 1810 Company for all our sink and tap requirements because we find the quality of your whole process from placing our order through to delivery to be absolutely first class and second to none. You and all your staff are extremely polite, helpful and efficient and are an absolute dream to deal with, and I would highly recommend your company to everyone. The products you supply are of a very high quality and competitively priced and that added to the service you give makes your company the perfect fit for us.

John Russell, C&J Stonemasonry Ltd

From their knowledge of product to the speedy efficiency of delivery direct from stock, we enjoy the benefits of our working relationship with 1810.

John, EB Granite Ltd

The 1810 Company are a fantastic supplier of sinks and taps. From the quality of their products to their excellent customer service, Neil and the rest of the team at 1810 are a pleasure to deal with. I couldn't recommend them highly enough.

lan, Grantech Ltd

We would thoroughly recommend 1810, they provide excellent products which our clients are very pleased with as well as being a professional and efficient company to work with!

Russell Jones, Russell Jones Kitchens & Bedrooms Ltd

Pleasure to do business with, great product, great service and great staff. Very rarely do you have no issues with a supplier but I can honestly say 1810 have delivered in all areas from day one.

Mike Boyden, Bellagio Stone Ltd

Dealt with The 1810 Company for a number of years now, we have always been extremely happy with the quality and pricing of their products and also the level of customer service that we receive.

David Scarborough, Affordable Granite and Marble Ltd

Great quality products plus very helpful staff with next day delivery. **5**

Michael Shaw, MD Change of Style

Great quality, at a great price!!

Next day delivery is a massive plus!!

Matt Crawford, Granite Zone Ltd

The 1810 Company offer more than a first class range of products. We've been extremely impressed by their efficiency & customer service and if we ever require technical advice or assistance we can rely on Neil to provide the support we need. They are constantly seeking to improve and it's refreshing to work with a company that puts quality first. In short, a company you can trust.

Paul Hepburn. The Kitchen Station Ltd

The 1810 range of composite sinks, along with a good range of styles and colour choice is a winner for us. In addition, 1810 offer a great range of quality taps, all from stock and with excellent delivery times. The Cavaduo undermount being especially useful as can be used for left or righthand installation.

Rob Lauder, Modern Homes Ltd

Company is flawless. The staff are friendly and helpful and Neil is fantastic at keeping us up to date with new products. It's been amazing to watch them grow as a company. The next day delivery service is great. Happily recommend them to anyone looking for a hassle free supplier of good quality products.

Ceri Salter, Ruby Granite Ltd

1810 are a great business partner and supplier to SK. We love the ease of doing business, the communication and the great customer service. Their products show real innovation and we look forward to seeing what the future holds.

Nathan Hopper, Simply Kitchens Ltd

As The 1810 Company have been growing in the industry, so too has our turnover with them. Their unbeatable value for money, coupled with a next day delivery service and the ability to react quickly to completely bespoke products means we have found their ranges very easy to quote for and sell through to our customers.

David Hannuna, Woodall Refrigeration Ltd

We have been in a working relationship with 1810 since the opening of our new showroom in Wakefield and have a super relationship with all the staff. The products are of excellent quality and their aftersales is second to none. Deliveries are arranged at the very earliest dates and nothing is too much trouble if we need product urgently.

Gary Wade, Seamless Solid Surfaces


And now the boring stuff...

We don't want to be too technical but there are some features about The 1810 Company sinks and taps we think you would like to know.



Here at The 1810 Company we like to keep things simple so vou will notice in our model codes 'BBR' & 'BBL' this is an easy reference for you when ordering...

BBR - Big bowl right **BBL** - Big bowl left See... simple!



Quality of manufacturing and integrity of the sinks is very important. We brace all two bowl sinks to eliminate stress on the bridge between the bowls and strengthen the construction (available on all Zen. Luxsoplus and Etro steel sinks).



During manufacture we go the extra mile to finish the edaes on our undermount sinks even though it isn't seen when fitted. It also allows certain models to be inset / topmounted for a more luxurious look.



The quality of steel we use meets the most exacting standards 1.2mm, 18 gauge is used for our Zen. Etro. Forza and Luxsoplus models and all steel used is medical grade 18/10 304 quality. The best for stainless steel sink manufacturing.



High heat resistance (1200°C) hygienic and non-porous as well as chemical resistant makes our and chemical resistant. CERAMICA PURO a popular choice. The ultra smooth white surface gives a clean look. Make sure you follow the installation guide.



Fireclay sinks are heat resistant to 1600°C and are hygienic, non-porous They are extremely hardwearing and feature an everlasting shiny surface.



The OURQUARTZ range is manufactured using German technology. Comprising of 80% natural Quartz particles, the sinks are heat resistant (230°C) food stain resistant and will withstand impact. These sinks are durable and made to last, backed by

our 75 year guarantee.



PVD stands for Physical Vapour Deposition. A process used to create a very durable, corrosion and tarnish free finish. PVD is extremely durable but not invincible, scratches will appear as they do with stainless steel but will also develop a patina with time.

What is PVD?



INSUSOUND®_

Our sinks are treated on the underside with a protective powder coating, which we call 'Insusound'. This will help retain the heat of the water in the bowl, and dramatically reduce noise when fitting a waste disposal unit. (Available on all Zen. Luxsoplus and Etro steel sinks).



A Compact Plumbing Kit is available as a no cost option - please specify at time of sink purchase.



Most 1810 sinks are supplied with a BS approved maximiser plumbing kit, which is also available to purchase separately. This kit is comprehensive and includes all parts required for any sink installation.

Please refer to the 'How to assemble' video on our website.



A range of quality kitchen taps which not only look great, they can be installed by one person in just seven minutes



1810 products are manufactured to the highest standard. In accordance with the **Construction Products** Directive (89 / 106 / EEC). all of our sinks are tested to BS EN 13310: 2003 / BS EN 13310: 2015 and are CE certified.



The majority of our taps have WRAS approval. Look out for the logo on our tap pages. WRAS Approval is granted by representatives of water suppliers and is therefore accepted by every water supplier in the UK. WRAS Approval is the best way to ensure compliance and that your tap is manufactured to the highest standards.

THE 1810 COMPANY SUPPORTS



REG CHARITY: 1062559 (ENGLAND & WALES), SC039757 (SCOTLAND)

Are a dedicated charity who support young people who have been diagnosed with cancer in the UK. For every 1810 Curvato Trio tap purchased, we will donate £5 to this very worthy cause.



Business management software for the kitchen, bedroom and bathroom industry.



A powerful sales tool to help kitchen dealers create advanced kitchen designs in minutes.

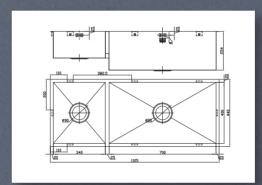


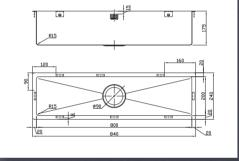
Bespoke kitchen sink manufacturing service

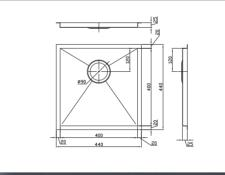
The **1810 Bespoke** service allows you to create a unique sink design either for personal preference or to work within design and space limitations.

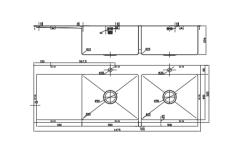
Please see below for examples of Bespoke project requests undertaken.






















This unique concept allows for a combination of solid surface, quartz or stone and a contemporary designed sink to give a finished look of a steel bottomed material clad sink but without a join between the surface and the sink at the base, that previously was the only option.


This system allows for a straightforward fabrication method that can be completed in the workshop using standard tools and create a watertight solution that allows the use of hot/boiling water taps and creates an upmarket contemporary finish.

The AXIX sinks are manufactured to the same exacting standards of every 1810 sink using 1.2mm, 304 grade stainless steel. A PVD finish in Copper, Gunmetal or Gold Brass is also available. All sinks have protective powder coating on the underside (Insusound) which insulates helping to retain the heat of the water in the bowl whilst also reducing noise if a waste disposer is fitted. A full maximiser plumbing kit is also supplied providing all parts required for any sink installation.


AXIX is also backed by our 75 year guarantee that warrants the sinks to be free of manufacturing defects in material and workmanship under normal usage. Any warranty on the fabrication component is the responsibility of the fabricator or retailer.



Images shown are actual installations, please visit our website for the latest images www.the1810company.co.uk/actual-installations/



Images shown are actual installations, please visit our website for the latest images www.the1810company.co.uk/actual-installations/









GOLD BRASS



COPPER



GUNMETAL







GOLD BRASS



000000



GUNMET

AXIXUNO 190U

- Handmade bowl
- 3½" basket strainer waste and overflow included
- Individually boxed
- Steel thickness 1.2mm
- Maximiser plumbing kit inc.
- Axix waste tidy included with stainless steel model
- Available in stainless steel, copper, gunmetal & gold brass

Minimum cabinet size: 300mm

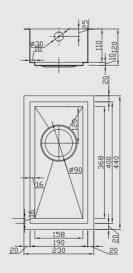
16mm - Solid Surface

Sink Model AXIXUNO 190U STAINLESS STEEL SOS 1810 Code AU/19/U/S/16MM/SOS/456

Sink Model AXIXUNO 190U COPPER SOS 1810 Code AU/19/U/COP/16MM/SOS/556

Sink Model AXIXUNO 190U GUNMETAL SOS 1810 Code AU/19/U/GM/16MM/SOS/656

Sink Model AXIXUNO 190U GOLD BRASS SOS 1810 Code AU/19/U/GB/16MM/SOS/756



- Handmade bowl
- Insusound® 🚳
- 3½" basket strainer waste and overflow included

AXIXUNO 210U

- Individually boxed
- Steel thickness 1.2mm
- Maximiser plumbing kit inc.
- Axix waste tidy included with stainless steel model
- Available in stainless steel, copper, gunmetal & gold brass

Minimum cabinet size: 300mm

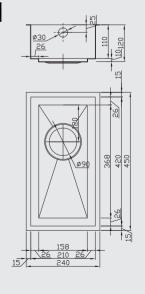
26mm - Solid Surface

Sink Model AXIXUNO 210U STAINLESS STEEL QG 1810 Code AU/21/U/S/26MM/QG/459

Sink Model AXIXUNO 210U COPPER QG 1810 Code AU/21/U/COP/26MM/QG/559

Sink Model AXIXUNO 210U GUNMETAL QG 1810 Code AU/21/U/GM/26MM/QG/659

Sink Model AXIXUNO 210U GOLD BRASS QG 1810 Code AU/21/U/GB/26MM/QG/759









GOLD BRASS



COPPER



GUNMETAL







GOLD BRASS



COPPER



GUNMETAL

AXIXUNO 450U

- Handmade bowl
- Insusound[®]
- 3½" basket strainer waste and overflow included
- Individually boxed
- Steel thickness 1.2mm
- Maximiser plumbing kit inc.
- Axix waste tidy included with stainless steel model
- Available in stainless steel, copper, gunmetal & gold brass

Minimum cabinet size: 500mm

16mm - Solid Surface

Sink Model AXIXUNO 450U STAINLESS STEEL SOS 1810 Code AU/45/U/S/16MM/SOS/450

 Sink Model
 AXIXUNO 450U COPPER SOS

 1810 Code
 AU/45/U/COP/16MM/SOS/550

 Sink Model
 AXIXUNO 450U GUNMETAL SOS

 1810 Code
 AU/45/U/GM/16MM/SOS/650

1810 Code

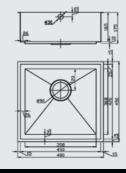
Sink Model AXIXUNO 450U GOLD BRASS SOS

AU/45/U/GB/16MM/SOS/750

26mm - Stone/Quartz/Ceramic

Sink Model AXIXUNO 450U GUNMETAL QG 1810 Code AU/45/U/GM/26MM/QG/651

Sink Model AXIXUNO 450U GOLD BRASS QG 1810 Code AU/45/U/GB/26MM/QG/751



■ Handmade bowl

- Insusound[®]
- 3½" basket strainer waste and overflow included

AXIXUNO 500U

- Individually boxed
- Steel thickness 1.2mm
- Maximiser plumbing kit inc.
- Axix waste tidy included with stainless steel model
- Available in stainless steel, copper, gunmetal & gold brass

Minimum cabinet size: 600mm

16mm - Solid Surface

Sink Model AXIXUNO 500U STAINLESS STEEL SOS 1810 Code AU/50/U/S/16MM/SOS/4

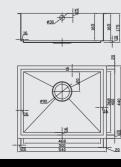
 1810 Code
 AU/50/U/S/16MM/SOS/452

 Sink Model
 AXIXUNO 500U COPPER SOS

 1810 Code
 AU/50/U/COP/16MM/SOS/552

Sink Model AXIXUNO 500U GUNMETAL SOS 1810 Code AU/50/U/GM/16MM/SOS/652

Sink Model AXIXUNO 500U GOLD BRASS SOS 1810 Code AU/50/U/GB/16MM/SOS/752



26mm - Stone/Quartz/Ceramic

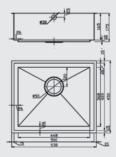
Sink Model AXIXUNO 500U STAINLESS STEEL QG


1810 Code AU/50/U/S/26MM/QG/453
Sink Model AXIXUNO 500U COPPER QG
1810 Code AU/50/U/COP/26MM/QG/553


Sink Model AXIXUNO 500U GUNMETAL QG

1810 Code AU/50/U/GM/26MM/QG/653
Sink Model AXIXUNO 500U GOLD BRASS QG

1810 Code AU/50/U/GB/26MM/QG/753







AXIXUNO 700U

- Handmade bowl
- Insusound[®]
- 3½" basket strainer waste and overflow included
- Individually boxed
- Steel thickness 1.2mm
- Maximiser plumbing kit inc.
- Axix waste tidy included with stainless steel model
- Available in stainless steel, copper, gunmetal & gold brass

Minimum cabinet size: 800mm

16mm - Solid Surface

 Sink Model
 AXIXUNO 700U STAINLESS STEEL SOS

 1810 Code
 AU/70/U/S/16MM/SOS/454

 Sink Model
 AXIXUNO 700U COPPER SOS

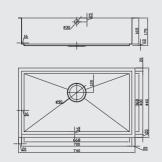
 1810 Code
 AVIXUNO 700U GUNMETAL SOS

 1810 Code
 AXIXUNO 700U GUNMETAL SOS

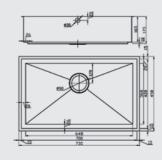
 1810 Code
 AXIXUNO 700U GOLD BRASS SOS

 1810 Code
 AXIXUNO 700U GOLD BRASS SOS

 1810 Code
 AU/70/U/GB/16MM/SOS/754



26mm - Stone/Quartz/Ceramic



AXIXUNO - SET A

- Handmade bowls
- Insusound[®] 🐼
- 3½" and mini basket strainer wastes and overflows included
- Individually boxed
- Steel thickness 1.2mm
- Maximiser plumbing kit inc.
- Axix waste tidy included with stainless steel model
- Available in stainless steel, copper, gunmetal & gold brass

Minimum cabinet size: 600mm

SET A - 16mm

Sink Model AXIXUNO SET A - 355U & 150U STAINLESS STEEL (full half bowl)

GUNMETAL

1810 Code AU/3515-400/U/S/16MM/SOS/457

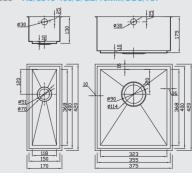
Sink Model AXIXUNO SET A - 355U & 150U COPPER (full half bowl)
1810 Code AU/3515-400/U/COP/16MM/SOS/557

Sink Model AXIXUNO SET A - 355U & 150U GUNMETAL (full half bowl)

1810 Code AU/3515-400/U/GM/16MM/SOS/657

Sink Model AXIXUNO SET A - 355U & 150U GOLD BRASS (full half bowl)

1810 Code AU/3515-400/U/GB/16MM/SOS/757





AXIXUNO - SET B

■ Handmade bowls

■ Insusound[®] 🚳

■ 3½" and mini basket strainer wastes and overflows included

■ Individually boxed

■ Steel thickness 1.2mm

■ Maximiser plumbing kit inc.

Axix waste tidy included with stainless steel model

■ Available in stainless steel, copper, gunmetal & gold brass

Minimum cabinet size: 600mm

SET B - 16mm

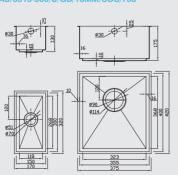
Sink Model AXIXUNO SET B - 355U & 150U STAINLESS STEEL (short half bowl)

1810 Code AU/3515-300/U/S/16MM/SOS/458
Sink Model AXIXUNO SET B - 355U & 150U COPPER (short half bowl)

1810 Code AU/3515-300/U/COP/16MM/SOS/558
Sink Model AXIXUNO SET B - 355U & 150U GUNMETAL (short half bowl)

1810 Code AU/3515-300/U/GM/16MM/SOS/658

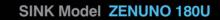
Sink Model AXIXUNO SET B - 355U & 150U GOLD BRASS (short half bowl)
1810 Code AU/3515-300/U/GB/16MM/SOS/758












1810 Code ZU/18/U/S/017

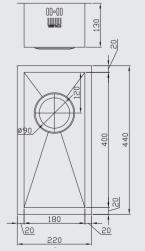
- Undermounted handmade bowl, can also be flushmounted or inset
- Satin finish
- Insusound[®]
- 3½" basket strainer waste and overflow included
- Individually boxed
- Steel thickness 1.2mm
- Maximiser plumbing kit included

Minimum cabinet size: 300mm For accessories see pages 208, 209











The Zen range is a contemporary linear design featuring striking square and rectangular bowls.

ZEN RANGE / ZENUNO 340U ZU/34/U/S/018 ZEN RANGE / ZENUNO 340U DEEP ZU/34/U/D/S/70









SINK Model ZENUNO 340U

1810 Code ZU/34/U/S/018

SINK Model ZENUNO 340U DEEP

1810 Code ZU/34/U/D/S/70

- Undermounted handmade bowl Can also be flushmounted or inset
- Satin finish
- 3½" basket strainer waste and overflow included
- Individually boxed
- Steel thickness 1.2mm
- Maximiser plumbing kit included

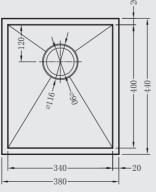
Minimum cabinet size: 400mm For accessories see pages 208, 209





Shown with waste tidy, see page 209





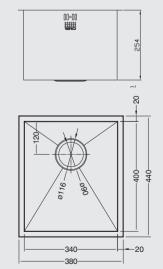
- Undermounted handmade bowl, can also be flushmounted or inset
- Satin finish
- Insusound[®] 🚱
- 3½" basket strainer waste and overflow included
- Individually boxed
- Steel thickness 1.2mm
- Maximiser plumbing kit included

Minimum cabinet size: 400mm For accessories see pages 208, 209





Shown with waste tidy, see page 209











SINK Model ZENUNO 400U

1810 Code ZU/40/U/S/019

SINK Model ZENUNO 400U DEEP

1810 Code ZU/40/U/D/S/071

- Undermounted handmade bowl includes clips for flush or inset installation
- Satin finish
- Insusound® 🔕
- 3½" basket strainer waste and overflow included
- Individually boxed
- Steel thickness 1.2mm
- Maximiser plumbing kit included

Minimum cabinet size: 450mm

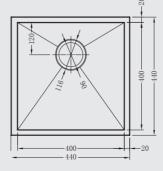
For accessories see pages 208, 209





Shown with waste tidy, see page 209





- Undermounted handmade bowl includes clips for flush or inset installation
- Satin finish
- Insusound[®]
- 3½" basket strainer waste and overflow included
- Individually boxed
- Steel thickness 1.2mm
- Maximiser plumbing kit included

Minimum cabinet size: 450mm

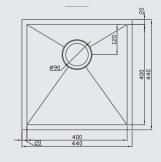
For accessories see pages 208, 209





Shown with waste tidy, see page 209





ZEN RANGE / ZENUNO 450U ZU/45/U/S/020









SINK Model ZENUNO 450U

1810 Code ZU/45/U/S/020

SINK Model ZENUNO 500U

1810 Code ZU/50/U/S/021

- Undermounted handmade bowl includes clips for flush or inset installation
- Satin finish
- Insusound[®]
- 3½" basket strainer waste and overflow included
- Individually boxed
- Steel thickness 1.2mm
- Maximiser plumbing kit included

Minimum cabinet size: 500mm

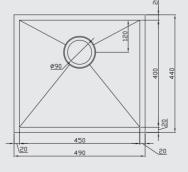
For accessories see pages 208, 209





Shown with waste tidy, see page 209





- Undermounted handmade bowl includes clips for flush or inset installation
- Satin finish
- Insusound[®]
- 3½" basket strainer waste and overflow included
- Individually boxed
- Steel thickness 1.2mm
- Maximiser plumbing kit included

Minimum cabinet size: 600mm

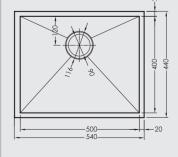
For accessories see pages 208, 209





Shown with waste tidy, see page 209





ZEN RANGE / ZENUNO 500U DEEP ZU/50/U/D/S/074 ZEN RANGE / ZENUNO 500U OSW ZU/50/U/S/OSW/061









SINK Model ZENUNO 500U DEEP

1810 Code ZU/50/U/D/S/074

SINK Model ZENUNO 500U OSW

1810 Code ZU/50/U/S/OSW/061

space available

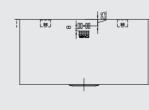
- Undermounted handmade bowl includes clips for flush or inset installation
- Satin finish
- Insusound[®]
- 3½" basket strainer waste and overflow included
- Individually boxed
- Steel thickness 1.2mm
- Maximiser plumbing kit included

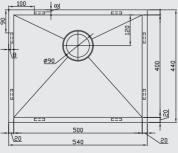
Minimum cabinet size: 600mm For accessories see pages 208, 209





Shown with waste tidy, see page 209





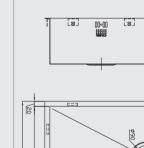
- Undermounted handmade bowl includes clips for flush or inset installation
- Satin finish
- Insusound® 🚳
- 3½" basket strainer waste and overflow included
- Individually boxed
- Steel thickness 1.2mm
- Maximiser plumbing kit included

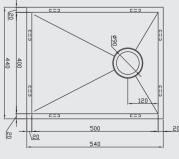
Minimum cabinet size: 600mm For accessories see pages 208, 209





Shown with waste tidy, see page 209









large oven trays and pans"

SINK Model ZENUNO 700U

1810 Code ZU/70/U/S/023

SINK Model ZENUNO 700U OSW

1810 Code ZU/70/U/S/OSW/062

- Undermounted handmade bowl includes clips for flush or inset installation
- Satin finish
- Insusound[®]
- 3½" basket strainer waste and overflow included
- Individually boxed
- Steel thickness 1.2mm
- Maximiser plumbing kit included

Minimum cabinet size: 800mm

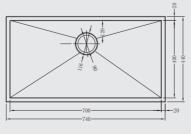
For accessories see pages 208, 209





Shown with waste tidy, see page 209





- Undermounted handmade bowl includes clips for flush or inset installation
- Satin finish
- Insusound[®] 🚱
- 3½" basket strainer waste and overflow included
- Individually boxed
- Steel thickness 1.2mm
- Maximiser plumbing kit included

Minimum cabinet size: 800mm

For accessories see pages 208, 209





Shown with waste tidy, see page 209



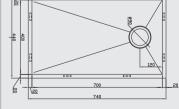


Image shown **ZENDUO 340/180U BBL**

ZD/3418/U/S/BBL/022 + ZD/1834/U/S/BBR/024



Image shown **ZENDUO 550/180U BBL**

SINK Model ZENDUO 340/180U BBL SINK Model ZENDUO 180/340U BBR

1810 Code ZD/3418/U/S/BBL/022 1810 Code ZD/1834/U/S/BBR/024

SINK Model ZENDUO 550/180U BBL SINK Model ZENDUO 180/550U BBR

1810 Code ZD/5518/U/S/BBL/028 1810 Code ZD/1855/U/S/BBR/029

- Undermounted handmade bowl includes clips for flush or inset installation
- Satin finish
- Insusound® 🙉
- 3½" basket strainer waste and overflow included
- Individually boxed
- Steel thickness 1.2mm
- Maximiser plumbing kit included

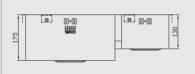
Minimum cabinet size: 600mm For accessories see pages 208, 209

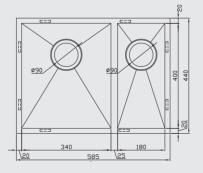


Zenduo 180/340U BBR



Zenduo 340/180U BBL Shown with waste tidy, see page 209





- Undermounted handmade bowl includes clips for flush or inset installation
- Satin finish
- Insusound® 🚳
- 3½" basket strainer waste and overflow included
- Individually boxed
- Steel thickness 1.2mm
- Maximiser plumbing kit included

Minimum cabinet size: 800mm For accessories see pages 208, 209

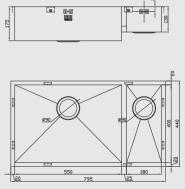


Zenduo 180/550U BBR



Zenduo 550/180U BBL

Shown with waste tidy, see page 209



ZEN RANGE / ZENDUO 700/180U ZD/7018/U/D/S/072 ZEN RANGE / ZENDUO 340/340U ZD/3434/U/S/075





SINK Model ZENDUO 700/180U

1810 Code ZD/7018/U/D/S/072

SINK Model ZENDUO 340/340U

1810 Code ZD/3434/U/S/075

- Undermounted handmade bowl includes clips for flush or inset installation
- Satin finish
- Insusound[®] 🚱
- 3½" basket strainer waste and overflow included
- Individually boxed
- Steel thickness 1.2mm
- Maximiser plumbing kit included

Minimum cabinet size: 1000mm

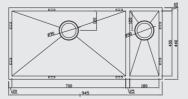
For accessories see pages 208, 209





Shown with waste tidy, see page 209





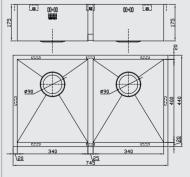
- Undermounted handmade bowl includes clips for flush or inset installation
- Satin finish
- Insusound[®]
- 3½" basket strainer waste and overflow included
- Individually boxed
- Steel thickness 1.2mm
- Maximiser plumbing kit included

Minimum cabinet size: 800mm For accessories see pages 208, 209






Shown with waste tidy, see page 209



ZEN RANGE / ZENDUO 400/400U ZD/4040/U/S/025

ZEN RANGE / ZENDUO 415/415U DEEP ZD/4141/U/D/S/073





SINK Model ZENDUO 400/400U

1810 Code ZD/4040/U/S/025

SINK Model ZENDUO 415/415U DEEP

1810 Code ZD/4141/U/D/S/073

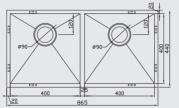
- Undermounted handmade bowl includes clips for flush or inset installation
- Satin finish
- Insusound® 🙉
- 3½" basket strainer waste and overflow included
- Individually boxed
- Steel thickness 1.2mm
- Maximiser plumbing kit included

Minimum cabinet size: 900mm For accessories see pages 208, 209



Shown with waste tidy, see page 209





- Undermounted handmade bowl includes clips for flush or inset installation
- Satin finish
- Insusound[®]
- 3½" basket strainer waste and overflow included
- Individually boxed
- Steel thickness 1.2mm
- Maximiser plumbing kit included

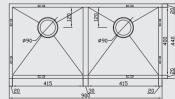






Shown with waste tidy, see page 209





ZEN RANGE / ZENTRIO 340/180/340U





SINK Model ZENTRIO 340/180/340U

1810 Code ZT/341834/U/S/115

SINK Model ZENUNO 675U CURVE

1810 Code ZU/675/U/S/200

- Undermounted handmade bowl includes clips for flush or inset installation
- Satin finish
- Insusound[®]
- 3½" basket strainer waste and overflow included
- Individually boxed
- Steel thickness 1.2mm
- Maximiser plumbing kit included

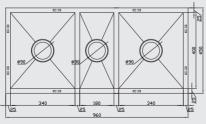
Minimum cabinet size: 1000mm For accessories see pages 208, 209





Shown with waste tidy, see page 209





Minimum cabinet size: 800mm or corner base

For accessories see pages 208, 209

■ Undermounted handmade bowl

installation

■ Insusound® 🚳

■ Individually boxed

■ 3½" basket strainer waste

and overflow included

■ Steel thickness 1.5mm

■ Maximiser plumbing kit included

■ Satin finish

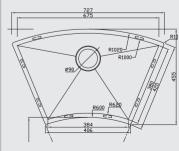
includes clips for flush or inset

















SINK Model ZENUNO15 200U

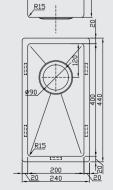
1810 Code ZU/20/U15/S/086

- Undermounted 15mm radius handmade bowl includes clips for flush or inset installation
- Satin finish
- Insusound[®] 🖗
- 3½" basket strainer waste and overflow included
- Individually boxed
- Steel thickness 1.2 mm
- Maximiser plumbing kit included

Minimum cabinet size: 300mm For accessories see pages 208, 209







Shown with waste tidy, see page 209

The Zen15 Range

The Zen15 range features a contemporary linear design with a subtle 15mm internal radius. ZEN15 RANGE / ZENUNO15 340U ZU/34/U15/S/087 ZEN15 RANGE / ZENUNO15 400U







SINK Model ZENUNO15 340U

1810 Code ZU/34/U15/S/087

SINK Model ZENUNO15 400U

1810 Code ZU/40/U15/S/080

ZU/40/U15/S/080

- Undermounted 15mm radius handmade bowl includes clips for flush or inset installation
- Satin finish
- Insusound[®]
- 3½" basket strainer waste and overflow included
- Individually boxed
- Steel thickness 1.2 mm
- Maximiser plumbing kit included

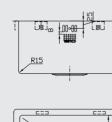
Minimum cabinet size: 400mm

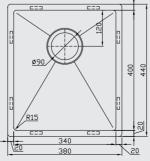
For accessories see pages 208, 209





Shown with waste tidy, see page 209





- Undermounted 15mm radius handmade bowl includes clips for flush or inset installation
- Satin finish
- Insusound[®] 🖗
- 3½" basket strainer waste and overflow included
- Individually boxed
- Steel thickness 1.2 mm
- Maximiser plumbing kit included

Minimum cabinet size: 450mm

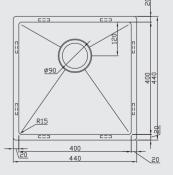
For accessories see pages 208, 209





Shown with waste tidy, see page 209





ZEN15 RANGE / ZENUNO15 500U ZU/50/U15/S/088









SINK Model ZENUNO15 500U

1810 Code ZU/50/U15/S/088

SINK Model ZENUNO15 500U OSW

1810 Code ZU/50/U15/S/OSW/066

- Undermounted 15mm radius handmade bowl includes clips for flush or inset installation
- Satin finish
- Insusound[®] 🖗
- 3½" basket strainer waste and overflow included
- Individually boxed
- Steel thickness 1.2 mm
- Maximiser plumbing kit included

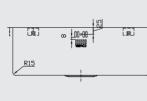
Minimum cabinet size: 600mm

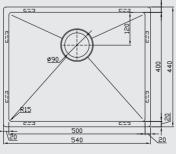
For accessories see pages 208, 209





Shown with waste tidy, see page 209





- Undermounted 15mm radius handmade bowl includes clips for flush or inset installation
- Satin finish
- Insusound[®] 🖗
- 3½" basket strainer waste and overflow included
- Individually boxed
- Steel thickness 1.2 mm
- Maximiser plumbing kit included

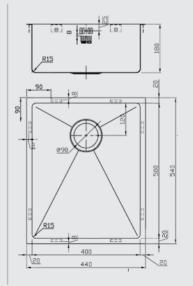
Minimum cabinet size: 600mm

For accessories see pages 208, 209






Shown with waste tidy, see page 209



ZEN15 RANGE / ZENUNO15 550U ZU/55/U15/S/081

ZEN15 RANGE / ZENUNO15 550U DEEP ZU/55/U15/D/S/078







SINK Model ZENUNO15 550U

1810 Code ZU/55/U15/S/081

SINK Model ZENUNO15 550U DEEP

1810 Code ZU/55/U15/D/S/078

- Undermounted 15mm radius handmade bowl includes clips for flush or inset installation
- Satin finish
- Insusound[®] 🖗
- 3½" basket strainer waste and overflow included
- Individually boxed
- Steel thickness 1.2 mm
- Maximiser plumbing kit included

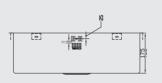
Minimum cabinet size: 600mm

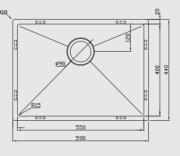
For accessories see pages 208, 209





Shown with waste tidy, see page 209





- Undermounted 15mm radius handmade bowl includes clips for flush or inset installation
- Satin finish
- Insusound[®] 🖗
- 3½" basket strainer waste and overflow included
- Individually boxed
- Steel thickness 1.2 mm
- Maximiser plumbing kit included

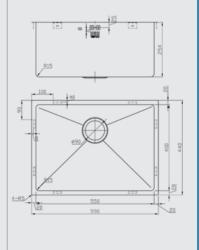
Minimum cabinet size: 600mm

For accessories see pages 208, 209






Shown with waste tidy, see page 209



ZEN15 RANGE / ZENUNO15 700U ZU/70/U15/S/083





SINK Model ZENUNO15 700U

1810 Code ZU/70/U15/S/083

SINK Model ZENUNO15 700U OSW

1810 Code ZU/70/U15/S/OSW/067

- Undermounted 15mm radius handmade bowl includes clips for flush or inset installation
- Satin finish
- Insusound[®] 🖗
- 3½" basket strainer waste and overflow included
- Individually boxed
- Steel thickness 1.2 mm
- Maximiser plumbing kit included

Minimum cabinet size: 800mm

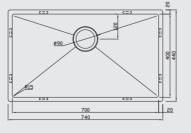
For accessories see pages 208, 209





Shown with waste tidy, see page 209





- Undermounted 15mm radius handmade bowl includes clips for flush or inset installation
- Satin finish
- 3½" basket strainer waste and overflow included
- Individually boxed
- Steel thickness 1.2 mm
- Maximiser plumbing kit included

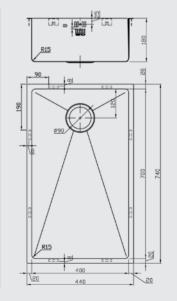
Minimum cabinet size: 800mm

For accessories see pages 208, 209





Shown with waste tidy, see page 209



ZEN15 RANGE / ZENUNO15 700U DEEP ZU/70/U15/D/S/077



SINK Model ZENUNO15 700U DEEP

1810 Code ZU/70/U15/D/S/077

SINK Model ZENDUO15 340/180U BBL 1810 Code ZD/3418/U15/S/BBL/085 SINK Model ZENDUO15 180/340U BBR 1810 Code ZD/1834/U15/S/BBR/082

- Undermounted 15mm radius handmade bowl includes clips for flush or inset installation
- Satin finish
- Insusound[®] 🖗
- 3½" basket strainer waste and overflow included
- Individually boxed
- Steel thickness 1.2 mm
- Maximiser plumbing kit included

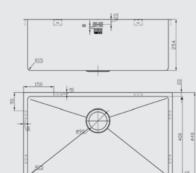
Minimum cabinet size: 800mm

For accessories see pages 208, 209





Shown with waste tidy, see page 209



- Undermounted 15mm radius handmade bowl includes clips for flush or inset installation
- Satin finish
- Insusound[®] 🖗
- 3½" basket strainer waste and overflow included
- Individually boxed
- Steel thickness 1.2 mm
- Maximiser plumbing kit included

Minimum cabinet size: 600mm

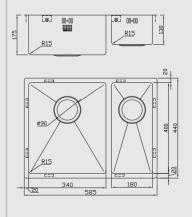
For accessories see pages 208, 209



ZENDUO15 180/340U BBR



ZENDUO15 340/180U BBL Shown with waste tidy, see page 209







"Two good sized bowls, very practical"

SINK Model ZENDUO15 550/200U BBL 1810 Code ZD/5520/U15/S/BBL/150 SINK Model ZENDUO15 200/550U BBR 1810 Code ZD/2055/U15/S/BBR/151

ZD/5520/U15/S/BBL/150 + ZD/2055/U15/S/BBR/151

SINK Model ZENDUO15 400/400U

1810 Code ZD/4040/U15/S/084

- Undermounted 15mm radius handmade bowl includes clips for flush or inset installation
- Satin finish
- Insusound[®] 🖗
- 3½" basket strainer waste and overflow included
- Individually boxed
- Steel thickness 1.2 mm
- Maximiser plumbing kit included

Minimum cabinet size: 900mm For accessories see pages 208, 209

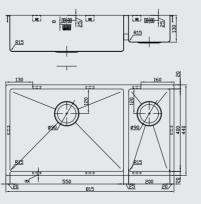


ZENDUO15 200/550U BBR



ZENDUO15 550/200U BBL

Shown with waste tidy, see page 209



- Undermounted 15mm radius handmade bowl includes clips for flush or inset installation
- Satin finish
- Insusound[®] 🖗
- 3½" basket strainer waste and overflow included
- Individually boxed
- Steel thickness 1.2 mm
- Maximiser plumbing kit included

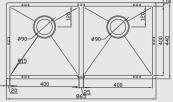
Minimum cabinet size: 900mm For accessories see pages 208, 209





Shown with waste tidy, see page 209







1810 Code ZU/40/U15/COP/600 1810 Code ZU/40/U15/GM/601 1810 Code ZU/40/U15/GB/606

ZENUNO15 400U - GUNMETAL

Image shown

- SINK Model ZENUNO15 400U COPPER SINK Model ZENUNO15 400U GUNMETAL SINK Model ZENUNO15 400U - GOLD BRASS
- radius handmade bowl ■ Includes clips for flush or inset installation

■ Undermounted 15mm

- PVD coated in a copper, gunmetal or gold brass finish
- 3½" basket strainer waste and concealed overflow included
- Maximiser plumbing kit included
- Steel thickness 1.2mm
- Individually boxed

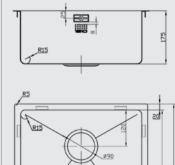
Minimum cabinet size: 450mm For accessories see pages 208, 209

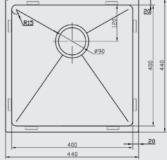



ZENUNO15 400U - COPPER



ZENUNO15 400U - GOLD BRASS














Image shown **ZENUNO15 700U - GOLD BRASS**

SINK Model ZENUNO15 500U - COPPER SINK Model ZENUNO15 500U - GUNMETAL SINK Model ZENUNO15 500U - GOLD BRASS

ZU/50/U15/COP/602 / ZU/50/U15/GM/603 / ZU/50/U15/GB/607

1810 Code ZU/50/U15/COP/602 1810 Code ZU/50/U15/GM/603 1810 Code ZU/50/U15/GB/607

SINK Model ZENUNO15 700U - COPPER SINK Model ZENUNO15 700U - GUNMETAL SINK Model ZENUNO15 700U - GOLD BRASS 1810 Code ZU/70/U15/COP/604 1810 Code ZU/70/U15/GM/605 1810 Code ZU/70/U15/GB/608

- Undermounted 15mm radius handmade bowl
- Includes clips for flush or inset installation
- PVD coated in a copper, gunmetal or gold brass finish
- 3½" basket strainer waste and concealed overflow included
- Maximiser plumbing kit included
- Steel thickness 1.2mm
- Individually boxed

Minimum cabinet size: 600mm For accessories see pages 208, 209

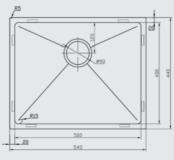


ZENUNO15 500U - GUNMETAL



ZENUNO15 500U - GOLD BRASS





- Undermounted 15mm radius handmade bowl
- Includes clips for flush or inset installation
- PVD coated in a copper, gunmetal or gold brass finish
- 3½" basket strainer waste and concealed overflow included
- Maximiser plumbing kit included
- Insusound[®] 🖗
- Steel thickness 1.2mm
- Individually boxed

Minimum cabinet size: 800mm For accessories see pages 208, 209



ZENUNO15 700U - COPPER



ZENUNO15 700U - GUNMETAL

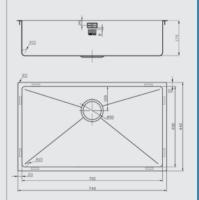






Image shown ZENDUO 310/180 I-F BBL

SINK Model ZENDUO 310/180 I-F BBL SINK Model ZENDUO 180/310 I-F BBR

1810 Code ZD/3118/IF/S/BBL/006 1810 Code ZD/1831/IF/S/BBR/005

- Handmade inset bowl, can also be flushfit or undermounted
- Satin finish
- \blacksquare Insusound $^{\circledR}$ $ext{ } ext{ }$
- 3½" basket strainer waste and overflow included
- Individually boxed
- Steel thickness 1.5mm
- Maximiser plumbing kit included

Minimum cabinet size: 600mm For accessories see pages 208, 209

ZENDUO 310/180 I-F BBL Shown with waste tidy, see page 209

Holl Ut II

ZENDUO 180/310 I-F BBR

The Zen I-F Range

The I-F range are handmade insets with a slim 1.5mm profile for a flush look.

ZEN I-F RANGE / ZENUNO 45 I-F DEEP ZU/45/IF/D/S/045 ZU/5/IF/S/BBL/039 + ZU/5/IF/S/BBR/026 ZEN I-F RANGE / ZENUNO 5 I-F BBL + ZENUNO 5 I-F BBR





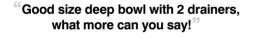




Image shown **ZENUNO 5I-F BBL**

SINK Model ZENUNO 45 I-F DEEP

1810 Code ZU/45/IF/D/S/045

SINK Model ZENUNO 5 I-F BBL SINK Model ZENUNO 5 I-F BBR

■ Handmade inset bowl, can also be flushfit or undermounted

■ Satin finish

■ Insusound[®] 🚱

■ Individually boxed

■ 3½" basket strainer waste

and overflow included

■ Steel thickness 1.5mm

■ Maximiser plumbing kit included

1810 Code ZU/5/IF/S/BBL/039 1810 Code ZU/5/IF/S/BBR/026

- Handmade inset bowl. can also be flushfit or undermounted
- Satin finish
- Insusound[®]
- 3½" basket strainer waste and overflow included
- Individually boxed
- Steel thickness 1.5mm
- Maximiser plumbing kit included

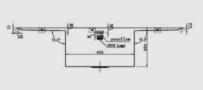
Minimum cabinet size: 500mm

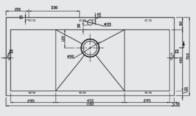
For accessories see pages 208, 209





Shown with waste tidy, see page 209





Minimum cabinet size: 500mm For accessories see pages 208, 209

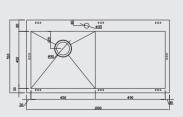


Zenuno 5 I-F BBR



Zenuno 5 I-F BBL Shown with waste tidy, see page 209







"Generously proportioned deep bowl and drainer, swallows up the biggest pans!

Image shown ZENDUO 70I-F BBL



"A traditional inset sink handmade for a contemporary look

Image shown **ZENDUO 6I-F BBL**

SINK Model ZENUNO 70 I-F DEEP BBL SINK Model ZENUNO 70 I-F DEEP BBR

1810 Code ZU/70/IF/D/S/BBR/041

1810 Code ZU/70/IF/D/S/BBL/040

ZU/70/IF/D/S/BBL/040 + ZU/70/IF/D/S/BBR/041

SINK Model ZENDUO 6 I-F BBL SINK Model ZENDUO 6 I-F BBR

1810 Code ZD/6/IF/S/BBL/038 1810 Code ZD/6/IF/S/BBR/027

- Handmade inset bowl. can also be flushfit or undermounted
- Satin finish
- Insusound[®] 🖗
- 3½" basket strainer waste and overflow included
- Individually boxed
- Steel thickness 1.5mm
- Maximiser plumbing kit included

Minimum cabinet size: 800mm

For accessories see pages 208, 209

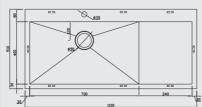


Zenuno 70 I-F BBR



Zenuno 70 I-F BBL Shown with waste tidy, see page 209





be flushfit or undermounted ■ Satin finish

■ Handmade inset bowl, can also

- Insusound[®] 🖗
- 3½" basket strainer waste and overflow included
- Individually boxed
- Steel thickness 1.5mm
- Maximiser plumbing kit included

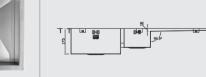
Minimum cabinet size: 600mm For accessories see pages 208, 209

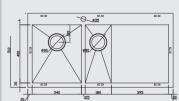


Zenduo 6 I-F BBR



Zenduo 6 I-F BBL Shown with waste tidy, see page 209









SINK Model ZENUNO15 400 I-F

1810 Code ZU/40/IF/U15/S/089

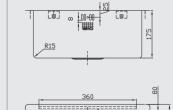
- Handmade 15mm radius inset bowl, can also be flushfit or undermounted
- Satin finish
- Insusound[®] 🖗
- 3½" basket strainer waste and overflow included
- Individually boxed
- Steel thickness 1.5mm
- Maximiser plumbing kit included

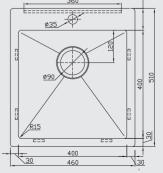
Minimum cabinet size: 450mm For accessories see pages 208, 209





Shown with waste tidy, see page 209







The Zen15 I-F range are handmade insets with a 15mm internal radius.

ZEN15 I-F RANGE / ZENUNO15 500 I-F ZU/50/IF/U15/S/090 ZEN15 I-F RANGE / ZENUNO15 700 I-F ZU/70/IF/U15/S/099









SINK Model ZENUNO15 500 I-F

1810 Code ZU/50/IF/U15/S/090

SINK Model ZENUNO15 700 I-F

1810 Code ZU/70/IF/U15/S/099

- Handmade 15mm radius inset bowl, can also be flushfit or undermounted
- Satin finish
- Insusound[®] 🖗
- 3½" basket strainer waste and overflow included
- Individually boxed
- Steel thickness 1.5mm
- Maximiser plumbing kit included

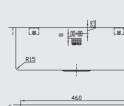
Minimum cabinet size: 600mm

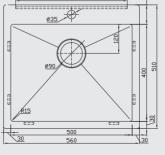
For accessories see pages 208, 209





Shown with waste tidy, see page 209





- Handmade 15mm radius inset bowl, can also be flushfit or undermounted
- Satin finish
- Insusound[®] 🖗
- 3½" basket strainer waste and overflow included
- Individually boxed
- Steel thickness 1.5mm
- Maximiser plumbing kit included

Minimum cabinet size: 800mm

For accessories see pages 208, 209





Shown with waste tidy, see page 209

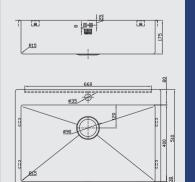








Image shown ZENUNO15 55I-F BBL

SINK Model ZENUNO15 5 I-F BBL SINK Model ZENUNO15 5 I-F BBR

1810 Code ZU/5/IF/U15/S/BBL/153 1810 Code ZU/5/IF/U15/S/BBR/152 SINK Model ZENUNO15 55 I-F BBL SINK Model ZENUNO15 55 I-F BBR

1810 Code ZU/55/IF/U15/S/BBL/156 1810 Code ZU/55/IF/U15/S/BBR/157

- Handmade 15mm radius inset bowl, can also be flushfit or undermounted
- Satin finish
- Insusound[®] 🐼
- 3½" basket strainer waste and overflow included
- Individually boxed
- Steel thickness 1.5mm
- Maximiser plumbing kit included

Minimum cabinet size: 500mm

For accessories see pages 208, 209

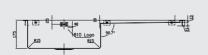


Zenuno15 5 I-F BBR



Zenuno15 5 I-F BBL

Shown with waste tidy, see page 209



- Handmade 15mm radius inset bowl, can also be flushfit or undermounted
- Satin finish
- 3½" basket strainer waste and overflow included
- Individually boxed
- Steel thickness 1.5mm
- Maximiser plumbing kit included

Minimum cabinet size: 600mm

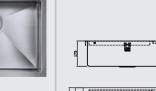
For accessories see pages 208, 209



Zenuno15 55 I-F BBR



Zenuno15 55 I-F BBL
Shown with waste tidy, see page 209





ZD/6/IF/U15/S/BBL/155 + ZD/6/IF/U15/S/BBR/154



Image shown ZENDUO15 6 I-F BBL



Image shown **ZENDUO15 34/34 I-F BBL**

SINK Model ZENDUO15 6 I-F BBL SINK Model ZENDUO15 6 I-F BBR

15mm internal radius

1810 Code ZD/6/IF/U15/S/BBL/155

1810 Code ZD/6/IF/U15/S/BBR/154

■ Handmade 15mm radius inset

- bowl, can also be flushfit or undermounted
- Satin finish
- Insusound[®] 🖗
- 3½" basket strainer waste and overflow included
- Individually boxed
- Steel thickness 1.5mm

Minimum cabinet size: 800mm

For accessories see pages 208, 209

■ Maximiser plumbing kit included

Zenduo15 34/34 I-F BBR

Zenduo15 34/34 I-F BBL



SINK Model ZENDUO15 34/34 I-F BBL 1810 Code ZD/3434/IF/U15/S/BBL/158

SINK Model ZENDUO15 34/34 I-F BBR 1810 Code ZD/3434/IF/U15/S/BBR/159



Shown with waste tidy, see page 209

■ Handmade 15mm radius

- inset bowl, can also be flushfit or undermounted
- Satin finish
- Insusound[®] 🐼
- 3½" basket strainer waste and overflow included
- Individually boxed
- Steel thickness 1.5mm
- Maximiser plumbing kit included

Minimum cabinet size: 600mm

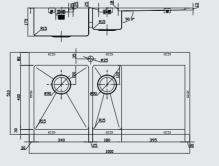
For accessories see pages 208, 209

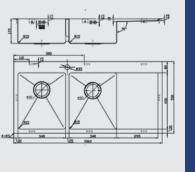


Zenduo15 6 I-F BBR

Zenduo15 6 I-F BBL

Shown with waste tidy, see page 209













SINK Model ZENUNO15 550U XXL DEEP

1810 Code ZU/55/U15/D/S/XXL/501

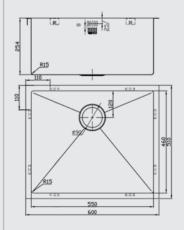
- Undermounted 15mm radius handmade bowl
- Includes clips for flush or inset installation
- Satin finish
- Insusound[®] 🖗
- 3½" basket strainer waste and overflow included
- Individually boxed
- Steel thickness 1.2 mm
- Maximiser plumbing kit included

Minimum cabinet size: 600mm For accessories see pages 208, 209





Shown with waste tidy, see page 209



Check worktop size before ordering, sink does not fit in a standard 600mm worktop





ZU/75/U15/D/S/XXL/502







Image shown ZENDUO15 550/340U XXL DEEP BBL

SINK Model ZENUNO15 750U XXL DEEP

1810 Code ZU/75/U15/D/S/XXL/502

SINK Model ZENDUO15 550/340U XXL DEEP BBL SINK Model ZENDUO15 340/550U XXL DEEP BBR

1810 Code ZD/5534/U15/D/S/XXL/503 1810 Code ZD/3455/U15/D/S/XXL/504

- Undermounted 15mm radius handmade bowl
- Includes clips for flush or inset installation
- Satin finish
- Insusound[®] 🖗
- 3½" basket strainer waste and overflow included
- Individually boxed
- Steel thickness 1.2 mm
- Maximiser plumbing kit included

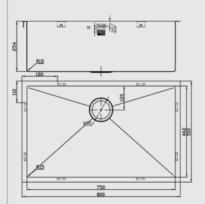
Minimum cabinet size: 900mm

For accessories see pages 208, 209





Shown with waste tidy, see page 209



Check worktop size before ordering, sink does not fit in a standard 600mm worktop

- Undermounted 15mm radius handmade bowl
- Includes clips for flush or inset installation
- Satin finish
- Insusound[®] 🖗
- 3½" basket strainer waste and overflow included
- Individually boxed
- Steel thickness 1.2 mm
- Maximiser plumbing kit included

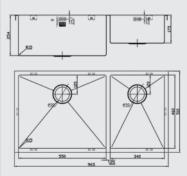
Minimum cabinet size: 1000mm For accessories see pages 208, 209



Zenduo15 340/550U XXL DEEP BBR



Zenduo15 550/340U XXL DEEP BBL
Shown with waste tidy, see page 209



Check worktop size before ordering, sink does not fit in a standard 600mm worktop





SINK Model ZENUNO15 600U BELFAST

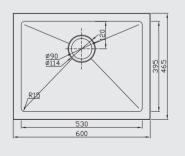
1810 Code ZU/600/15/BEL/S/860



- 3½" basket strainer waste and overflow included
- Individually boxed
- Steel thickness 1.2 mm
- Maximiser plumbing kit included












A contemporary option to a traditional Belfast sink which looks perfect in both traditional and modern kitchen designs.



Because the kitchen is the heart of the home

- Prepare
- Cook
- Serve
- Entertain
- Clean







Please follow installation instructions provided to ensure compatibility of accessories

SINK Model ZENUNO10 400 OPTIONS

1810 Code ZUO/40/U10/S/180

SINK Model ZENUNO10 800 OPTIONS

1810 Code ZUO/80/U10/S/181

- 10mm radius handmade undermount bowl
- Can also be flush mount and inset
- Satin finish
- 3½" BSW and concealed overflow included
- Maximiser plumbing kit included
- Individually boxed
- Steel thickness 1.2mm
- Additional accessories can be purchased seperately. See pages 91- 92

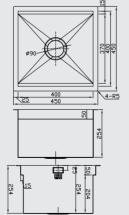
We recommend leaving a reveal of 420mm to ensure maximum stability of the accessory. If the sink is installed without a reveal the accessory will sit on the worksurface.

Minimum cabinet size: 500mm Includes 1 x Band B accessory





Shown with waste tidy, see page 209



Non-slip rubber spacers are provided to enable all accessories to be used on both upper and lower tier.

- 10mm radius handmade undermount bowl
- Can also be flush mount and inset
- Satin finish
- 3½" BSW and concealed overflow included
- Maximiser plumbing kit included
- Individually boxed
- Steel thickness 1.2mm
- Additional accessories can be purchased seperately. See pages 91-92

We recommend leaving a reveal of 420mm to ensure maximum stability of the accessory. If the sink is installed without a reveal the accessory will sit on the worksurface.

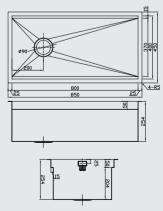
Minimum cabinet size: 900mm

Includes 1 x Band B accessory






Shown with waste tidy, see page 209



Non-slip rubber spacers are provided to enable all accessories to be used on both upper and lower tier.







Please follow installation instructions provided to ensure compatibility of accessories

SINK Model ZENDUO10 1100 OPTIONS

1810 Code ZDO/1100/U10/S/REV/182

SINK Model ZENUNO10 700 OPTIONS

1810 Code ZUO/700/U10/S/REV/183

- 10mm radius handmade undermount bowl
- Can also be flush mount and inset
- Satin finish

8

- 3½" BSW and concealed overflow included
- Maximiser plumbing kit included
- Individually boxed
- Steel thickness 1.2mm
- Additional accessories can be purchased seperately. See pages 91- 92

We recommend leaving a reveal of 420mm to ensure maximum stability of the accessory. If the sink is installed without a reveal the accessory will sit on the worksurface.

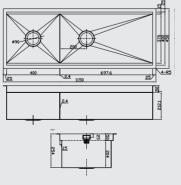
Minimum cabinet size: 1200mm Includes 1 x Band A and

1 x Band B accessory





Shown with waste tidy, see page 209



Non-slip rubber spacers are provided to enable all accessories to be used on both upper and lower tier.

- 10mm radius handmade undermount bowl
- Can also be flush mount and inset
- Satin finish
- 3½" BSW and concealed overflow included
- Maximiser plumbing kit included
- Individually boxed
- Steel thickness 1.2mm
- Additional accessories can be purchased seperately. See pages 91-92

We recommend leaving a reveal of 420mm to ensure maximum stability of the accessory. If the sink is installed without a reveal the accessory will sit on the worksurface.

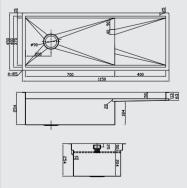
Minimum cabinet size: 800mm Includes 1 x Band A and

1 x Band B accessory







Shown with waste tidy, see page 209



Non-slip rubber spacers are provided to enable all accessories to be used on both upper and lower tier.





SINK Model ZEN10 OPTIONS ACCESSORIES - BAND A

Band A -

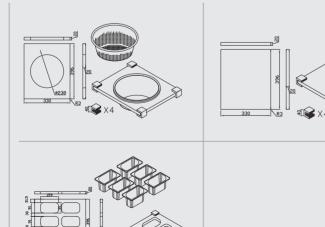
Colander holder including colander and bowl AC-ZENOPT-COL

Chopping board AC-ZENOPT-CB

Large garnish board including 6 pots AC-ZENOPT-GB-LG

The natural bamboo accessories have been treated with wood wax and are therefore suitable for kitchen use.

Non-slip rubber spacers are provided to enable all accessories to be used on both upper and lower tier.



SINK Model ZEN10 OPTIONS ACCESSORIES - BAND B

Band B -

Small garnish board including 3 pots AC-ZENOPT-GB-MD

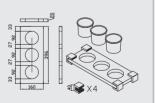
Small garnish board including 2 pots AC-ZENOPT-GB-SM

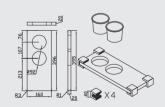
Drainer with bars 280mm AC-ZENOPT-DR-LG

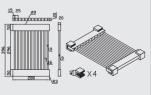
Drainer with bars 180mm AC-ZENOPT-DR-SM

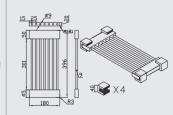
The natural bamboo accessories have been treated with wood wax and are therefore suitable for kitchen use.

Non-slip rubber spacers are provided to enable all accessories to be used on both upper and lower tier.











Tap suitable for accessible kitchens available – see page 170

SINK Model ZENUNO15 34 I-F ACCESSIBLE BBL/BBR

1810 Code ZU/34/IF/U15/S/BBL/160 1810 Code ZU/34/IF/U15/S/BBR/161

- Shallower bowl to allow access
- Inset bowl which can be flushfit or undermounted
- Additional insulation on bottom of bowl to prevent heat transfer
- Alternative sink and drainer sizes and bowl depth are available through our Bespoke service
- 3½" BSW and concealed overflow included
- Maximiser plumbing kit included
- Individually boxed
- Steel thickness 1.2mm

Minimum cabinet size: 450mm For accessories see pages 208, 209



Zenuno15 34 I-F Accessible BBR

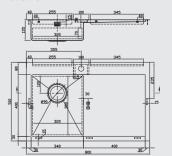



Zenuno15 34 I-F Accessible BBL

Shown with waste tidy, see page 209



Accessible handle available in all colour options FIN/01/CH/HANDLE, FIN/02/BS/HANDLE, FIN/04/COP/HANDLE, FIN/05/GM/HANDLE, FIN/06/GB/HANDLE





10



Image shown **ACCESSORY TROUGH 900 - COPPER**

Accessories available in stainless steel, copper, gunmetal and gold brass

TROUGH Model ACCESSORY TROUGH 900

1810 Code AC-CHAN/900/S/201 1810 Code AC-CHAN/900/GM/205 1810 Code AC-CHAN/900/COP/203 1810 Code AC-CHAN/900/GB/207

- Handmade undermount trough
- Can also be flushfit or inset
- Steel thickness 1.2mm
- Can be plumbed in (waste kit included)
- Accommodates 3 x accessories
- L 940mm W 200mm H 200mm

For accessories see page 98

Stainless Steel

Copper

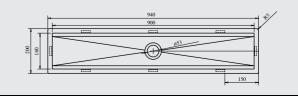
Gunmetal

Gold Brass













AC-CHAN-PACK 1 - STAINLESS STEEL

Glass Drainer Colander Dish Rack

AC-CHAN-PACK2 - STAINLESS STEEL

Chopping Board Holder Chopping Boards X 3

> AC-CHAN-PACK3 Knife Block (Knives not included)

TROUGH Model 1810 Code AC-CHAN/1200/S/202 1810 Code AC-CHAN/1200/GM/206 ACCESSORY TROUGH 1200 1810 Code AC-CHAN/1200/COP/204 1810 Code AC-CHAN/1200/GB/208

ACCESSORIES

1810 Code AC-CHAN-PACK 1 / 2 / 3



- Can also be flushfit or inset
- Steel thickness 1.2mm

Image shown

- Can be plumbed in (waste kit included)
- Accommodates 4 x accessories
- L 1240 mm W200mm H 200mm

Stainless Steel

Copper

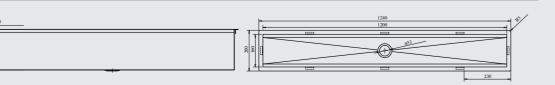
Gunmetal

Gold Brass



copper, gunmetal and gold brass

AC-CHAN/1200/S/202 / COP/204 / GM/206 / GB/208



AC-CHAN-PACK 1 - COPPER

Glass Drainer Colander Dish Rack

AC-CHAN-PACK 1 - GUNMETAL

Glass Drainer Colander Dish Rack

AC-CHAN-PACK 1 - GOLD BRASS

Glass Drainer Colander Dish Rack

■ Manufactured from 1.2mm thick stainless steel



AC-CHAN-PACK 2-COPPER

Chopping Board Holder Sapele Chopping Boards x 3



AC-CHAN-PACK 2-GUNMETAL Chopping Board Holder

Sapele Chopping Boards x 3



AC-CHAN-PACK 2-GOLD BRASS

Chopping Board Holder Sapele Chopping Boards x 3



- Board holder manufactured from 1.2mm thick stainless steel
- Sapele wood chopping boards







SINK Model LUXSOPLUSUNO25 160U

1810 Code LPU/16/U25/S/350

- Undermount bowl
- Satin finish
- Insusound[®] 🖗




- 3½" basket strainer waste included
- Maximiser plumbing kit included

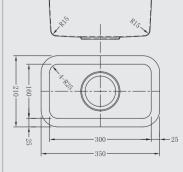
Minimum cabinet size: 300mm For accessories see pages 208, 209

- Individually boxed
- Steel thickness 1.2mm
- Cut out template



Shown with waste tidy, see page 209





The Luxsoplus Range

The Luxsoplus Range is a contemporary design with 25mm radius corners.

LUXSOPLUS25 RANGE / LUXSOPLUSUNO25 180U

LPU/18/U25/S/351







SINK Model LUXSOPLUSUNO25 180U

1810 Code LPU/18/U25/S/351

SINK Model LUXSOPLUSUNO25 340U

1810 Code LPU/34/U25/S/352

- Undermount bowl
- Satin finish
- Insusound[®] 🚱
- 3½" basket strainer waste included
- Maximiser plumbing kit included
- Individually boxed
- Steel thickness 1.2mm
- Cut out template

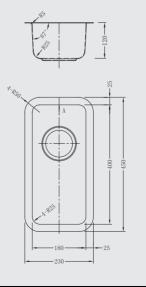
Minimum cabinet size: 300mm

For accessories see pages 208, 209

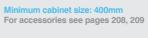








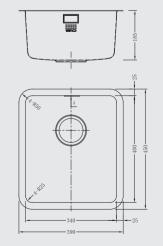
■ Undermount bowl ■ Satin finish ■ Insusound[®] 🖗 ■ 3½" basket strainer waste and concealed overflow included ■ Maximiser plumbing kit included ■ Individually boxed ■ Steel thickness 1.2mm ■ Cut out template

















1810 Code LPU/45/U25/S/353

SINK Model LUXSOPLUSUNO25 500U

1810 Code LPU/50/U25/S/354

- Undermount bowl
- Satin finish
- Insusound[®] 🚱
- 3½" basket strainer waste and concealed overflow included
- Maximiser plumbing kit included
- Individually boxed
- Steel thickness 1.2mm
- Cut out template

Minimum cabinet size: 500mm

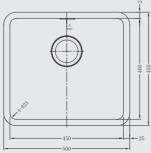
For accessories see pages 208, 209





Shown with waste tidy, see page 209





- Undermount bowl
- Satin finish
- Insusound[®] 🖗
- 3½" basket strainer waste and concealed overflow included
- Maximiser plumbing kit included
- Individually boxed
- Steel thickness 1.2mm
- Cut out template

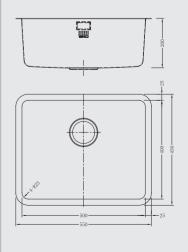



For accessories see pages 208, 209





Shown with waste tidy, see page 209







SINK Model LUXSOPLUSUNO25 700U

1810 Code LPU/70/U25/S/355

SINK Model LUXSOPLUSDUO25 340/160U BBL SINK Model LUXSOPLUSDUO25 160/340U BBR

1810 Code LPD/3416/U25/S/BBL/357 1810 Code LPD/1634/U25/S/BBR/356

- Undermount bowl
- Satin finish
- Insusound[®] 🔕
- 3½" basket strainer waste and concealed overflow included
- Maximiser plumbing kit included
- Individually boxed
- Steel thickness 1.2mm
- Cut out template

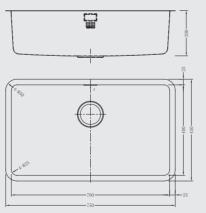
Minimum cabinet size: 800mm

For accessories see pages 208, 209





Shown with waste tidy, see page 209



- Undermount bowl
- Satin finish
- Insusound[®] 🖗
- 3½" basket strainer waste and concealed overflow included
- Maximiser plumbing kit included
- Individually boxed
- Steel thickness 1.2mm
- Cut out template

Minimum cabinet size: 600mm

For accessories see pages 208, 209



LUXSOPLUSDUO25 160/340 BBR



LUXSOPLUSDUO25 340/160 BBL

Shown with waste tidy, see page 209

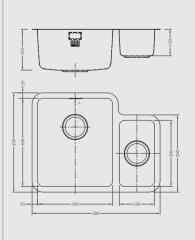








Image shown LUXSOPLUSDUO25 500/180 BBL

SINK Model LUXSOPLUSDUO25 340/180U BBL SINK Model LUXSOPLUSDUO25 180/340U BBR

1810 Code LPD/3418/U25/S/BBL/359 1810 Code LPD/1834/U25/S/BBR/358 SINK Model LUXSOPLUSDUO25 500/180U BBL SINK Model LUXSOPLUSDUO25 180/500U BBR

1810 Code LPD/5018/U25/S/BBL/361 1810 Code LPD/1850/U25/S/BBR/360

- Undermount bowl
- Satin finish
- Insusound[®] 🚳
- 3½" basket strainer waste and concealed overflow included
- Maximiser plumbing kit included
- Individually boxed
- Steel thickness 1.2mm
- Cut out template

Minimum cabinet size: 600mm

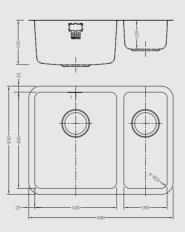
For accessories see pages 208, 209



LUXSOPLUSDUO25 180/340U BBR



Shown with waste tidy, see page 209



- Undermount bowl
- Satin finish
- Insusound[®] 🚱
- 3½" basket strainer waste and concealed overflow included
- Maximiser plumbing kit included
- Individually boxed
- Steel thickness 1.2mm
- Cut out template

Minimum cabinet size: 800mm

For accessories see pages 208, 209

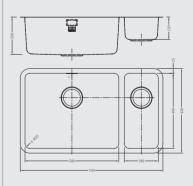


LUXSOPLUSDUO25 180/500U BBR



LUXSOPLUSDUO25 500/180U BBL

Shown with waste tidy, see page 209





LPD/4545/U25/S/363





SINK Model LUXSOPLUSDUO25 340/340U

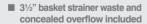
1810 Code LPD/3434/U25/S/362

LPD/3434/U25/S/362

SINK Model LUXSOPLUSDUO25 450/450U

1810 Code LPD/4545/U25/S/363

- Undermount bowl
- Satin finish
- Insusound[®] 🚱



- Maximiser plumbing kit included
- Individually boxed
- Steel thickness 1.2mm
- Cut out template

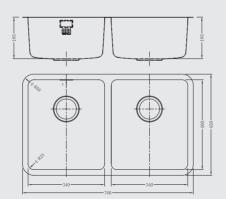
Minimum cabinet size: 800mm

For accessories see pages 208, 209





Shown with waste tidy, see page 209



- Undermount bowl
- Satin finish
- Insusound[®] 🖗
- 3½" basket strainer waste and concealed overflow included
- Maximiser plumbing kit included
- Individually boxed
- Steel thickness 1.2mm
- Cut out template

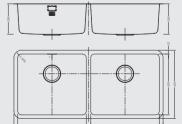
Minimum cabinet size: 1000mm

For accessories see pages 208, 209





Shown with waste tidy, see page 209









SINK Model ETROUNO 170U

1810 Code EU/17/U/MS/034

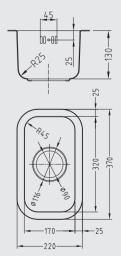
- Undermount bowl
- Satin finish
- 3½" basket strainer waste and overflow included
- Individually boxed
- Steel thickness 1.2mm
- Maximiser plumbing kit included

















1810 Code EU/34/U/MS/035

SINK Model ETROUNO 400U

1810 Code EU/40/U/MS/036

- Undermount bowl
- Satin finish
- 3½" basket strainer waste and overflow included
- Individually boxed
- Steel thickness 1.2mm
- Maximiser plumbing kit included

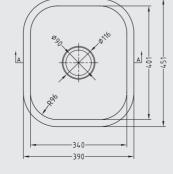
Minimum cabinet size: 400mm For accessories see pages 208, 209





Shown with waste tidy, see page 209





- Undermount bowl
- Satin finish
- 3½" basket strainer waste and overflow included
- Individually boxed
- Steel thickness 1.2mm
- Maximiser plumbing kit included

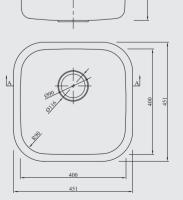
Minimum cabinet size: 450mm For accessories see pages 208, 209



Shown with waste tidy, see page 209












Image shown ETRODUO 589/450 BBL

SINK Model ETROUNO 550U

1810 Code EU/55/U/MS/037

EU/55/U/MS/037

options —

SINK Model ETRODUO 589/450U REV / BBL / BBR

1810 Code ED/5845/U/MS/ REV/031 / BBL/032 / BBR/033

- Undermount bowl
- Satin finish

12

- Insusound® 🔕
- 3½" basket strainer waste and overflow included
- Individually boxed
- Steel thickness 1.2mm
- Maximiser plumbing kit included



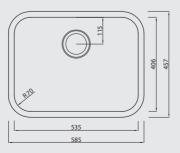
For accessories see pages 208, 209





Shown with waste tidy, see page 209





- Undermount bowl
- Satin finish
- 3½" basket strainer waste and overflow included
- Individually boxed
- Steel thickness 1.2mm
- Maximiser plumbing kit included

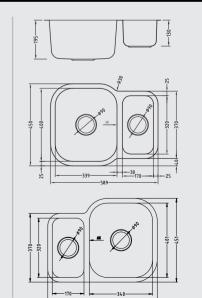





Etroduo 589/450U REV



Etroduo 589/450U BBR Shown with waste tidy, see page 209







"The 589's big brother.

If you have an 800mm sink base or bigger, go for it!"

Image shown **ETRODUO 781/450U BBL**



Image shown **ETRODUO 535/191U BBL**

SINK MODEL ETRODUO 781/450U BBL **SINK MODEL ETRODUO 450/781U BBR**

1810 Code ED/7845/U/MS/BBL/100 1810 Code ED/7845/U/MS/BBR/101

ED/7845/U/MS/BBL/100 + ED/7845/U/MS/BBR/101



1810 Code ED/5319/U/MS/BBL/103 1810 Code ED/1953/U/MS/BBR/104

- Undermount bowl
- Satin finish

12

- Insusound[®]
- 3½" basket strainer waste and overflow included
- Individually boxed
- Steel thickness 1.2mm
- Maximiser plumbing kit included



For accessories see pages 208, 209

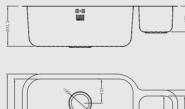


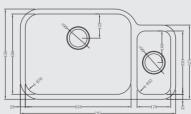
Etroduo 450/781U BBR



Etroduo 781/450U BBL

Shown with waste tidy, see page 209





- Undermount bowl
- Satin finish
- Insusound[®]
- 3½" basket strainer waste and overflow included
- Individually boxed
- Steel thickness 1.2mm
- Maximiser plumbing kit included



Minimum cabinet size: 900mm

For accessories see pages 208, 209

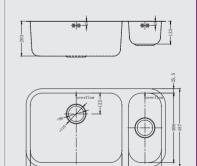


Etroduo 191/535U BBR



Etroduo 535/191U BBL

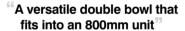
Shown with waste tidy, see page 209





ED/3434/U/MS/105







"3 bowls, a practical sink when you don't always want to use your dishwasher!"

SINK Model ETRODUO 340/340U

1810 Code ED/3434/U/MS/105

SINK Model ETROTRIO 960/450U

1810 Code ET/9645/U/MS/102

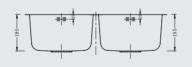
- Undermount bowl
- Satin finish
- 3½" basket strainer waste and overflow included
- Individually boxed
- Steel thickness 1.2mm
- Maximiser plumbing kit included

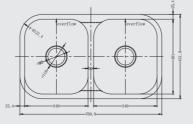
Minimum cabinet size: 800mm For accessories see pages 208, 209





Shown with waste tidy, see page 209





Minimum cabinet size: 1000mm For accessories see pages 208, 209

■ Undermount bowl

■ Satin finish

■ Insusound[®]

■ 3½" basket strainer waste

and overflow included ■ Individually boxed

■ Steel thickness 1.2mm

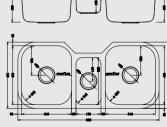
■ Maximiser plumbing kit included






Shown with waste tidy, see page 209









SINK Model RAZORUNO10 5 I-F BBL SINK Model RAZORUNO10 5 I-F BBR

1810 Code RU/5/IF/U10/S/BBL/250 1810 Code RU/5/IF/U10/S/BBR/251

- Handmade inset bowl
- Razor edge profile
- Satin finish
- Insusound
- 3½" BSW and concealed overflow included
- Maximiser plumbing kit included
- Individually boxed
- Top deck 3.5mm tapered edges
- No tap brace required when using high neck taps
- Bowl 1.2mm thick stainless steel

Minimum cabinet size: 500mm

For accessories see pages 208, 209



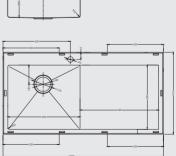
Razoruno10 5 I-F BBL



Razoruno10 5 I-F BBR

Shown with waste tidy, see page 209









SINK Model RAZORUNO10 55 I-F BBL **SINK Model RAZORUNO10 55 I-F BBR**

1810 Code RU/55/IF/U10/S/BBL/252 1810 Code RU/55/IF/U10/S/BBR/253

RU/55/IF/U10/S/BBL/252 + RU/55/IF/U10/S/BBR/253

SINK Model RAZORDUO10 6 I-F BBL **SINK Model RAZORDUO10 6 I-F BBR**

1810 Code RD/6/IF/U10/S/BBL/254 1810 Code RD/6/IF/U10/S/BBR/255

- Handmade inset bowl
- Razor edge profile
- Satin finish

13

- 3½" BSW and concealed overflow included
- Maximiser plumbing kit included
- Individually boxed
- Top deck 3.5mm tapered edges
- No tap brace required when using high neck taps
- Bowl 1.2mm thick stainless steel

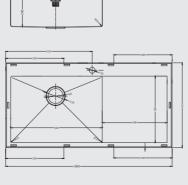
Minimum cabinet size: 600mm For accessories see pages 208, 209



Razoruno10 55 I-F BBL



Razoruno10 55 I-F BBR Shown with waste tidy, see page 209



- Handmade inset bowl
- Razor edge profile
- Satin finish
- Insusound
- 3½" BSW and concealed overflow included
- Maximiser plumbing kit included
- Individually boxed
- Top deck 3.5mm tapered edges
- No tap brace required when using high neck taps
- Bowl 1.2mm thick stainless steel

Minimum cabinet size: 600mm

For accessories see pages 208, 209

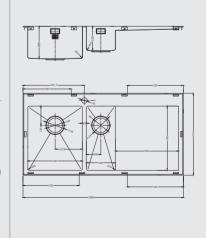



Razorduo10 6 I-F BBL



Razorduo10 6 I-F BBR

Shown with waste tidy, see page 209





13



SINK MODEL FORZADUO 150i BBL SINK MODEL FORZADUO 150i BBR

1810 Code FD/150/I/S/BBL/405 1810 Code FD/150/I/S/BBR/406

- Handmade bowl welded to a pressed top frame
- Inset installation
- Insusound® ⊗
- Satin finish
- Steel thickness 1.2mm
- 3½" basket strainer waste and concealed overflow included
- Maximiser plumbing kit included
- Individually boxed
- Template included

Minimum cabinet size: 600mm For accessories see pages 208, 209

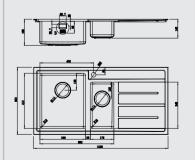


Forzaduo 150i BBL



Forzaduo 150i BBR

Shown with waste tidy, see page 209







SINK MODEL FORZAUNO 800i BBL SINK MODEL FORZAUNO 800i BBR 1810 Code FU/80/I/S/BBL/401 1810 Code FU/80/I/S/BBR/402

FORZAUNO 800i BBL

FU/80/I/S/BBL/401 + FD/80/I/S/BBR/402

SINK MODEL FORZAUNO 100i LARGE BBL SINK MODEL FORZAUNO 100i LARGE BBR

1810 Code FU/100/I/S/BBL/LGE/403 1810 Code FU/100/I/S/BBR/LGE/404

- Handmade bowl welded to a pressed top frame
- Inset installation
- Satin finish

13

- Steel thickness 1.2mm
- 3½" basket strainer waste and concealed overflow included
- Maximiser plumbing kit included
- Individually boxed
- Template included

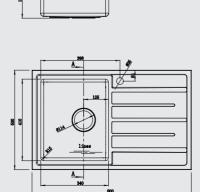
Minimum cabinet size: 500mm For accessories see pages 208, 209



Forzauno 800i BBL



Shown with waste tidy, see page 209



- Handmade bowl welded to a pressed top frame
- Inset installation
- Satin finish
- Steel thickness 1.2mm
- 3½" basket strainer waste and concealed overflow included
- Maximiser plumbing kit included
- Individually boxed
- Template included

Minimum cabinet size: 600mm

For accessories see pages 208, 209

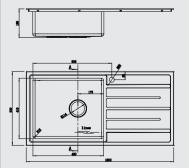


Forzauno 100i Large BBL



Forzauno 100i Large BBR

Shown with waste tidy, see page 209







SINK Model BORDOUNO 800i BBL SINK Model BORDOUNO 800i BBR

1810 Code BU/80/I/S/BBL/420 1810 Code BU/80/I/S/BBR/421

- Pressed bowl welded to a top frame
- Inset installation
- Satin finish
- Steel thickness 1mm
- 3½" basket strainer waste and concealed overflow included
- Maximiser plumbing kit included
- Individually boxed
- Template included

Minimum cabinet size: 500mm For accessories see pages 208, 209

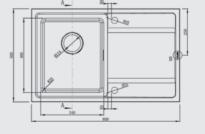


Bordouno 800i BBL



Bordouno 800i BBR

Shown with waste tidy, see page 209





0



BU/100/I/S/BBL/LGE/422 + BU/100/I/S/BBR/LGE/423



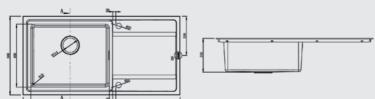
Image shown **BORDODUO 150i BBL**

SINK Model BORDOUNO 100i LARGE BBL SINK Model BORDOUNO 100i LARGE BBR

1810 Code BU/100/I/S/BBL/LGE/422

1810 Code BU/100/I/S/BBR/LGE/423







Bordoduo 150i BBL

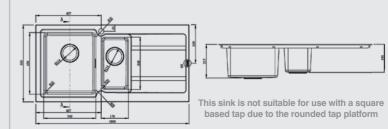


1810 Code BD/150/I/S/BBL/424

1810 Code BD/150/I/S/BBR/425

Bordoduo 150i BBR

Shown with waste tidy, see page 209



■ Pressed bowl welded to a top frame

- Inset installation
- Satin finish
- Steel thickness 1mm
- 3½" basket strainer waste and concealed overflow included
- Maximiser plumbing kit included

SINK Model BORDODUO 150i BBL

SINK Model BORDODUO 150i BBR

- Individually boxed
- Template included

Minimum cabinet size: 600mm For accessories see pages 208, 209

Minimum cabinet size: 800mm For accessories see pages 208, 209

■ Pressed bowl welded

■ Steel thickness 1mm

■ Individually boxed

■ Template included

133

■ 3½" basket strainer waste and

concealed overflow included

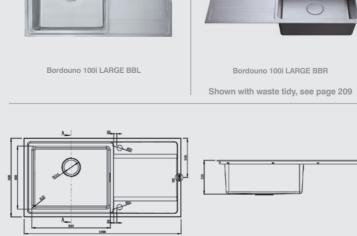
■ Maximiser plumbing kit included

to a top frame

■ Inset installation

■ Insusound® 🚱

■ Satin finish



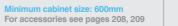


SINK Model VELOREDUO 100i

"Our value sink 0.8mm thick steel and all you need in the box"

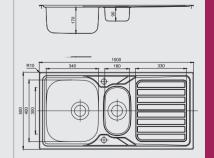
1810 Code VD/100/I/P/REV/048

- Inset bowl and drainer
- Satin finish
- 3½" basket strainer waste and overflow included
- Fixing kit
- Individually boxed
- Single piece construction
- Steel thickness 0.8mm
- Maximiser plumbing kit included













VU/86/I/P/REV/047









SINK Model VELOREUNO 860i

1810 Code VU/86/I/P/REV/047

SINK Model VELOREUNO 100i LARGE

1810 Code VU/100/I/P/REV/LGE/050

- Inset bowl and drainer
- Satin finish

13

- 3½" basket strainer waste and overflow included
- Fixing kit
- Individually boxed
- Single piece construction
- Steel thickness 0.8mm
- Maximiser plumbing kit included

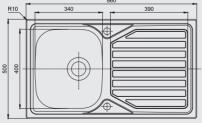
Minimum cabinet size: 500mm

For accessories see pages 208, 209







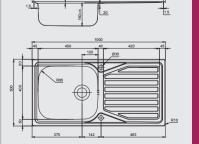


- Inset bowl and drainer
- Satin finish
- 3½" basket strainer waste and overflow included
- Fixing kit
- Individually boxed
- Single piece construction
- Steel thickness 0.8mm
- Maximiser plumbing kit included











SINK Model BLADEUNO 860i

1810 Code

BLU/86/I/PQ/REV/BL/900 (Metallic Black) BLU/86/I/PQ/REV/CH/901 (Champagne) BLU/86/I/PQ/REV/CO/902 (Concrete) BLU/86/I/PQ/REV/GR/903 (Metallic Grey) BLU/86/I/PQ/REV/MO/904 (Mocha) BLU/86/I/PQ/REV/WH/905 (Polar White)

- Inset Purquartz bowl
- Fixings included
- Matte finish
- 31/2" strainer waste
- Waste tidy included
- Maximiser plumbing kit included
- Copper, gunmetal or gold brass effect basket strainer waste complete with overflow also available see page 209

Minimum cabinet size: 450mm For accessories see pages 208, 209





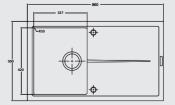






















Image shown Concrete

SINK Model BLADEUNO 100i LARGE

1810 Code

14

BLU/100/I/PQ/REV/LGE/BL/910 (Metallic Black) BLU/100/I/PQ/REV/LGE/CH/911 (Champagne) BLU/100/I/PQ/REV/LGE/CO/912 (Concrete) BLU/100/I/PQ/REV/LGE/GR/913 (Metallic Grey) BLU/100/I/PQ/REV/LGE/MO/914 (Mocha) BLU/100/I/PQ/REV/LGE/WH/915 (Polar White)

- Inset Purquartz bowl
- Fixings included
- Matte finish
- 3½" strainer waste
- Waste tidy included
- Maximiser plumbing kit included
- Copper, gunmetal or gold brass effect basket strainer waste complete with overflow also available - see page 209

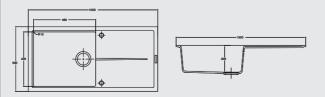
Minimum cabinet size: 600mm

For accessories see pages 208, 209





Polar White



BLU/100/I/PQ/REV/LGE/ BL/910 / CH/911 / CO/912 / GR/913 / MO/914 / WH/915

SINK Model BLADEDUO 150i

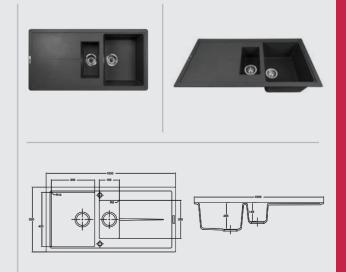
1810 Code


BLD/150/I/PQ/REV/BL/920 (Metallic Black) BLD/150/I/PQ/REV/CH/921 (Champagne) BLD/150/I/PQ/REV/CO/922 (Concrete) BLD/150/I/PQ/REV/GR/923 (Metallic Grey) BLD/150/I/PQ/REV/MO/924 (Mocha) BLD/150/I/PQ/REV/WH/925 (Polar White)


- Inset Purquartz bowl
- Fixings included
- Matte finish
- 3½" strainer waste
- Waste tidy included
- Maximiser plumbing kit included
- Copper, gunmetal or gold brass effect basket strainer waste complete with overflow also available - see page 209

Minimum cabinet size: 600mm

For accessories see pages 208, 209







SINK Model SHARDDUO 615i

1810 Code

SD/615/I/PQ/REV/BL/800 (Metallic Black) SD/615/I/PQ/REV/WH/801 (Polar White) SD/615/I/PQ/REV/GR/802 (Metallic Grey) SD/615/I/PQ/REV/CH/803 (Champagne) SD/615/I/PQ/REV/MO/804 (Mocha) SD/615/I/PQ/REV/CO/805 (Concrete)

- Inset Purquartz bowl
- Fixings included
- Matte finish
- 31/2" strainer waste
- Waste tidy included
- Maximiser plumbing kit included
- Copper, gunmetal or gold brass effect basket strainer waste complete with overflow also available see page 209

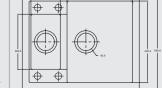
Minimum cabinet size: 600mm

For accessories see pages 208, 209









Shown with waste tidy, see page 209



SU/100/I/PQ/REV/BL/810 / WH/811 / GR/812 / CH/813 / MO/814 / CO/815





SINK Model SHARDUNO 100i Large

1810 Code

SU/100/I/PQ/REV/BL/810 (Metallic Black) SU/100/I/PQ/REV/WH/811 (Polar White) SU/100/I/PQ/REV/GR/812 (Metallic Grey) SU/100/I/PQ/REV/CH/813 (Champagne) SU/100/I/PQ/REV/MO/814 (Mocha) SU/100/I/PQ/REV/CO/815 (Concrete)

- Inset Purquartz bowl
- Fixings included
- Matte finish
- 3½" strainer waste
- Waste tidy included
- Maximiser plumbing kit included
- Copper, gunmetal or gold brass effect basket strainer waste complete with overflow also available - see page 209

Minimum cabinet size: 600mm

For accessories see pages 208, 209



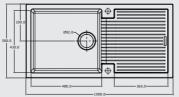


Shown with waste tidy, see page 209



Image shown

Concrete



SINK Model SHARDDUO 150i

1810 Code

SD/150/I/PQ/REV/BL/820 (Metallic Black) SD/150/I/PQ/REV/WH/821 (Polar White) SD/150/I/PQ/REV/GR/822 (Metallic Grey) SD/150/I/PQ/REV/CH/823 (Champagne) SD/150/I/PQ/REV/MO/824 (Mocha) SD/150/I/PQ/REV/CO/825 (Concrete)

- Inset Purquartz bowl
- Fixings included
- Matte finish
- 3½" strainer waste
- Waste tidy included
- Maximiser plumbing kit included
- Copper, gunmetal or gold brass effect basket strainer waste complete with overflow also available - see page 209

Minimum cabinet size: 600mm For accessories see pages 208, 209

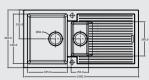




Polar White



Shown with waste tidy, see page 209



146















Image shown Champagne

SINK Model CAVAUNO 469U

1810 Code

CU/46/U/PQ/BL/700 (Metallic Black) CU/46/U/PQ/WH/701 (Polar White) CU/46/U/PQ/GR/702 (Metallic Grey) CU/46/U/PQ/CH/703 (Champagne) CU/46/U/PQ/MO/704 (Mocha) CU/46/U/PQ/CO/705 (Concrete)


- Undermount Purquartz bowl
- Fixings included
- Matte finish
- 3½" strainer waste
- Waste tidy included
- Maximiser plumbing kit included
- Copper, gunmetal or gold brass effect basket strainer waste complete with overflow also available - see page 209

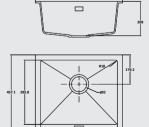
Minimum cabinet size: 600mm

For accessories see pages 208, 209









The <u>purquartz</u>

finish to your solid surface.

Undermount Cava Range

Quartz undermounts for a contrasting

















SINK Model CAVAUNO 720U

1810 Code CU/72/U/PQ/BL/710 (Metallic Black) CU/72/U/PQ/WH/711 (Polar White) CU/72/U/PQ/GR/712 (Metallic Grey) CU/72/U/PQ/CH/713 (Champagne) CU/72/U/PQ/MO/714 (Mocha) CU/72/U/PQ/CO/715 (Concrete)

- Undermount Purquartz bowl
- Fixings included
- Matte finish

15

- 3½" strainer waste
- Waste tidy included
- Maximiser plumbing kit included
- Copper, gunmetal or gold brass effect basket strainer waste complete with overflow also available - see page 209

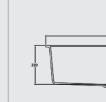
Minimum cabinet size: 800mm

For accessories see pages 208, 209

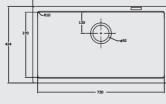




Shown with waste tidy, see page 209



CU/72/U/PQ/BL/710 / WH/711 / GR/712 / CH/713 / MO/714 / CO/715



SINK Model CAVADUO 335/155U

1810 Code

CD/3315/U/PQ/REV/BL/720 (Metallic Black) CD/3315/U/PQ/REV/WH/721 (Polar White) CD/3315/U/PQ/REV/GR/722 (Metallic Grey) CD/3315/U/PQ/REV/CH/723 (Champagne) CD/3315/U/PQ/REV/MO/724 (Mocha) CD/3315/U/PQ/REV/CO/725 (Concrete)

- Undermount Purquartz bowl
- Fixings included
- Matte finish
- 3½" strainer waste
- Waste tidy included
- Maximiser plumbing kit included
- Copper, gunmetal or gold brass effect basket strainer waste complete with overflow also available - see page 209

Minimum cabinet size: 600mm

For accessories see pages 208, 209





Shown with waste tidy, see page 209

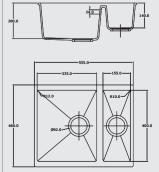


Image shown

Mocha



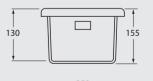
SINK Model ARGILLA FIRECLAY 250

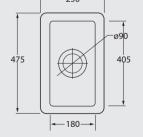
1810 Code FCU/250/WH/851

- White fireclay bowl
- Suitable for top or undermount installation
- Hygienic
- Non-porous
- Chemical resistant
- Extremely hardwearing
- Tolerances: +/- 2% of dimensions
- Wastes not included
- Heat resistant to 1600°C
- G Clip installation recommended









PLEASE NOTE: A DXF is not available, sink should be used as template. When undermounting, a minimum gap of 4mm must be left between the sink and the worktop.



A range of highly durable white fireclay sinks featuring a non-porous surface with an everlasting shine.



For accessories see pages 208, 209



FCU/450/WH/852





SINK Model ARGILLA FIRECLAY 450

1810 Code FCU/450/WH/852

SINK Model ARGILLA FIRECLAY 800

1810 Code FCD/800/WH/853

- White fireclay bowl
- Suitable for top or undermount installation
- Hygienic
- Non-porous
- Chemical resistant
- Extremely hardwearing
- Tolerances: +/- 2% of dimensions
- Wastes not included
- Heat resistant to 1600°C
- G Clip installation recommended









- **—225** 180 215 475 405 PLEASE NOTE: A DXF is not available, sink should be used as template. When
- White fireclay double bowl ■ Sit-on installation ■ Hygienic ■ Non-porous ■ Chemical resistant ■ Extremely hardwearing ■ Tolerances: +/- 2% of dimensions ■ Wastes not included ■ Heat resistant to 1600°C

For accessories see pages 208, 209



PLEASE NOTE: A DXF is not available, sink should be used as template.

153

undermounting, a minimum gap of 4mm

must be left between the sink and the worktop.





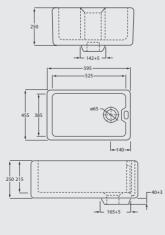


SINK Model ARGILLA FIRECLAY BELFAST 595 1810 Code FCU/595/BEL/WH/850

- White fireclay Belfast sink
- Sit-on installation
- Weir overflow
- Hygienic
- Non-porous
- Chemical resistant
- Extremely hardwearing
 Tolerances: +/- 2% of dimensions
- _ ...
- Wastes not included
- Heat resistant to 1600°C
- Reversible








PLEASE NOTE: A DXF is not available, sink should be used as template.

For accessories see pages 208, 209





SINK Model ETRODUO 343/136UC

1810 Code ED/3413/U/C/091-WH

- Undermount ceramic bowl
- Heat resistant to 1200°C
- Hygienic
- Non Porous
- Ultra smooth white surface
- Chemical resistant, inc neat bleach
- Extremely hardwearing
- Individually boxed
- 3½" basket strainer waste and overflow included
- G Clip installation recommended

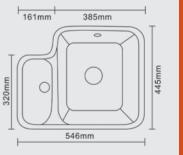


- Maximiser plumbing kit included
- Copper or gold effect basket strainer waste complete with overflow also available - see page 209

Minimum cabinet size: 600mm For accessories see pages 208, 209







Available in BBR ONLY

PLEASE NOTE: A DXF is not available, sink should be used as template. When installing, a minimum gap of 4mm must be left between the sink and the worktop.



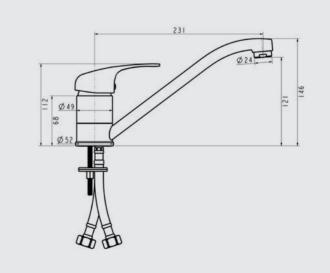


TAP MODEL FONTAINE SINGLE LEVER

1810 Code

FON/01/CH Finished in chrome

- WRAS Approved
- Includes Neoperl Aerator and 1/2" flexible tails
- Min operating pressure 0.5 bar
- Recommended operating pressure 1 bar







COU/01/CH COU/02/BS COU/04/COP COU/05/GM COU/06/GB COU/07/MB



NEOPERL AERATOR



Image shown COU/01/CH







NEOPERL AERATOR



Image shown CAS/01/CH

TAP MODEL COURBE CURVED SPOUT

1810 Code COU/01/CH Finished in chrome 1810 Code COU/02/BS Finished in brushed steel 1810 Code COU/04/COP Finished in copper 1810 Code COU/05/GM Finished in gunmetal 1810 Code COU/06/GB Finished in gold brass 1810 Code COU/07/MB Finished in matte black

- WRAS Approved
- Includes Neoperl Aerator and 1/2" flexible tails
- Min operating pressure 0.5 bar
- Recommended operating pressure - 1 bar



TAP MODEL CASCATA SQUARE SPOUT

1810 Code

CAS/01/CH

Finished in chrome


CAS/02/BS

Finished in brushed steel

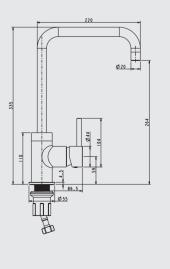
CAS/07/MB

Finished in matte black

- WRAS Approved
- Includes Neoperl Aerator and 1/2" flexible tails
- Min operating pressure 0.5 bar
- Recommended operating pressure - 1 bar













Pull-out version available please see page 167

Image shown DAV/01/CH

TAP MODEL PLUIE ANGLED SPOUT

1810 Code

PLU/01/CH

Finished in chrome

1810 Code

PLU/02/BS

Finished in brushed steel

- WRAS Approved
- Includes Neoperl Aerator and 1/2" flexible tails
- Min operating pressure 0.5 bar
- Recommended operating pressure - 1 bar



Also available

PLU/02/BS

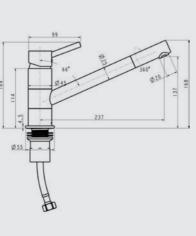


Image shown

PLU/01/CH

TAP MODEL DAVANTI SINGLE LEVER

1810 Code

DAV/01/CH

Finished in chrome

1810 Code

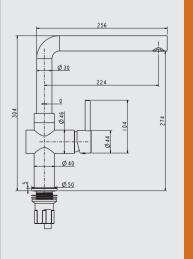
DAV/02/BS

Finished in brushed steel

- WRAS Approved
- Includes Neoperl Aerator and 1/2" flexible tails
- Min operating pressure 0.5 bar
- Recommended operating pressure - 1 bar











CUR/01/CH CUR/02/BS



NEOPERL AERATOR



Image shown CUR/01/CH







NEOPERL AERATOR



Image shown RUS/01/CH

TAP MODEL CURVATO SLIM LEVER CURVED SPOUT

1810 Code

CUR/01/CH

Finished in chrome

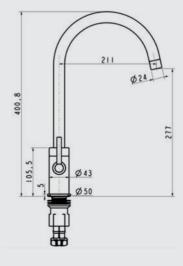
1810 Code

CUR/02/BS

Finished in brushed steel

- WRAS Approved
- Includes Neoperl Aerator and 1/2" flexible tails
- Min operating pressure 0.5 bar
- Recommended operating pressure - 1 bar





TAP MODEL RUSCELLO SQUARE BODY SLIM LEVER

1810 Code

RUS/01/CH

Finished in chrome

1810 Code

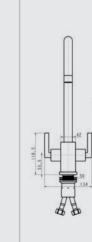
RUS/02/BS

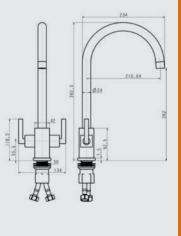
Finished in brushed steel

- WRAS Approved
- Includes Neoperl Aerator and 1/2" flexible tails
- Min operating pressure 0.5 bar
- Recommended operating pressure - 1 bar



RUS/02/BS











NEOPERL AERATOR



TAP MODEL PENDENZA ANGLE SPOUT





NEOPERL AERATOR



Image shown PEN/01/CH



Image shown SEN/01/CH

TAP MODEL 1810 XXX SINGLE LEVER

1810 Code

SEN/01/CH

Finished in chrome

1810 Code

SEN/02/BS

Finished in brushed steel

- WRAS Approved
- Includes Neoperl Aerator and 1/2" flexible tails
- Min operating pressure 0.5 bar
- Recommended operating pressure 1 bar



Also available SEN/02/BS

1810 Code PEN/01/CH

Finished in chrome

1810 Code

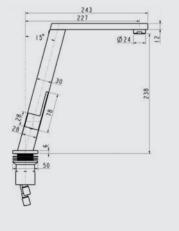
PEN/02/BS

Finished in brushed steel

- WRAS Approved
- Includes Neoperl Aerator and 1/2" flexible tails
- Min operating pressure 0.5 bar
- Recommended operating pressure 1 bar











DAV-P/01/CH DAV-P/02/BS



NEOPERL AERATOR

Image shown DAV-P/01/CH







NEOPERL AERATOR

Image shown GRA/01/CH

TAP MODEL DAVANTI PULL OUT SPRAY

1810 Code

DAV-P/01/CH

Finished in chrome

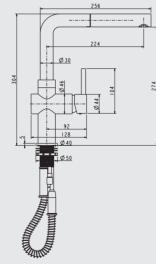
1810 Code

DAV-P/02/BS

Finished in brushed steel

- Includes Neoperl Aerator and 1/2" flexible tails
- Min operating pressure 0.5 bar
- Recommended operating pressure - 1 bar





TAP MODEL GRANDE PULL OUT SPRAY

1810 Code

GRA/01/CH

Finished in chrome

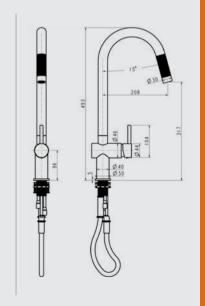
1810 Code

GRA/02/BS

Finished in brushed steel

- Includes Neoperl Aerator and 1/2" flexible tails
- Min operating pressure 0.5 bar
- Recommended operating pressure - 1 bar















NEOPERL

AERATOR

Image shown VER/01/CH





Image shown FIN/01/CH

TAP MODEL VERSARE SQUARE DESIGN

1810 Code

VER/01/CH

Finished in chrome

1810 Code

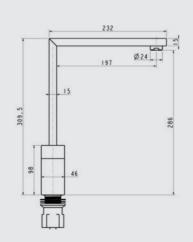
VER/02/BS

Finished in brushed steel

- WRAS Approved
- Includes Neoperl Aerator and 1/2" flexible tails
- Min operating pressure 0.5 bar
- Recommended operating pressure - 1 bar



Also available VER/02/BS



TAP MODEL FINIRE KNURLED TWO HOLE

1810 Code

FIN/01/CH

Finished in chrome

FIN/02/BS

Finished in brushed steel

FIN/04/COP

Finished in copper

FIN/05/GM

Finished in gunmetal

FIN/06/GB

Finished in gold brass

- Includes Neoperl Aerator and 1/2" flexible tails
- Min operating pressure 0.5 bar
- Recommended operating pressure - 1 bar

Accessible handle is an extra and should be ordered in addition to the tap



Also available FIN/02/BS



Also available FIN/05/GM



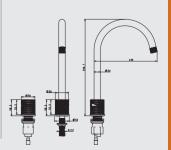
Also available FIN/04/COP



Also available FIN/06/GB



Accessible handle available in all colour options FIN/01/CH/HANDLE, FIN/02BS/HANDLE, FIN/04/COP/HANDLE, FIN/05/GM/HANDLE, FIN/06/GB/HANDLE





AERATOR







Image shown NOV/01/CH



AER/01/CH AER/02/BS AER/04/COP AER/05/GM AER/06/GB



AERATOR



TAP MODEL AERO 3 HOLE TAP DESIGN

1810 Code AER/01/CH Finished in chrome

1810 Code AER/02/BS Finished in brushed steel

1810 Code **AER/04/COP** Finished in copper

1810 Code **AER/05/GM** Finished in gunmetal

1810 Code AER/06/GB Finished in gold brass

- Includes Neoperl Aerator and 1/2" flexible tails
- Min operating pressure 0.5 bar
- Recommended operating pressure - 1 bar







Also available AER/05/GM

Also available AER/04/COP Also available

AER/06/GB

TAP MODEL NOVANTA 4 HOLE DESIGN

1810 Code

NOV/01/CH

Includes handspray

Finished in chrome

1810 Code

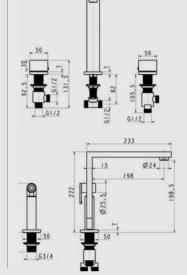
NOV/02/BS

Finished in brushed steel

- WRAS Approved
- Includes Neoperl Aerator and 1/2" flexible tails
- Min operating pressure 0.5 bar
- Recommended operating pressure - 1 bar











SPI-SPR/01/CH / SPI-SPR/02/BS / SPI-SPR/04/COP / SPI-SPR/05/GM / SPI-SPR/06/GB



NEOPERL AERATOR



Image shown SPI-SPR/01/CH







NEOPERL AERATOR



Image shown SPI-KNR/05/GM

Spirale Knurled Hose Colours

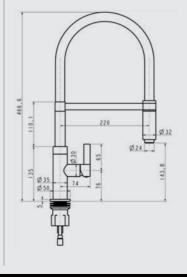
Light grey	Latte	Green	Anthracite
Mocha	Pactal Rlug	Pactal Green	Daetal Dink

TAP Model SPIRALE SPRING

1810 Code SPI-SPR/01/CH Finished in chrome SPI-SPR/02/BS Finished in brushed steel SPI-SPR/04/COP Finished in copper SPI-SPR/05/GM Finished in gunmetal SPI-SPR/06/GB Finished in gold brass

- Includes Neoperl Aerator and 1/2" flexible tails
- Min operating pressure 0.5 bar
- Recommended operating pressure - 1 bar





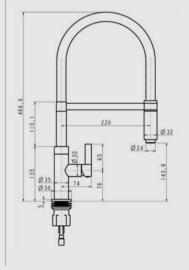
TAP Model SPIRALE FLEXIBLE SPOUT - KNURLED

White



- Includes Neoperl Aerator and 1/2" flexible tails
- Min operating pressure 0.5 bar
- Recommended operating pressure - 1 bar
- Tap includes hose colour of your choice, see page 176





PASTEL PINK

AC-HOS-PP

ORANGE

AC-HOS-OR

YELLOW

AC-HOS-YE

LATTE AC-HOS-LA

PASTEL BLUE AC-HOS-PB

HOT PINK AC-HOS-HP

INDIGO

AC-HOS-IN

AC-HOS-WI





SPI/01/CH + SPI/02/BS + SPI/04/COP + SPI/05/GM + SPI/06/GB



NEOPERL AERATOR

Image shown SPI/01/CH

Unless an alternative hose colour is specified at time of order, the Spirale tap will be supplied with a black hose.

TAP MODEL SPIRALE FLEXIBLE SPOUT

1810 Code

SPI/01/CH

Finished in chrome

SPI/02/BS

Finished in brushed steel

SPI/04/COP

Finished in copper

SPI/05/GM

Finished in gunmetal

SPI/06/GB

Finished in gold brass

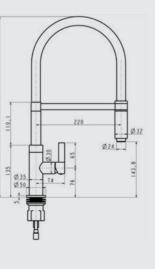
- Includes Neoperl Aerator and 1/2" flexible tails
- Min operating pressure 0.5 bar
- Recommended operating pressure - 1 bar
- Tap includes hose colour of your choice











AVAILABLE IN AN EXTENSIVE RANGE OF COLOURS ANTHRACITE AC-HOS-AN CONCRETE AC-HOS-CO WHITE LIGHT GREY **AC-HOS-WH AC-HOS-LG** CHOCOLATE AC-HOS-CH **DENIM BLUE** MID BLUE AC-HOS-DB AC-HOS-MO AC-HOS-MB LIME PASTEL GREEN RED GREEN AC-HOS-RE AC-HOS-LI AC-HOS-PG AC-HOS-GR









SPR/01/CH SPR/02/BS



AERATOR



SPR/01/CH





TAP MODEL SPRUZZO COLD RINSE HAND SPRAY

1810 Code

SPR/01/CH Finished in chrome

1810 Code

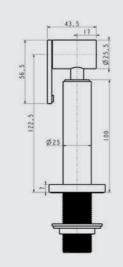
SPR/02/BS

Finished in brushed steel

- WRAS Approved
- Includes Neoperl Aerator and 1/2" flexible tails
- Min operating pressure 0.5 bar
- Recommended operating pressure - 1 bar



Also available SPR/02/BS



1810 Code

CUR/01/CH/TRIO Finished in chrome

CUR/02/BS/TRIO

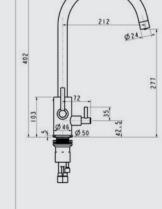
Finished in brushed steel

- Includes Neoperl Aerator and 1/2" flexible tails
- Min operating pressure 0.5 bar
- Recommended operating pressure - 1 bar



Image shown CUR/01/CH/TRIO

TAP MODEL CURVATO TRIO WATER FILTER



NEOPERL AERATOR

SEN/01/CH/PQ-BL (Metallic Black) SEN/01/CH/PQ-WH (Polar White) SEN/01/CH/PQ-GR (Metallic Grey)

TAP MODEL 1810 XXX SINGLE LEVER

SEN/01/CH/PQ-CH Champagne)

SEN/01/CH/PQ-MO (Mocha) SEN/01/CH/PQ-CO (Concrete)

















- Includes Neoperl Aerator and 1/2" flexible tails
- Min operating pressure 0.5 bar
- Recommended operating pressure - 1 bar





<u>purquartz</u> Effect taps

A selection of 1810 taps that will perfectly

match with your Purquartz sink.

TAP RANGE / COURBE DUO OUTQUOITZ EFFECT COU-DUO/01/CH/PQ-BL TAP RANGE / COURBE DUO OUTQUOITZ EFFECT







NEOPERL AERATOR





COU-DUO/01/CH/PQ-WH



NEOPERL AERATOR



Image shown COU-DUO/01/CH/PQ-WH



Image shown COU-DUO/01/CH/PQ-BL

TAP MODEL COURBE DUO BLACK

<u>purquartz</u> effect

TAP MODEL COURBE DUO WHITE

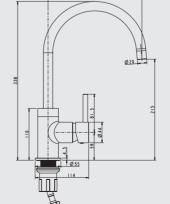
<u>purquartz</u> **effect**

1810 Code

COU-DUO/01/CH/PQ-BL (Black)

- WRAS Approved
- Includes Neoperl Aerator and 1/2" flexible tails
- Min operating pressure 0.5 bar
- Recommended operating pressure - 1 bar

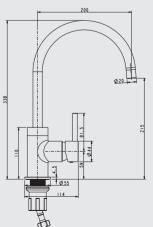
COU-DUO/01/CH/PQ-WH (White)



■ WRAS Approved

1810 Code

- Includes Neoperl Aerator and 1/2" flexible tails
- Min operating pressure 0.5 bar
- Recommended operating pressure - 1 bar





COU/01/CH/PQ-BL / WH / GR / CH / MO / CO



NEOPERL AERATOR







NEOPERL AERATOR



Image shown CAS/01/CH/PQ-CO



Image shown COU/01/CH/PQ/GR

TAP MODEL COURBE CURVED SPOUT - CHROME

TAP MODEL CASCATA SQUARE SPOUT - CHROME OUTQUOITZ EFFECT

1810 Code

COU/01/CH/PQ-BL (Metallic Black) COU/01/CH/PQ-WH (Polar White) COU/01/CH/PQ-GR (Metallic Grey) COU/01/CH/PQ-CH (Champagne) COU/01/CH/PQ-MO (Mocha) COU/01/CH/PQ-CO (Concrete)



















■ Includes Neoperl Aerator and 1/2" flexible tails

■ Min operating pressure - 0.5 bar

■ Recommended operating pressure - 1 bar



1810 Code

CAS/01/CH/PQ-BL (Metallic Black) CAS/01/CH/PQ-WH (Polar White) CAS/01/CH/PQ-GR (Metallic Grey) CAS/01/CH/PQ-CH (Champagne) CAS/01/CH/PQ-MO (Mocha) CAS/01/CH/PQ-CO (Concrete)









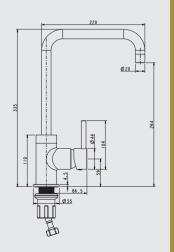




■ Includes Neoperl Aerator and 1/2" flexible tails

■ Min operating pressure - 0.5 bar

■ Recommended operating pressure - 1 bar





COU/04/COP/PQ-BL / WH / GR / CH / MO / CO



NEOPERL AERATOR







NEOPERL AERATOR



Image shown CAS/04/COP/PQ-WH



Image shown COU/04/COP/PQ/BL

TAP MODEL COURBE CURVED SPOUT - COPPER

PURQUARTZ EFFECT

TAP MODEL CASCATA SQUARE SPOUT - COPPER

OURQUARTZ EFFECT

1810 Code

COU/04/COP/PQ-BL (Metallic Black) COU/04/COP/PQ-WH (Polar White) COU/04/COP/PQ-GR (Metallic Grey) COU/04/COP/PQ-CH (Champagne) COU/04/COP/PQ-MO (Mocha) COU/04/COP/PQ-CO (Concrete)



















- Includes Neoperl Aerator and 1/2" flexible tails
- Min operating pressure 0.5 bar
- Recommended operating pressure - 1 bar



1810 Code

CAS/04/COP/PQ-BL (Metallic Black) CAS/04/COP/PQ-WH (Polar White) CAS/04/COP/PQ-GR (Metallic Grey) CAS/04/COP/PQ-CH (Champagne) CAS/04/COP/PQ-MO (Mocha) CAS/04/COP/PQ-CO (Concrete)



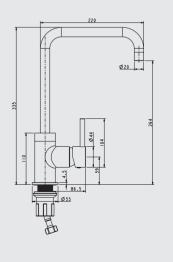








- **■** WRAS Approved
- Includes Neoperl Aerator and 1/2" flexible tails
- Min operating pressure 0.5 bar
- Recommended operating pressure - 1 bar







NEOPERL AERATOR







NEOPERL AERATOR



Image shown CAS/06/GB/PQ-MO



Image shown COU/01/GB/PQ/CH

TAP MODEL COURBE CURVED SPOUT - GOLD BRASS OUTQUOITZ EFFECT

TAP MODEL CASCATA SQUARE SPOUT - GOLD BRASS OUTQUOTEZ EFFECT

1810 Code

COU/06/GB/PQ-BL (Metallic Black) COU/06/GB/PQ-WH (Polar White) COU/06/GB/PQ-GR (Metallic Grey) COU/06/GB/PQ-CH (Champagne) COU/06/GB/PQ-MO (Mocha) COU/06/GB/PQ-CO (Concrete)













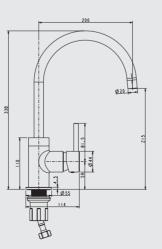




■ Includes Neoperl Aerator and 1/2" flexible tails

■ Min operating pressure - 0.5 bar

■ Recommended operating pressure - 1 bar



1810 Code

CAS/06/GB/PQ-BL (Metallic Black) CAS/06/GB/PQ-WH (Polar White) CAS/06/GB/PQ-GR (Metallic Grey) CAS/06/GB/PQ-CH (Champagne) CAS/06/GB/PQ-MO (Mocha) CAS/06/GB/PQ-CO (Concrete)











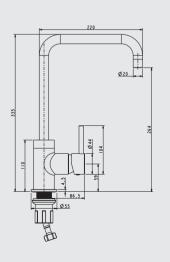




■ Includes Neoperl Aerator and 1/2" flexible tails

■ Min operating pressure - 0.5 bar

■ Recommended operating pressure - 1 bar











NEOPERL AERATOR

Image shown ROD/01/CH

TAP MODEL RODEZ TWIN LEVER

1810 Code

ROD/01/CH (Chrome) ROD/02/BS (Brushed Steel) ROD/04/COP (Copper) ROD/05/GM (Gunmetal) ROD/06/GB (Gold Brass)

- Includes Neoperl Aerator and 1/2" flexible tails
- Min operating pressure 0.5 bar
- Recommended operating pressure - 1 bar
- Supplied with both black and white handles, as shown on page 154



Also available ROD/02/BS



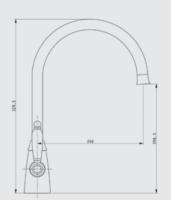
Also available ROD/05/GM



Also available ROD/04/COP



Also available ROD/06/GB





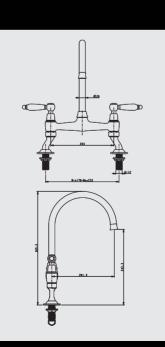
TAP MODEL MOULINS CLASSIC BRIDGE MIXER

1810 Code

MOU/01/CH (Chrome)
MOU/02/BS (Brushed Steel)
MOU/04/COP (Copper)
MOU/05/GM (Gunmetal)
MOU/06/GB (Gold Brass)

- Includes Neoperl Aerator and 1/2" flexible tails
- Min operating pressure 0.5 bar
- Recommended operating pressure 1 bar
- Supplied with both black and white handles, as shown on page 154









 TAP RANGE / QFIT / QFIT COURBE
 COU/QFIT/01/CH / COU/QFIT/02/BS
 TAP RANGE / QFIT / QFIT CASCATA
 CAS/QFIT/01/CH / CAS/QFIT/02/BS





TAP MODEL QFIT COURBE

1810 Code COU/QFIT/01/CH Finished in chrome

1810 Code COU/QFIT/02/BS Finished in brushed steel

- Includes Neoperl Aerator and 1/2" flexible tails
- Min operating pressure 0.5 bar
- Recommended operating pressure 1 bar



200

TAP MODEL QFIT CASCATA

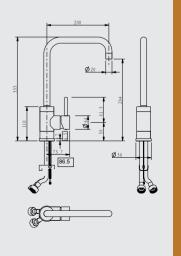
1810 Code CAS/QFIT/01/CH Finished in chrome

1810 Code CAS/QFIT/02/BS Finished in brushed steel

- Includes Neoperl Aerator and 1/2" flexible tails
- Min operating pressure 0.5 bar
- Recommended operating pressure 1 bar



Also available QFIT CASCATA BRUSHED STEEL



WASTE BIN MODEL - WSB 30 LITRE WSB/30/3X10/099 WASTE BIN MODEL - WSB 40 LITRE WSB/40/1X20-2X10/098





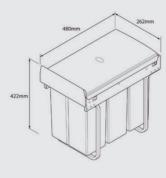
WASTE BIN Model WSB 30 LITRE

1810 Code WSB/30/3X10/099

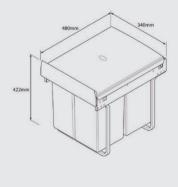
WASTE BIN Model WSB 40 LITRE

1810 Code WSB/40/1x20-2x10/098

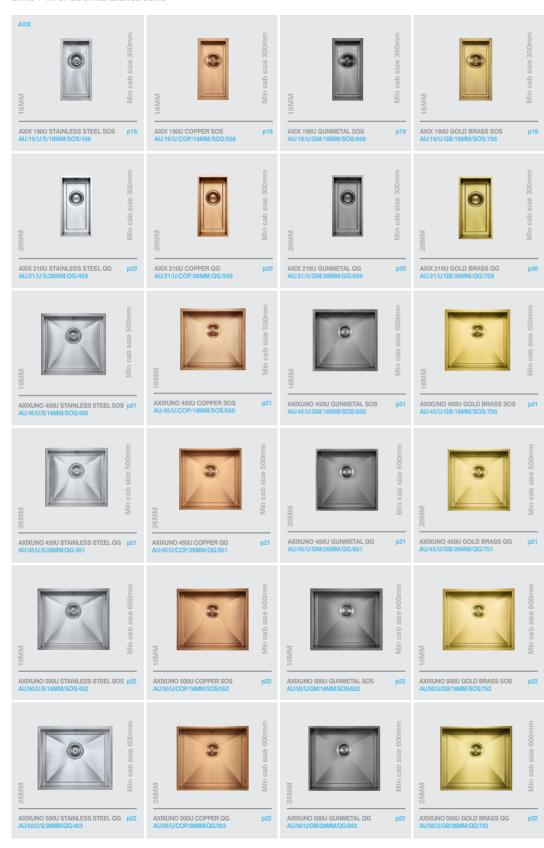
- Conforms to the code for sustainable homes
- 4 Credits
- Min cabinet size 300mm
- Suitable to fit under a sink bowl
- Bin size 3 x 10ltr with colour coded handles
- Operation manual with soft close technology
- 2 year warranty

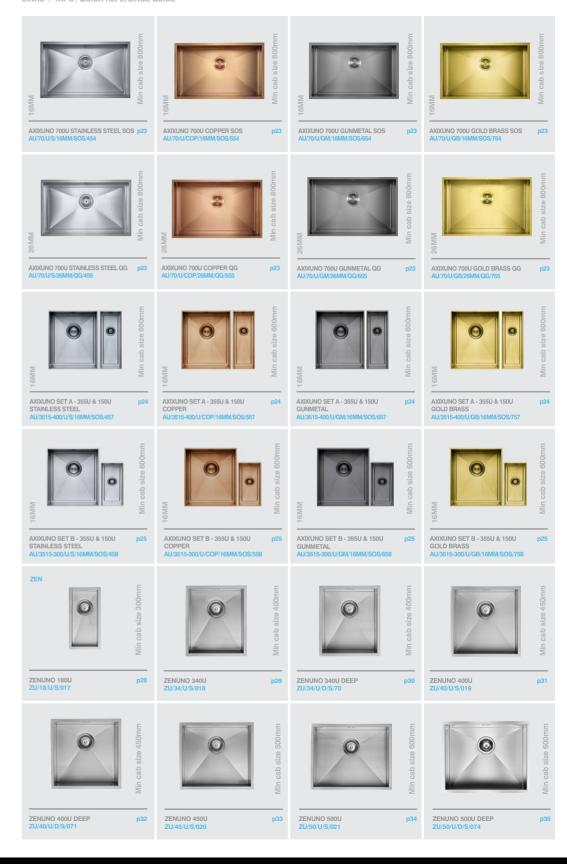



- Conforms to the code for sustainable homes
- 4 Credits
- Min cabinet size 400mm
- Suitable to fit under a sink bowl
- Bin size 1 x 20ltr & 2 x 10ltr with colour coded handles
- Operation manual with soft close technology
- 2 year warranty

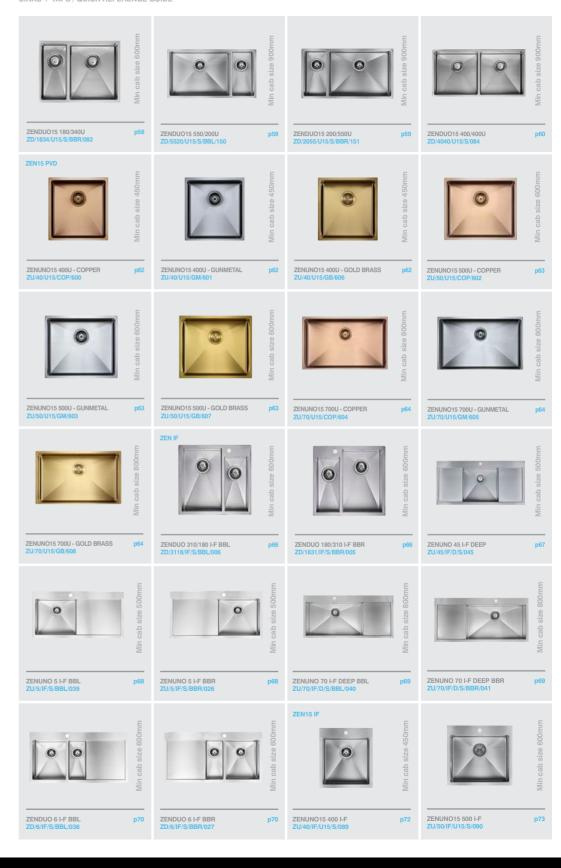


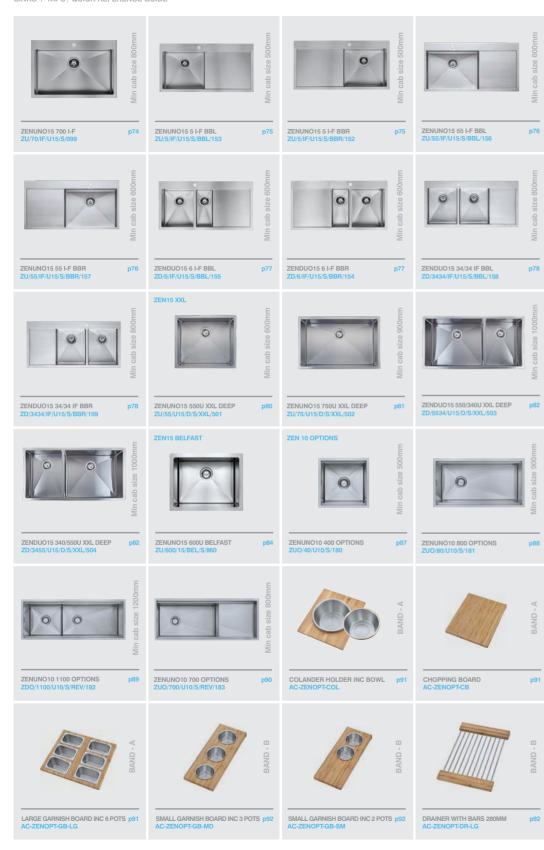
21











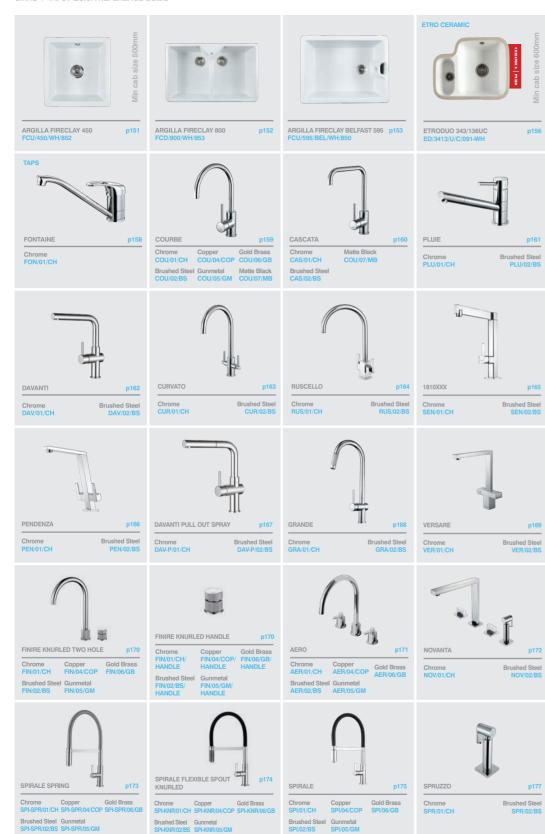


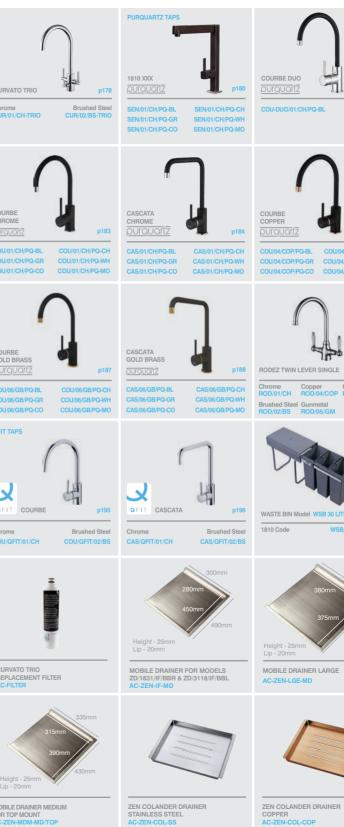


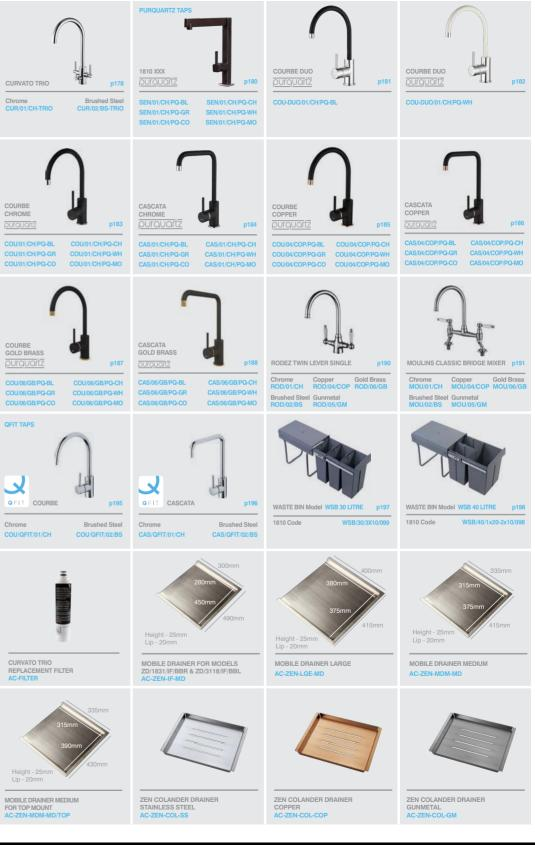




207










ZEN COLANDER DRAINER GOLD BRASS AC-ZEN-COL-GB



ZEN COLANDER
AC-ZEN-CS



STEEL BASKET/ETRO/ VELORE
AC-UNI-SWB



BASKET STRAINER - WASTE PLUG AC-BSW-PLUG



WASTE TIDY STAINLESS STEEL
Chrome Gunmetal
AC-UNI-TIDY-SS AC-UNI-TIDY-GN
Copper Gold Brass



ZEN GLASS CHOPPING BOARD AC-ZEN-GCB

BASKET STRAINER WASTE WITH O-FLOW AC-BSW-O



BASKET STRAINER WASTE O-FLOW-FOR SOLID SURFACE AC-BSW-O-SOS



FOR SOLID SURFACE
AC-BSW-MINI-SOS



POP-UP BASKET STRAINER WASTE CHROME AC-BSW-PU



COPPER | GUNMETAL | GOLD BRASS

BASKET STRAINER WASTE
WITH O-FLOW - COPPER



AVAILABLE IN COPPER | GUNMETAL | GOLD BRASS

WASTE KIT WITH OVERFLOW AND LOZENGE – COPPER AC-BSW-PACK1-COP



COPPER | GUNMETAL | GOLD BRASS

WASTE KIT FOR CERAMIC SINK
- COPPER
AC-BSW-PACK2-COP



COPPER | GUNMETAL | GOLD BRASS

WASTE KIT WITH O-FLOW – PVD COPPER AC-BSW-PACK1-PVD-COP



BASKET STRAINER WASTE FOR BELFAST SINK (PLUG STYLE) AC-BSW-BEL



COPPER | GUNMETAL | GOLD BRASS

BASKET STRAINER WASTE FOR BELFAST SINK AC-BSW-BEL-SS



AVAILABLE IN STAINLESS STEEL
COPPER | GUNMETAL | GOLD BRASS

BASKET STRAINER WASTE
FOR FIRECLAY SINK
AC-BSW-FC-SS



MAXIMISER PLUMBING KIT MPK1-2



COMPACT PLUMBING KIT CPK1-2

Errors and Omissions.

Although every precaution is taken with the content of this brochure, errors can occur. If you find an error, please contact us at sales@the1810company.co.uk

BASE LINIT SIZE GUIDE

BASE UNIT SIZE GUIDE

AXIX RANGE / STAINLESS STEEL / COPPER / GUNMETAL	MIN CAB SIZE (MM)	ACCESSIBLE / STAINLESS STEEL	MIN CAB SIZE (MM)
AXIXUNO 190U	300	ZENUNO34 IF ACCESSIBLE BBL + BBR	450
AXIX UNO 210U	300		
AXIXUNO 450U	500	LUXSOPLUS / STAINLESS STEEL	
AXIXUNO 500U	600	LUXSOPLUSUNO25 160U	300
AXIXUNO 700U	800	LUXSOPLUSUNO25 180U	300
AXIXUNO SET A	600	LUXSOPLUSUNO25 340U	400
AXIXUNO SET B	600	LUXSOPLUSUNO25 450U	500
TEN DANGE (CTAIN) FOR CITE		LUXSOPLUSUNO25 500U LUXSOPLUSUNO25 700U	600 800
ZEN RANGE / STAINLESS STEEL ZENUNO 180U	300	LUXSOPLUSDUO25 340/160U BBL + BBR	600
ZENUNO 1800 ZENUNO 340U / 340U DEEP	400	LUXSOPLUSDUO25 340/180U BBL + BBR	600
ZENUNO 400U / 400U DEEP	450	LUXSOPLUSDUO25 500/180U BBL + BBR	800
ZENUNO 450U	500	LUXSOPLUSDUO25 340/340U	800
ZENUNO 500U / 500U DEEP / 500U OSW	600	LUXSOPLUSDUO25 450/450U	1000
ZENUNO 700U / 700U OSW	800		
ZENDUO 340/180U + 180/340U	600	ETRO RANGE / STAINLESS STEEL	
ZENDUO 550/180U + 180/550U	800	ETROUNO 170U	300
ZENDUO 700/180U GRANDE DEEP	1000	ETROUNO 340U	400
ZENDUO 340/340U	800	ETROUNO 400U	450
ZENDUO 400/400U	900	ETROUNO 550U	600
ZENDUO 415/415U DEEP	900	ETRODUO 589/450U REV + BBL + BBR	600
ZENTRIO 340/180/340U	1000	ETRODUO 781/450U BBL + BBR	800
ZENUNO 675U CURVE	800	ETRODUO 535/191U BBL + BBR	900
		ETRODUO 340/340U	800
ZEN 15 RANGE / STAINLESS STEEL		ETROTRIO 960/450U	1000
ZENUNO15 200U	300		
ZENUNO15 340U	400	RAZOR10 RANGE / STAINLESS STEEL	
ZENUNO15 400U	450	RAZORUNO10 5 IF BBL + BBR	500
ZENUNO15 500U / 500U OSW ZENUNO15 550U / 550U DEEP	600 600	RAZORUNO10 55 IF BBL + BBR RAZORDUO10 6 IF BBL + BBR	600 600
ZENUNO15 700U / 700U OSW / 700U DEEP	800	NAZONDOO 10 0 IF BBL + BBN	000
ZENDUO15 340/180U + 15 180/340U	600	FORZA RANGE / STAINLESS STEEL	
ZENDUO15 550/200U + 15 200/550U	900	FORZADUO 150i BBL + BBR	600
ZENDUO15 400/400U	900	FORZAUNO 800i BBL + BBR	500
		FORZAUNO 100i BBL + BBR	600
ZEN15 PVD RANGE / COPPER / GUNMETAL			
ZENUNO15 400U - COPPER / GUNMETAL / GOLD BRASS	450	BORDO RANGE / STAINLESS STEEL	
ZENUNO15 500U - COPPER / GUNMETAL / GOLD BRASS	600	BORDOUNO 800i BBL + BBR	500
ZENUNO15 700U - COPPER / GUNMETAL / GOLD BRASS	800	BORDOUNO 100i LARGE BBL + BBR	800
		BORDODUO 150i BBL + BBR	600
ZEN I-F RANGE / STAINLESS STEEL			
ZENDUO 180/310 I-F BBR + 310/180I-F BBL	600	VELORE RANGE / STAINLESS STEEL	
ZENUNO 45 I-F DEEP	500	VELOREDUO 100i	600
ZENUNO 5 I-F BBL + BBR	500	VELOREUNO 860i	500
ZENUNO 70 I-F DEEP BBL + BBR	800	VELOREUNO 100i LARGE	600
ZENDUO 6 I-F BBL + BBR	600		
		BLADE / PURQUARTZ	
ZEN15 I-F RANGE / STAINLESS STEEL		BLADEUNO 860i	450
ZENUNO15 400 I-F	450	BLADEUNO 100i LARGE	600
ZENUNO15 500 I-F		BLADEUNO 150i	600
ZENUNO15 700 I-F	800		
ZENUNO15 5 I-F BBL + BBR	500	SHARD / PURQUARTZ	
ZENUNO15 55 I-F BBL + BBR ZENDUO15 6 I-F BBL + BBR	600	SHARDDUO 615i	600
ZENDUO15 6 FF BBL + BBR ZENDUO15 34/34 IF BBL + BBR	600 800	SHARDUNO 100i LARGE	600
ZENDOO 13 34/34 IF DDE T DDN	000	SHARDDUO 150i	600
ZEN15 XXL RANGE / STAINLESS STEEL			
ZENUNO15 550U XXL DEEP	600	CAVA / PURQUARTZ	
ZENUNO15 3500 XXL DEEP	900	CAVAUNO 469U	600
ZENUNO15 7500 XXL DEEP ZENUNO15 550/340U XXL DEEP	1000	CAVADIO 255 (1551)	800
	1000	CAVADUO 355/155U	600
ZEN10 OPTIONS / STAINLESS STEEL		ADOLL A FIDEDLAY (CEDANIC	
ZENUNO10 400 OPTIONS	500	ARGILLA FIREPLAY / CERAMIC	
ZENUNO10 800 OPTIONS	900	ARGILLA FIRECLAY 250 ARGILLA FIRECLAY 450	300 500
ZENUNO10 1100 OPTIONS	1200	ALIGILLA FINLOLAT 400	500
ZENUNO10 700 OPTIONS	800	ETRO RANGE / CERAMIC	
		ETRODUO 343/136UC	600
		L1110D00 343/13000	000

Care & Cleaning

General care of The 1810 Company stainless steel sink and tap

Discolouration and most marks on stainless steel are caused by waterborne deposits clinging to its surface. They are always the result of an outside source rather than coming from the steel itself. Such stains are often seen as a "rainbow-effect" and can be avoided completely by removing wet cleaning aids (cloths, containers etc.) from the sink after use so as to avoid watermarking and rust stains. One of the best ways to care for the sink is to clean it with a product called 'Quean Clean' (available from www.gueanclean.co.uk) which can be used as required. It will also remove grease and limescale. It is helpful to dry the sink thoroughly after cleaning.

Avoid:

- (a) the use of plastic bowls for washing up, as these cause heavy
- (b) leaving salt, vinegar, citric fruit juices, mustard or pickles on the surface for any length of time as they can cause corrosion;
- (c) abrasive cleaners such as bleach, scourers or wire woolnads

Care needs to be taken not to damage the tap finish - cleaning should be gentle with a rinsed soft mild soapy cloth only. If limescale is a problem around the nozzle then gentle use of a small brush with some lemon juice will help alleviate the problem -taking care to rinse away any remaining lemon juice from the tap.

Scratching – stainless steel

The surface scratches which appear on stainless steel sinks rarely have any appreciable depth and will become less noticeable with age. A stainless steel sink will develop a patina with time and will look better a year after installation than during the first few months of use due to the fact that the scratching will have evened out. All sinks manufactured in stainless steel perform in exactly the same way in this respect be they manufactured by The 1810 Company or a competitor. We recommend the use of 'Quean Clean' which when used regularly will assist in maintaining

We would point out that the use of a plastic washing up bowl will over time cause the development of regular abrasion marks over the sink's surface. Inox Cream - for use on stainless steel to be used after 'Quean Clean'. To use the lnox Cream, apply with a damp cloth (like a J-Cloth) using circular motions, allow to dry (to a white powder), then buff off with kitchen roll. The lnox Cream forms a waterproof layer on your sink, which helps the water drain off easier.

The 1810 Company are extremely stringent in the quality and standards required from the steel suppliers. The material used is high quality stainless steel which is metallurgically incapable of rusting or corroding in normal household conditions

It can, however, harbour ferrous particles from the water supply and these often occur with newer installations when the pipework is disturbed, or from 'wire' scouring pads or utensils. These filings get deposited and cling to the sink surface and unless removed will rust.

In this instance we would recommend that the sink is cleaned thoroughly using 'Quean Clean'. This should be sprinkled onto the sink and scrubbed into a paste with a stiff nylon nailbrush (NB simply using a nylon washing up brush is not sufficient as the product needs to be worked into the 'valleys' of the texture of the sink), which should be left on the sink for at least thirty minutes before thoroughly rinsing off.

We would point out that unless the particles are completely removed they will return. It is therefore very important that after cleaning the sink, it is dried thoroughly.

This process needs to continue at least daily for a period of 7 to 10 days until the problem disappears. The problem is sometimes particularly obstinate to remove and it may take several attempts to restore the sink to its pristine condition.

Care & Cleaning of your CERAMICA PURO Sink

Your new 1810 company Ceramic Sink is a high quality product, and has an impervious surface that is resistant to most household cleaning products and chemicals. Our products are carefully tested to be sure they perform to the highest standards. Please use a damp clean cloth for general cleaning.

Should you need to remove grease, soap and water marks, a proprietary bathroom cleaner should be used. Please be sure that the products are non abrasive, as they will dull the gloss surface of the product if used. Using a diluted bleach solution twice weekly applied with a sponge or soft cloth, then rinsed thoroughly with lots of water, will maintain the surface shine and keep your sink hygienically clean.

(NB: Care should always be taken when using bleach, please read manufacturers instructions for use.) Tougher limescale deposits can usually be removed using household vinegar or similar vinegar solutions. Care should be taken when using substances containing fluoride. Always ensure that any deposits are removed immediately before they can cause damage to the sinks surface. Any stubborn marks on the surface can be removed by liquid or cream bathroom cleaner, but marks such as those caused by iron or aluminium saucepans or similar objects can be removed using specialist cleaning products such as 'Astonish Oven and Cookware Cleaner' which is available from most supermarkets or online at 'www.astonishcleaners.com'

Your new sink has a glazed ceramic surface, which although very strong. can be damaged by sharp metallic objects such as cutlery. Special care must be taken not to drop metal objects onto the surface of your sink.

Care & Cleaning of your OURQUOITZ Sink

Daily cleaning may be done with any non-abrasive cleaner. After every use, rinse and wipe the sink dry with a clean, soft cloth to eliminate any water spots or soap film build-ups.

REMOVING STAINS AND MINOR SCUFF MARKS:

Normal Stains - for stains, please use a mild abrasive cleanser, along with a soft scouring pad. Stubborn Stains - A solution of 50% bleach, 50% water should only be used for tough, stubborn stains. Let the solution sit in the bottom of the sink for one hour; then scrub. Rinse well.

LUSTRE: Mineral oil applied with a damp cloth can be used to restore MISCELLANEOUS: To remove Calcium Deposits (a white ring around the

bottom of your sink) use a lime scale cleaner.

To remove adhesive labels: use Acetone (nail polish remover). WHAT NOT TO USE:

- (1) Do not use any abrasive cleaning agents or scrub pads, such as Steel wool
- (2 Straight bleach
- (3) Commercial alkalis, such as ammonia and/or caustic solutions
- (4) Drain blocking chemicals that involve filling the sink with water
- Note: Always test any stain removers in a small, non-visible location

Care & Cleaning of your PVD sink

We would advise that the sink is cleaned after each use with soapy water. To dry, use a soft cloth or sponge. This will help prevent water spotting and mineral build-up on the surface of the sink.

- (1) Never use steel wool in or on the sink (as it may leave steel deposits on the sink, which can cause rust)
- (2) Avoid all abrasive and aggressive chemicals
- (3) Avoid using harsh chemicals or bleaches.
- (4) Avoid prolonged contact with ordinary steel containers (eg. Tin cans) as it may rust and stain the sink
- (5) Avoid prolonged exposures to acids from fruits, fruit juices, salts, tea bags etc, as these may leave stains
- (6) Avoid leaving liquid soaps, hand sanitizing liquids etc on the surface, as these may leave stains.

Warranty Information

The 1810 Company products feature the highest degree of technology, quality and design. As a result, we are proud to offer the following warranty.

Sinks

The 1810 Company warrants its sinks to be free of manufacturing defects in material and workmanship under normal residential usage for 75 years.


Taps


All taps installed in a private residence carry a 5 year warranty on all mechanical parts to be free of manufacturing defects in material and workmanship under normal usage. All finishes carry a 5 year warranty.

General

In the event of a warranty claim the owner will be required to provide proof of purchase in the form of a sales receipt. This warranty covers all components which make the product operational. The 1810 Company, at its option, may repair or replace the product or components necessary to restore the product to good working condition. The 1810 Company reserves the right to inspect the installation prior to the actual replacement of the product or component part.

This warranty does not cover misuse or abuse, accidental damages, scuffs or scratches, improper installation, abnormal usage, negligence or damage caused by improper maintenance or cleaning. Normal wear of parts is excluded from the warranty. Damage caused by impurities or acts beyond our control are not covered. Any product or part which has been repaired or altered in any manner outside of The 1810 Company's factory, unless previously authorised in writing by The 1810 Company, will void warranty. Any replacement excludes transportation and any labour re-installation costs.





SA37254 / Product Range 2020_v14 Design by weareable.uk.com

Head Office

Units 14-16 Bromfield Industrial Estate Queens Lane Mold CH7 1JR

t. +44 (0) 1978 660 770 **f.** +44 (0) 1978 660 771

e. sales@the1810company.co.uk w. www.the1810company.co.uk

London Showroom

Suite 303 Business Design Centre 52 Upper Street Islington London N1 0QH

t. +44 (0) 1978 660 770 **f.** +44 (0) 1978 660 771

e. sales@the1810company.co.uk w. www.the1810company.co.uk

Ireland

t. 01 485 4472 (ROI) **t.** +44 (0) 1978 660 770 **f.** +44 (0) 1978 660 771

e. sales@the1810company.ie w. www.the1810company.com











