Phone: 352-302-0287 Email: <u>linkster45@icloud.com</u>

A GOLDEN RULE CABINETRY

Ready to Assemble Kitchen Cabinet Catalog

Brilliant White Shaker



Shipping Time:	Ships in 3-10 business days	Hinges:	6-way Adjustable, Concealed, European Soft Close Hinges
Style:	Shaker	Cabinet Interior:	UV Coated Natural Interior (Prepped-for-glass cabinets will be finished to match the cabinet fronts)
Face Frame:	3/4" x 1-3/4" Birch		,
Door Frame:	Premium HDF (HDF is used to avoid cracking/warping)	Center Stile:	None (unless listed in the cabinet description) Metal Clip or Glue & Staple: Cabinets come with
Door Center:	Premium HDF (HDF is used to avoid cracking/warping)	Assembly Method:	Metal Clips (Cleats - not already installed on the cabinets) that can be used to assemble or the
Sides:	1/2" A-Grade Plywood		cabinets can be Glued and Stapled. If Staple & Glued, clips will not be used
Top & Bottom (Wall):	1/2" A-Grade Plywood	Finish:	7 step, acid-catalyzed finish process with a UV coating
Bottom (Base):	1/2" A-Grade Plywood	Toe Kick:	1/2" Plywood
Back Panel:	1/2" A-Grade Plywood Full Back	Installation Rail:	None
Shelves:	Adjustable 3/4" w/Front Edge Banding	Wall Cabinet Bottoms Finished (Exterior):	Yes
Base Cabinet Shelf Depth:	1/2	CARB Compliant:	Yes
Drawer Box:	5/8" solid hardwood, dovetailed drawer box, 5/16" Plywood Drawer Box Bottom, 5-Piece drawer front construction	Door Hinges:	Doors come pre-drilled for the hinges, the face frame has marks where to drill and the customer chooses Right or Left during assembly.
Drawer Glides:	Undermount, Full Extension, Soft Close Glides	Toe Kicks Included w/Base Cabinets:	Yes, but there will be a small gap when two cabinets are side by side, so the TKC (8' toe kick) is needed if cabinets are next to each other.
Base Corner Supports:	3/4" Solid Wood Corner Blocks	Sides Panels Finished:	Yes
Overlay:	Full		

Providence White



Shipping Time:	This finish ships in 5-15 business days	Cabinet Interior:	Matches door finish
Style:	Recessed Square	Center Stile:	No center stile on cabinetry 24"W to 36"W
Face Frame:	3/4" Solid Birch	Assembly Method:	Steel Clip
Door Frame:	3/4" Solid Birch	Finish:	Waterborne UV Finish
Door Center:	MDF (MDF is used to avoid cracking/warping)	– Toe Kick:	1/2" Plywood
Sides:	1/2" A-Grade plywood with wood veneer	Installation Rail:	1/2" Plywood
Top & Bottom (Wall):	1/2" A-Grade plywood with wood veneer	Wall Cabinet Bottoms	
Bottom (Base):	3/8" A-Grade plywood with wood veneer	Finished (Exterior):	Yes
Back Panel:	1/2" Picture Frame recess style	CARB Compliant:	Yes
Shelves:	3/4 " A-Grade plywood with wood veneer	Door Hinges:	Hinged To The Right By Default. For Wall Cabinets The Face Frame Can Be Flipped. For Base Cabinets
Base Cabinet Shelf Depth:	1/2		Unhinge The Door, Flip It, Screw Holes On The Opposite Side To Re-Hinge, And Then Fill The
Drawer Box:	Solid Wood 17mm (close to 3/4") sides, Drawer bottom 1/2" plywood, Drawer length 21".		Original Holes (Touch Up Kit Can Be Purchased For This)
	Dovetail construction, Natural finish.	Toe Kicks Included w/Base	Yes
Drawer Glides:	Undermount, full extension with soft closing feature	Cabinets: Sides Panels Finished:	Yes
Base Corner Supports:	Wood corner brackets with wood I-beam construction		For this full overlay door style, if a cabinet side is
Overlay:	Full with Butt doors	Installation Note:	being installed against a wall, a narrow clearance may be necessary, depending on the decorative
Hinges:	Concealed 6-way adjustable with Soft Closing Feature		hardware that is being used, to make sure the cabinet door opens properly.

Dakota White



Shipping Time:	This finish ships in 5-15 business days	Cabinet Interior:	Matches door finish
Style:	Raised Square	Center Stile:	No center stile on cabinetry 24"W to 36"W
Face Frame:	3/4" Solid Birch	Assembly Method:	Steel Clip
Door Frame:	3/4" Solid Birch	Finish:	Waterborne UV Finish
Door Center:	MDF (MDF is used to avoid cracking/warping)	Toe Kick:	1/2" Plywood
Sides:	1/2" A-Grade plywood with wood veneer		
Top & Bottom (Wall):	1/2" A-Grade plywood with wood veneer	- Installation Rail: Wall Cabinet Bottoms	1/2" Plywood
Bottom (Base):	3/8" A-Grade plywood with wood veneer	Finished (Exterior):	Yes
Back Panel:	1/2" Picture Frame recess style	CARB Compliant:	Yes
Shelves:	3/4 " A-Grade plywood with wood veneer	Door Hinges:	Hinged To The Right By Default. For Wall Cabinets The Face Frame Can Be Flipped. For Base Cabinets
Base Cabinet Shelf Depth:	1/2		Unhinge The Door, Flip It, Screw Holes On The Opposite Side To Re-Hinge, And Then Fill The
Drawer Box:	Solid Wood 17mm (close to 3/4") sides, Drawer bottom 1/2" plywood, Drawer length 21".		Original Holes (Touch Up Kit Can Be Purchased For This)
	Dovetail construction, Natural finish.	Toe Kicks Included w/Base	Yes
Drawer Glides:	Undermount, full extension with soft closing feature	Cabinets: Sides Panels Finished:	Yes
Base Corner Supports:	Wood corner brackets with wood I-beam construction		For this full overlay door style, if a cabinet side is
Overlay:	Full with Butt doors	Installation Note:	being installed against a wall, a narrow clearance may be necessary, depending on the decorative
Hinges:	Concealed 6-way adjustable with Soft Closing Feature		hardware that is being used, to make sure the cabinet door opens properly.

Aspen White Shaker




Shipping Time:	This finish ships in 5-15 business days	Cabinet Interior:	Matches door finish
Style:	Shaker	Center Stile:	No center stile on cabinetry 24"W to 36"W
Face Frame:	3/4" Solid Birch	Assembly Method:	Steel Clip
Door Frame:	MDF (MDF is used to avoid cracking/warping)	Finish:	Polyurethane Finish
Door Center:	MDF (MDF is used to avoid cracking/warping)	Toe Kick:	1/2" Plywood
Sides:	1/2" A-Grade plywood with wood veneer		
Top & Bottom (Wall):	1/2" A-Grade plywood with wood veneer	- Installation Rail: Wall Cabinet Bottoms	1/2" Plywood
Bottom (Base):	3/8" A-Grade plywood with wood veneer	Finished (Exterior):	Yes
Back Panel:	1/2" Picture Frame recess style	CARB Compliant:	Yes
Shelves:	3/4 " A-Grade plywood with wood veneer	Door Hinges:	Hinged To The Right By Default. For Wall Cabinet The Face Frame Can Be Flipped. For Base Cabinet
Base Cabinet Shelf Depth:	%₂		Unhinge The Door, Flip It, Screw Holes On The Opposite Side To Re-Hinge, And Then Fill The
Drawer Box:	Solid Wood 17mm (close to 3/4") sides, Drawer bottom 1/2" plywood, Drawer length 21".		Original Holes (Touch Up Kit Can Be Purchased For This)
	Dovetail construction, Natural finish.	Toe Kicks Included w/Base	Yes
Drawer Glides:	Undermount, full extension with soft closing feature	Cabinets: Sides Panels Finished:	Yes
Base Corner Supports:	Wood corner brackets with wood I-beam construction		For this full overlay door style, if a cabinet side is
Overlay:	Full with butt doors	Installation Note:	being installed against a wall, a narrow clearance may be necessary, depending on the decorative
Hinges:	Concealed 6-way adjustable with Soft Closing Feature		hardware that is being used, to make sure the cabinet door opens properly.

Lakewood White



Shipping Time:	Ships in 3-10 business days	Hinges:	6-way Adjustable, Concealed, European Soft Close Hinges
Style:	Raised	Cabinet Interior:	UV Coated Natural Interior (Prepped-for-glass cabinets will be finished to match the cabinet fronts)
Face Frame:	3/4" x 1-3/4" Birch		,
Door Frame:	Premium HDF (HDF is used to avoid cracking/warping)	Center Stile:	None (unless listed in the cabinet description) Metal Clip or Glue & Staple: Cabinets come with
Door Center:	Premium HDF (HDF is used to avoid cracking/warping)	Assembly Method:	Metal Clips (Cleats - not already installed on the cabinets) that can be used to assemble or the
Sides:	1/2" A-Grade Plywood		cabinets can be Glued and Stapled. If Staple & Glued, clips will not be used
Top & Bottom (Wall):	1/2" A-Grade Plywood	Finish:	7 step, acid-catalyzed finish process with a UV coating
Bottom (Base):	1/2" A-Grade Plywood	Toe Kick:	1/2" Plywood
Back Panel:	1/2" A-Grade Plywood Full Back	Installation Rail:	None
Shelves:	Adjustable 3/4" w/Front Edge Banding	Wall Cabinet Bottoms Finished (Exterior):	Yes
Base Cabinet Shelf Depth:	1/2	CARB Compliant:	Yes
Drawer Box:	5/8" solid hardwood, dovetailed drawer box, 5/16" Plywood Drawer Box Bottom, 5-Piece drawer front construction	Door Hinges:	Doors come pre-drilled for the hinges, the face frame has marks where to drill and the customer chooses Right or Left during assembly.
Drawer Glides:	Undermount, Full Extension, Soft Close Glides	Toe Kicks Included w/Base Cabinets:	Yes, but there will be a small gap when two cabinets are side by side, so the TKC (8' toe kick) is needed if cabinets are next to each other.
Base Corner Supports:	3/4" Solid Wood Corner Blocks	Sides Panels Finished:	Yes
Overlay:	Full		

Charlotte White



Shipping Time:	Ships in 3-7 business days	Hinges:	Soft-close
Style:	Recessed	Cabinet Interior:	Clear coated natural maple interior
Face Frame:	3/4" x 1-1/2" Solid Wood	Center Stile:	None
Door Frame:	Solid Maple	Assembly Method:	Nail/Screw/Glue
Door Center:	MDF (MDF is used to avoid cracking/warping)	Finish:	Oil based finish
Sides:	1/2" Plywood	Toe Kick:	1/2" thick, edge banded
Top & Bottom (Wall):	1/2" Plywood	Installation Rail:	3/4" thick x 1-1/2" wide
Bottom (Base):	1/2" Plywood	CARB Compliant:	Yes
Back Panel:	3" wide x 3/4" thick picture frame back with 1/4" plywood center	Door Hinges:	Doors can be flipped for a left or right assembly
Shelves:	3/4" plywood, adjustable, metal shelf rests	Sides Panels Finished:	Yes
Base Cabinet Shelf Depth:	18"		
Drawer Box:	Dovetail drawer boxes, 1/2" thick solid wood side panels		
Drawer Glides:	Full extension, soft closing, undermount glides		
Base Corner Supports:	Metal bracket reinforced corners		
Overlay:	Full		

Arctic White Shaker



Shipping Time:	Ships in 3-5 business days	Hinges:	6-way Adjustable, Concealed European Hinges (soft close upgrade available)
Style:	Shaker	Cabinet Interior:	UV Coated Natural Interior (Prepped-for-glass cabinets will be finished to match the cabinet
Face Frame:	3/4" x 1-3/4" Birch	Center Stile:	fronts) None (unless listed in the cabinet description)
Door Frame:	HDF (HDF is used to avoid cracking/warping)		Metal Clip or Glue & Staple: Cabinets come with
Door Center:	HDF (HDF is used to avoid cracking/warping)	Assembly Method:	Metal Clips (Cleats - not already installed on the cabinets) that can be used to assemble or the cabinets can be Glued and Stapled. If Staple &
Sides:	1/2" A-Grade Plywood		Glued, clips will not be used
Top & Bottom (Wall):	1/2" A-Grade Plywood	Finish:	7 step, acid-catalyzed finish process with a UV coating and brushed glaze
Bottom (Base):	1/2" A-Grade Plywood	Toe Kick:	1/2" Plywood
Back Panel:	1/2" A-Grade Plywood Full Back	Installation Rail:	None
Shelves:	Adjustable 3/4" w/Front Edge Banding	Wall Cabinet Bottoms Finished (Exterior):	Yes
Base Cabinet Shelf Depth:	1/2	CARB Compliant:	Yes
Drawer Box:	5/8" solid hardwood, dovetailed drawer box, 5/16" Plywood Drawer Box Bottom, 5-Piece drawer front construction	Door Hinges:	Doors come pre-drilled for the hinges, the face frame has marks where to drill and the customer chooses Right or Left during assembly.
Drawer Glides:	Undermount, Epoxy Drawer Glides	Toe Kicks Included w/Base Cabinets:	Yes, but the SS-TKC (8' toe kick) is needed for all base cabinets to cover the unfinished sides since
Base Corner Supports:	3/4" Solid Wood Corner Blocks		the included toe kick fits in between the plywood side panels
Overlay:	Full	Sides Panels Finished:	Yes

Southport White Shaker



Shipping Time:	Ships in 3-7 business days	Hinges:	Soft-close
Style:	Shaker	Cabinet Interior:	Clear coated natural maple interior
Face Frame:	3/4" x 1-1/2" Solid Wood	Center Stile:	None
Door Frame:	Solid Maple	Assembly Method:	Nail/Screw/Glue
Door Center:	MDF (MDF is used to avoid cracking/warping)	Finish:	Oil based finish
Sides:	1/2" Plywood	Toe Kick:	1/2" thick, edge banded
Top & Bottom (Wall):	1/2" Plywood	Installation Rail:	3/4" thick x 1-1/2" wide
Bottom (Base):	1/2" Plywood	CARB Compliant:	Yes
Back Panel:	3" wide x 3/4" thick picture frame back with 1/4" plywood center	Door Hinges:	Doors can be flipped for a left or right assembly
Shelves:	3/4" plywood, adjustable, metal shelf rests	Sides Panels Finished:	Yes
Base Cabinet Shelf Depth:	18"		Scribe needs to be used for a wall cabinet against a wall or deeper cabinet/appliance. For base cabinets,
Drawer Box:	Dovetail drawer boxes, 1/2" thick solid wood side panels	Design Note:	leave use at least 3/4" to a 1" filler if base molding is being used, if not, then scribe is sufficient
Drawer Glides:	Full extension, soft closing, undermount glides		
Base Corner Supports:	Metal bracket reinforced corners		
Overlay:	Full		



Regency White

Shipping Time:	This finish ships in 5-15 business days	Cabinet Interior:	Matches door finish
Style:	Raised Square (5pc recessed drawer header)	Center Stile:	No center stile on cabinetry 24"W to 36"W
Face Frame:	3/4" Solid Birch	Assembly Method:	Steel Clip
Door Frame:	MDF (MDF is used to avoid cracking/warping)	Finish:	Polyurethane Finish with Glaze (Except KT)
Door Center:	MDF (MDF is used to avoid cracking/warping)	Toe Kick:	1/2" Plywood
Sides:	1/2" A-Grade plywood with wood veneer	Installation Rail:	1/2" Plywood
Top & Bottom (Wall):	1/2" A-Grade plywood with wood veneer		1/2 Plýwodu
Bottom (Base):	1/2" A-Grade plywood with wood veneer	Wall Cabinet Bottoms Finished (Exterior):	Yes
Back Panel:	1/2" Picture Frame recess style	CARB Compliant:	Yes
Shelves:	3/4 " A-Grade plywood with wood veneer	Door Hinges:	Hinged To The Right By Default. For Wall Cabinet The Face Frame Can Be Flipped. For Base Cabinet Unhinge The Door, Flip It, Screw Holes On The Opposite Side To Re-Hinge, And Then Fill The
Base Cabinet Shelf Depth:	1/2		
Drawer Box:	Solid Wood 3/5" sides, Drawer bottom 1/2" plywood, Drawer length 21, Dovetail		Original Holes (Touch Up Kit Can Be Purchased For This)
	construction, Natural finish.	Toe Kicks Included w/Base	Yes
Drawer Glides:	Epoxy coated metal undermount	Cabinets: Sides Panels Finished:	Yes
Base Corner Supports:	Plastic corner brackets		
Overlay:	Full with Butt doors	Installation Note:	For this full overlay door style, if a cabinet side is being installed against a wall, a narrow clearance may be necessary, depending on the decorative
Hinges:	Concealed 6-way adjustable		hardware that is being used, to make sure the cabinet door opens properly.

Signature Vanilla Glaze



Shipping Time:	This finish ships in 5-15 business days	Cabinet Interior:	Matches door finish
Style:	Raised Square	Center Stile:	No center stile on cabinetry 24"W to 36"W
Face Frame:	3/4" Solid Birch	Assembly Method:	Steel Clip
Door Frame:	3/4" Solid Birch	Finish:	Waterborne UV Finish with Glaze
Door Center:	MDF (MDF is used to avoid cracking/warping)	Toe Kick:	1/2" Plywood
Sides:	1/2" A-Grade plywood with wood veneer		
Top & Bottom (Wall):	1/2" A-Grade plywood with wood veneer	- Installation Rail: Wall Cabinet Bottoms	1/2" Plywood
Bottom (Base):	3/8" A-Grade plywood with wood veneer	Finished (Exterior):	Yes
Back Panel:	1/2" Picture Frame recess style	CARB Compliant:	Yes
Shelves:	3/4 " A-Grade plywood with wood veneer	– Door Hinges: –	Hinged To The Right By Default. For Wall Cabinet The Face Frame Can Be Flipped. For Base Cabinet
Base Cabinet Shelf Depth:	1/2		Unhinge The Door, Flip It, Screw Holes On The Opposite Side To Re-Hinge, And Then Fill The
Drawer Box:	Solid Wood 17mm (close to 3/4") sides, Drawer bottom 1/2" plywood, Drawer length 21".		Original Holes (Touch Up Kit Can Be Purchased For This)
	Dovetail construction, Natural finish.	Toe Kicks Included w/Base	Yes
Drawer Glides:	Undermount, full extension with soft closing feature	Cabinets: Sides Panels Finished:	Yes
Base Corner Supports:	Wood corner brackets with wood I-beam construction		For this full overlay door style, if a cabinet side is
Overlay:	Full with Butt doors	Installation Note:	being installed against a wall, a narrow clearance may be necessary, depending on the decorative
Hinges:	Concealed 6-way adjustable with Soft Closing Feature		hardware that is being used, to make sure the cabinet door opens properly.

Linen Shaker



Shipping Time:	Ships in 3-10 business days	Hinges:	6-way Adjustable, Concealed, European Soft Close Hinges
Style:	Shaker	Cabinet Interior:	UV Coated Natural Interior (Prepped-for-glass cabinets will be finished to match the cabinet
Face Frame:	3/4" x 1-3/4" Birch		fronts)
Door Frame:	Premium HDF (HDF is used to avoid cracking/warping)	– Center Stile:	None (unless listed in the cabinet description) Metal Clip or Glue & Staple: Cabinets come with
Door Center:	Premium HDF (HDF is used to avoid cracking/warping)	Assembly Method:	Metal Clips (Cleats - not already installed on the cabinets) that can be used to assemble or the
Sides:	1/2" A-Grade Plywood		cabinets can be Glued and Stapled. If Staple & Glued, clips will not be used
Top & Bottom (Wall):	1/2" A-Grade Plywood	Finish:	7 step, acid-catalyzed finish process with a UV coating
Bottom (Base):	1/2" A-Grade Plywood	Toe Kick:	1/2" Plywood
Back Panel:	1/2" A-Grade Plywood Full Back	Installation Rail:	None
Shelves:	Adjustable 3/4" w/Front Edge Banding	Wall Cabinet Bottoms Finished (Exterior):	Yes
Base Cabinet Shelf Depth:	1/2	CARB Compliant:	Yes
Drawer Box:	5/8" solid hardwood, dovetailed drawer box, 5/16" Plywood Drawer Box Bottom, 5-Piece drawer front construction	Door Hinges:	Doors come pre-drilled for the hinges, the face frame has marks where to drill and the customer chooses Right or Left during assembly.
Drawer Glides:	Undermount, Full Extension, Soft Close Glides	Toe Kicks Included w/Base Cabinets:	Yes, but there will be a small gap when two cabinets are side by side, so the TKC (8' toe kick) is needed if cabinets are next to each other.
Base Corner Supports:	3/4" Solid Wood Corner Blocks	Sides Panels Finished:	Yes
Overlay:	Full		

French Vanilla Glaze



Shipping Time:	This finish ships in 2-6 weeks (please note that smaller orders may ship out sooner)	Cabinet Interior:	Natural Maple (Glass Door Cabinets will have matching interiors)
Style:	Raised Panel	Center Stile:	None
Face Frame:	3/4" Solid Maple	Assembly Method:	Staple/Nail/Glue
Door Frame:	3/4" Solid Maple	Finish:	Hand Applied Stain and Glaze
Door Center:	Solid Maple	Toe Kick:	1/2" Solid Maple
Sides:	1/2"Plywood	Installation Rail:	None
Top & Bottom (Wall):	1/2" Plywood	Wall Cabinet Bottoms Finished (Exterior):	No - Top And Bottom Are Unfinished Plywood
Bottom (Base):	1/2" Plywood	CARB Compliant:	Yes
Back Panel:	1/2" Plywood (Sink Base/Vanity Cabinets - except vanity drawer bases - do not have back panels but do have hanging rails)	Door Hinges:	Pre-Drilled To The Right - Wall Cabinets Can Be Flipped, Base Cabinets Will Have To Have The Hinges Moved To The Opposite Side. Holes Can Be Filled If Preferred, But They Will Only Be Visible When The Door Is Open.
Shelves:	5/8" Thick Plywood, Adjustable with Metal Shelf Rests		
Base Cabinet Shelf Depth:	1/2	Toe Kicks Included w/Base Cabinets:	Yes
Drawer Box:	Dovetail, 1/2" Thick Solid Wood Sides, 3/8" Plywood Bottoms	Sides Panels Finished:	Yes
Drawer Glides:	Full Extension, Undermounted, Soft Close, Steel Concealed Drawer Glides		For this full overlay door style, if a cabinet is being installed against a wall, a 1/2" clearance is
Base Corner Supports:	Metal Bracket Reinforcements for Base Cabinets	Installation Note:	recommended between the wall and side of the cabinet to allow the door to open properly. Scribe
Overlay:	Full		molding can usually be used for very narrow spaces,
Hinges:	Soft Close, 4-6 Way Adjustable European Concealed Metal Hinges		however, only choose that option if the design doesn't allow for a 1/2" clearance.

Casselton Ivory




Shipping Time:	Ships in 3-7 business days	Hinges:	Soft-close
Style:	Raised	Cabinet Interior:	Clear coated natural maple interior
Face Frame:	3/4" x 1-1/2" Solid Wood	Center Stile:	None
Door Frame:	Solid Maple	Assembly Method:	Nail/Screw/Glue
Door Center:	MDF (MDF is used to avoid cracking/warping)	Finish:	Oil based finish
Sides:	1/2" Plywood	Toe Kick:	1/2" thick, edge banded
Top & Bottom (Wall):	1/2" Plywood	Installation Rail:	3/4" thick x 1-1/2" wide
Bottom (Base):	1/2" Plywood	CARB Compliant:	Yes
Back Panel:	3" wide x 3/4" thick picture frame back with 1/4" plywood center	Door Hinges:	Doors can be flipped for a left or right assembly
Shelves:	3/4" plywood, adjustable, metal shelf rests	Sides Panels Finished:	Yes
Base Cabinet Shelf Depth:	18"		Scribe needs to be used for a wall cabinet against a wall or deeper cabinet/appliance. For base cabinets, leave use at least 3/4" to a 1" filler if base molding is being used, if not, then scribe is sufficient
Drawer Box:	Dovetail drawer boxes, 1/2" thick solid wood side panels	Design Note:	
Drawer Glides:	Full extension, soft closing, undermount glides		
Base Corner Supports:	Metal bracket reinforced corners		
Overlay:	Full		

Phoenix Cream Glaze



Shipping Time:	Ships in 3-7 business days	Hinges:	Soft-close
Style:	Raised	Cabinet Interior:	Clear coated natural maple interior
Face Frame:	3/4" x 1-1/2" Solid Wood	Center Stile:	None
Door Frame:	Solid Maple	Assembly Method:	Nail/Screw/Glue
Door Center:	MDF (MDF is used to avoid cracking/warping)	Finish:	Oil based finish
Sides:	1/2" Plywood	Toe Kick:	1/2" thick, edge banded
Top & Bottom (Wall):	1/2" Plywood	Installation Rail:	3/4" thick x 1-1/2" wide
Bottom (Base):	1/2" Plywood	CARB Compliant:	Yes
Back Panel:	3" wide x 3/4" thick picture frame back with 1/4" plywood center	Door Hinges:	Doors can be flipped for a left or right assembly
Shelves:	3/4" plywood, adjustable, metal shelf rests	Sides Panels Finished:	Yes
Base Cabinet Shelf Depth:	18"		Scribe needs to be used for a wall cabinet against a wall or deeper cabinet/appliance. For base cabinets,
Drawer Box:	Dovetail drawer boxes, 1/2" thick solid wood side panels	Design Note:	leave use at least 3/4" to a 1" filler if base molding is being used, if not, then scribe is sufficient
Drawer Glides:	Full extension, soft closing, undermount glides		
Base Corner Supports:	Metal bracket reinforced corners		
Overlay:	Full		

Cambridge Antique White Glaze



Ships in 3-5 business days	Hinges:	6-way Adjustable, Concealed, European Soft Close Hinges
Raised Square	Cabinet Interior:	UV Coated Natural Interior (Prepped-for-glass cabinets will be finished to match the cabinet
3/4" x 1-3/4" Birch	Center Stile:	fronts) None (unless listed in the cabinet description)
3/4" Solid Birch, Mitered Doors		Metal Clip or Glue & Staple: Cabinets come with
Premium MDF (MDF is used to avoid cracking/warping)	Assembly Method:	Metal Clips (Cleats - not already installed on the cabinets) that can be used to assemble or the
1/2" A-Grade Plywood		cabinets can be Glued and Stapled. If Staple & Glued, clips will not be used
1/2" A-Grade Plywood	Finish:	7 step, acid-catalyzed finish process with a UV coating and brushed glaze
1/2" A-Grade Plywood	Toe Kick:	1/2" Plywood
1/2" A-Grade Plywood Full Back	Installation Rail:	None
Adjustable 3/4" w/Front Edge Banding	Wall Cabinet Bottoms Finished (Exterior):	Yes
1/2	CARB Compliant:	Yes
5/8" solid hardwood, dovetailed drawer box, 5/16" Plywood Drawer Box Bottom, 5-Piece drawer front construction	Door Hinges:	Doors come pre-drilled for the hinges, the face frame has marks where to drill and the customer chooses Right or Left during assembly.
Undermount, Full Extension, Soft Close Glides	Toe Kicks Included w/Base Cabinets:	Yes, but there will be a small gap when two cabinets are side by side, so the TKC (8' toe kick) is needed if cabinets are next to each other.
3/4" Solid Wood Corner Blocks	Sides Panels Finished:	Yes
Full		
	Raised Square3/4" x 1-3/4" Birch3/4" Solid Birch, Mitered DoorsPremium MDF (MDF is used to avoid cracking/warping)1/2" A-Grade Plywood1/2" A-Grade Plywood Full BackAdjustable 3/4" w/Front Edge Banding1/25/8" solid hardwood, dovetailed drawer box, S/16" Plywood Drawer Box Bottom, 5-Piece drawer front constructionUndermount, Full Extension, Soft Close Glides3/4" Solid Wood Corner Blocks	Raised SquareCabinet Interior:3/4" x 1-3/4" BirchCabinet Interior:3/4" x 1-3/4" BirchCenter Stile:3/4" Solid Birch, Mitered DoorsCenter Stile:3/4" Solid Birch, Mitered DoorsAssembly Method:1/2" A-Grade PlywoodFinish:1/2" A-Grade PlywoodToe Kick:1/2" A-Grade Plywood Full BackInstallation Rail:1/2" A-Grade Plywood Full BackInstallation Rail:1/2" A-Grade Plywood Full BackCARB Compliant:1/2S/8" solid hardwood, dovetailed drawer box, 5/16" Plywood Drawer Box Bottom, 5-Piece drawer front constructionDoor Hinges:1/4" Solid Wood Corner BlocksToe Kicks Included w/Base Cabinets:Toe Kicks Included w/Base Cabinets:

Brantley Antique White Glaze



Shipping Time:	Ships in 3-5 business days	Hinges:	6-way Adjustable, Concealed, European Soft Close Hinges
Style:	Recessed Panel	Cabinet Interior:	UV Coated Natural Interior (Prepped-for-glass cabinets will be finished to match the cabinet fronts)
Face Frame:	3/4" x 1-3/4" Birch	Center Stile:	fronts) None (unless listed in the cabinet description)
Door Frame:	3/4" Solid Birch, Mitered Doors		Metal Clip or Glue & Staple: Cabinets come with
Door Center:	Premium MDF (MDF is used to avoid cracking/warping)	Assembly Method:	Metal Clips (Cleats - not already installed on the cabinets) that can be used to assemble or the
Sides:	1/2" A-Grade Plywood		cabinets can be Glued and Stapled. If Staple & Glued, clips will not be used
Top & Bottom (Wall):	1/2" A-Grade Plywood	Finish:	7 step, acid-catalyzed finish process with a UV coating and brushed glaze
Bottom (Base):	1/2" A-Grade Plywood	Toe Kick:	1/2" Plywood
Back Panel:	1/2" A-Grade Plywood Full Back	Installation Rail:	None
Shelves:	Adjustable 3/4" w/Front Edge Banding	Wall Cabinet Bottoms Finished (Exterior):	Yes
Base Cabinet Shelf Depth:	1/2	CARB Compliant:	Yes
Drawer Box:	5/8" solid hardwood, dovetailed drawer box, 5/16" Plywood Drawer Box Bottom, 5-Piece drawer front construction	Door Hinges:	Doors come pre-drilled for the hinges, the face frame has marks where to drill and the customer chooses Right or Left during assembly.
Drawer Glides:	Undermount, Full Extension, Soft Close Glides	Toe Kicks Included w/Base Cabinets:	Yes, but there will be a small gap when two cabinets are side by side, so the TKC (8' toe kick) is needed if cabinets are next to each other.
Base Corner Supports:	3/4" Solid Wood Corner Blocks	Sides Panels Finished:	Yes
Overlay:	Full		

Lakewood Stone



Shipping Time:	Ships in 3-10 business days	Hinges:	6-way Adjustable, Concealed, European Soft Close Hinges
Style:	Raised	Cabinet Interior:	UV Coated Natural Interior (Prepped-for-glass cabinets will be finished to match the cabinet
Face Frame:	3/4" x 1-3/4" Birch		fronts)
Door Frame:	Premium HDF (HDF is used to avoid cracking/warping)	Center Stile:	None (unless listed in the cabinet description) Metal Clip or Glue & Staple: Cabinets come with
Door Center:	Premium HDF (HDF is used to avoid cracking/warping)	Assembly Method:	Metal Clips (Cleats - not already installed on the cabinets) that can be used to assemble or the
Sides:	1/2" A-Grade Plywood		cabinets can be Glued and Stapled. If Staple & Glued, clips will not be used
Top & Bottom (Wall):	1/2" A-Grade Plywood	Finish:	7 step, acid-catalyzed finish process with a UV coating
Bottom (Base):	1/2" A-Grade Plywood	Toe Kick:	1/2" Plywood
Back Panel:	1/2" A-Grade Plywood Full Back	Installation Rail:	None
Shelves:	Adjustable 3/4" w/Front Edge Banding	Wall Cabinet Bottoms Finished (Exterior):	Yes
Base Cabinet Shelf Depth:	1/2	CARB Compliant:	Yes
Drawer Box:	5/8" solid hardwood, dovetailed drawer box, 5/16" Plywood Drawer Box Bottom, 5-Piece drawer front construction	Door Hinges:	Doors come pre-drilled for the hinges, the face frame has marks where to drill and the customer chooses Right or Left during assembly.
Drawer Glides:	Undermount, Full Extension, Soft Close Glides	Toe Kicks Included w/Base Cabinets:	Yes, but there will be a small gap when two cabinets are side by side, so the TKC (8' toe kick) is needed if cabinets are next to each other.
Base Corner Supports:	3/4" Solid Wood Corner Blocks	Sides Panels Finished:	Yes
Overlay:	Full		

Stone Shaker



Shipping Time:	Ships in 3-7 business days	Cabinet Interior:	UV Coated Natural Interior (Prepped-for-glass cabinets will be finished to match the cabinet fronts)
Style:	Shaker	Center Stile:	None (unless listed in the cabinet description)
Face Frame:	3/4" x 1-3/4" Birch		Metal Clip or Glue & Staple: Cabinets come with Metal
Door Frame:	3/4" HDF (HDF is used to avoid cracking/warping)		Clips (Cleats - not already installed on the cabinets)
Door Center:	HDF (HDF is used to avoid cracking/warping)	Assembly Method:	that can be used to assemble or the cabinets can be Glued and Stapled. If Staple & Glued, clips will not be
Sides:	1/2" A-Grade Plywood		used
Top & Bottom (Wall):	1/2" A-Grade Plywood	Finish:	7 step, acid-catalyzed finish process with a UV coating
Bottom (Base):	1/2" A-Grade Plywood	Toe Kick:	1/2" Plywood
Back Panel:	1/2" A-Grade Plywood Full Back	Installation Rail:	None
	·	Wall Cabinet Bottoms Finished	
Shelves:	Adjustable 3/4" w/Front Edge Banding	(Exterior):	Yes
Base Cabinet Shelf Depth:	1/2	CARB Compliant:	Yes
	5/8" solid hardwood, dovetailed drawer box, 5/16"		Doors come pre-drilled for the hinges, the face frame
Drawer Box:	Plywood Drawer Box Bottom, 5-Piece drawer front	Door Hinges:	has marks where to drill and the customer chooses
	construction		Right or Left during assembly.
Drawer Glides:	Undermount, Full Extension, Soft Close Glides	Toe Kicks Included	Yes, but there will be a small gap when two cabinets
Base Corner Supports:	3/4" Solid Wood Corner Blocks	w/Base Cabinets:	are side by side, so the TKC (8' toe kick) is needed if cabinets are next to each other.
Overlay:	Full	Sides Panels Finished:	Yes
Hinges:	6-way Adjustable, Concealed, European Soft Close Hinges		Cabinet specs are subject to change without notice. *Cabinet measurements are typically converted from metric to inches and manufacturers will commonly
		Installation/Designer Note:	round up to the nearest 1/4 inch. This can cause a
			measurement to be off by a fraction of an inch (less
			than 1/4") which is within normal industry standards*

Charlotte Grey



Shipping Time:	Ships in 3-7 business days	Hinges:	Soft-close
Style:	Recessed	Cabinet Interior:	Clear coated natural maple interior
Face Frame:	3/4" x 1-1/2" Solid Wood	Center Stile:	None
Door Frame:	Solid Maple	Assembly Method:	Nail/Screw/Glue
Door Center:	MDF (MDF is used to avoid cracking/warping)	Finish:	Oil based finish
Sides:	1/2" Plywood	Toe Kick:	1/2" thick, edge banded
Top & Bottom (Wall):	1/2" Plywood	Installation Rail:	3/4" thick x 1-1/2" wide
Bottom (Base):	1/2" Plywood	CARB Compliant:	Yes
Back Panel:	3" wide x 3/4" thick picture frame back with 1/4" plywood center	Door Hinges:	Doors can be flipped for a left or right assembly
Shelves:	3/4" plywood, adjustable, metal shelf rests	Sides Panels Finished:	Yes
Base Cabinet Shelf Depth:	18"		
Drawer Box:	Dovetail drawer boxes, 1/2" thick solid wood side panels		
Drawer Glides:	Full extension, soft closing, undermount glides		
Base Corner Supports:	Metal bracket reinforced corners		
Overlay:	Full		

Heather Grey Shaker



Shipping Time:	This finish ships in 5-15 business days	Cabinet Interior:	Matches door finish
Style:	Shaker	Center Stile:	No center stile on cabinetry 24"W to 36"W
Face Frame:	3/4" Solid Eucalyptus Grandis	Assembly Method:	Steel Clip
Door Frame:	3/4" Solid Eucalyptus Grandis	Finish:	Waterborne UV Finish
Door Center:	13/16" Solid Eucalyptus Grandis	Toe Kick:	1/2" Plywood
Sides:	1/2" A-Grade plywood with wood veneer	TOP NICK.	1/2 Piywoou
		Installation Rail:	1/2" Plywood
Top & Bottom (Wall):	1/2" A-Grade plywood with wood veneer	Wall Cabinet Bottoms	Yes
Bottom (Base):	3/8" A-Grade plywood with wood veneer	Finished (Exterior):	
	Wall Cabinets: 1/2" Picture Frame recess style.	CARB Compliant: Yes	Yes
Back Panel:	Most Base Cabinets: 1/2" FULL Back (some base cabinets will have a picture frame recessed back)		Hinged To The Right By Default. For Wall Cabine The Face Frame Can Be Flipped. For Base Cabine
Shelves:	3/4 " A-Grade plywood with wood veneer	Door Hinges:	Unhinge The Door, Flip It, Screw Holes On The Opposite Side To Re-Hinge, And Then Fill The Original Holes (Touch Up Kit Can Be Purchased For
Base Cabinet Shelf Depth:	1/2		
	Solid Wood 17mm (close to 3/4") sides, Drawer	Toe Kicks Included w/Base	This)
Drawer Box:	bottom 1/2" plywood, Drawer length 21". Dovetail construction, Natural finish.	Cabinets:	Yes
Drawer Glides:	Undermount, full extension with soft closing feature	Sides Panels Finished:	Yes
Base Corner Supports:	Wood corner brackets with wood I-beam construction	Installation Note:	For this full overlay door style, if a cabinet side is being installed against a wall, a narrow clearance
Overlay:	Full with Butt doors		may be necessary, depending on the decorative hardware that is being used, to make sure the
Hinges:	Concealed 6-way adjustable with Soft Closing Feature		cabinet door opens properly.

Grey Shaker



Shipping Time:	Ships in 3-5 business days	Hinges:	6-way Adjustable, Concealed, European Soft Close Hinges
Style:	Shaker	Cabinet Interior:	UV Coated Natural Interior (Prepped-for-glass cabinets will be finished to match the cabinet fronts)
Face Frame:	3/4" x 1-3/4" Birch	Center Stile:	None (unless listed in the cabinet description)
Door Frame:	3/4" Solid Birch		Metal Clip or Glue & Staple: Cabinets come with
Door Center:	Premium MDF (MDF is used to avoid cracking/warping)	Assembly Method:	Metal Clips (Cleats - not already installed on the cabinets) that can be used to assemble or the
Sides:	1/2" A-Grade Plywood		cabinets can be Glued and Stapled. If Staple & Glued, clips will not be used
Top & Bottom (Wall):	1/2" A-Grade Plywood	Finish:	7 step, acid-catalyzed finish process with a UV coating
Bottom (Base):	1/2" A-Grade Plywood	Toe Kick:	1/2" Plywood
Back Panel:	1/2" A-Grade Plywood Full Back	Installation Rail:	None
Shelves:	Adjustable 3/4" w/Front Edge Banding	Wall Cabinet Bottoms Finished (Exterior):	Yes
Base Cabinet Shelf Depth:	1/2	CARB Compliant:	Yes
Drawer Box:	5/8" solid hardwood, dovetailed drawer box, 5/16" Plywood Drawer Box Bottom, 5-Piece drawer front construction	Door Hinges:	Doors come pre-drilled for the hinges, the face frame has marks where to drill and the customer chooses Right or Left during assembly.
Drawer Glides:	Undermount, Full Extension, Soft Close Glides	Toe Kicks Included w/Base Cabinets:	Yes, but there will be a small gap when two cabinets are side by side, so the TKC (8' toe kick) is needed if cabinets are next to each other.
Base Corner Supports:	3/4" Solid Wood Corner Blocks	Sides Panels Finished:	Yes
Overlay:	Full		

Natural Grey Shaker



Shipping Time:	This finish ships in 5-15 business days	Cabinet Interior:	Matches door finish
Style:	Shaker	Center Stile:	No center stile on cabinetry 24"W to 36"W
Face Frame:	3/4" Solid Birch	Assembly Method:	Steel Clip
Door Frame:	3/4" Solid Maple	Finish:	Waterborne UV Finish
Door Center:	MDF (MDF is used to avoid cracking/warping) with a maple veneer	Toe Kick:	1/2" Plywood
Sides:	1/2" A-Grade plywood with wood veneer	Installation Rail:	1/2" Plywood
Top & Bottom (Wall):	1/2" A-Grade plywood with wood veneer	Wall Cabinet Bottoms	
Bottom (Base):	3/8" A-Grade plywood with wood veneer	Finished (Exterior):	Yes
Back Panel:	1/2" Picture Frame recess style	CARB Compliant:	Yes
Shelves:	3/4 " A-Grade plywood with wood veneer	Door Hinges:	Hinged To The Right By Default. For Wall Cabinets The Face Frame Can Be Flipped. For Base Cabinets Unhinge The Door, Flip It, Screw Holes On The Opposite Side To Re-Hinge, And Then Fill The Original Holes (Touch Up Kit Can Be Purchased For This) Yes
Base Cabinet Shelf Depth:	1/2		
Drawer Box:	Solid Wood 17mm (close to 3/4") sides, Drawer bottom 1/2" plywood, Drawer length 21".		
	Dovetail construction, Natural finish.	Toe Kicks Included w/Base Cabinets:	
Drawer Glides:	Undermount, full extension with soft closing feature	Sides Panels Finished:	Yes
Base Corner Supports:	Wood corner brackets with wood I-beam construction		For this full overlay door style, if a cabinet side is being installed against a wall, a narrow clearance may be necessary, depending on the decorative hardware that is being used, to make sure the cabinet door opens properly.
Overlay:	Full with Butt doors	Installation Note:	
Hinges:	Concealed 6-way adjustable with Soft Closing Feature		

Providence Grey



Shipping Time:	This finish ships in 5-15 business days	Cabinet Interior:	Matches door finish
Style:	Recessed square	Center Stile:	No center stile on cabinetry 24"W to 36"W
Face Frame:	3/4" Solid Eucalyptus Grandis	Assembly Method:	Steel Clip
Door Frame:	3/4" Solid Eucalyptus Grandis	Finish:	Waterborne UV Finish
Door Center:	1/2" Solid Eucalyptus Grandis	Toe Kick:	1/2" Plywood
Sides:	1/2" A-Grade plywood with wood veneer		
Top & Bottom (Wall):	1/2" A-Grade plywood with wood veneer	Installation Rail:	1/2" Plywood
Bottom (Base):	3/8" A-Grade plywood with wood veneer	Wall Cabinet Bottoms Finished (Exterior):	Yes
. ,	Wall Cabinets: 1/2" Picture Frame recess style.	CARB Compliant:	Yes
Back Panel:	Most Base Cabinets: 1/2" FULL Back (some base cabinets will have a picture frame recessed back)		Hinged To The Right By Default. For Wall Cabinets The Face Frame Can Be Flipped. For Base Cabinets Unhinge The Door, Flip It, Screw Holes On The Opposite Side To Re-Hinge, And Then Fill The Original Holes (Touch Up Kit Can Be Purchased For
Shelves:	3/4 " A-Grade plywood with wood veneer		
Base Cabinet Shelf Depth:	1/2		
Drawer Box:	Solid Wood 17mm (close to 3/4") sides, Drawer bottom 1/2" plywood, Drawer length 21". Dovetail construction, Natural finish.	Toe Kicks Included w/Base Cabinets:	This) Yes
Drawer Glides:	Undermount, full extension with soft closing feature	Sides Panels Finished:	Yes
Base Corner Supports:	Wood corner brackets with wood I-beam construction	Installation Note:	For this full overlay door style, if a cabinet side is being installed against a wall, a narrow clearance
Overlay:	Full with Butt doors		may be necessary, depending on the decorative hardware that is being used, to make sure the
Hinges:	Concealed 6-way adjustable with Soft Closing Feature		cabinet door opens properly.

Harvest Oak




Shipping Time:	This finish ships in 5-15 business days	Cabinet Interior:	Matches door finish
Style:	Raised Square (5 piece decor header)	Center Stile:	No center stile on cabinetry 24"W to 36"W
Face Frame:	3/4" Solid Wood	Assembly Method:	Steel Clip
Door Frame:	3/4" Solid Oak	Finish:	Polyurethane Finish
Door Center:	MDF with Oak Veneer (MDF is used to avoid cracking/warping)	Toe Kick:	1/2" Plywood
Sides:	1/2" A-Grade plywood with wood veneer	Installation Rail:	1/2" Plywood
Top & Bottom (Wall):	1/2" A-Grade plywood with wood veneer	Wall Cabinet Bottoms	
Bottom (Base):	1/2" A-Grade plywood with wood veneer	Finished (Exterior):	Yes
Back Panel:	1/2" Picture Frame recess style	CARB Compliant:	Yes
Shelves:	3/4 " A-Grade plywood with wood veneer	Door Hinges:	Hinged To The Right By Default. For Wall Cabinets The Face Frame Can Be Flipped. For Base Cabinets Unhinge The Door, Flip It, Screw Holes On The Opposite Side To Re-Hinge, And Then Fill The Original Holes (Touch Up Kit Can Be Purchased For This)
Base Cabinet Shelf Depth:	1/2		
	Solid Wood 3/5" sides, Drawer bottom 1/2"	_	
Drawer Box:	plywood, Drawer length 21". Rabbet joint construction, Natural Oak finish.	Toe Kicks Included w/Base Cabinets:	Yes
Drawer Glides:	Epoxy coated metal side mount	Sides Panels Finished:	Yes
Base Corner Supports:	Plastic corner brackets	Installation Note:	For this full overlay door style, if a cabinet side is being installed against a wall, a narrow clearance may be necessary, depending on the decorative hardware that is being used, to make sure the cabinet door opens properly.
Overlay:	Full with butt doors		
Hinges:	Concealed 6-way adjustable		

Shaker Honey



Shipping Time:	This finish ships in 5-15 business days	Cabinet Interior:	Matches door finish
Style:	Shaker	Center Stile:	No center stile on cabinetry 24"W to 36"W
Face Frame:	3/4" Solid Birch	Assembly Method:	Steel Clip
Door Frame:	3/4" Solid Birch	Finish:	Waterborne UV Finish from Sherwin Williams
Door Center:	MDF with Birch Veneer (MDF is used to avoid cracking/warping)	Toe Kick:	1/2" Plywood
Sides:	1/2" A-Grade plywood with wood veneer		
Top & Bottom (Wall):	1/2" A-Grade plywood with wood veneer	 Installation Rail: Wall Cabinet Bottoms 	1/2" Plywood
Bottom (Base):	3/8" A-Grade plywood with wood veneer	Finished (Exterior):	Yes
Back Panel:	1/2" Picture Frame recess style	CARB Compliant:	Yes
Shelves:	3/4 " A-Grade plywood with wood veneer	-	Hinged To The Right By Default. For Wall Cabinets The Face Frame Can Be Flipped. For Base Cabinets
Base Cabinet Shelf Depth:	1/2	Door Hinges:	Unhinge The Door, Flip It, Screw Holes On The Opposite Side To Re-Hinge, And Then Fill The
Drawer Box:	Solid Wood 17mm (close to 3/4") sides, Drawer bottom 1/2" plywood, Drawer length 21".	-	Original Holes (Touch Up Kit Can Be Purchased For This)
	Dovetail construction, Natural finish.	Toe Kicks Included w/Base	Yes
Drawer Glides:	Undermount, full extension with soft closing feature	Cabinets: Sides Panels Finished:	Yes
Base Corner Supports:	Wood corner brackets with wood I-beam construction		For this full overlay door style, if a cabinet side is
Overlay:	Full with butt doors	Installation Note:	being installed against a wall, a narrow clearance may be necessary, depending on the decorative
Hinges:	Concealed 6-way adjustable with Soft Closing Feature		hardware that is being used, to make sure the cabinet door opens properly.

Pecan Shaker



Shipping Time:	Ships in 3-5 business days	Hinges:	6-way Adjustable, Concealed European Hinges (sof close upgrade available)
Style:	Shaker	Cabinet Interior:	UV Coated Natural Interior (Prepped-for-glass cabinets will be finished to match the cabinet fronts)
Face Frame:	3/4" x 1-3/4" Birch	Center Stile:	None (unless listed in the cabinet description)
Door Frame:	3/4" Solid Birch, Mortise & Tenon Doors		Metal Clip or Glue & Staple: Cabinets come with
Door Center:	Veneered MDF Center Panel (MDF is used to avoid cracking/warping)	Assembly Method:	Metal Clips (Cleats - not already installed on the cabinets) that can be used to assemble or the
Sides:	1/2" A-Grade Plywood		cabinets can be Glued and Stapled. If Staple & Glued, clips will not be used
Top & Bottom (Wall):	1/2" A-Grade Plywood	Finish:	7 step, acid-catalyzed finish process with a UV coating and brushed glaze
Bottom (Base):	1/2" A-Grade Plywood	Toe Kick:	1/2" Plywood
Back Panel:	1/2" A-Grade Plywood Full Back	Installation Rail:	None
Shelves:	Adjustable 3/4" w/Front Edge Banding	Wall Cabinet Bottoms Finished (Exterior):	Yes
Base Cabinet Shelf Depth:	1/2	CARB Compliant:	Yes
Drawer Box:	5/8" solid hardwood, dovetailed drawer box, 5/16" Plywood Drawer Box Bottom, 5-Piece drawer front construction	Door Hinges:	Doors come pre-drilled for the hinges, the face frame has marks where to drill and the customer chooses Right or Left during assembly.
Drawer Glides:	Undermount, Epoxy Drawer Glides	Toe Kicks Included w/Base Cabinets:	Yes, but the SS-TKC (8' toe kick) is needed for all base cabinets to cover the unfinished sides since
Base Corner Supports:	3/4" Solid Wood Corner Blocks		the included toe kick fits in between the plywood side panels
Overlay:	Full	Sides Panels Finished:	Yes

Glazed Toffee



Shipping Time:	This finish ships in 2-6 weeks (please note that smaller orders may ship out sooner)	Drawer Box:	Full Extension, Undermounted, Soft Close, Steel Concealed Drawer Glides
Wood Species	Maple	Drawer Glides:	Undermount & Soft Close
Face Frame:	3/4" Solid Maple	Wall Cabinet Bottoms Finished (Exterior):	No - Top And Bottom Are Unfinished Plywood
Door Frame:	3/4" Solid Maple	CARB Compliant:	Yes
Door Center:	3/4" Solid Maple	Door Hinges:	Pre-Drilled To The Right - Wall Cabinets Can Be Flipped, Base Cabinets Will Have To Have The
Door Style:	Raised Panel		Hinges Moved To The Opposite Side. Holes Can Be
Overlay:	Full		Filled If Preferred, But They Will Only Be Visible When The Door Is Open.
Side & Top/Bottom:	1/2" Plywood with Maple Veneer	Toe Kicks Included w/Base Cabinets:	Yes
Back Panel:	1/2" Plywood (Sink Base/Vanity Cabinets - except vanity drawer bases - do not have back panels but do have hanging rails)	Sides Panels Finished:	Yes
		Installation Note:	For this full overlay door style, if a cabinet is being
Shelves:	5/8" Plywood		installed against a wall, a 1/2" clearance is recommended between the wall and side of the
Hinges:	Soft Close, 4-6 Way Adjustable European Concealed Metal Hinges		cabinet to allow the door to open properly. Scribe molding can usually be used for very narrow spaces, however, only choose that option if the design doesn't allow for a $1/2$ " clearance.

Regency Spiced Glaze



Shipping Time:	This finish ships in 5-15 business days	Cabinet Interior:	Matches door finish
Style:	Raised Square (5pc recessed drawer header)	Center Stile:	No center stile on cabinetry 24"W to 36"W
Face Frame:	3/4" Solid Birch	Assembly Method:	Steel Clip
Door Frame:	3/4" Solid Birch	Finish:	Polyurethane Finish with Glaze (Except KT)
Door Center:	MDF with Birch Veneer (MDF is used to avoid cracking/warping)	Toe Kick:	1/2" Plywood
Sides:	1/2" A-Grade plywood with wood veneer	Installation Rail:	1/2" Plywood
Top & Bottom (Wall):	1/2" A-Grade plywood with wood veneer	Wall Cabinet Bottoms	1/2 Piywoou
Bottom (Base):	1/2" A-Grade plywood with wood veneer	Finished (Exterior):	Yes
Back Panel:	1/2" Picture Frame recess style	CARB Compliant:	Yes
Shelves:	3/4 " A-Grade plywood with wood veneer	-	Hinged To The Right By Default. For Wall Cabinets The Face Frame Can Be Flipped. For Base Cabinets
Base Cabinet Shelf Depth:	1/2	Door Hinges:	Unhinge The Door, Flip It, Screw Holes On The Opposite Side To Re-Hinge, And Then Fill The
	Solid Wood 3/5" sides, Drawer bottom 1/2"	-	Original Holes (Touch Up Kit Can Be Purchased For This)
Drawer Box:	plywood, Drawer length 21, Dovetail construction, Natural finish.	Toe Kicks Included w/Base Cabinets:	Yes
Drawer Glides:	Epoxy coated metal undermount	Sides Panels Finished:	Yes
Base Corner Supports:	Plastic corner brackets	Installation Note:	For this full overlay door style, if a cabinet side is
Overlay:	Full with Butt doors		being installed against a wall, a narrow clearance may be necessary, depending on the decorative
Hinges:	Concealed 6-way adjustable		hardware that is being used, to make sure the cabinet door opens properly.

Lexington Cinnamon Glaze



Shipping Time:	Ships in 3-7 business days	Hinges:	Soft-close
Style:	Raised	Cabinet Interior:	Clear coated natural maple interior
Face Frame:	3/4" x 1-1/2" Solid Wood	Center Stile:	None
Door Frame:	Solid Maple	Assembly Method:	Nail/Screw/Glue
Door Center:	Solid Maple	Finish:	Oil based finish
Sides:	1/2" Plywood	Toe Kick:	1/2" thick, edge banded
Top & Bottom (Wall):	1/2" Plywood	Installation Rail:	3/4" thick x 1-1/2" wide
Bottom (Base):	1/2" Plywood	CARB Compliant:	Yes
Back Panel:	3" wide x 3/4" thick picture frame back with 1/4" plywood center	Door Hinges:	Doors can be flipped for a left or right assembly
Shelves:	3/4" plywood, adjustable, metal shelf rests	Sides Panels Finished:	Yes
Base Cabinet Shelf Depth:	18"		Scribe needs to be used for a wall cabinet against a wall or deeper cabinet/appliance. For base cabinets leave use at least 3/4" to a 1" filler if base molding is being used, if not, then scribe is sufficient
Drawer Box:	Dovetail drawer boxes, 1/2" thick solid wood side panels	Design Note:	
Drawer Glides:	Full extension, soft closing, undermount glides		
Base Corner Supports:	Metal bracket reinforced corners		
Overlay:	Full		

Cafe Mocha Glaze




Shipping Time:	This finish ships in 2-6 weeks (please note that smaller orders may ship out sooner)	Cabinet Interior:	Natural Maple (Glass Door Cabinets will have matching interiors)
Style:	Raised Panel	Center Stile:	None
Face Frame:	3/4" Solid Maple	Assembly Method:	Staple/Nail/Glue
Door Frame:	3/4" Solid Maple	Finish:	Hand Applied Stain and Glaze
Door Center:	Solid Maple	Toe Kick:	1/2" Solid Maple
Sides:	1/2"Plywood	Installation Rail:	None
Top & Bottom (Wall):	1/2" Plywood	Wall Cabinet Bottoms Finished (Exterior):	No - Top And Bottom Are Unfinished Plywood
Bottom (Base):	1/2" Plywood	CARB Compliant:	Yes
Back Panel:	1/2" Plywood (Sink Base/Vanity Cabinets - except vanity drawer bases - do not have back panels but do have hanging rails)	Door Hinges:	Pre-Drilled To The Right - Wall Cabinets Can Be Flipped, Base Cabinets Will Have To Have The Hinges Moved To The Opposite Side. Holes Can Be
Shelves:	5/8" Thick Plywood, Adjustable with Metal Shelf Rests		Filled If Preferred, But They Will Only Be Visible When The Door Is Open.
Base Cabinet Shelf Depth:	1/2	Toe Kicks Included w/Base Cabinets:	Yes
Drawer Box:	Dovetail, 1/2" Thick Solid Wood Sides, 3/8" Plywood Bottoms	Sides Panels Finished:	Yes
Drawer Glides:	Full Extension, Undermounted, Soft Close, Steel Concealed Drawer Glides		For this full overlay door style, if a cabinet is being installed against a wall, a 1/2" clearance is
Base Corner Supports:	Metal Bracket Reinforcements for Base Cabinets	Installation Note:	recommended between the wall and side of the cabinet to allow the door to open properly. Scribe
Overlay:	Full		molding can usually be used for very narrow spaces,
Hinges:	Soft Close, 4-6 Way Adjustable European Concealed Metal Hinges		however, only choose that option if the design doesn't allow for a 1/2" clearance.

Phoenix Caramel Glaze



Shipping Time:	Ships in 3-7 business days	Hinges:	Soft-close
Style:	Raised	Cabinet Interior:	Clear coated natural maple interior
Face Frame:	3/4" x 1-1/2" Solid Wood	Center Stile:	None
Door Frame:	Solid Maple	Assembly Method:	Nail/Screw/Glue
Door Center:	Solid Maple	Finish:	Oil based finish
Sides:	1/2" Plywood	Toe Kick:	1/2" thick, edge banded
Top & Bottom (Wall):	1/2" Plywood	Installation Rail:	3/4" thick x 1-1/2" wide
Bottom (Base):	1/2" Plywood	CARB Compliant:	Yes
Back Panel:	3" wide x 3/4" thick picture frame back with 1/4" plywood center	Door Hinges:	Doors can be flipped for a left or right assembly
Shelves:	3/4" plywood, adjustable, metal shelf rests	Sides Panels Finished:	Yes
Base Cabinet Shelf Depth:	18"		Scribe needs to be used for a wall cabinet against a wall or deeper cabinet/appliance. For base cabinets,
Drawer Box:	Dovetail drawer boxes, 1/2" thick solid wood side panels	Design Note:	leave use at least 3/4" to a 1" filler if base molding is being used, if not, then scribe is sufficient
Drawer Glides:	Full extension, soft closing, undermount glides		
Base Corner Supports:	Metal bracket reinforced corners		
Overlay:	Full		

Nutmeg Twist



Shipping Time:	This finish ships in 5-15 business days	Cabinet Interior:	Matches door finish
Style:	Raised Square	Center Stile:	No center stile on cabinetry 24"W to 36"W
Face Frame:	3/4" Solid Birch	Assembly Method:	Steel Clip
Door Frame:	3/4" Solid Birch	- Finish:	Waterborne UV Finish from Sherwin Williams with
Door Center:	Solid Birch		Glaze
Sides:	1/2" A-Grade plywood with wood veneer	Toe Kick:	1/2" Plywood
Top & Bottom (Wall):	1/2" A-Grade plywood with wood veneer	Installation Rail:	1/2" Plywood
Bottom (Base):	3/8" A-Grade plywood with wood veneer	Wall Cabinet Bottoms Finished (Exterior):	Yes
Back Panel:	1/2" Picture Frame recess style	CARB Compliant:	Yes
Shelves:	3/4 " A-Grade plywood with wood veneer	-	Hinged To The Right By Default. For Wall Cabinets The Face Frame Can Be Flipped. For Base Cabinets Unhinge The Door, Flip It, Screw Holes On The Opposite Side To Re-Hinge, And Then Fill The
Base Cabinet Shelf Depth:	1/2	Door Hinges:	
Drawer Box:	Solid Wood 17mm (close to 3/4") sides, Drawer bottom 1/2" plywood, Drawer length 21".		Original Holes (Touch Up Kit Can Be Purchased For This)
	Dovetail construction, Natural finish.	Toe Kicks Included w/Base	Yes
Drawer Glides:	Undermount, full extension with soft closing feature	Cabinets: Sides Panels Finished:	Yes
Base Corner Supports:	Wood corner brackets with wood I-beam construction		For this full overlay door style, if a cabinet side is
Overlay:	Full with Butt doors	Installation Note:	being installed against a wall, a narrow clearance may be necessary, depending on the decorative
Hinges:	Concealed 6-way adjustable with Soft Closing Feature	_	hardware that is being used, to make sure the cabinet door opens properly.

Newberry Merlot



Shipping Time:	This finish ships in 5-15 business days	Cabinet Interior:	Matches door finish
Style:	Raised Square	Center Stile:	No center stile on cabinetry 24"W to 36"W
Face Frame:	3/4" Solid Birch	Assembly Method:	Steel Clip
Door Frame:	3/4" Solid Birch	Finish:	Waterborne UV Finish from Sherwin Williams with
Door Center:	Solid Birch	– Toe Kick:	Glaze
Sides:	1/2" A-Grade plywood with wood veneer		1/2" Plywood
Top & Bottom (Wall):	1/2" A-Grade plywood with wood veneer	Installation Rail:	1/2" Plywood
Bottom (Base):	1/2" A-Grade plywood with wood veneer	Wall Cabinet Bottoms Finished (Exterior):	Yes
Back Panel:	Full back on bases (3/4" plywood)	CARB Compliant:	Yes
Shelves:	3/4 " A-Grade plywood with wood veneer	Door Hinges:	Hinged To The Right By Default. For Wall Cabinets The Face Frame Can Be Flipped. For Base Cabinets Unhinge The Door, Flip It, Screw Holes On The Opposite Side To Re-Hinge, And Then Fill The
Base Cabinet Shelf Depth:	1/2		
Drawer Box:	Solid Wood 17mm (close to 3/4") sides, Drawer bottom 1/2" plywood, Drawer length 21".		Original Holes (Touch Up Kit Can Be Purchased For This)
Drawer Box.	Dovetail construction, Natural finish.	Toe Kicks Included w/Base	Yes
Drawer Glides:	Undermount, full extension with soft closing feature	Cabinets: Sides Panels Finished:	Yes
Base Corner Supports:	Wood corner brackets with wood I-beam construction		For this full overlay door style, if a cabinet side is
Overlay:	Full with butt doors	Installation Note:	being installed against a wall, a narrow clearance may be necessary, depending on the decorative
Hinges:	Concealed 6-way adjustable with Soft Closing Feature		hardware that is being used, to make sure the cabinet door opens properly.

Cayenne Cognac



Shipping Time:	This finish ships in 2-6 weeks (please note that smaller orders may ship out sooner)	Cabinet Interior:	Natural Maple (Glass Door Cabinets will have matching interiors)
Style:	Raised Panel	Center Stile:	None
Face Frame:	3/4" Solid Maple	Assembly Method:	Staple/Nail/Glue
Door Frame:	3/4" Solid Maple	Finish:	Hand Applied Stain and Glaze
Door Center:	Solid Maple	Toe Kick:	1/2" Solid Maple
Sides:	1/2"Plywood	Installation Rail:	None
Top & Bottom (Wall):	1/2" Plywood	Wall Cabinet Bottoms Finished (Exterior):	No - Top And Bottom Are Unfinished Plywood
Bottom (Base):	1/2" Plywood	CARB Compliant:	Yes
Back Panel:	1/2" Plywood (Sink Base/Vanity Cabinets - except vanity drawer bases - do not have back panels but do have hanging rails)	Door Hinges:	Pre-Drilled To The Right - Wall Cabinets Can Be Flipped, Base Cabinets Will Have To Have The Hinges Moved To The Opposite Side. Holes Can B
Shelves:	5/8" Thick Plywood, Adjustable with Metal Shelf Rests		Filled If Preferred, But They Will Only Be Visible When The Door Is Open.
Base Cabinet Shelf Depth:	1/2	Toe Kicks Included w/Base Cabinets:	Yes
Drawer Box:	Dovetail, 1/2" Thick Solid Wood Sides, 3/8" Plywood Bottoms	Sides Panels Finished:	Yes
Drawer Glides:	Full Extension, Undermounted, Soft Close, Steel Concealed Drawer Glides		For this full overlay door style, if a cabinet is being installed against a wall, a 1/2" clearance is
Base Corner Supports:	Metal Bracket Reinforcements for Base Cabinets	Installation Note:	recommended between the wall and side of the cabinet to allow the door to open properly. Scribe
Overlay:	Full		molding can usually be used for very narrow spaces,
Hinges:	Soft Close, 4-6 Way Adjustable European Concealed Metal Hinges		however, only choose that option if the design doesn't allow for a 1/2" clearance.

Regency Pomegranate Glaze



Shipping Time:	This finish ships in 5-15 business days	Cabinet Interior:	Matches door finish
Style:	Raised Square (5pc recessed drawer header)	Center Stile:	No center stile on cabinetry 24"W to 36"W
Face Frame:	3/4" Solid Birch	Assembly Method:	Steel Clip
Door Frame:	3/4" Solid Birch	Finish:	Polyurethane Finish with Glaze (Except KT)
Door Center:	MDF with Birch Veneer (MDF is used to avoid cracking/warping)	Toe Kick:	1/2" Plywood
Sides:	1/2" A-Grade plywood with wood veneer	Installation Daily	1/2" Drawood
Top & Bottom (Wall):	1/2" A-Grade plywood with wood veneer	Installation Rail: Wall Cabinet Bottoms	1/2" Plywood
Bottom (Base):	1/2" A-Grade plywood with wood veneer	Finished (Exterior):	Yes
Back Panel:	1/2" Picture Frame recess style	CARB Compliant:	Yes
Shelves:	3/4 " A-Grade plywood with wood veneer	Door Hinges:	Hinged To The Right By Default. For Wall Cabinet The Face Frame Can Be Flipped. For Base Cabine
Base Cabinet Shelf Depth:	1/2		Unhinge The Door, Flip It, Screw Holes On The Opposite Side To Re-Hinge, And Then Fill The
	Solid Wood 3/5" sides, Drawer bottom 1/2"		Original Holes (Touch Up Kit Can Be Purchased For This)
Drawer Box:	plywood, Drawer length 21, Dovetail construction, Natural finish.	Toe Kicks Included w/Base Cabinets:	Yes
Drawer Glides:	Epoxy coated metal undermount	Sides Panels Finished:	Yes
Base Corner Supports:	Plastic corner brackets		For this full overlay door style, if a cabinet side is
Overlay:	Full with Butt doors	Installation Note:	being installed against a wall, a narrow clearance may be necessary, depending on the decorative
Hinges:	Concealed 6-way adjustable		hardware that is being used, to make sure the cabinet door opens properly.

Brantley Chocolate Glaze



Shipping Time:	Ships in 3-5 business days	Hinges:	6-way Adjustable, Concealed, European Soft Close Hinges
Style:	Recessed Panel	Cabinet Interior:	UV Coated Natural Interior (Prepped-for-glass cabinets will be finished to match the cabinet
Face Frame:	3/4" x 1-3/4" Birch	Center Stile:	fronts) None (unless listed in the cabinet description)
Door Frame:	3/4" Solid Birch, Mitered Doors		Metal Clip or Glue & Staple: Cabinets come with
Door Center:	Veneered MDF (MDF is used to avoid cracking/warping)	Assembly Method:	Metal Clips (Cleats - not already installed on the cabinets) that can be used to assemble or the
Sides:	1/2" A-Grade Plywood		cabinets can be Glued and Stapled. If Staple & Glued, clips will not be used
Top & Bottom (Wall):	1/2" A-Grade Plywood	Finish:	7 step, acid-catalyzed finish process with a UV coating and brushed glaze
Bottom (Base):	1/2" A-Grade Plywood	Toe Kick:	1/2" Plywood
Back Panel:	1/2" Plywood Full Back	Installation Rail:	None
Shelves:	Adjustable 3/4" w/Front Edge Banding	Wall Cabinet Bottoms Finished (Exterior):	Yes
Base Cabinet Shelf Depth:	1/2	CARB Compliant:	Yes
Drawer Box:	5/8" solid hardwood, dovetailed drawer box, 5/16" Plywood Drawer Box Bottom, 5-Piece drawer front construction	Door Hinges:	Doors come pre-drilled for the hinges, the face frame has marks where to drill and the customer chooses Right or Left during assembly.
Drawer Glides:	Undermount, Full Extension, Soft Close Glides	Toe Kicks Included w/Base Cabinets:	Yes, but there will be a small gap when two cabinets are side by side, so the TKC (8' toe kick) is needed if cabinets are next to each other.
Base Corner Supports:	3/4" Solid Wood Corner Blocks	Sides Panels Finished:	Yes
Overlay:	Full		



Cambridge Saddle Glaze

Shipping Time:	Ships in 3-5 business days	Hinges:	6-way Adjustable, Concealed, European Soft Close Hinges
Style:	Raised Square	Cabinet Interior:	UV Coated Natural Interior (Prepped-for-glass cabinets will be finished to match the cabinet fronts)
Face Frame:	3/4" x 1-3/4" Birch	Center Stile:	fronts) None (unless listed in the cabinet description)
Door Frame:	3/4" Solid Birch, Mitered Doors		Metal Clip or Glue & Staple: Cabinets come with
Door Center:	Solid Birch	Assembly Method:	Metal Clips (Cleats - not already installed on the cabinets) that can be used to assemble or the cabinets of the Clean defined of Starle 2
Sides:	1/2" A-Grade Plywood		cabinets can be Glued and Stapled. If Staple & Glued, clips will not be used
Top & Bottom (Wall):	1/2" A-Grade Plywood	Finish:	7 step, acid-catalyzed finish process with a UV coating and brushed glaze
Bottom (Base):	1/2" A-Grade Plywood	Toe Kick:	1/2" Plywood
Back Panel:	1/2" A-Grade Plywood Full Back	Installation Rail:	None
Shelves:	Adjustable 3/4" w/Front Edge Banding	Wall Cabinet Bottoms Finished (Exterior):	Yes
Base Cabinet Shelf Depth:	1/2	CARB Compliant:	Yes
Drawer Box:	5/8" solid hardwood, dovetailed drawer box, 5/16" Plywood Drawer Box Bottom, 5-Piece drawer front construction	Door Hinges:	Doors come pre-drilled for the hinges, the face frame has marks where to drill and the customer chooses Right or Left during assembly.
Drawer Glides:	Undermount, Full Extension, Soft Close Glides	Toe Kicks Included w/Base Cabinets:	Yes, but there will be a small gap when two cabinets are side by side, so the TKC (8' toe kick) is needed if cabinets are next to each other.
Base Corner Supports:	3/4" Solid Wood Corner Blocks	Sides Panels Finished:	Yes
Overlay:	Full		



Signature Chocolate

Shipping Time:	This finish ships in 5-15 business days	Cabinet Interior:	Matches door finish
Style:	Raised Square	Center Stile:	No center stile on cabinetry 24"W to 36"W
Face Frame:	3/4" Solid Birch	Assembly Method:	Steel Clip
Door Frame:	3/4" Solid Birch	Finish:	Waterborne UV Finish from Sherwin Williams with Glaze
Door Center:	Solid Birch		
Sides:	1/2" A-Grade plywood with wood veneer	Toe Kick:	1/2" Plywood
Sides.	1/2 A-Grade prywood with wood veneer	Installation Rail:	1/2" Plywood
Top & Bottom (Wall):	1/2" A-Grade plywood with wood veneer	Wall Cabinet Bottoms	
Bottom (Base):	3/8" A-Grade plywood with wood veneer	Finished (Exterior):	Yes
Back Panel:	1/2" Picture Frame recess style	CARB Compliant:	Yes
Shelves:	3/4 " A-Grade plywood with wood veneer	-	Hinged To The Right By Default. For Wall Cabinets The Face Frame Can Be Flipped. For Base Cabinets Unhinge The Door, Flip It, Screw Holes On The Opposite Side To Re-Hinge, And Then Fill The
Base Cabinet Shelf Depth:	1/2	Door Hinges:	
Drawer Box:	Solid Wood 17mm (close to 3/4") sides, Drawer bottom 1/2" plywood, Drawer length 21".		Original Holes (Touch Up Kit Can Be Purchased For This)
	Dovetail construction, Natural finish.	Toe Kicks Included w/Base	Yes
Drawer Glides:	Undermount, full extension with soft closing feature	Cabinets: Sides Panels Finished:	Yes
Base Corner Supports:	Wood corner brackets with wood I-beam construction	Sides Panels Finished:	103



 Overlay:
 Full with Butt doors

 Hinges:
 Concealed 6-way adjustable with Soft Closing Feature

Installation Note:

For this full overlay door style, if a cabinet side is being installed against a wall, a narrow clearance may be necessary, depending on the decorative hardware that is being used, to make sure the cabinet door opens properly.

Regency Espresso

Shipping Time:	This finish ships in 5-15 business days	Cabinet Interior:	Matches door finish
Style:	Raised Square (5pc recessed drawer header)	Center Stile:	No center stile on cabinetry 24"W to 36"W
Face Frame:	3/4" Solid Birch	Assembly Method:	Steel Clip
Door Frame:	3/4" Solid Birch	Finish:	Polyurethane Finish with Glaze (Except KT)
Door Center:	MDF with Birch Veneer (MDF is used to avoid cracking/warping)	Toe Kick:	1/2" Plywood
Sides:	1/2" A-Grade plywood with wood veneer	Installation Rail:	1/2" Plywood
Top & Bottom (Wall):	1/2" A-Grade plywood with wood veneer	Wall Cabinet Bottoms	
Bottom (Base):	1/2" A-Grade plywood with wood veneer	Finished (Exterior):	Yes
Back Panel:	1/2" Picture Frame recess style	CARB Compliant:	Yes
Shelves:	3/4 " A-Grade plywood with wood veneer	Door Hinges:	Hinged To The Right By Default. For Wall Cabinets The Face Frame Can Be Flipped. For Base Cabinets
Base Cabinet Shelf Depth:	1/2		Unhinge The Door, Flip It, Screw Holes On The Opposite Side To Re-Hinge, And Then Fill The
Drawer Box:	Solid Wood 3/5" sides, Drawer bottom 1/2" plywood, Drawer length 21, Dovetail construction, Natural finish.		Original Holes (Touch Up Kit Can Be Purchased Fo This)



Drawer Glides:	Epoxy coated metal undermount	Toe Kicks Included w/Base Cabinets:	Yes
Base Corner Supports:	Plastic corner brackets	Sides Panels Finished:	Yes
Overlay:	Full with Butt doors		For this full overlay door style, if a cabinet side is
Hinges:	Concealed 6-way adjustable	Installation Note:	being installed against a wall, a narrow clearance may be necessary, depending on the decorative hardware that is being used, to make sure the

Coffee Shaker

cabinet door opens properly.

Shipping Time:	Ships in 3-5 business days	Hinges:	6-way Adjustable, Concealed, European Soft Close Hinges
Style:	Shaker	Cabinet Interior:	UV Coated Natural Interior (Prepped-for-glass cabinets will be finished to match the cabinet
Face Frame:	3/4" x 1-3/4" Birch		fronts)
Door Frame:	3/4" Solid Birch	Center Stile:	None (unless listed in the cabinet description)
	-,		Metal Clip or Glue & Staple: Cabinets come with Metal Clips (Cleats - not already installed on the
Door Center:	Solid Birch	Assembly Method:	cabinets) that can be used to assemble or the
Sides:	1/2" A-Grade Plywood		cabinets can be Glued and Stapled. If Staple & Glued, clips will not be used
Top & Bottom (Wall):	1/2" A-Grade Plywood	Finish:	7 step, acid-catalyzed finish process with a UV coating
Bottom (Base):	1/2" A-Grade Plywood	Toe Kick:	1/2" Plywood
Back Panel:	1/2" A-Grade Plywood Full Back	Installation Rail:	None
Shelves:	Adjustable 3/4" w/Front Edge Banding	Wall Cabinet Bottoms Finished (Exterior):	Yes



Base Cabinet Shelf Depth:	1/2	CARB Compliant:	Yes
Drawer Box:	5/8" solid hardwood, dovetailed drawer box, 5/16" Plywood Drawer Box Bottom, 5-Piece drawer front construction	Door Hinges:	Doors come pre-drilled for the hinges, the face frame has marks where to drill and the customer chooses Right or Left during assembly.
Drawer Glides:	Undermount, Full Extension, Soft Close Glides	Toe Kicks Included w/Base Cabinets:	Yes, but there will be a small gap when two cabinets are side by side, so the TKC (8' toe kick) is needed if
Base Corner Supports:	3/4" Solid Wood Corner Blocks	- Sides Panels Finished:	cabinets are next to each other. Yes
Overlay:	Full	Sides Pariers Fillistieu.	Tes

Dark Chocolate Shaker

Shipping Time:	Ships in 3-5 business days	Hinges:	6-way Adjustable, Concealed, European Soft Close Hinges
Style:	Shaker	Cabinet Interior:	UV Coated Natural Interior (Prepped-for-glass cabinets will be finished to match the cabinet
Face Frame:	3/4" x 1-3/4" Birch	— Center Stile:	fronts) None (unless listed in the cabinet description)
Door Frame:	3/4" Solid Birch, Mortise & Tenon Doors	Assembly Method:	Metal Clip or Glue & Staple: Cabinets come with
Door Center:	Veneered MDF Center Panel (MDF is used to avoid cracking/warping)		Metal Clips (Cleats - not already installed on the cabinets) that can be used to assemble or the
Sides:	1/2" A-Grade Plywood		cabinets can be Glued and Stapled. If Staple & Glued, clips will not be used
Top & Bottom (Wall):	1/2" A-Grade Plywood	Finish:	7 step, acid-catalyzed finish process with a UV coating and brushed glaze
Bottom (Base):	1/2" A-Grade Plywood	Toe Kick:	1/2" Plywood
Back Panel:	1/2" A-Grade Plywood Full Back	Installation Rail:	None




Shelves:	Adjustable 3/4" w/Front Edge Banding	Wall Cabinet Bottoms Finished (Exterior):	Yes
Base Cabinet Shelf Depth:	1/2	CARB Compliant:	Yes
Drawer Box:	5/8" solid hardwood, dovetailed drawer box, 5/16" Plywood Drawer Box Bottom, 5-Piece drawer front construction	Door Hinges:	Doors come pre-drilled for the hinges, the face frame has marks where to drill and the customer chooses Right or Left during assembly.
Drawer Glides:	Undermount, Epoxy Drawer Glides	Toe Kicks Included w/Base Cabinets:	Yes, but the SM-TKC (8' toe kick) is needed for all base cabinets to cover the unfinished sides since
Base Corner Supports:	3/4" Solid Wood Corner Blocks		the included toe kick fits in between the plywood side panels
Overlay:	Full	Sides Panels Finished:	Yes

Brazilian Shaker

Shipping Time:	This finish ships in 5-15 business days	Cabinet Interior:	Matches door finish
Style:	Shaker	Center Stile:	No center stile on cabinetry 24"W to 36"W
Face Frame:	3/4" Solid Birch	Assembly Method:	Steel Clip
Door Frame:	3/4" Solid Birch	Finish:	Waterborne UV Finish from Sherwin Williams
Door Center:	MDF with Birch Veneer (MDF is used to avoid cracking/warping)	Toe Kick:	1/2" Plywood
Sides:	1/2" A-Grade plywood with wood veneer	– Installation Rail:	1/2" Plywood
Top & Bottom (Wall):	1/2" A-Grade plywood with wood veneer	Wall Cabinet Bottoms	
Bottom (Base):	3/8" A-Grade plywood with wood veneer	Finished (Exterior):	Yes
Back Panel:	1/2" Picture Frame recess style	CARB Compliant:	Yes

Shelves:	3/4 " A-Grade plywood with wood veneer	Door Hinges:	Hinged To The Right By Default. For Wall Cabinets The Face Frame Can Be Flipped. For Base Cabinets
Base Cabinet Shelf Depth:	1/2		Unhinge The Door, Flip It, Screw Holes On The Opposite Side To Re-Hinge, And Then Fill The
Drawer Box:	Solid Wood 17mm (close to 3/4") sides, Drawer bottom 1/2" plywood, Drawer length 21".		Original Holes (Touch Up Kit Can Be Purchased For This)
	Dovetail construction, Natural finish.	Toe Kicks Included w/Base Cabinets: Sides Panels Finished: Installation Note:	Yes Yes
Drawer Glides:	Undermount, full extension with soft closing feature		
Base Corner Supports:	Wood corner brackets with wood I-beam		
	construction		For this full overlay door style, if a cabinet side is
Overlay:	Full with butt doors		being installed against a wall, a narrow clearance may be necessary, depending on the decorative
Hinges:	Concealed 6-way adjustable with Soft Closing Feature		hardware that is being used, to make sure the cabinet door opens properly.

Southport Espresso Shaker



Shipping Time:	Ships in 3-7 business days	Hinges:	Soft-close
Style:	Shaker	Cabinet Interior:	Clear coated natural maple interior
Face Frame:	3/4" x 1-1/2" Solid Wood	Center Stile:	None
Door Frame:	Solid Maple	Assembly Method:	Nail/Screw/Glue
Door Center:	Solid Maple	Finish:	Oil based finish
Sides:	1/2" Plywood	Toe Kick:	1/2" thick, edge banded



Top & Bottom (Wall):	1/2" Plywood	Installation Rail:	3/4" thick x 1-1/2" wide
Bottom (Base):	1/2" Plywood	CARB Compliant:	Yes
Back Panel:	3" wide x 3/4" thick picture frame back with 1/4" plywood center	Door Hinges:	Doors can be flipped for a left or right assembly
Shelves:	3/4" plywood, adjustable, metal shelf rests	Sides Panels Finished:	Yes
Base Cabinet Shelf Depth:	18"	Design Note:	Scribe needs to be used for a wall cabinet against a wall or deeper cabinet/appliance. For base cabinets, leave use at least 3/4" to a 1" filler if base molding is being used, if not, then scribe is sufficient
Drawer Box:	Dovetail drawer boxes, 1/2" thick solid wood side panels	Design Note.	
Drawer Glides:	Full extension, soft closing, undermount glides		
Base Corner Supports:	Metal bracket reinforced corners		
Overlay:	Full		

Espresso Bean

Shipping Time:	This finish ships in 2-6 weeks (please note that smaller orders may ship out sooner)	Cabinet Interior:	Natural Maple (Glass Door Cabinets will have matching interiors)
Style:	Flat Panel with Decorative Groove	Center Stile:	None
Face Frame:	3/4" Solid Maple	Assembly Method:	Staple/Nail/Glue
Door Frame:	3/4" Solid Maple	Finish:	Hand Applied Stain and Glaze
Door Center:	Solid Maple	Toe Kick:	1/2" Solid Maple

Sides:	1/2"Plywood	Installation Rail:	None
Top & Bottom (Wall):	1/2" Plywood	Wall Cabinet Bottoms Finished (Exterior):	No - Top And Bottom Are Unfinished Plywood
Bottom (Base):	1/2" Plywood	CARB Compliant:	Yes
Back Panel: Shelves:	 1/2" Plywood (Sink Base/Vanity Cabinets - except vanity drawer bases - do not have back panels but do have hanging rails) 5/8" Thick Plywood, Adjustable with Metal Shelf Rests 	Door Hinges:	Pre-Drilled To The Right - Wall Cabinets Can Be Flipped, Base Cabinets Will Have To Have The Hinges Moved To The Opposite Side. Holes Can Be Filled If Preferred, But They Will Only Be Visible When The Door Is Open.
Base Cabinet Shelf Depth:	1/2	Toe Kicks Included w/Base Cabinets:	Yes
Drawer Box:	Dovetail, 1/2" Thick Solid Wood Sides, 3/8" Plywood Bottoms	Sides Panels Finished:	Yes
Drawer Glides:	Full Extension, Undermounted, Soft Close, Steel Concealed Drawer Glides	Installation Note:	For this full overlay door style, if a cabinet is being installed against a wall, a 1/2" clearance is recommended between the wall and side of the cabinet to allow the door to open properly. Scribe molding can usually be used for very narrow spaces, however, only choose that option if the design doesn't allow for a 1/2" clearance.
Base Corner Supports:	Metal Bracket Reinforcements for Base Cabinets		
Overlay:	Full		
Hinges:	Soft Close, 4-6 Way Adjustable European Concealed Metal Hinges		