PMC

n day.

Fauity

Global Equity Fixed Weights (50:50) Index Fund (charges included)




Unit-Linked Life Insurance Reported in GBP

FUND AIM

The investment objective of the fund is to provide diversified exposure to the UK and overseas equity markets. The fund will invest 50% in the UK and 50% overseas. The fund's overseas asset distribution is fixed with 17.5% in North America, 17.5% in Europe (ex UK), 8.75% in Japan and 6.25% in Asia Pacific (ex Japan).

RISK AND REWARD PROFILE



The summary risk indicator is a guide to the level of risk of this product compared to other products. It shows how likely it is that the product will lose money because of movements in the markets or because we are not able to pay you.

The risk indicator assumes you keep the product for 5 years. The actual risk can vary significantly if you cash in at an early stage and you may get back less.

For more information, please refer to the Key Risks section on page 3.

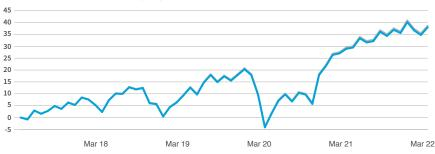
WHO ISTHIS FUND FOR?

- The members of UK registered defined benefit or defined contribution occupational pension schemes.
- Although investors can take their money out at any time, the recommended minimum holding period is 5 years.

FUND FACTS

Fund size	Base currency	Benchmark
£104.5m	GBP	Composite (see note)
Launch date	Domicile	
Dec 2001	United Kingdom	

PERFORMANCE (%)



	YTD	3m	6m	1у	Зу	5у
■ Fund	-1.59	-1.59	2.68	11.11	8.83	7.11
■ Benchmark	-1.59	-1.59	2.71	11.20	8.92	7.20
Relative	0.00	0.00	-0.03	-0.09	-0.09	-0.09

ANNUAL PERFORMANCE (%)

12 months to 31 March	2022	2021	2020	2019	2018
Fund	11.11	32.31	-12.33	6.87	2.33
Benchmark	11.20	32.52	-12.32	6.97	2.43
Relative	-0.09	-0.21	-0.01	-0.10	-0.10

All performance periods over a year will be annualised. Source: LGIM. Performance based on daily close mid-market prices after the deduction of our standard investment management fees, which may or may not be the same for your scheme. Please refer to your scheme literature, or to your scheme administrator, for the fee rate that applies to your scheme. **Past performance is not a guide to the future.**

FUND CHARACTERISTICS

The fund achieves its objectives by investing in a range of LGIM index tracking funds. The underlying funds employ an index tracking strategy, aiming to replicate the performance of their individual benchmarks. We follow a pragmatic approach to managing index funds, either investing directly in the securities of that index, or indirectly through other LGIM funds. The funds may also hold index and single stock futures for efficient portfolio management.

Benchmark note

Composite of 50/50 distribution between UK and overseas



PORTFOLIO BREAKDOWN


All data source LGIM unless otherwise stated. Totals may not sum due to rounding. In order to minimise transaction costs, the Fund will not always own all the assets that constitute the index and on occasion it will own assets that are not in the index. The number of fund holdings can differ from the index due to corporate events and proxy holdings.



SECTOR (%)

■ Consumer Non-cyclical	26.1
■ Communications & Tech	13.6
■ Consumer Cyclical	12.1
■ Industrials	8.5
■ Banks (Equity)	7.7
Commodities	7.2
Financial Services (Equity)	7.1
Energy	6.7
■ Insurance (Equity)	4.1
Other	6.9







TOP 10 HOLDINGS (%)

Shell	3.3
AstraZeneca	3.1
HSBC Holdings	2.2
Diageo	1.8
Unilever	1.8
GlaxoSmithKline	1.7
British American Tobacco	1.5
BP	1.5
Rio Tinto	1.4
Glencore	1.3

REGION (%)

UK	49.9
Europe (ex UK)	17.6
North America	17.5
Japan	8.7
Asia Pac ex Japan	6.3

INDEX FUND MANAGEMENTTEAM

Celebrating 25+
Years

The Index Fund Management team comprises 25 fund managers, supported by two analysts. Management oversight is provided by the Global Head of Index Funds. The team has average industry experience of 15 years, of which seven years has been at LGIM, and is focused on achieving the equally important objectives of close tracking and maximising returns.

KEY RISKS

- The value of an investment and any income taken from it is not guaranteed and can go down as well as up; you may not get back the amount you originally invested
- The return from your investment is not guaranteed and therefore you may receive a lower or higher return than you anticipated. There will be a variation in performance between funds with similar objectives due to the different assets selected.
- PMC's charges and associated transaction costs are subject to change, with notice for the former and without notice for the latter. Charges and transactions costs deducted from the policy reduce your potential for capital growth in the future
- Tax rules and the treatment of income and capital gains could change in the future and may be applied retrospectively.
- Inflation reduces the purchasing power of money over time as the cost of purchasing goods and services increases. If the rate of inflation exceeds the rate of return on your portfolio, it will erode the value of your portfolio and its investments in real terms.
- In extreme market conditions it may be difficult to realise assets held for a fund and it may not be possible to redeem units at short notice. We may have to delay acting on your instructions to sell or the price at which you cancel the units may be lower than you anticipated.
- The value of a fund's assets may be affected by uncertainties such as
 international political developments, market sentiment, economic conditions,
 changes in government policies, restrictions on foreign investment and currency
 repatriation, currency fluctuations and other developments in the laws and
 regulations of countries in which investment may be made.
- PMC seeks to mitigate counterparty risk wherever possible on behalf of its
 policyholders through a variety of measures which include: each fund's noncash assets being held with independent custodians, sweeping cash (where
 appropriate) overnight into the LGIM's range of Liquidity funds (above a
 deminimus level), using the delivery versus payment system when settling
 transactions and the use of central clearing for exchange traded derivatives and
 forward foreign exchange transactions. However, in the event of the failure of a
 counterparty, custodian or issuer there is a residual risk that a fund may suffer
 asset losses which are unrecoverable.

For more information, please refer to the Description of Funds &



SPOTLIGHT ON LEGAL & GENERAL INVESTMENT MANAGEMENT

We are one of Europe's largest asset managers and a major global investor, with assets under management of £1,421.5 billion (as at 31 December 2021). We work with a wide range of global clients, including pension schemes, sovereign wealth funds, fund distributors and retail investors.

Source: LGIM internal data as at 31 December 2021. The AUM disclosed aggregates the assets managed by LGIM in the UK, LGIMA in the US and LGIM Asia in Hong Kong. The AUM includes the value of securities and derivatives positions.

TO FIND OUT MORE

This factsheet has been produced to provide you with fund information and is not designed to provide advice on the suitability of an investment for your personal financial situation. It should be read in conjunction with your pension scheme particulars.

If you have any questions regarding its contents, please speak to the scheme administrator, trustees or your financial advisor.

Important information

Copyright © 2022 Legal & General. This document is subject to copyright. Any unauthorised use is strictly prohibited. All rights are reserved. Issued by Legal and General Assurance (Pensions Management) Limited ("PMC") which is a life insurance company and manages this investment using an insurance policy notionally divided into a number of Funds. Registered in England and Wales No. 01006112. Registered Office: One Coleman Street, London, EC2R 5AA. Authorised by the Prudential Regulation Authority and Regulated by the Financial Conduct Authority and the Prudential Regulation Authority No. 202202. Legal & General Investment Management Limited has been appointed as the discretionary investment manager for this Fund, it is authorised and regulated by the Financial Conduct Authority No. 119272. All features described in this factsheet are those current at the time of publication and may be changed in the future. Nothing in this factsheet should be construed as advice and it is therefore not a recommendation to buy or sell securities. If in doubt about the suitability of this product, you should seek professional advice. Copies of the Key Features Document, Descriptions of Funds and associated policy documents are available free of charge on request. This document is only directed at investors resident in jurisdictions where our funds are registered for sale. It is not an offer or invitation to persons outside of those jurisdictions. We reserve the right to reject any applications from outside of such jurisdictions.

Source: Unless otherwise indicated all data contained in this factsheet is sourced from Legal & General Investment Management Limited. Where this document contains third party data ("Third Party Data"), we cannot guarantee the accuracy, completeness or reliability of such Third Party Data and accept no responsibility or liability whatsoever in respect of such Third Party Data.

Internal Fund Code: CP