# Study Report: Access to Membership in the Tamil Nadu Unorganised Workers Welfare Boards by Unorganised Workers in Homeless Situations

November 2022

Information & Resource Centre for the Deprived Urban Communities (IRCDUC)



### **Research Team**

- $\bullet$ IRCDUC
- Amrutha M Loyola College, Chennai
- Bernard Stalin Loyola College, Chennai
- Dhivya Bharathi S Stella Maris College, Chennai ullet
- Jenanie S R Madras School of Social Work, Chennai
- Nivetha B Madras School of Social Work, Chennai
- Swetha S Stella Maris College, Chennai

Dilip Kumar A - Field Investigator, IRCDUC, with support from the research team of

## Methodology Adopted

- homeless situations are in Zone 5.
- IRCDUC in consultation with experts working on labour issues
- sensitive approach during the study process
- Simple random sampling research methodology was adopted
- Google forms was used for data collection process lacksquare
- The data was validated by the research team of IRCDUC

• Zone 5 was selected as the area of study as the Socio-economic and demographic survey of the homeless in Chennai conducted by Greater Chennai Corporation reveals that of the 9,087 homeless population identified in the city 3,211 persons (35%) in

• The tool was designed based on the desk research conducted by the research team of

• The volunteers were provided with training on the tools and the need for adopting a



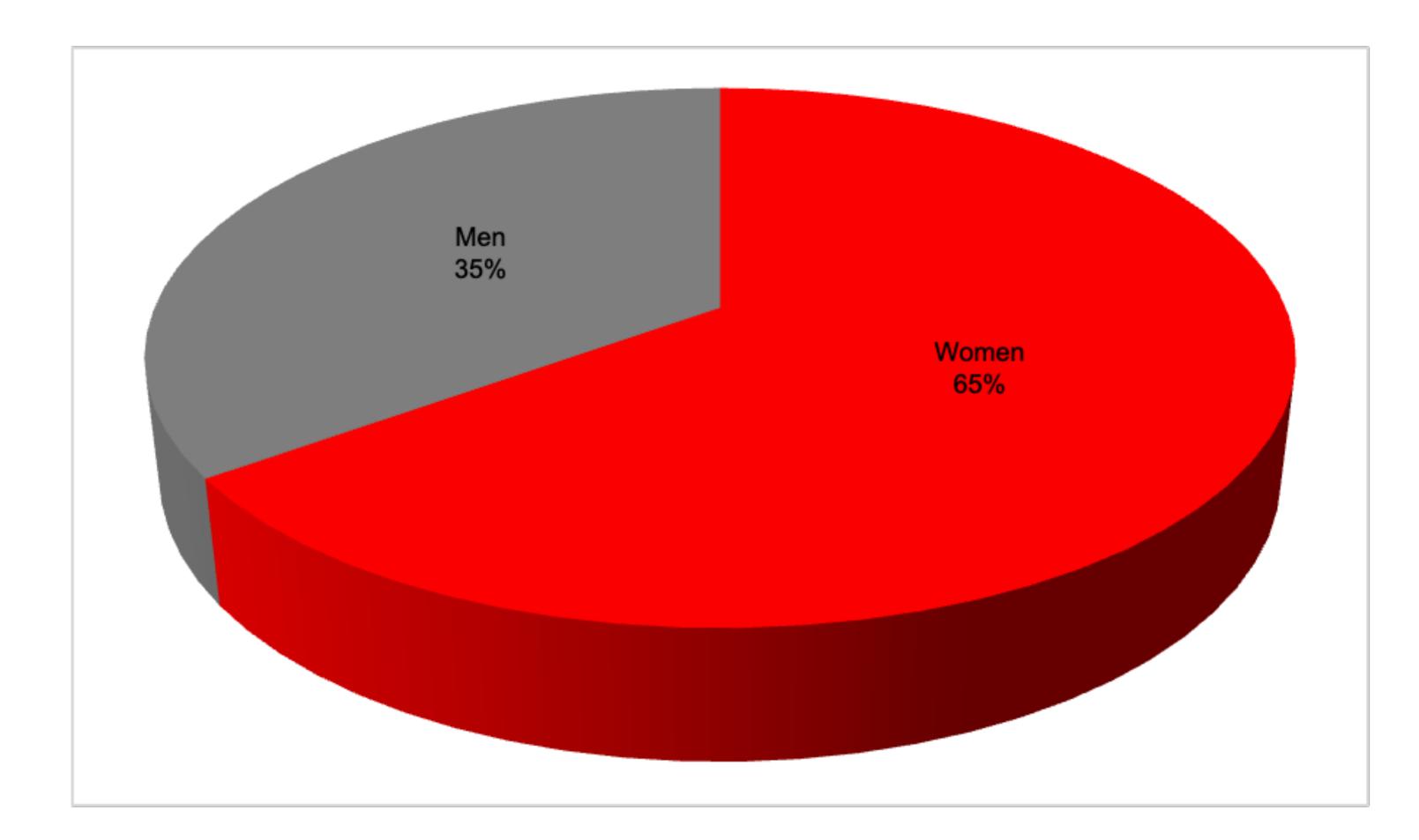
### Location under Study - Zone 5 - George Town & Neighbouring Areas

## List of Streets & Number of Respondents

| Name of the Street        | Number of Respondents |
|---------------------------|-----------------------|
| Andiyappan Mudali Street  | 1                     |
| Andrews Street            | 1                     |
| Anna Pillai Street        | 2                     |
| Chinna Thambi Street      | 1                     |
| Davidson Street           | 18                    |
| Dhamodhar Nagar           | 1                     |
| Devaraj Mudhaliyar Street | 2                     |
| Grama Street              | 1                     |
| Jaffer Sarang Street      | 25                    |
| Jones Street              | 2                     |
| Lakshmi Puram             | 1                     |
| Linghi Chetty             | 2                     |
| Manikandan Street         | 2                     |
| Memorial Hall Street      | 45                    |
| Mint Street               | 20                    |
|                           |                       |

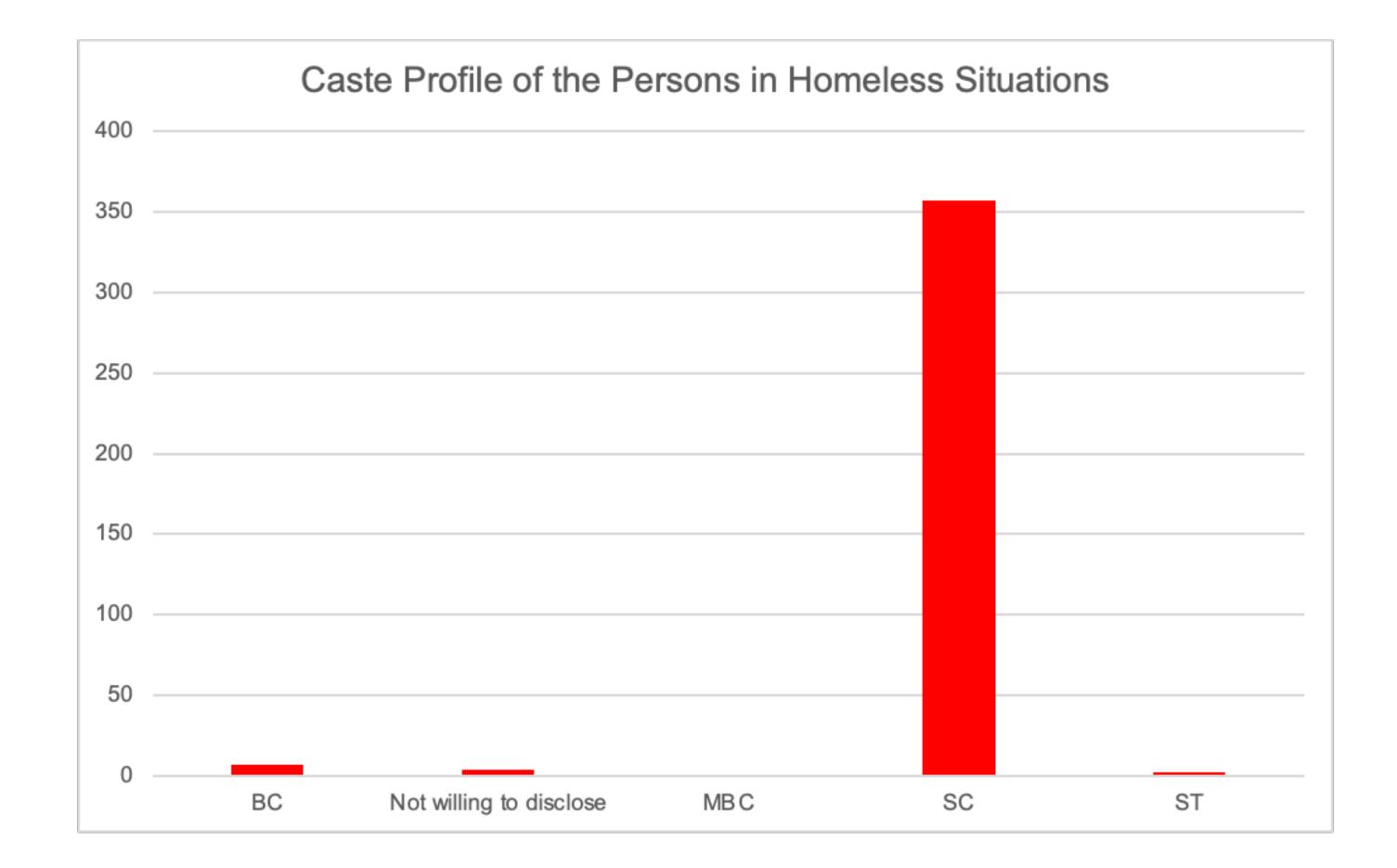
| Name of the Street           | Number of Respondents |
|------------------------------|-----------------------|
| Mookar Nalamuthu Street      | 9                     |
| Moore Street                 | 2                     |
| Nainappa Naikan Street       | 30                    |
| Narayanapa Street            | 20                    |
| Pallavan Street              | 4                     |
| Pidariyar Amman Kovil Street | 23                    |
| Rattan Bazaar                | 26                    |
| Sathya Murthy Street         | 3                     |
| Sembudoss Street             | 53                    |
| Stringer Street              | 12                    |
| Thangasalai Street           | 1                     |
| Thiruvallur Street           | 1                     |
| Umpherson Street             | 39                    |
| Xavier Street                | 25                    |
| Total                        | 372                   |

### **Gender of the Respondents**



- 65% of the respondents are women in homeless situation (242 women)
- 35% are men in homeless situation (130 Men)

## **Caste Profile of the Respondents**



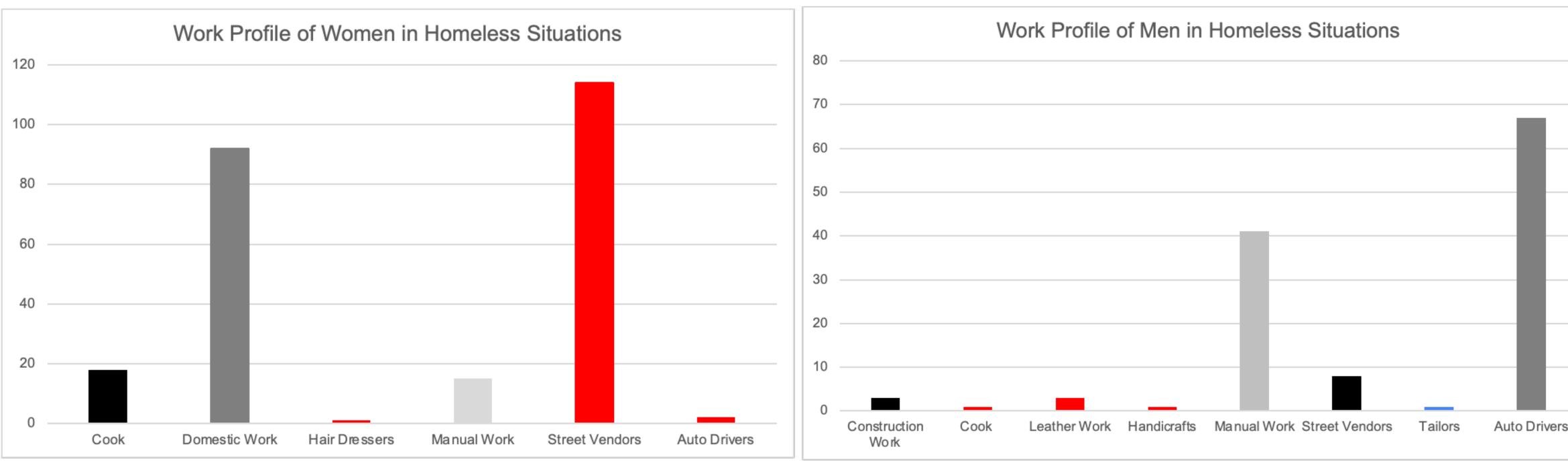
#### • 96% (357 individuals) of the respondents belong to Scheduled Castes

### Work Profile of the Respondents

| Work Profile                       | Women |
|------------------------------------|-------|
| Construction Work                  | 0     |
| Cook                               | 13    |
| Domestic Work                      | 98    |
| Footwear/Leather Goods/<br>Tannery | 0     |
| Hair Dressers                      | 1     |
| Handicrafts                        | 0     |
| Manual Workers                     | 15    |
| Street Vendors                     | 114   |
| Tailors                            | 0     |
| Auto Drivers                       | 1     |
| Total                              | 242   |

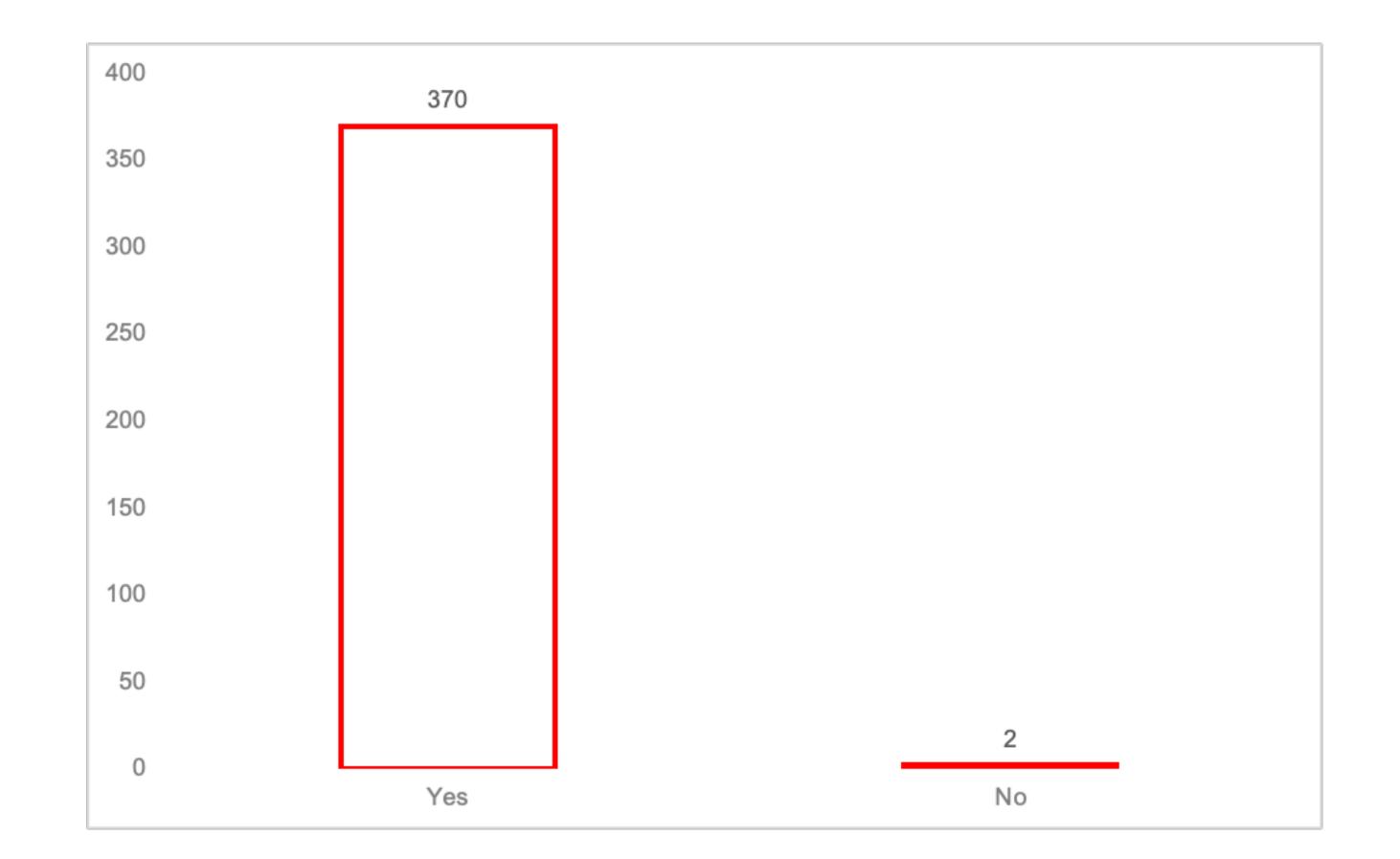
| Men | Total |
|-----|-------|
| 8   | 8     |
| 1   | 14    |
| 0   | 98    |
| 3   | 3     |
| 0   | 1     |
| 1   | 1     |
| 41  | 56    |
| 8   | 122   |
| 1   | 1     |
| 67  | 68    |
| 130 | 372   |

### Work Profile of the Respondents



- 52% of the men in homeless situations the number could be on the • 47% of the women in homeless situations are street vendors (114 women) higher side as many auto drivers were found to be present in the area of study. (67 men)
- 40% of the women in homeless situations are domestic workers (98 women)
- 32% of the men in homeless situations are working as manual labourers (41 men)

### Membership in the Tamil Nadu Unorganised Workers Welfare Board



were not aware of the benefits of they are entitled to.

• 99% of workers in homeless situation are not members of the Tamil Nadu Unorganised Workers Welfare Board and they

## **Suggestions & Way Forward**

- we suggest the following:
- to facilitate enrolment camps in the hotspot locations where urban homeless reside
- where the urban homeless reside.
- Workers Welfare Board.

• As workers in homeless situations are the extremely vulnerable persons in the urban spaces

Coordination meetings to be organised with NGOs/institutions working with urban homeless

• Special enrolment camps for unorganised workers to be organised in hotspot locations

• Regular awareness drive on the importance of enrolling into the Tamil Nadu Unorganised

### Contact Details Vanessa Peter +91 9941537581 ircduc.chennai@gmail.com

https://ircduc.org