
## STUDENT TEST BOOKLET

6-8 Week Skills Assessments Developed for Districts Using *Houghton Mifflin Reading* 



GRADE 1 Themes 1 & 2

Student Name			

<u>DIRECTIONS</u>: Your teacher will say a word. Choose the correct spelling for that word. Fill in the bubble below the word you have chosen.

1. sod

sad

sat

2. box

bks B.  $\bigcirc$  bux

3. fg

feg <sub>B.</sub> ○

 $\underset{\text{c.}}{\text{fig}}$ 

4. yes

yus B.  $\bigcirc$ 

ys

5. ct

cot

cut

6. hit

hot B.  $\bigcirc$  ht c.  $\bigcirc$ 

7. wan

wim

win

8. rn

ran <sub>B.</sub>  $\bigcirc$ 

rin

9. log

lg B. ○

leg c.  $\bigcirc$ 


10. jump
A. ○

jemp <sub>B.</sub> ○

jup c.  $\bigcirc$ 

TOTAL SCORE: \_\_\_\_\_/10

**DIRECTIONS**: For each section, read each word in the line. Then choose the word that tells something about the picture. Fill in the bubble below the word you have chosen.



1.	]	hen
	A.	$\bigcirc$





2. in A. ()

on В. ()


at C. ()

3. nut A. ()

bag В. 🔘

wig C. (





hog 4. A. ()

sun В. (

pot C. ()

**5**. dig A. ()

zip В. (

nap C. (

6. next A. (

cup В. 🔘

cap

him C. (



Pam 7. A. ()

В. (

hug c. ()

8. run

A. ()

 $\operatorname{sit}$ В. (

hop C. (

9. here

A. ()

fox В. ()

vet C. ()

10. pet A. ()

hill

В. ()

C. ()

map

TOTAL SCORE:\_

### **Optional Passage #1 (Practice Only)**

Refer to "General Directions for One-Minute Administration of Reading Passages."

Say these specific directions to the student:

When I say "Begin," start reading aloud at the top of this page. Read across the page (DEMONSTRATE BY POINT-ING). Try to read each word. If you come to a word you don't know, I will say the word for you. Read as quickly and accurately as you can, but do not read SO fast that you make mistakes. Do your best reading.

A kid and a big dog jog in the grass.	10
The dog yaps and nips at a tan cat.	19
The cat has a fit.	24
He runs and slips in the pond.	31
The wet cat is not glad.	37
He is mad.	40
The kid stands next to the pond.	47
He tells the dog it is bad to yap and nip at cats.	60
The dog licks the kid's hand.	66
Ducks are on the pond.	71
The ducks quack at the dog.	77
The dog yips at the ducks.	83
A hen clucks at the cat.	89
The cat sits in the sun.	95
The ducks swim on the pond.	101

# Sky (/) word read incorrectly blue sky (\times) inserted word (\(\begin{align\*} \text{ after the last word read} \end{align\*}

Comments:

FLUENCY SCORE	
Number of Words Read Per Minute:	
Number of Errors: —	
Number of Words Read Correctly:	
Passing Criterion (50th %ile) =	practice only

Errors include: 1) words read incorrectly; 2) words left out or inserted; 3) mispronounced words; 4) dropped endings or sounds; and 5) reversals. Self-corrections and word repetitions are NOT marked as errors.

### **Optional Passage #2 (Practice Only)**

Refer to "General Directions for One-Minute Administration of Reading Passages."

Say these specific directions to the student:

When I say "Begin," start reading aloud at the top of this page. Read across the page (DEMONSTRATE BY POINT-ING). Try to read each word. If you come to a word you don't know, I will say the word for you. Read as quickly and accurately as you can, but do not read SO fast that you make mistakes. Do your best reading.

Pat has a tin top.	5
It has red dots.	9
He sits on a cot and spins his top.	18
It spins on a box.	23
The top will not spin in sand.	30
It does not spin in grass.	36
It spins best on a big box.	43
Pat sits and spins his top.	49
A dog hops on the box.	55
The dog grabs the top and runs.	62
Pat runs at the dog.	67
The dog stops and pants.	72
He drops the top.	76
It lands on the rim.	81
It does not get a dent.	87
Pat pets his dog and grins.	93
He is glad he can still spin his top.	102

## Sky (/) word read incorrectly blue sky (\times) inserted word (\(\Begin{array}{c}\) after the last word read

Comments:

FLUENCY SCORE			
Number of Words Read Per Minute:			
Number of Errors: —			
Number of Words Read Correctly:			
Passing Criterion (50th %ile) =	practice only		

Errors include: 1) words read incorrectly; 2) words left out or inserted; 3) mispronounced words; 4) dropped endings or sounds; and 5) reversals. Self-corrections and word repetitions are NOT marked as errors.

#### **Sixth Edition**

#### © 2008 Reading Lions Center

Unauthorized reproduction of this booklet, or any part thereof, is strictly prohibited. Permission to reproduce materials must be obtained in writing from the Reading Lions Center.