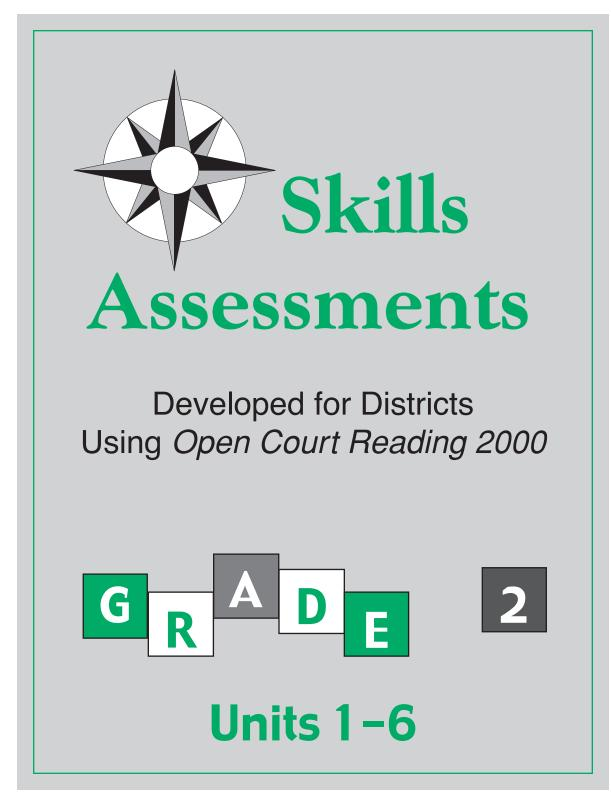
TEACHER MATERIALS



6-8 Week Skills Assessments for Districts Using *Open Court Reading 2000*

DESIGN

Unit Skills Assessments are designed to help classroom teachers and grade-level teams determine how effectively their delivery of instruction is meeting expected student learning goals in relation to concepts and skills taught in *Open Court Reading 2000*.

PURPOSE

The purpose of the Unit Skills Assessments is to help guide and plan instruction for the next unit. Subtests are based upon the content addressed in each unit and California's English-language arts content standards. Due to the limited number of test items, skills, and concepts addressed in each unit, Unit Skills Assessments are not to be used as an indicator of individual student achievement. They are tools to help educators focus on the percentage of students meeting criteria for each subtest. If teachers find over the course of at least two testing periods there is still a group of struggling students, it is advisable to utilize diagnostic testing to understand specific needs.

USE

The Unit Skills Assessments assist in determining if the class is meeting grade-level expectations for the concepts and skills taught in *Open Court Reading 2000*. If students are weak in a particular area, the teacher should look ahead to the next unit and plan for additional instruction or student practice using the materials provided by the program. Grade-level meetings may help teachers determine which skills and concepts need to be reinforced. It is advisable that teachers work together to plan the use of Open Court materials for small group instruction or go beyond the core instructional time to address specific needs.

Assessment Development Team

Authors:Pat Bush, M.R. Hagopian, Michelle Holman, Teri Poppleton, Carol WalkerEditors:Sharon Curry, Carolyn Farrar, Roxanne Higgins, Connie Lee, Lucy Levine, Roberta Nichols,
Melanie Slootweg, Sharon Van Horn

The Skills Assessments are developed by the assessment team at the Reading Lions Center. They are not developed, reviewed, or published by Open Court/SRA McGraw-Hill. Subtest scores should be used for planning instruction and identifying skill areas to enhance learning.

Tenth Edition © 2008 Reading Lions Center

Overview of Skills Assessments - Grade 2 2008 - 2009

for Districts Using Open Court Reading 2000

UNIT	1	2	3	3 4			5	6	
GRADE 2	Fluency Comprehension Checking Skills Spelling Vocabulary Writing	Fluency Comprehension Checking Skills Spelling Vocabulary Writing	1 1		Compro Checki Spe Voca	ency ehension ng Skills elling bulary iting	Com Cheo S Vo	Fluency prehension cking Skills Spelling ocabulary Writing	Fluency Comprehension Checking Skills Spelling Vocabulary Writing
GRADE 2	Percentile	Unit 1 WCPM ²	Unit 2 WCPM		nit 3 CPM	Unit WCP		Unit 5 WCPM	Unit 6 WCPM

GRADE 2	Percentile	WCPM ²	WCPM	WCPM	WCPM	WCPM	WCPM
ORAL	25th	23	35	46	55	60	65
READING FLUENCY	50th	53	65	78	85	90	94
NORMS ¹	75th	82	94	106	115	120	124

1 Extrapolated values used by the Reading Lions Center (Sacramento County Office of Education, 2005).

2 WCPM = Words Correct Per Minute based on 2005 Norms of Hasbrouck and Tindal.

INSTRUCTIONAL UNITS - GRADE 2

Unit 1 Unit 2 Unit 3 Unit 4 Unit 5 Unit 6

MATERIALS

Each classroom set of materials includes:

- Teacher Materials Booklet
- Student Test Booklets
- Fluency Test Cards
- Skills Assessment Report Forms (Blackline Masters) Note: Electronic reporting systems are advisable.

GENERAL PROCEDURES

Students are assessed at the end of each instructional unit listed above. The results for each student should be recorded on the Skills Assessment report form (or through an electronic reporting system) and submitted to the site administrator. Most of the assessments are administered in whole group sessions. The directions and answer keys are provided in the Teacher Materials booklet.

FOLLOW-UP AND SUPPORT BY SCHOOL PRINCIPAL

The Skills Assessment Report form (blackline master) is an evaluation tool for the classroom teacher, the site administrator, and the reading coach. The teacher is asked to note which students have not reached criterion. The teacher is expected to develop a plan of action to help improve student learning, especially for those students identified as needing intensive intervention (scoring 40% or lower).

A copy of the report form, if non-electronic, should be placed in an agreed-upon school file, by an agreed-upon date, for review by the principal. After the principal reviews the students' progress and support needs, the following actions are suggested:

- 1. Provide written and/or verbal feedback to the teacher on student progress and provide resources and support as needed (e.g., extended time and coaching assistance).
- 2. Schedule follow-up meetings with the teacher, coach, and/or whole staff as needed.

6-8 Week Skills Assessments for Districts Using *Open Court Reading 2000* **Answer Key and Directions**

GRADE 2 - UNIT 1

TEACHER NOTE: Collect student booklets after each testing session. Do not allow students to browse other subtests before they are administered. Therefore, consider administering the Oral Fluency Reading Passages first.

FLUENCY

Teacher Directions: Refer to "General Directions for **One-Minute** Administration of Reading Passages." The directions are included with the fluency materials in this booklet.

Scoring: To be at grade level the student must read at least 53 WCPM (words correct per minute) at the end of Unit 1.

25th Percentile - 23 WCPM 50th Percentile - 53 WCPM 75th Percentile - 82 WCPM

COMPREHENSION (Recommended Time: 30-45 minutes, uninterrupted)

Teacher Directions: Have the students independently read the selection and questions, then silently mark their answers. The selection should be read in its entirety and the questions answered during an uninterrupted block of time. This subtest should be administered similarly to the California Standards Test.

Scoring: To reach criterion, a student must have at least 8 correct answers.

Key:	1. B	3. B	5. C	7. B	9. C
	2. A	4. B	6. A	8. C	10. A

CHECKING SKILLS (Recommended Time: 20 minutes, uninterrupted)

Teacher Directions: Have the students independently read the directions and answer the questions.

Scoring: To reach criterion, a student must have at least 8 correct answers. Please note that the student must correctly answer ALL parts of the question to receive credit.

Key:	1. thing	2. person	3. thing	4. place	N	OUNS
	5. <u>used</u>	6. <u>made</u>	7. <u>looked</u>		V	ERBS
	8. vegetab	le garden	9. huge <u>e</u>	arthworm	10. hot <u>chocolat</u>	E <u>e</u> DJECTIVES

SOUNDS/SPELLINGS/ABOUT THE WORDS (Recommended Time: 20-30 minutes, uninterrupted)

Teacher Directions: Have the students independently read the directions and choose the correct answer.

<u>Student Directions</u>: Read all of the sentences. Decide which one of the underlined words is <u>misspelled</u>. Then fill in the bubble next to the answer.

Scoring: To reach criterion, a student must have at least 8 correct answers.

Key:	1. A	3. A	5. C	7. C	9. D
	2. C	4. B	6. B	8. A	10. A

VOCABULARY (Recommended Time: 20-30 minutes, uninterrupted)

Teacher Directions: Have the students independently read the directions and choose the correct answer.

Student Directions:

Part 1: Antonyms

Read the sentence. Choose the word that means the **opposite** of the underlined word. Then fill in the bubble next to the word you have chosen.

Part 2: Multiple Meanings

Read the sentence. Read and answer the question: *In which sentence is the underlined word used in the same way* as in the sentence above? Fill in the bubble next to the answer you have chosen.

Part 3: Context Meaning

Read the sentence. Using context, choose the word that means the **same**, or **about the same**, as the underlined word. Then fill in the bubble next to the word you have chosen.

Part 4: Synonyms

Read the sentence. Choose the word that means the **same**, or **about the same**, as the underlined word. Then fill in the bubble next to the word you have chosen.

Scoring: To reach criterion, a student must have at least 8 correct answers.

Key:	1. D	3. C	5. D	7. B	9. A
	2. A	4. C	6. A	8. B	10. D

WRITING (Recommended Time: 45-50 minutes, uninterrupted)

Teacher Directions: Refer to the "General Directions for Writing Assessment" and scoring rubrics included in this booklet.

6-8 Week Skills Assessments for Districts Using *Open Court Reading 2000* **Answer Key and Directions**

GRADE 2 - UNIT 2

TEACHER NOTE: Collect student booklets after each testing session. Do not allow students to browse other subtests before they are administered. Therefore, consider administering the Oral Fluency Reading Passages first.

FLUENCY

Teacher Directions: Refer to "General Directions for **One-Minute** Administration of Reading Passages." The directions are included with the fluency materials in this booklet.

Scoring: To be at grade level the student must read at least 65 WCPM (words correct per minute) at the end of Unit 2.

25th Percentile - 35 WCPM 50th Percentile - 65 WCPM 75th Percentile - 94 WCPM

COMPREHENSION (Recommended Time: 30-45 minutes, uninterrupted)

Teacher Directions: Have the students independently read the selection and questions, then silently mark their answers. The selection should be read in its entirety and the questions answered during an uninterrupted block of time. This subtest should be administered similarly to the California Standards Test.

Scoring: To reach criterion, a student must have at least 8 correct answers.

Key:	1. B	3. C	5. A	7. A	9. B
	2. A	4. A	6. C	8. C	10. A

CHECKING SKILLS (Recommended Time: 20 minutes, uninterrupted)

Teacher Directions: Have the students independently read the directions and answer the questions.

Scoring: To reach criterion, a student must have at least 8 correct answers. Please note that the student must correctly answer ALL parts of the question to receive credit.

Key:	 (!) exclamation poil (.) period 	int 2. (?) question mark 4. (?) question mark	SENTENCE TYPES
	5. Emily her	6. Daddy <u>his</u> 7. kittens <u>their</u>	PRONOUNS/ANTECEDENTS
	8. shoemaker's elf	9. Corduroy's button 10. cats' eye	POSSESSIVE NOUNS

SOUNDS/SPELLINGS/ABOUT THE WORDS (Recommended Time: 20-30 minutes, uninterrupted)

Teacher Directions: Have the students independently read the directions and choose the correct answer.

<u>Student Directions</u>: Read all of the sentences. Decide which one of the underlined words is <u>misspelled</u>. Then fill in the bubble next to the answer.

Scoring: To reach criterion, a student must have at least 8 correct answers.

Key:	1. D	3. A	5. B	7. C	9. B
	2. B	4. C	6. D	8. C	10. D

VOCABULARY (Recommended Time: 20-30 minutes, uninterrupted)

Teacher Directions: Have the students independently read the directions and choose the correct answer.

Student Directions:

Part 1: Antonyms

Read the sentence. Choose the word that means the **opposite** of the underlined word. Then fill in the bubble next to the word you have chosen.

Part 2: Multiple Meanings

Read the sentence. Read and answer the question: *In which sentence is the underlined word used in the same way* as in the sentence above? Fill in the bubble next to the answer you have chosen.

Part 3: Context Meaning

Read the sentence. Using context, choose the word that means the **same**, or **about the same**, as the underlined word. Then fill in the bubble next to the word you have chosen.

Part 4: Synonyms

Read the sentence. Choose the word that means the **same**, or **about the same**, as the underlined word. Then fill in the bubble next to the word you have chosen.

Scoring: To reach criterion, a student must have at least 8 correct answers.

Key:	1. D	3. D	5. B	7. B	9.	С
	2. A	4. C	6. C	8. B	10.	А

WRITING (Recommended Time: 45-50 minutes, uninterrupted)

Teacher Directions: Refer to the "General Directions for Writing Assessment" and scoring rubrics included in this booklet.

6-8 Week Skills Assessments for Districts Using *Open Court Reading 2000* **Answer Key and Directions**

GRADE 2 - UNIT 3

TEACHER NOTE: Collect student booklets after each testing session. Do not allow students to browse other subtests before they are administered. Therefore, consider administering the Oral Fluency Reading Passages first.

FLUENCY

Teacher Directions: Refer to "General Directions for **One-Minute** Administration of Reading Passages." The directions are included with the fluency materials in this booklet.

Scoring: To be at grade level the student must read at least 78 WCPM (words correct per minute) at the end of Unit 3.

25th Percentile - 46 WCPM 50th Percentile - 78 WCPM 75th Percentile - 106 WCPM

COMPREHENSION (Recommended Time: 30-45 minutes, uninterrupted)

Teacher Directions: Have the students independently read the selection and questions, then silently mark their answers. The selection should be read in its entirety and the questions answered during an uninterrupted block of time. This subtest should be administered similarly to the California Standards Test.

Scoring: To reach criterion, a student must have at least 8 correct answers.

Key:	1. B	3. C	5. A	7. A	9. A
	2. A	4. C	6. B	8. C	10. B

CHECKING SKILLS (Recommended Time: 20 minutes, uninterrupted)

<u>Teacher Directions</u>: Have the students independently read the directions and answer the questions.

Scoring: To reach criterion, a student must have at least 8 correct answers. Please note that the student must correctly answer ALL parts of the question to receive credit.

Key:	1.	slowly	2. <u>quietly</u>	-	3. carefully		ADVERBS
	4.	alligator -	singular	5.	<u>snakes</u> - plural	6.	tooth - singular SUBJECT/VERB AGREEMENT

- 7. "Watch out for that alligator behind you!" yelled Dad.
- 8. My teacher asked, "Do you know why an alligator is so hard to see in the water?"
- 9. "Alligators, snakes, and turtles are all reptiles," said the scientist.
- 10. The speaker inquired, "Can you count how many teeth that baby alligator has?"

QUOTATION MARKS

SOUNDS/SPELLINGS/ABOUT THE WORDS (Recommended Time: 20-30 minutes, uninterrupted)

Teacher Directions: Have the students independently read the directions and choose the correct answer.

<u>Student Directions</u>: Read all of the sentences. Decide which one of the underlined words is <u>misspelled</u>. Then fill in the bubble next to the answer.

Scoring: To reach criterion, a student must have at least 8 correct answers.

Key:	1. C	3. A	5. C	7. D	9. A
	2. D	4. B	6. C	8. C	10. A

VOCABULARY (Recommended Time: 20-30 minutes, uninterrupted)

Teacher Directions: Have the students independently read the directions and choose the correct answer.

Student Directions:

Part 1: Antonyms

Read the sentence. Choose the word that means the **opposite** of the underlined word. Then fill in the bubble next to the word you have chosen.

Part 2: Multiple Meanings

Read the sentence. Read and answer the question: *In which sentence is the underlined word used in the same way* as in the sentence above? Fill in the bubble next to the answer you have chosen.

Part 3: Context Meaning

Read the sentence. Using context, choose the word that means the **same**, or **about the same**, as the underlined word. Then fill in the bubble next to the word you have chosen.

Part 4: Synonyms

Read the sentence. Choose the word that means the **same**, or **about the same**, as the underlined word. Then fill in the bubble next to the word you have chosen.

Scoring: To reach criterion, a student must have at least 8 correct answers.

Key:	1. B	3. C	5. D	7. D	9. A
	2. B	4. B	6. A	8. D	10. C

WRITING (Recommended Time: 45-50 minutes, uninterrupted)

Teacher Directions: Refer to the "General Directions for Writing Assessment" and scoring rubrics included in this booklet.

6-8 Week Skills Assessments for Districts Using *Open Court Reading 2000* **Answer Key and Directions**

GRADE 2 - UNIT 4

TEACHER NOTE: Collect student booklets after each testing session. Do not allow students to browse other subtests before they are administered. Therefore, consider administering the Oral Fluency Reading Passages first.

FLUENCY

Teacher Directions: Refer to "General Directions for **One-Minute** Administration of Reading Passages." The directions are included with the fluency materials in this booklet.

Scoring: To be at grade level the student must read at least 85 WCPM (words correct per minute) at the end of Unit 4.

25th Percentile - 55 WCPM 50th Percentile - 85 WCPM 75th Percentile - 115 WCPM

COMPREHENSION (Recommended Time: 30-45 minutes, uninterrupted)

Teacher Directions: Have the students independently read the selection and questions, then silently mark their answers. The selection should be read in its entirety and the questions answered during an uninterrupted block of time. This subtest should be administered similarly to the California Standards Test.

Scoring: To reach criterion, a student must have at least 8 correct answers.

Key:	1. C	3. A	5. C	7. A	9. C
	2. B	4. B	6. C	8. A	10. B

CHECKING SKILLS (Recommended Time: 20 minutes, uninterrupted)

Teacher Directions: Have the students independently read the directions and answer the questions.

Scoring: To reach criterion, a student must have at least 8 correct answers. Please note that the student must correctly answer ALL parts of each question to receive credit.

Key:	1.	Dr. 2. Mr.		ABBREVIATIONS
	3.	plants and animals	4. swirl and crash	5. Minerals and water COMPOUND SUBJECTS AND VERBS

- 6. Most animals and plants can dry up, crumble, and blow away.
- 7. We can learn many things from the fish, the fern, and the dinosaur fossils.
- 8. Roses, tulips, and sunflowers grow in my grandmother's garden. PUNCTUATION
- 9. <u>tracks</u> (tell) 10. <u>bone</u> (becomes) SUBJECT/VERB AGREEMENT

SOUNDS/SPELLINGS/ABOUT THE WORDS (Recommended Time: 20-30 minutes, uninterrupted)

Teacher Directions: Have the students independently read the directions and choose the correct answer.

<u>Student Directions</u>: Read all of the sentences. Decide which one of the underlined words is misspelled. Then fill in the bubble next to the answer.

Scoring: To reach criterion, a student must have at least 8 correct answers.

Key:	1. B	3. D	5. A	7. D	9. D
	2. D	4. C	6. B	8. C	10. A

VOCABULARY (Recommended Time: 20-30 minutes, uninterrupted)

Teacher Directions: Have the students independently read the directions and choose the correct answer.

Student Directions:

Part 1: Antonyms

Read the sentence. Choose the word that means the **opposite** of the underlined word. Then fill in the bubble next to the word you have chosen.

Part 2: Multiple Meanings

Read the sentence. Read and answer the question: *In which sentence is the underlined word used in the same way* as in the sentence above? Fill in the bubble next to the answer you have chosen.

Part 3: Context Meaning

Read the sentence. Using context, choose the word that means the **same**, or **about the same**, as the underlined word. Then fill in the bubble next to the word you have chosen.

Part 4: Synonyms

Read the sentence. Choose the word that means the **same**, or **about the same**, as the underlined word. Then fill in the bubble next to the word you have chosen.

Scoring: To reach criterion, a student must have at least 8 correct answers.

Key:	1. C	3. B	5. C	7. D	9.	D
	2. A	4. A	6. B	8. B	10.	С

WRITING (Recommended Time: 45-50 minutes, uninterrupted)

Teacher Directions: Refer to the "General Directions for Writing Assessment" and scoring rubrics included in this booklet.

6-8 Week Skills Assessments for Districts Using *Open Court Reading 2000* **Answer Key and Directions**

GRADE 2 - UNIT 5

TEACHER NOTE: Collect student booklets after each testing session. Do not allow students to browse other subtests before they are administered. Therefore, consider administering the Oral Fluency Reading Passages first.

FLUENCY

Teacher Directions: Refer to "General Directions for **One-Minute** Administration of Reading Passages." The directions are included with the fluency materials in this booklet.

Scoring: To be at grade level the student must read at least 90 WCPM (words correct per minute) at the end of Unit 5.

25th Percentile - 60 WCPM 50th Percentile - 90 WCPM 75th Percentile -120 WCPM

COMPREHENSION (Recommended Time: 30-45 minutes, uninterrupted)

Teacher Directions: Have the students independently read the selection and questions, then silently mark their answers. The selection should be read in its entirety and the questions answered during an uninterrupted block of time. This subtest should be administered similarly to the California Standards Test.

Scoring: To reach criterion, a student must have at least 8 correct answers.

Key:	1. B	3. C	5. C	7. A	9. A
	2. B	4. A	6. B	8. C	10. C

CHECKING SKILLS (Recommended Time: 20 minutes, uninterrupted)

Teacher Directions: Have the students independently read the directions and answer the questions.

Scoring: To reach criterion, a student must have at least 8 correct answers. Please note that the student must correctly answer ALL parts of the question to receive credit.

<u>Key</u> :	1.	January 2, 2 Dear Cousir Love, Marta	n Rose,	2.	Februa Dear G Fondly,	rand	lma,	3.	December 10, 2003 Dear Mom, Your daughter, Anna COMMAS
	4.	loved	5. quickly	6	6. <u>fair</u>	7.	her		PARTS OF SPEECH
	8.	waited	9. hurried		10. run	ining			VERB ENDINGS

SOUNDS/SPELLINGS/ABOUT THE WORDS (Recommended Time: 20-30 minutes, uninterrupted)

Teacher Directions: Have the students independently read the directions and choose the correct answer.

Student Directions: Read all of the sentences. Decide which one of the underlined words is misspelled. Then fill in the bubble next to the answer.

Scoring: To reach criterion, a student must have at least 8 correct answers.

Key:	1. C	3. C	5. A	7. C	9. D
	2. C	4. D	6. B	8. B	10. A

VOCABULARY (Recommended Time: 20-30 minutes, uninterrupted)

Teacher Directions: Have the students independently read the directions and choose the correct answer.

Student Directions:

Part 1: Antonyms

Read the sentence. Choose the word that means the **opposite** of the underlined word. Then fill in the bubble next to the word you have chosen.

Part 2: Multiple Meanings

Read the sentence. Read and answer the question: *In which sentence is the underlined word used in the same way* as in the sentence above? Fill in the bubble next to the answer you have chosen.

Part 3: Context Meaning

Read the sentence. Using context, choose the word that means the **same**, or **about the same**, as the underlined word. Then fill in the bubble next to the word you have chosen.

Part 4: Synonyms

Read the sentence. Choose the word that means the **same**, or **about the same**, as the underlined word. Then fill in the bubble next to the word you have chosen.

Scoring: To reach criterion, a student must have at least 8 correct answers.

Key:	1. B	3. D	5. B	7. B	9.	A
	2. C	4. D	6. D	8. B	10.	С

WRITING (Recommended Time: 45-50 minutes, uninterrupted)

Teacher Directions: Refer to the "General Directions for Writing Assessment" and scoring rubrics included in this booklet.

6-8 Week Skills Assessments for Districts Using *Open Court Reading 2000* **Answer Key and Directions**

GRADE 2 - UNIT 6

TEACHER NOTE: Collect student booklets after each testing session. Do not allow students to browse other subtests before they are administered. Therefore, consider administering the Oral Fluency Reading Passages first.

FLUENCY

Teacher Directions: Refer to "General Directions for **One-Minute** Administration of Reading Passages." The directions are included with the fluency materials in this booklet.

Scoring: To be at grade level the student must read at least 94 WCPM (words correct per minute) at the end of Unit 6.

25th Percentile - 65 WCPM 50th Percentile - 94 WCPM 75th Percentile - 124 WCPM

COMPREHENSION (Recommended Time: 30-45 minutes, uninterrupted)

Teacher Directions: Have the students independently read the selection and questions, then silently mark their answers. The selection should be read in its entirety and the questions answered during an uninterrupted block of time. This subtest should be administered similarly to the California Standards Test.

Scoring: To reach criterion, a student must have at least 8 correct answers.

Key:	1. B	3. C	5. B	7. A	9. B
	2. C	4. B	6. C	8. B	10. A

CHECKING SKILLS (Recommended Time: 20 minutes, uninterrupted)

Teacher Directions: Have the students independently read the directions and answer the questions.

Scoring: To reach criterion, a student must have at least 8 correct answers.

Key:	1. <u>deer</u>	2. <u>meat</u>	3. <u>hear</u>		HOMOPHONES
	4. <u>were</u>	5. <u>paint</u>	6. <u>man</u>	7. <u>Girls</u>	SUBJECT-VERB AGREEMENT
	8. <u>used</u>	9. gave	10. <u>sat</u>		PAST TENSE VERBS

SOUNDS/SPELLINGS/ABOUT THE WORDS (Recommended Time: 20-30 minutes, uninterrupted)

Teacher Directions: Have the students independently read the directions and choose the correct answer.

<u>Student Directions</u>: Read all of the sentences. Decide which one of the underlined words is misspelled. Then fill in the bubble next to the answer.

Scoring: To reach criterion, a student must have at least 8 correct answers.

Key:	1. C	3. A	5. B	7. B	9. D
	2. C	4. A	6. D	8. A	10. B

VOCABULARY (Recommended Time: 20-30 minutes, uninterrupted)

Teacher Directions: Have the students independently read the directions and choose the correct answer.

Student Directions:

Part 1: Antonyms

Read the sentence. Choose the word that means the **opposite** of the underlined word. Then fill in the bubble next to the word you have chosen.

Part 2: Multiple Meanings

Read the sentence. Read and answer the question: *In which sentence is the underlined word used in the same way* as in the sentence above? Fill in the bubble next to the answer you have chosen.

Part 3: Context Meaning

Read the sentence. Using context, choose the word that means the **same**, or **about the same**, as the underlined word. Then fill in the bubble next to the word you have chosen.

Part 4: Synonyms

Read the sentence. Choose the word that means the **same**, or **about the same**, as the underlined word. Then fill in the bubble next to the word you have chosen.

Scoring: To reach criterion, a student must have at least 8 correct answers.

Key:	1. D	3. B	5. C	7. B	9.	Α
	2. C	4. D	6. A	8. C	10.	В

WRITING (Recommended Time: 45-50 minutes, uninterrupted)

Teacher Directions: Refer to the "General Directions for Writing Assessment" and scoring rubrics included in this booklet.

General Directions for One-Minute Administration of Reading Passages for the Oral Fluency Subtest

- This test is administered individually.
- Passages are to be administered consecutively during one uninterrupted session.
- The purpose of this test is to measure reading rate (automaticity) and accuracy.
- For this assessment to be reliable, it must be based on a "cold" reading.
- Choose a quiet location in the classroom to administer the test where other students cannot hear the story being read.
- Do NOT have students rehearse or browse the stories before they are administered.
- Do NOT have students practice reading individual words that may be problematic before the test is administered.

MATERIALS:

- 1. Students' (cardstock) copies of Passage #1 and Passage #2
- 2. Examiner's (numbered) copies of Passage #1 and Passage #2
- 3. Stopwatch optional
- 4. Tape recorder optional (Tape recorders facilitate error analysis.)

DIRECTIONS FOR PASSAGES #1 AND #2:

- 1. Place the cardstock copy in front of the student.
- 2. Place the numbered copy in front of you. Shield it so the student cannot see what you record.
- 3. Say these specific directions to the student for Passage #1:

When I say "Begin," start reading aloud at the top of this page. Read across the page (DEMONSTRATE BY POINTING). Try to read each word. If you come to a word you don't know, I will say the word for you. **Read as quickly and accurately as you can, but do not read SO fast that you make mistakes. Do your best reading.**

- 4. Say "Begin" and start your stopwatch when the student says the first word. If the student fails to say the first word of the passage after 3 seconds, say the word, mark it as incorrect, then start your stopwatch.
- 5. Follow along on your copy. Put a slash (/) through words read incorrectly.
- 6. If a student stops or struggles with a word for 3 seconds, say the word and mark it as incorrect.
- 7. At the end of 1 minute, place a bracket (]) after the last word and say, "Stop."
- 8. Repeat for Passage #2, following the directions in steps 3-7.

SCORING PROCEDURE:

Errors include: 1) words read incorrectly; 2) words left out or inserted; 3) mispronounced words; 4) dropped endings or sounds; and 5) reversals (Each reversal is counted as one error.). Self-corrections and word repetitions are NOT marked as errors.

Add the total number of words read, subtract the errors, and write the number of words the student read correctly in the box in the bottom right-hand corner of the page. On the Skills Assessment Report, enter scores (WCPM) for both Passage #1 and Passage #2. Then take the average of the two scores and enter the "averaged" score. When all students have completed the fluency assessment, record classroom totals in the boxes provided (# of students tested, # of students at/above 50th percentile for WCPM, and % of students at/above 50th percentile for WCPM).

Refer to "General Directions for One-Minute Administration of Reading Passages."

Say these specific directions to the student:

When I say "Begin," start reading aloud at the top of this page. Read across the page (DEMONSTRATE BY POINTING). Try to read each word. If you come to a word you don't know, I will say the word for you. Read as quickly and accurately as you can, but do not read SO fast that you make mistakes. Do your best reading.

8

17

25

31

38

48

49

55

63

70

77

86

91

99

108

117

126

133

137

Ginny was in a hurry. She skipped down the block and jumped over a puddle. She ran up the path and around the hedge. Saturday morning was story time at Grandma's. Several of Ginny's relatives would be there. She didn't want to be late. It was almost ten o'clock.

When Ginny reached the porch, she knocked on the oak door. She heard someone turn the doorknob. Paul, her favorite cousin, opened it. "Am I late?" asked Ginny.

"No," said Paul. "But you are the last to arrive. Let's join the others."

Story time was usually held on the back porch. Last night it had rained. It was cold outside, so they agreed to meet in the house. They sat by the cozy fireplace in the living room. Some drank hot chocolate while they listened to the stories.

Ginny clung to her book. She read the145first story from her school reader. Then each153of her cousins took turns reading their stories.161After that, grandmother told them a funny168tale. The children enjoyed hearing about life175on the farm.178

ský (/) word read incorrectly ^{blue} sky (∧) inserted word (□) after the last word read Comments:	blue sky (∧) inserted word (☐) after the last word read							
(□) after the last word read	(☐) after the last word read		• -					ctly
	Comments:		blue	sky ((~)	inserted wo	ord	
Comments:				((□)	after the las	st word	read
	FLUENCY SCORE	Comi	ment	s:				
Number of Words Read Per Minute:		Num	ber of					
Number of Words Read Per Minute: Number of Errors:	Number of Errors: -			f Word	ds F			
	Number of Words Read Correctly:	Num	ber of	f Word	ds F rs:	Read Per Mi	nute: —	

<u>errors include</u>: 1) words read incorrectly; 2) words left out or inserted; 3) mispronounced words;
4) dropped endings or sounds; and 5) reversals.
Self-corrections and word repetitions are NOT marked as errors.

Refer to "General Directions for One-Minute Administration of Reading Passages."

Say these specific directions to the student:

When I say "Begin," start reading aloud at the top of this page. Read across the page (DEMONSTRATE BY POINTING). Try to read each word. If you come to a word you don't know, I will say the word for you. Read as quickly and accurately as you can, but do not read SO fast that you make mistakes. Do your best reading.

7

17

24

32

37

46

54

63

74

76

83

91

94

102

111

121

127

135

143

150

157

167

170

It was Monday evening. Rob was waiting for his dad to get home. As usual, they would trade stories after eating dinner. First, Rob read from his book. Then his father told stories about childhood baseball games. He always loved to play on the corner lot. Sometimes, his father told tall tales. Rob liked both kinds of stories. Today, Rob had a good story to read to his dad. It was about an old fur trader.

Just then his dad came through the kitchen door. "What story will you tell me tonight?" asked Rob.

His father said he wasn't sure. "Maybe I'll share a very exciting story about the time my friends and I won a ball game. The prize was free tickets to a Cubs game."

After a quick family meal, the two sat down. Rob took his book from his backpack. He eagerly began reading about the fur trader. When he finished reading, he closed his book. Now he was ready to listen to his dad's baseball story.



Errors include: 1) words read incorrectly; 2) words left out or inserted; 3) mispronounced words; 4) dropped endings or sounds; and 5) reversals. Self-corrections and word repetitions are NOT marked as errors.

Refer to "General Directions for One-Minute Administration of Reading Passages."

Say these specific directions to the student:

When I say "Begin," start reading aloud at the top of this page. Read across the page (DEMONSTRATE BY POINTING). Try to read each word. If you come to a word you don't know, I will say the word for you. Read as quickly and accurately as you can, but do not read SO fast that you make mistakes. Do your best reading.

8

16

26

35

44

52

61

71

79

86

91

100

108

116

124

126

134

142

152

160

168

176

184

193

201

209

213

Marcus was an eight-year-old boy who had a brown and white puppy named Rex. Most of the time, he and his dog had fun. Today, the little boy was angry at his puppy. He wanted Rex to mind him, but the puppy had not even learned how to sit. Marcus kicked a stone with his toe. He sighed, "I've been trying to teach you a few tricks, and now I'm too tired and frustrated!" The puppy was scared and ran behind an oak tree.

Marcus's father was watching the situation. He smiled and said, "I'll give you a few clues. Learning is not easy. Treat your puppy with kindness and show him you are pleased when he obeys. Then he'll learn how to behave."

The next day, Marcus took his puppy to the wheat field behind their barn. He wanted to teach Rex how to sit on command. The little boy had stuffed crispy snacks into his pocket to use as rewards. "Come on, Rex," Marcus said. Rex wagged his tail. The puppy jumped up and licked his trainer's face. Each time Rex obeyed, Marcus told him he was a good dog and gave him a tasty snack. Marcus learned a lesson. Little deeds of kindness can make a big difference.

Ş	кy	(/)	word read in	ncorrect	ly
b	lue 🔿 sky	(へ)	inserted wo	rd	
			after the las		ead
comm	ents:				
	cinto.				
	F	LUE	ENCY SCO	DRE	
Numb			ENCY SCO Read Per Mi		
		ords			
Numb	er of Wo er of Eri	ords rors:	Read Per Mi	inute: —	
Numb	er of Wo er of Eri	ords rors:		inute: —	

<u>entrols include</u>. 1) words read incorrectly, 2) words left out or inserted; 3) mispronounced words;
4) dropped endings or sounds; and 5) reversals.
Self-corrections and word repetitions are NOT marked as errors.

Refer to "General Directions for One-Minute Administration of Reading Passages."

Say these specific directions to the student:

When I say "Begin," start reading aloud at the top of this page. Read across the page (DEMONSTRATE BY POINTING). Try to read each word. If you come to a word you don't know, I will say the word for you. Read as quickly and accurately as you can, but do not read SO fast that you make mistakes. Do your best reading.


Becky was the new girl in gym class. She was sitting alone on a bench. She leaned on a steel post. She looked quietly at the children as they practiced flips and turns. Becky was having a hard time making friends. She had just moved into town with her family. She wished she had friends like the other children. Nobody seemed to notice her, and she was feeling left out.

Coach Margo watched her from across the gym floor. The coach wondered if Becky knew any of the skills that she had taught the team.

When Becky saw the coach walking toward her, she tried not to look nervous. Margo slowly approached the shy girl. "Hi, are you Becky?" she asked.

"Yes," replied the girl. "I don't know anyone."

Margo offered to show her some of their balance beam routines. She taught Becky some new tricks. Then she introduced her to other members in the gym class. Becky was grateful for Coach Margo's kindness. After that, she made many new friends.



Errors include: 1) words read incorrectly; 2) words left out or inserted; 3) mispronounced words; 4) dropped endings or sounds; and 5) reversals. Self-corrections and word repetitions are NOT marked as errors.

Refer to "General Directions for One-Minute Administration of Reading Passages."


Say these specific directions to the student:

When I say "Begin," start reading aloud at the top of this page. Read across the page (DEMONSTRATE BY POINTING). Try to read each word. If you come to a word you don't know, I will say the word for you. Read as quickly and accurately as you can, but do not read SO fast that you make mistakes. Do your best reading.

Misha opened her birthday present. It was from her grandmother. She was excited. "Cool, this is my best birthday gift ever!" Her new present wasn't a toy. It was a camera. Now she could take pictures of birds in the park.

Misha was a bird watcher. She knew it was a good idea to try to be invisible when studying animals in the wild. Misha wanted her clothing to blend with the colors of the ground, trees, and shrubs. Bright reds and yellows might frighten the birds. She didn't want them to fly away. Misha looked through her closet. She found her camping clothes. She thought they would be perfect for bird watching.

At the park, she took a photograph of a red-breasted robin. It was looking for worms. She caught a glimpse of a hawk gliding across the sky. The bird darted away before she could focus her camera. Next, she snapped a picture of a blue jay scolding a squirrel. The birds did not see her. Even her friends walked right past her. They did not notice Misha crouching in the bushes.



Errors include: 1) words read incorrectly; 2) words left out or inserted; 3) mispronounced words; 4) dropped endings or sounds; and 5) reversals. Self-corrections and word repetitions are NOT marked as errors.

Refer to "General Directions for One-Minute Administration of Reading Passages."

Say these specific directions to the student:

When I say "Begin," start reading aloud at the top of this page. Read across the page (DEMONSTRATE BY POINTING). Try to read each word. If you come to a word you don't know, I will say the word for you. Read as quickly and accurately as you can, but do not read SO fast that you make mistakes. Do your best reading.


Nature has given animals ways to fool their enemies. An insect called the walking stick is an example. This insect is skinny and brown or green in color. It is a strangelooking bug. When it stands still on a twig, it looks exactly like a stick. This helps it avoid being eaten by birds.

Some lizards can change their color, helping them blend into the background. One such lizard is a gecko. It can change color when it is afraid.

The coloring of a fawn helps it blend into nature. A baby fawn is light brown. It has white spots on its back. When its mother is away, it snuggles in tall grass to hide.

Some birds change the color of their feathers with the seasons. They become white in the winter to blend in with the snow. In the summer, they turn brown. Hawks are speckled with a mix of brown, tan, and white. This camouflage helps them hide when they are perched in trees.

Animals have different ways to hide. The next time you walk in the forest, look for clues of hiding animals.



<u>errors include</u>: 1) words read incorrectly, 2) words left out or inserted; 3) mispronounced words;
4) dropped endings or sounds; and 5) reversals.
Self-corrections and word repetitions are NOT marked as errors.

Refer to "General Directions for One-Minute Administration of Reading Passages."

Say these specific directions to the student:


When I say "Begin," start reading aloud at the top of this page. Read across the page (DEMONSTRATE BY POINTING). Try to read each word. If you come to a word you don't know, I will say the word for you. Read as quickly and accurately as you can, but do not read SO fast that you make mistakes. Do your best reading.

People come from far away to visit a park in the desert. This area has trees that have turned into stone. These tree fossils lay scattered on the sandy ground. It is an amazing sight to see. The red, blue, green, and yellow remains of the trees sparkle in the sun.

How did the trees turn into stone? Why do the fossils have different colors? Long ago the trees died. They fell to the ground. When the wind blew, sand and dirt covered the trees. Each time it rained, minerals dissolved in the soil. Rain helped the minerals seep into the dead trees. The minerals were different colors.

The water evaporated in the hot sun. The minerals stayed in the trees. They filled the cracks of the trees' trunks and branches. The wood rotted away. The minerals had replaced the wood. The trees had turned into fossils that were shaped just like the trees. Some are small. Others are huge.

Laws help preserve this park for future visitors.



Errors include: 1) words read incorrectly; 2) words left out or inserted; 3) mispronounced words; 4) dropped endings or sounds; and 5) reversals. Self-corrections and word repetitions are NOT marked as errors.

Refer to "General Directions for **One-Minute** Administration of Reading Passages."

Say these specific directions to the student:

When I say "Begin," start reading aloud at the top of this page. Read across the page (DEMONSTRATE BY POINTING). Try to read each word. If you come to a word you don't know, I will say the word for you. Read as quickly and accurately as you can, but do not read SO fast that you make mistakes. Do your best reading.

15

39

56

63

71

79

88

99

110

122

124

131

140

147

155

165

184

During the summer, Tom and his father took long walks. They stopped to rest under an elm tree on warm days. The huge tree stood beside a narrow river. This was their favorite resting spot. Tom would remove his sandals and dangle his feet in the cool water.


One day, Tom was gazing at rocks and pebbles in the mud. He noticed something strange. It was a rock with an unusual pattern. He quickly picked it up and asked his father, "What is this? It looks like the drawing of a skeleton."

"You have found an animal fossil," replied his father. "A fossil is what's left of a plant or animal that lived long ago."

"How did the animal become a fossil?" Tom asked.

"When it died, the animal's body was trapped in the soil. It turned into the stone you found. You might enjoy collecting fossils," said Tom's father. "Would you like to learn more about them? I know several books you could read."

Tom read the books. He began to look for more fossils. Soon he had eight in his precious collection.



left out or inserted; 3) mispronounced words; 4) dropped endings or sounds; and 5) reversals. Self-corrections and word repetitions are NOT marked as errors.

Refer to "General Directions for **One-Minute** Administration of Reading Passages."

Say these specific directions to the student:

When I say "Begin," start reading aloud at the top of this page. Read across the page (DEMONSTRATE BY POINTING). Try to read each word. If you come to a word you don't know, I will say the word for you. Read as quickly and accurately as you can, but do not read SO fast that you make mistakes. Do your best reading.

It was recess, and Sidney was worried. He was trying to decide what to do. Two of his best friends were having an argument. He was afraid their quarreling might turn into a fistfight.

Sidney thought and thought about the problem. Finally, he had an idea. He would try to talk them out of fighting. Sidney wanted to help them use better judgment. Their class was planning a trip to the museum next Tuesday. He knew they would not want to miss the trip.

Outside, on the playground, Sidney said, "I understand why you are both angry. Do you know what could happen to you for fighting? You could be suspended if you let this problem get out of control. You might miss next week's field trip, or you could get hurt. Shake hands and forget about arguing." The friends angrily yelled at Sidney. They told him to stay out of their business.

Sidney persisted. "Look, if you want to fight, go ahead. I'll find new friends who will get along." The two boys realized the argument wasn't worth losing a good friend, so they shook hands.

7	
	EVALUATING CODES FOR ORAL READING
17	sky (/) word read incorrectly
24	blue sky (inserted word
31	(\Box) after the last word read
34	Comments:
40	
48	
56	
63	
71	
78	
84	
89	
97	
106	
114	
122	
130	
137	
143	FLUENCY SCORE
152	Number of Words Read Per Minute:
153	Number of Errors:
160	Number of Words Read Correctly:
168	
176	Passing Criterion (50th %ile) = 90
183	
100	Errors include: 1) words read incorrectly; 2) words left out or inserted: 3) mispronounced words:

left out or inserted; 3) mispronounced words; 4) dropped endings or sounds; and 5) reversals. Self-corrections and word repetitions are NOT marked as errors.

187

Refer to "General Directions for One-Minute Administration of Reading Passages."

Say these specific directions to the student:

When I say "Begin," start reading aloud at the top of this page. Read across the page (DEMONSTRATE BY POINTING). Try to read each word. If you come to a word you don't know, I will say the word for you. Read as quickly and accurately as you can, but do not read SO fast that you make mistakes. Do your best reading.

6

16

25

34

35

42

50

58

67

76

79

85

94

104

111

119

127

128

135

143

151

160

168

175

182

183

Danny was concerned because he had lied to his teacher. He was afraid to tell the truth, so he decided to talk to his friend, Debra. He asked her if she always told the truth.

"Well, I know it's better," Debra calmly said as she tightened her scarf. "My mother says lying just makes things worse. She says when we stretch the truth we lose a little piece of trust. I know I feel terrible even when I exaggerate."

"I know," groaned Danny. "I'm upset because I broke a window at school. I said I didn't do it. I blamed someone else. Now I feel awful about fibbing." Debra felt sorry for Danny. She told him to explain what happened to his teacher. After a while, he agreed.

The next day, Danny confessed. He was relieved. His teacher was grateful he had the courage to tell the truth. His parents were proud he had been honest. He felt so good. Danny did extra chores at home. He stayed after school to help his teacher. Everyone was happy because Danny finally told the truth.

:	sky		(/)	word read incorrec	ctly
	blue	sky	(へ)	inserted word	
				after the last word	read
omm	nent	s:			
		F	LUE	ENCY SCORE	
Numt	Der c		-	ENCY SCORE Read Per Minute:	
Numt		of Wo	ords		
Numb	ber o	of Wo	ords ors:		

left out or inserted; 3) mispronounced words; 4) dropped endings or sounds; and 5) reversals. Self-corrections and word repetitions are NOT marked as errors.

Refer to "General Directions for One-Minute Administration of Reading Passages."


Say these specific directions to the student:

When I say "Begin," start reading aloud at the top of this page. Read across the page (DEMONSTRATE BY POINTING). Try to read each word. If you come to a word you don't know, I will say the word for you. Read as quickly and accurately as you can, but do not read SO fast that you make mistakes. Do your best reading.

A long time ago, Gus's family had a dairy farm. They sold dairy products. Each day Gus would wake up while it was still dark. He always helped his father. He would herd the cows into the barn. His father would guide them into their stalls. Then together they milked the animals. Gus liked to hear the milk hit the bottom of the buckets. After they finished milking, they quickly cooled the liquid. The milk was packed in ice from the icehouse.

When their chores were finished, Gus would excitedly run home. His father often took a bucket of fresh milk to the kitchen. The hard work always made them tired and hungry. When Gus sat down, he took a few hazelnuts from a bowl on the table. Mother usually served eggs, biscuits, and cheese for breakfast.

Cheese was just one of the things they made from milk. The family also produced butter. It is made from milk fat. The cream is churned until the fat turns into butter. How does the butter separate from the milk? It was a mystery to Gus. However, he liked the taste of it on his morning biscuits.



left out or inserted; 3) mispronounced words; 4) dropped endings or sounds; and 5) reversals. Self-corrections and word repetitions are NOT marked as errors.

194

Refer to "General Directions for One-Minute Administration of Reading Passages."

Say these specific directions to the student:

When I say "Begin," start reading aloud at the top of this page. Read across the page (DEMONSTRATE BY POINTING). Try to read each word. If you come to a word you don't know, I will say the word for you. Read as quickly and accurately as you can, but do not read SO fast that you make mistakes. Do your best reading.

9

19

25

32

40

47

55

62

70

77

83

91

100

107

109

The family sat on the front porch of their brick home. Soon they heard the siren of a fire truck. That meant trouble. They wondered what might have happened. The oldest boy guessed a building was on fire. His younger brother thought it might be an accident. Their little sister was sure the firemen were hurrying to help find a lost puppy.

That evening the family sat in the kitchen. The mother and father talked to their children. The parents were concerned. What would the family do in an emergency? How would they escape if their house were on fire? They discussed the problem. They decided on a plan.

The family needed to stay calm. First,116they had to get out quickly. If the house was126smoky, crawling on their hands and knees was134a good idea. Then they would meet in the front144yard. Once they were all together, they would152know everyone was safe. The oldest would use160the neighbor's phone to call 9-1-1. The rest of169the family would wait for help.175

EV	LON	-			
	sky		(/)	word read incorrectly	
	blue	sky	(へ)	inserted word	
				after the last word rea	d
Com	ment	s:			
				ENCY SCORE	
		of Wc	ords	ENCY SCORE Read Per Minute:	
	nber o	of Wc	ords		
Num	nber o	of Wo	ords ors:		

Errors include: 1) words read incorrectly; 2) words left out or inserted; 3) mispronounced words; 4) dropped endings or sounds; and 5) reversals. Self-corrections and word repetitions are NOT marked as errors.

General Directions for Writing Assessment GRADE 2

PREPARATION:

- 1. Prepare students for the Writing Assessment with clean paper and pencils.
- 2. Have them label the paper with their names and the date.
- 3. Explain to students that they have 45-50 minutes to complete the Writing Assessment.
- 4. Have students independently read the prompt and checklist, plan, and then begin writing. Encourage them to organize their thoughts during the prewriting phase and refer back to the checklist throughout the writing process.

EVALUATION:

- 1. Following the assessment, collect the papers.
- 2. Use the "Four Point Rubric" found in the back of the *Teacher Materials* booklet to evaluate individual student's writing by assigning a point value, 0-4, for each rubric category (Conventions, Genre, and Writing Traits).
- 3. Record the scores for each category on the Writing Assessment Report. Blackline masters are provided at the end of this booklet. The Reading Lions Center grants permission to copy these pages as needed.
- 4. Average the scores and record the average in the space provided.

PROMPTS:

Prompts vary by unit. Writing prompt assessments have been aligned with the writing strategies and writing applications of California's English-language arts content standards. The prompts for grade two are listed below.

Unit 1	Friendly Letter
Unit 2	Narrative
Unit 3	Expository
Unit 4	Expository
Unit 5	Narrative
Unit 6	Friendly Letter

UNIT 1 - Friendly Letter	UNIT 2 - Narrative
Writing Situation: You are thinking about a gift you have received.	Writing Situation: You are thinking about people showing kindness to others.
Purpose: To tell about a gift in a friendly letter	Purpose: To write about kindness
Audience: Your friend	Audience: Your classmates
Writing Directions: Think about a gift someone has given you. Write a letter to a friend describing the gift and explaining why it is so special. Write your ideas on a sheet of paper before you begin writing your letter.	Writing Directions: Think about how people show kindness. Write a paragraph about one of the ways kindness can be shown. Write your ideas on a sheet of paper before you begin writing.
UNIT 3 - Expository	UNIT 4 - Expository
Writing Situation: You are thinking about your favorite animal.	Writing Situation: You are thinking about giving instructions.
Purpose: To explain why you like this animal	Purpose: To give instructions
Audience: Your classmates	Audience: Your classmates
Writing Directions: Think about your favorite animal. Write a paragraph that describes the animal and explains why you like it. Write your ideas on a sheet of paper before you begin writing.	Writing Directions: Think about how you make a peanut butter and jelly sandwich. Write a paragraph that explains the steps in making the sandwich. Write your ideas on a sheet of paper before you begin writing.
UNIT 5 - Narrative	UNIT 6 - Friendly Letter
Writing Situation: You are thinking about special events in your life.	Writing Situation: You are thinking about your new pet. It may be real or make-believe.
Purpose: To tell a story about yourself	Purpose: To tell about your new pet in a friendly letter
Audience: Your classmates	Audience: Your friend
Writing Directions: Choose an event in your life that you would like to share with your classmates. Write a story that tells about the happenings in this event. Write your ideas on a sheet of paper before you begin writing your personal narrative.	Writing Directions: Think about how you would describe your new pet in a letter to a friend. Use descriptive words to tell what it looks like and how it acts. Write your ideas on a sheet of paper before you begin writing your letter.

Four Point Rubric - Conventions

Conventions	1 Point	2 Points	3 Points	4 Points
Mechanics: Capitalization	Inconsistently uses capital letters at the beginning of sentences and for the pronoun <i>I</i> .	Consistently uses capital letters at the beginning of sentences and for the pronoun <i>I</i> . Randomly capitalizes proper nouns.	Consistently uses capital letters correctly at the beginning of sentences, with proper nouns, and pronoun <i>I</i> .	Uses capitalization correctly for previously mentioned forms and with greetings, months, days of the week, titles, and initials of people.
Mechanics: Punctuation	Minimally uses end punctuation.	Consistently uses most end punctuation correctly.	Consistently uses end punctuation and some commas correctly.	Uses end punctuation and commas correctly, including in the greeting and closure of a letter, with dates, and items in a series.
Grammar and Usage	Inconsistently uses nouns and verbs correctly.	Consistently uses nouns and verbs.	Consistently uses singular and plural nouns and adjectives correctly.	Correctly uses present and past verb tense, singular and plural nouns, contractions, and adjectives.
Sentence Structure	Writes sentence fragments, words, and labels.	Writes very simple sentences and run-ons.	Writes complete, coherent sentences.	Writes complete sentences using correct word order.
Spelling	Many words misspelled. Uses sound/spellings as primary strategy.	Often misspells three- and four- letter, short-vowel words.	Spells three- and four-letter, short-vowel words and grade- level-appropriate sight words correctly.	Spells frequently used, irregular words, basic short-vowel, long-vowel, <i>r</i> -controlled, and consonant-blend patterns correctly.

Four Point Rubric - Genre

Genre	1 Point	2 Points	3 Points	4 Points
Narrative Structure	Statements loosely related to topic. No order or organization apparent. Extraneous information may be present.	Statements related to topic. Purpose and organization (explain, describe, etc.) apparent.	Statements related to topic. Purpose apparent. Main points and supportive details can be identified.	Composition clearly on topic. Focused and organized around main points with supportive facts and assertions. Purpose obvious.
Narrative/Character and Setting	Shows no awareness of character and setting.	Inadequately developed character and setting.	Adequately developed character and setting. No details or elaboration.	Fully developed characters and setting. Elaboration and details enhance story.
Narrative/Plot	Inadequately developed plot. Story organization vaguely apparent. Sequence of events unrelated.	Inadequately developed plot. Sequence of events in chronological order.	Plot developed around a problem and its resolution. Moves logically with little elaboration or detail.	Plot developed around a problem, failed attempts, complications, and resolution. Moves logically through time with elaborate details.
Expository Structure	Statements loosely related to topic. No order or organization apparent. Extraneous information may be present.	Statements related to topic. Purpose and organization (explain, describe, etc.) apparent.	Statements related to topic. Purpose apparent. Main points and supportive details can be identified.	Composition clearly on topic. Focused and organized around main points with supportive facts and assertions. Purpose obvious.
Friendly Letter	Writing demonstrates no awareness of standard friendly letter form.	Writing demonstrates some awareness of standard letter form. Inconsistent use and placement of date, greeting, body, closing, and signature.	Writing demonstrates consistent use of standard letter form including date, greeting, body, closing, and signature.	Writing demonstrates consistent use of standard letter form with correct accompanying punctuation and awareness of audience.

Four Point Rubric - Writing Traits

Writing Traits	1 Point	2 Points	3 Points	4 Points
Ideas/Content/ Elaboration	Minimal content included, and/or off topic. Little or no detail.	Content's main idea understandable, but may be overly broad or simplistic. Details insufficient to support main ideas.	Content clearly focused. Main ideas understandable. Supporting details sufficient to develop and support main ideas.	Content exceptionally clear, focused, and interesting. Main ideas stand out and are developed with strong, supportive, and rich details.
Focus	Focus not discernable. Main ideas cannot be inferred.	Focus partially discernable. Topic/position/main idea vague and unclear.	Focus discernable. Topic/ position/main idea is stated. Stays on topic.	Focus clearly discernable. Topic/position clearly stated and maintained. Topic and details tied together.
Organization (how well a piece is clearly organized, logically sequenced, and appropriately paragraphed; overall effect of writing)	Organization not apparent.	Organization attempted but haphazard. Writing may consist of listing of facts/ideas.	Organization clear and coherent. Includes introduction and conclusion.	Organization exceptionally clear and coherent. Order and structure move reader through text. Introduction grabs attention, and conclusion adds impact.
Sentence Fluency	Sentences awkward and difficult to follow.	Sentences mechanical, repetitive, and simplistic.	Sentences flow. Transitions between phrases and/or sentences usually fluid.	Sentence patterns varied, creating an effective flow and rhythm, and contributes to ease in oral reading.

Writing Assessment Report - Page 1 for Districts Using Open Court Reading 2000 GRADE 2

SCHOOL:	DOL: TEACHER:											
DATE:	UNIT 1 PROMPT Friendly Letter (3/4)			UNIT 2 PROMPT Narrative (3/4)				UNIT 3 PROMPT Expository (3/4)				
STUDENT NAMES [Last, First, Middle Initial]	Conventions	Genre	Writing Traits	AVERAGE	Conventions	Genre	Writing Traits	AVERAGE	Conventions	Genre	Writing Traits	AVERAGE

Identify students below criterion.	
PRINCIPAL:	COACH:

Writing Assessment Report - Page 2 for Districts Using Open Court Reading 2000 GRADE 2

SCHOOL:	TEACHER:											
DATE:	UNIT 4 PROMPT Expository (3/4)					PROMP ve (3/4				PROMP etter (
STUDENT NAMES [Last, First, Middle Initial]	Conventions	Genre	Writing Traits	AVERAGE	Conventions	Genre	Writing Traits	AVERAGE	Conventions	Genre	Writing Traits	AVERAGE

Identify students below criterion.	
PRINCIPAL:	COACH:

DISTRICT:	TEACHER:

SCHOOL: _____ DATE: _____

STUDENT NAMES [Last, First, Middle Initial]	FLUENCY #1 53 WCPM	FLUENCY #2 53 WCPM	AVG. FLUENCY SCORE	READ. COMP. 8/10	CHECK SKILLS 8/10	SPELLING 8/10	vocabulary 8/10	writing 3/4

DISTRICT:	TEACHER:

SCHOOL: _____

_ DATE:_____

STUDENT NAMES [Last, First, Middle Initial]	FLUENCY #1 53 WCPM	FLUENCY #2 53 WCPM	AVG. FLUENCY SCORE	READ. COMP. 8/10	CHECK SKILLS 8/10	SPELLING 8/10	vocabulary 8/10	writing 3/4

Identify students below criterion in two or more subtests. Describe planned actions.

PRINCIPAL:_

_ COACH: _

DISTRICT:			TEAC	HER:				
SCHOOL:				DA ⁻	ΓE:			
STUDENT NAMES [Last, First, Middle Initial]	FLUENCY #1 65 WCPM	FLUENCY #2 65 WCPM	AVG. FLUENCY SCORE	READ. COMP. 8/10	CHECK SKILLS 8/10	SPELLING 8/10	VOCABULARY 8/10	writing 3/4

DISTRICT:	TEACHER:									
SCHOOL:				DA1	ſE:					
STUDENT NAMES [Last, First, Middle Initial]	FLUENCY #1 65 WCPM	FLUENCY #2 65 WCPM	AVG. FLUENCY SCORE	READ. COMP. 8/10	CHECK SKILLS 8/10	spelling 8/10	vocabulary 8/10	writing 3/4		

Identify students below criterion in two or more subtests. Describe planned actions.

PRINCIPAL:___

_____ COACH: _____

DISTRICT:	TEACHER:
-----------	----------

SCHOOL: _____ DATE: _____

STUDENT NAMES [Last, First, Middle Initial]	FLUENCY #1 78 WCPM	FLUENCY #2 78 WCPM	AVG. FLUENCY SCORE	READ. COMP. 8/10	CHECK SKILLS 8/10	SPELLING 8/10	vocabulary 8/10	writing 3/4

DISTRICT:	TEACHER:									
SCHOOL:	DATE:									
STUDENT NAMES [Last, First, Middle Initial]								writing 3/4		
		,								

Identify students below criterion in two or more subtests. Describe planned actions.

PRINCIPAL:

_____ COACH: _____

DISTRICT:			TEAC	HER:				
SCHOOL:				DA	TE:			
STUDENT NAMES [Last, First, Middle Initial]	FLUENCY #1 85 WCPM	FLUENCY #2 85 WCPM	AVG. FLUENCY SCORE	READ. COMP. 8/10	CHECK SKILLS 8/10	SPELLING 8/10	VOCABULARY 8/10	writing 3/4

DISTRICT:	TEACHER: DATE:								
SCHOOL:									
STUDENT NAMES [Last, First, Middle Initial]	FLUENCY #1 85 WCPM	FLUENCY #2 85 WCPM	AVG. FLUENCY SCORE	READ. COMP. 8/10	CHECK SKILLS 8/10	spelling 8/10	vocabulary 8/10	writing 3/4	
Identify students below criterion in two or r	nore subtests	Describe nla	unned actions						
	1010 30510313.								

PRINCIPAL:

COACH:

DISTRICT:	TEACHER:									
SCHOOL:		DATE:								
STUDENT NAMES [Last, First, Middle Initial]	FLUENCY #1 90 WCPM	FLUENCY #2 90 WCPM	AVG. FLUENCY SCORE	read. comp. 8/10	CHECK SKILLS 8/10	spelling 8/10	vocabulary 8/10	writing 3/4		

DISTRICT:	TEACHER:							
SCHOOL:	DATE:							
STUDENT NAMES [Last, First, Middle Initial]	FLUENCY #1 90 WCPM	FLUENCY #2 90 WCPM	AVG. FLUENCY SCORE	READ. COMP. 8/10	CHECK SKILLS 8/10	SPELLING 8/10	vocabulary 8/10	writing 3/4

Identify students below criterion in two or more subtests. Describe planned actions.

PRINCIPAL:____

_____ COACH: _____

DISTRICT:	TEACHER:							
SCHOOL:				DA1	ſE:			
STUDENT NAMES [Last, First, Middle Initial]	FLUENCY #1 94 WCPM	FLUENCY #2 94 WCPM	AVG. FLUENCY SCORE	READ. COMP. 8/10	CHECK SKILLS 8/10	SPELLING 8/10	VOCABULARY 8/10	writing 3/4

DISTRICT:	TEACHER:							
SCHOOL:	DATE:							
STUDENT NAMES [Last, First, Middle Initial]	FLUENCY #1 94 WCPM	FLUENCY #2 94 WCPM	AVG. FLUENCY SCORE	READ. COMP. 8/10	CHECK SKILLS 8/10	spelling 8/10	vocabulary 8/10	writing 3/4

Identify students below criterion in two or more subtests. Describe planned actions.

PRINCIPAL:____

_____ COACH: ____

Tenth Edition

© 2008 Reading Lions Center

Unauthorized reproduction of this booklet, or any part thereof, is strictly prohibited. Permission to reproduce materials must be obtained in writing from the Reading Lions Center.