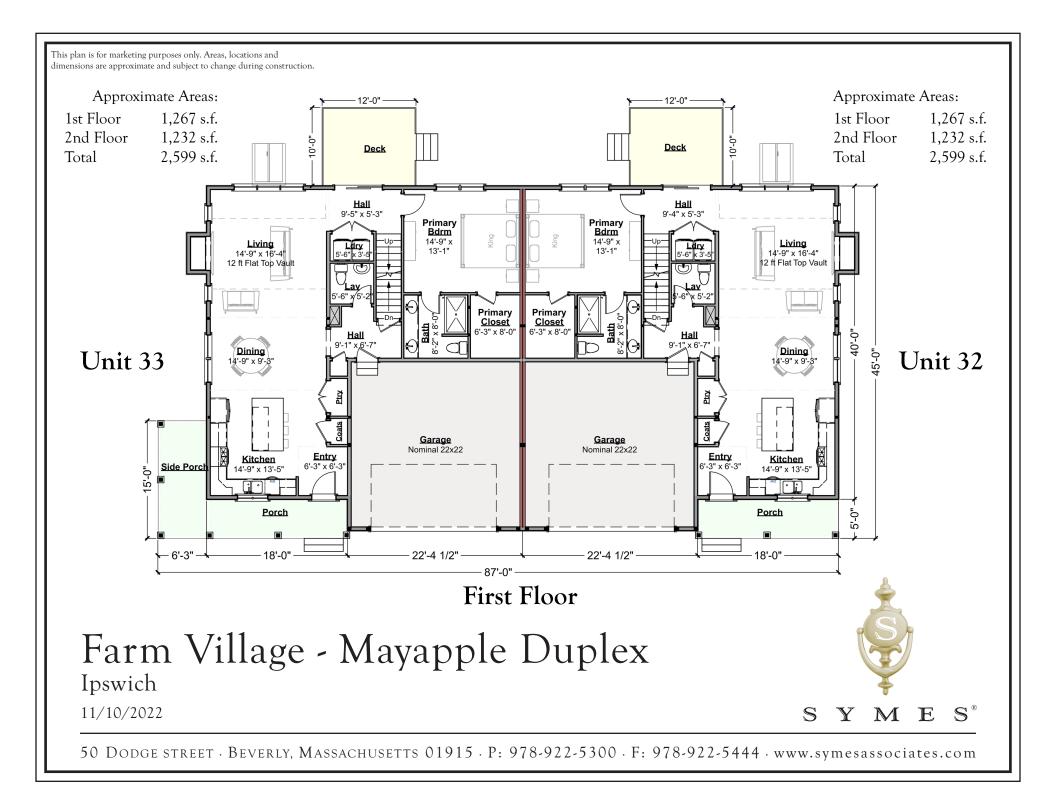
This plan is for marketing purposes only. Areas, locations and dimensions are approximate and subject to change during construction.



Farm Village - Mayapple Duplex Ipswich

11/10/2022





This plan is for marketing purposes only. Areas, locations and dimensions are approximate and subject to change during construction.

Approximate Areas:

1,267 s.f. 1st Floor 2nd Floor 1,232 s.f.

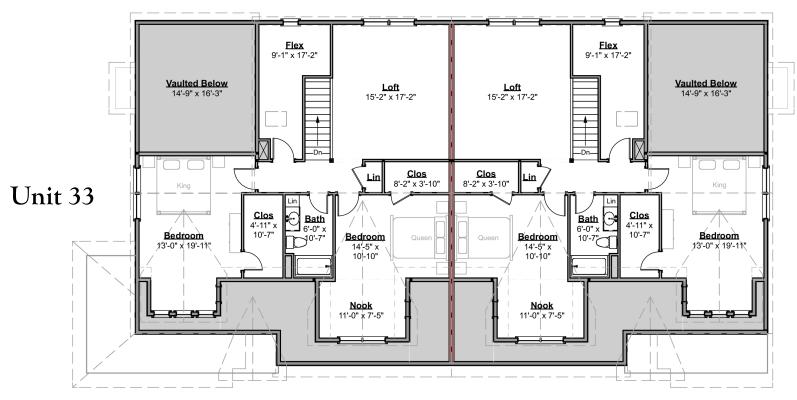
Total

2,599 s.f.

Approximate Areas:

1,267 s.f. 1st Floor 2nd Floor 1,232 s.f.

Total 2,599 s.f.



Unit 32

Second Floor

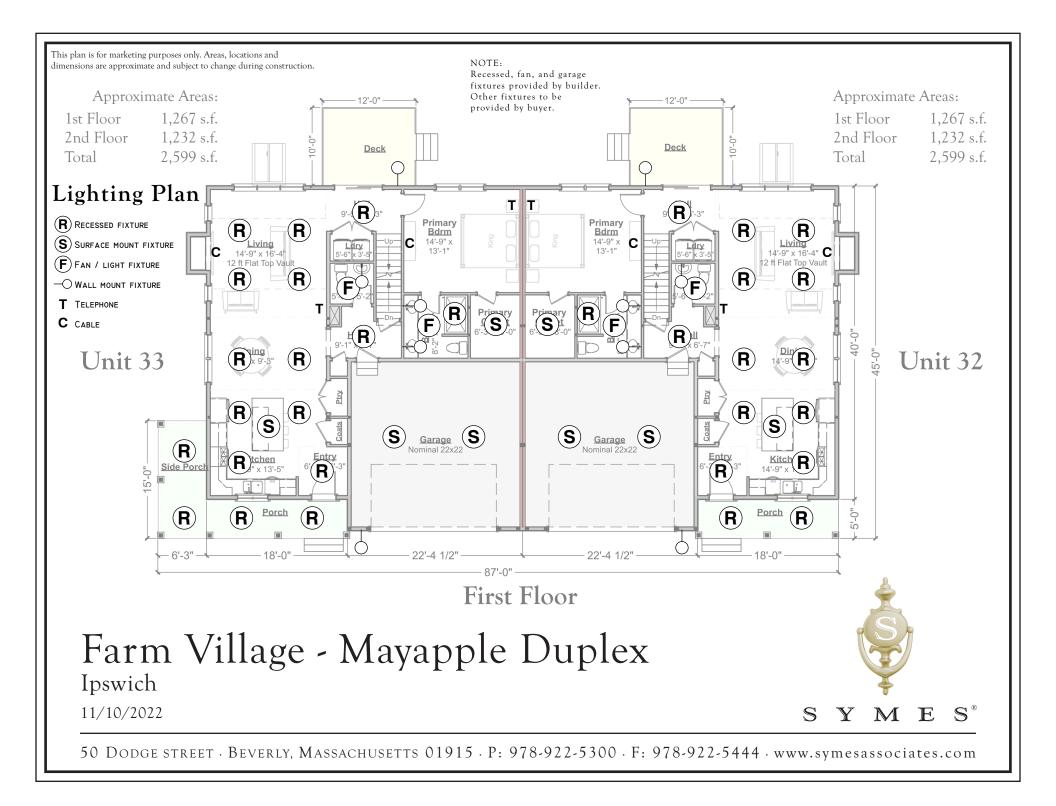
Farm Village - Mayapple Duplex

Ipswich

11/10/2022



50 Dodge Street · Beverly, Massachusetts 01915 · P: 978-922-5300 · F: 978-922-5444 · www.symesassociates.com



This plan is for marketing purposes only. Areas, locations and dimensions are approximate and subject to change during construction.

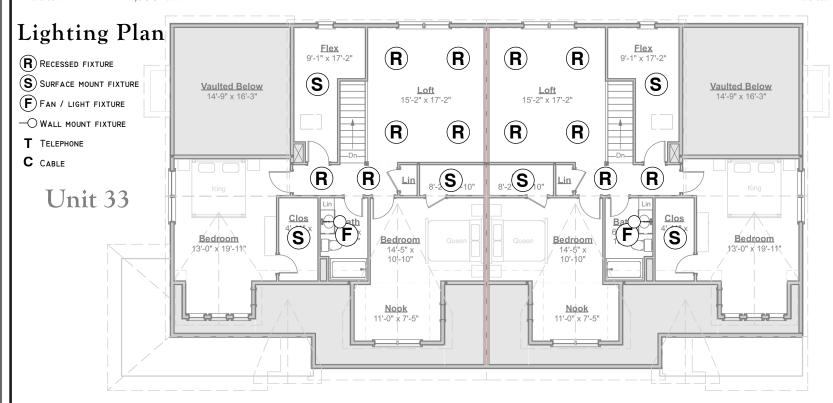
Approximate Areas:

1.267 s.f. 1st Floor 1,232 s.f. 2nd Floor 2,599 s.f. Total

Recessed, fan, and garage fixtures provided by builder. Other fixtures to be provided by buyer.

Approximate Areas:

1,267 s.f. 1st Floor 2nd Floor 1,232 s.f. 2,599 s.f. Total



Unit 32

Second Floor

Farm Village - Mayapple Duplex

Ipswich

11/10/2022



50 Dodge Street · Beverly, Massachusetts 01915 · P: 978-922-5300 · F: 978-922-5444 · www.symesassociates.com