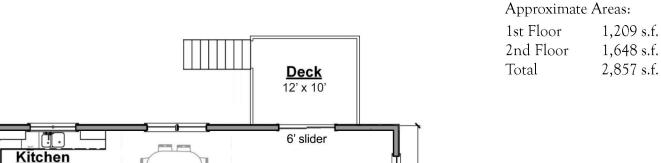


Farm Village - Sawyer - Left Garage Ipswich

8/5/2022





First Floor



S Y M E S®

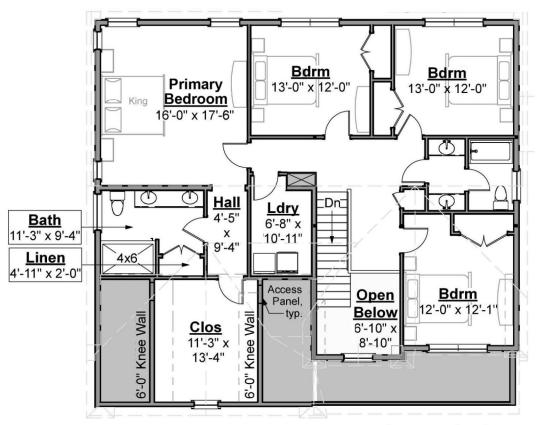
Kitchen 15'-3" x 12'-0" Island 18'-0" **Dining** 12'-0" x 12'-0" Living Entry Powder 5'-1" Duct Chase-Garage Nominal 24x24 Boxed Beam Above 24'-0" 12'-0" x 13'-0" **Porch** 24'-0" -22'-0" 46'-0" Farm Village - Sawyer - Left Garage

Ipswich 8/5/2022

50 Dodge Street · Beverly, Massachusetts 01915 · P: 978-922-5300 · F: 978-922-5444 · www.symesassociates.com

Approximate Areas:

1st Floor 1,209 s.f. 2nd Floor 1,648 s.f. Total 2,857 s.f.

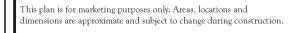


Second Floor

Farm Village - Sawyer - Left Garage

Ipswich 8/5/2022





NOTE: Recessed, fan, and garage fixtures provided by builder. Other fixtures to be provided by buyer.

Lighting Plan

(R) RECESSED FIXTURE

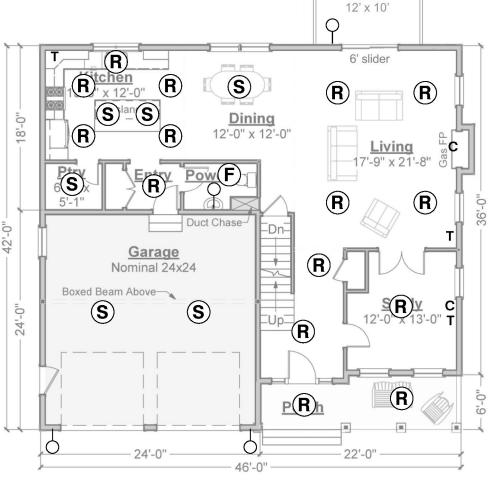
S SURFACE MOUNT FIXTURE

FAN / LIGHT FIXTURE

WALL MOUNT FIXTURE

T TELEPHONE

C CABLE



Deck

Farm Village - Sawyer - Left Garage

Ipswich 8/5/2022

SYMES

Approximate Areas:

1,209 s.f.

1,648 s.f.

2,857 s.f.

1st Floor

2nd Floor

Total

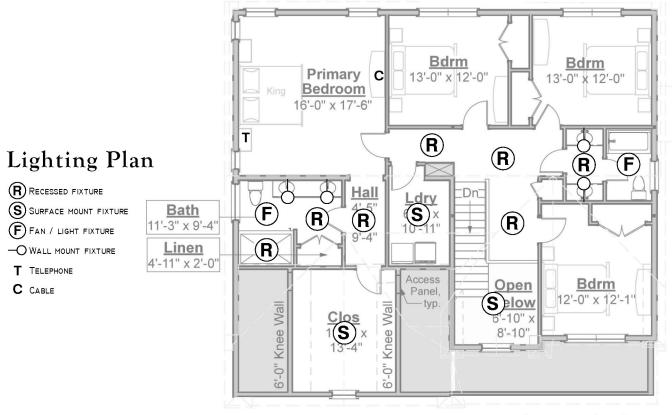
First Floor

50 Dodge Street - Beverly, Massachusetts 01915 - P: 978-922-5300 - F: 978-922-5444 - www.symesassociates.com

NOTE:

Recessed, fan, and garage fixtures provided by builder. Other fixtures to be provided by buyer. Approximate Areas:
1st Floor 1.209

1st Floor 1,209 s.f. 2nd Floor 1,648 s.f. Total 2,857 s.f.



Second Floor

Farm Village - Sawyer - Left Garage

Ipswich 8/5/2022



50 Dodge Street · Beverly, Massachusetts 01915 · P: 978-922-5300 · F: 978-922-5444 · www.symesassociates.com