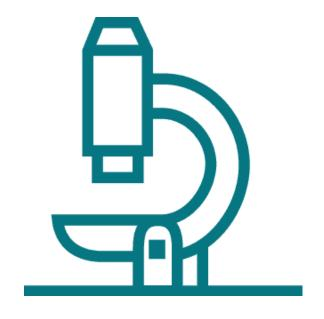
Integrating laboratory stewardship to reduce inappropriate management of common hospital acquired infections (HAIs)



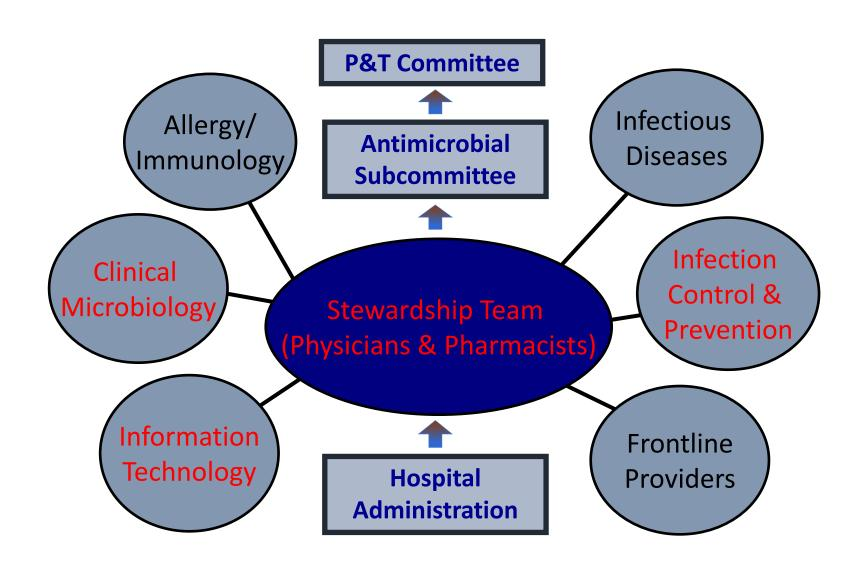
David W. Kubiak, PharmD, BCPS, BCIDP, FIDSA Advanced Practice Pharmacy Specialist, Infectious Diseases Brigham and Women's Hospital

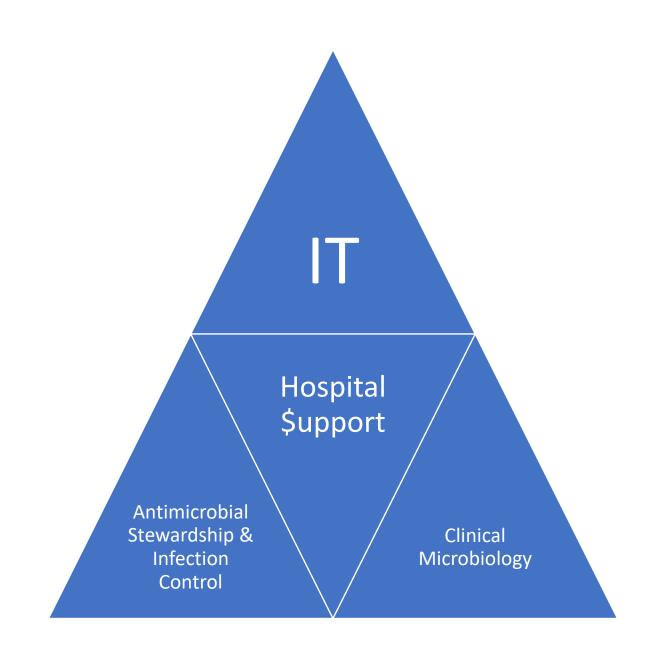


Disclosures

- Astellas Pharma: Consultant
- Cidara Therapeutics: Consultant
- AVIR Pharma: Speaker
- Shionogi, Inc.: Research funding

Antimicrobial Stewardship Team





HAIs that have fee-for-service implications

- Five chart-abstracted measures of HAIs, submitted to CDC NHSN:
 - Central Line-Associated Bloodstream Infection (CLABSI)
 - Catheter-Associated Urinary Tract Infection (CAUTI)
 - Surgical Site Infection (SSI) for abdominal hysterectomy and colon procedures
 - Methicillin-resistant Staphylococcus aureus (MRSA) bacteremia
 - Clostridioides difficile Infection (CDI)







Optimal Urine Culture Diagnostic Stewardship Practice— Results from an Expert Modified-Delphi Procedure

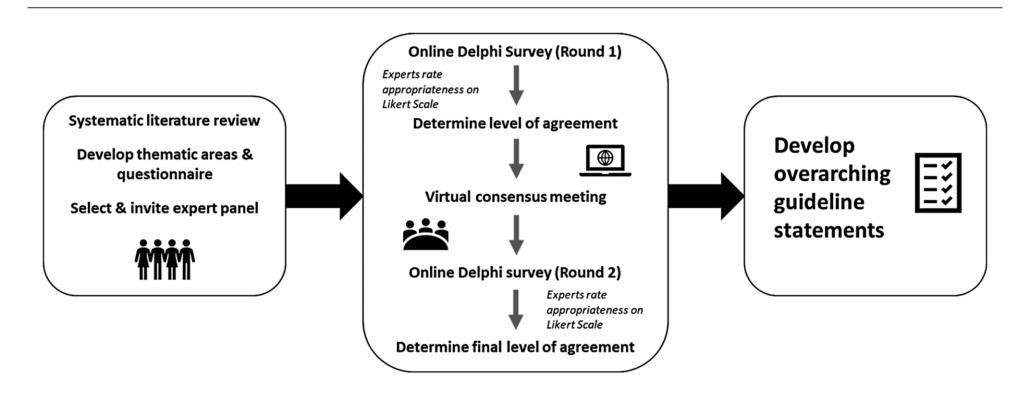


Figure 1. Key steps in the modified Delphi RAND/UCLA appropriateness method, including initial literature review and panel selection, survey distribution and initial meeting, and final agreement determination.

Which urine cultures should be processed?

Table 2. Processing Urine Culture: Best Practices for Diagnostic Stewardship of Urine Culture Processing Included These Recommendations

Appropriate practices

- Use elevated urine white blood cell count as a criterion to reflex to urine culture when a clinician orders a urine culture (all settings)
- Require documentation of collection site method (eg, clean catch) prior to processing urine cultures

Inappropriate practice

• Automatically reflex routine urinalyses to urine cultures for abnormal findings when a urine culture was not specifically requested by the ordering clinician

Guidance is for all healthcare settings unless noted specifically. These recommendations apply to symptomatic patients only. Patients who do not have symptoms of urinary tract infection should not be cultured.

How should results be relayed to clinicians?

Table 3. Reporting Urine Culture: Best Practices for Diagnostic Stewardship of Urine Culture Reporting Included These Recommendations

Appropriate practices

- For urine culture reports, to:
- Inform clinicians that even high colony counts (ie, >100 000 CFU/mL) may not represent true infection in the absence of symptoms or signs^a
- O Nudge clinicians to not treat asymptomatic bacteriuria^a
- O Nudge clinicians to not treat mixed flora^a
 - Differentiate typical uropathogens vs contaminants^a
- Withhold urine culture results (including organism identification and antibiotic susceptibilities) when there are more than 2 unique bacterial strains identified in culture
- Preferentially report only Infectious Disease Society of America-recommended antibiotics if organism is susceptible
- Withhold fluoroquinolone susceptibilities unless there is resistance to preferred oral antibiotics

Inappropriate practices

- Nudge clinicians to not treat if there are <100 000 CFU/mL of bacteria
- Withhold information about urine culture organism identification or antibiotic susceptibilities unless the clinician contacts the clinical microbiology laboratory

Guidance is for all healthcare settings unless noted specifically. These recommendations apply to symptomatic patients only. Avoid unnecessary urine culturing in patients who do not have symptoms of true urinary tract infection.

Abbreviation: CFU, colony forming units/mL..

^aDue to expert disagreement, this recommendation does not extend to those undergoing a urological procedure.

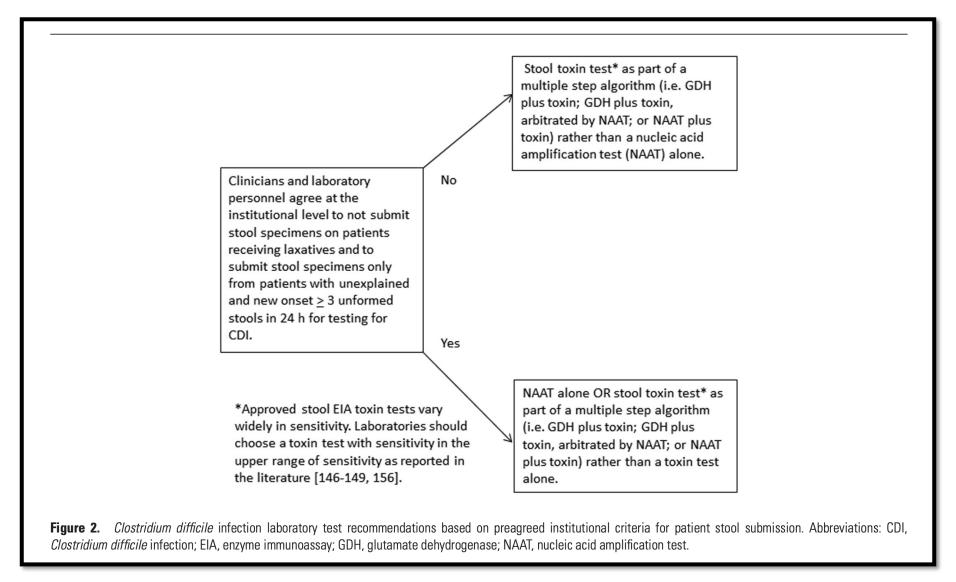
The approach at my institution

- Urine cultures ordered via "Urinalysis with reflex urine culture"
 - Simultaneously specimen collected, and urine culture will be run only when urinalysis shows ≥10 WBC/hpf
 - Microbiology cancels urine culture when UA ≤24 hours of urine culture has
 <10 WBC/hpf
- Standalone urine cultures allowed for:
 - Documented pyuria (≥10 WBC/hpf) ≤3 days
 - Pregnancy
 - Impending urological procedure
 - Neutropenia (ANC < 1000)
 - Infant (Age < 3 years)
 - Renal transplant within the preceding 6 months
 - Infectious diseases request
 - Research Protocol

Clostridioides difficile Infection (CDI) Testing

- No current laboratory test alone that can distinguish between CDI and C. difficile colonization
- Highly sensitive molecular diagnostic tests w/o clinical correlation will lead to over-diagnosis of CDI and increased facility CDI rates
- Diagnostic stewardship approaches with highest success include:
 - Multidisciplinary team, computerized clinical decision support, interventions, face-to-face feedback, and real-time evaluations
- Current guidelines recommend a two-step, algorithmic approach for testing

IDSA/SHEA endorses a multistep algorithm for CDI testing



We limit C diff PCR testing on discordant results

Component

C. diff GDH

C. DIFFICILE TOXIN

Value

Positive

Negative

A message from BWH Infectious Diseases:

Toxin Negative, Antigen Positive for C.difficile: Treatment usually not indicated (see below).

The C.difficile antigen test does not distinguish between asymptomatic colonization and clinical disease. The negative toxin assay makes active disease unlikely.

If your patient has signs of active C.difficile disease (severe diarrhea, fever, leukocytosis, and/or abdominal pain), PCR testing can help rule out C.difficile if negative but, like the antigen, a positive test does not distinguish between colonization and infection.

If you wish to get a PCR please call the Clostridium difficile Approval pager (30880) unless ID has been consulted, in which case you

can discuss with the ID consult team.

C diff PCR Approval pager = Antimicrobial Approval Pager

MRSA Nasal Screening

> Ann Pharmacother. 2019 Jun;53(6):627-638. doi: 10.1177/1060028018823027. Epub 2019 Jan 2.

Systematic Review of the Clinical Utility of Methicillin-Resistant Staphylococcus aureus (MRSA) **Nasal Screening for MRSA Pneumonia**

Melanie N Smith ¹, Amy L Brotherton ², Katherine Lusardi ³, Carrie A Tan ⁴, Drayton A Hammond 4

> Am J Health Syst Pharm. 2021 Dec 9;78(24):2236-2244. doi: 10.1093/aihp/zxab296.

Effect of rapid methicillin-resistant Staphylococcus aureus nasal polymerase chain reaction screening on vancomycin use in the intensive care unit

Calvin Diep 1, Lina Meng 1, Samaneh Pourali 1, Matthew M Hitchcock 2, William Alegria 1, Rebecca Swayngim ³, Ran Ran ⁴, Niaz Banaei ⁵, Stan Deresinski ⁷, Marisa Holubar ⁷

Affiliations + expand

PMID: 34297040 PMCID: PMC8661079 DOI: 10.1093/ajhp/zxab296

Free PMC article





> Cureus. 2019 Dec 13;11(12):e6378. doi: 10.7759/cureus.6378. Impact of a Pharmacist-driven Methicillin-resistant Staphylococcus aureus Polymerase Chain Reaction Nasal Swab Protocol on the De-escalation of Empiric Vancomycin in Patients with Pneumonia in a Rural **Healthcare Setting**

Precious Dadzie 1, Tyson Dietrich 2, John Ashurst 3

Affiliations + expand

PMID: 31938656 PMCID: PMC6957033 DOI: 10.7759/cureus.6378

Free PMC article

FULL TEXT LINKS



ACTIONS











Clinical Infectious Diseases









The Clinical Utility of Methicillin-Resistant *Staphylococcus* aureus (MRSA) Nasal Screening to Rule Out MRSA Pneumonia: A Diagnostic Meta-analysis With Antimicrobial Stewardship Implications

Diane M. Parente, Cheston B. Cunha, 23 Eleftherios Mylonakis, 23 and Tristan T. Timbrook

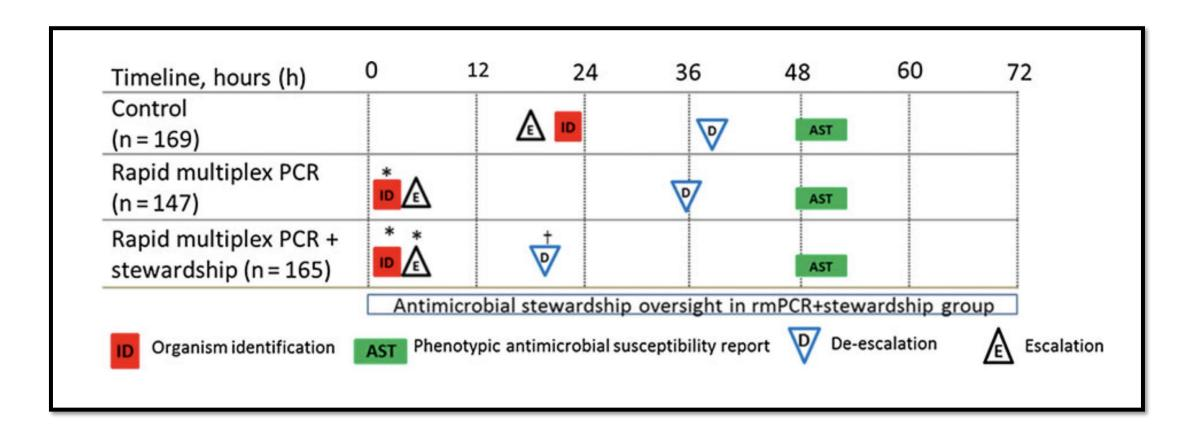
Department of Pharmacy, The Miriam Hospital, Infectious Disease Division, Rhode Island Hospital and The Miriam Hospital, and Division of Infectious Diseases, Brown University, Warren Alpert Medical School, Providence, Rhode Island: and ⁴Department of Pharmacy, University of Utah Health Care, Salt Lake City

Open Forum Infectious Diseases

Prospective Nasal Screening for Methicillin-Resistant Staphylococcus aureus in Critically Ill Patients With Suspected Pneumonia

Nicholas Raush, 1 Kevin D. Betthauser, 2 Karen Shen, 3 Tamara Krekel, 2 and Marin H. Kollef

Rapid Diagnostic Testing w/o ASP intervention



Conclusions

 The microbiology lab is an essential member of a multidisciplinary team in the provision of effective antimicrobial stewardship and management of HAIs

 Diagnostic stewardship requires a multimodal approach to decide which diagnostic tests are used, how they are ordered, and how the results relayed to providers and the ASP team