# Durability Testing of Antireflection Coatings for Solar Applications

G. Jorgensen National Renewable Energy Laboratory, USA

S. Brunold Institut für Solartechnik SPF, Switzerland

M. Köhl Fraunhofer Institute for Solar Energy Systems (ISE), Germany

P. Nostell and A. Roos Uppsala University, Sweden

H. Oversloot TNO Building and Construction Research, Netherlands

Presented at SPIE's 44<sup>th</sup> Annual Meeting and Exhibition Denver, Colorado July 18-23, 1999



1617 Cole Boulevard Golden, Colorado 80401-3393

NREL is a U.S. Department of Energy Laboratory Operated by Midwest Research Institute • Battelle • Bechtel

Contract No. DE-AC36-99-GO10337

#### NOTICE

The submitted manuscript has been offered by an employee of the Midwest Research Institute (MRI), a contractor of the US Government under Contract No. DE-AC36-99GO10337. Accordingly, the US Government and MRI retain a nonexclusive royalty-free license to publish or reproduce the published form of this contribution, or allow others to do so, for US Government purposes.

This report was prepared as an account of work sponsored by an agency of the United States government. Neither the United States government nor any agency thereof, nor any of their employees, makes any warranty, express or implied, or assumes any legal liability or responsibility for the accuracy, completeness, or usefulness of any information, apparatus, product, or process disclosed, or represents that its use would not infringe privately owned rights. Reference herein to any specific commercial product, process, or service by trade name, trademark, manufacturer, or otherwise does not necessarily constitute or imply its endorsement, recommendation, or favoring by the United States government or any agency thereof. The views and opinions of authors expressed herein do not necessarily state or reflect those of the United States government or any agency thereof.

Available electronically at <u>http://www.doe.gov/bridge</u>

Available for a processing fee to U.S. Department of Energy and its contractors, in paper, from:

U.S. Department of Energy Office of Scientific and Technical Information P.O. Box 62 Oak Ridge, TN 37831-0062 phone: 865.576.8401 fax: 865.576.5728 email: reports@adonis.osti.gov

Available for sale to the public, in paper, from: U.S. Department of Commerce National Technical Information Service 5285 Port Royal Road Springfield, VA 22161 phone: 800.553.6847 fax: 703.605.6900 email: orders@ntis.fedworld.gov online ordering: <u>http://www.ntis.gov/ordering.htm</u>



# Durability testing of antireflection coatings for solar applications

Gary Jorgensen<sup>a</sup>, Stefan Brunold<sup>b</sup>, Michael Köhl<sup>c</sup>, Per Nostell<sup>d</sup>, Henk Oversloot<sup>e</sup>, Arne Roos<sup>d</sup>

<sup>a</sup>National Renewable Energy Laboratory, Golden, CO 80401, USA

<sup>b</sup>Institut für Solartechnik SPF, Hochschule Rapperswil HSR, Switzerland

<sup>c</sup>Fraunhofer Institute for Solar Energy Systems (ISE), Freiburg, Germany

<sup>d</sup>Uppsala University, Department of Materials Science, Uppsala, Sweden

<sup>e</sup>TNO Building and Construction Research, Delft, Netherlands

## ABSTRACT

Antireflection (AR) coatings can be incorporated into highly transmitting glazings that, depending upon their cost, performance, and durability of optical properties, can be economically viable in solar collectors, agricultural greenhouses, and PV systems. A number of AR-coated glazings have been prepared under the auspices of the International Energy Agency (IEA) Working Group on Durability of Materials for Solar Thermal Collectors. The AR coatings are of two types, including 1) various sol-gels applied to glass and 2) an embossed treatment of sheet acrylic. Typically, for unweathered glazings, a 4–5% increase in solar-weighted transmittance has been achieved. For AR-coated glass, reflectance values as low as 0.5%–0.7% at selected wavelengths (680–720 nm) were obtained. To determine the durability of the hemispherical transmittance, several collaborating countries are testing these materials both outdoors and in accelerated weathering chambers. All materials exposed outdoors are affixed to mini-collector boxes to simulate flat-plate collector conditions. Results for candidate AR coatings weathered at geographically disperse outdoor test sites exhibit changes in spectral transmittance primarily in the high visible range (600–700 nm). Accelerated testing at measured levels of simulated solar irradiance and at different levels of laboratory-controlled relevant stress factors permits the time-dependent performance of these materials to be compared with measured results from in-service outdoor exposure conditions. Coating adhesion and performance loss resulting from dirt and dust retention are also discussed.

Keywords: Antireflection coatings, durability of optical properties, weathering, accelerated testing

## **1. INTRODUCTION**

AR coatings offer an energy-saving benefit for a variety of buildings and renewable energy applications. Highly transmissive glazings for flat- plate collectors significantly increase optical and collector system efficiency. If constant thermal losses are assumed, a 5% increase in solar transmittance could result in as much as a 10% improvement in energy collection efficiency. The energy gain resulting from increased transmittance was calculated using a "Solar Hot Water Systems" model<sup>1</sup> for a system in the Netherlands with 2.72-m<sup>2</sup> of collector area. For that location, the simulation predicted an additional energy gain that with current heating efficiencies, energy prices, and expected lifetime, results in additional energy savings of \$10/m<sup>2</sup>. By assuming a return on investment for half the expected collector lifetime, it would be cost beneficial if an AR coating could be applied for less than  $5/m^2$ . Such a cost is reasonable compared with coatings for window glazings that are far more complex and that demand much higher homogeneity than for flat-plate applications. Similar analyses for other applications indicate that AR coatings are economically attractive for greenhouse use if their added cost is less than  $7.5/m^2$ , and for photovoltaic use if the added cost is less than  $14/m^2$ .

Another important consideration in product development and commercialization is the durability of advanced components during in-use service conditions. AR coatings for visible wavelengths are commercially available, but they usually have reduced transmittance in the near infrared; consequently, the solar-weighted transmittance is not increased. AR-coated glazing samples produced by etching glass in fluosilicic acid were exposed outdoors for seven years in Sweden with less than 1% loss of transmittance (after cleaning)<sup>2</sup>. The durability and cleanability of other types of AR coatings is largely uncertain. To address these concerns, a number of new candidate AR coating formulations were identified, samples were prepared, and these were subjected to outdoor and accelerated durability testing. This effort was an international collaboration under the auspices of the IEA Working Group on Materials for Solar Thermal Collectors.

### **2. SAMPLE PREPARATION**

Samples of candidate AR-coated substrates were prepared by Fraunhofer Institutes (ISE, ISC, IWM) in Germany, and Uppsala University (UU) in Sweden. Coatings were applied to two types of substrate materials, low-iron float glass (OptiWhite) and sheet acrylic (Lucite). Uncoated substrates were also prepared for concurrent and comparative testing. A summary of the various constructions is provided in Table 1.

| Table 1. Candidate AR-Coating Sample Constructions |                          |                            |  |  |
|--|--------------------------|----------------------------|--|--|
| Coating  | Substrate                | Lab<br>Supplying<br>Sample |  |  |
| None   | OptiWhite Low Iron Glass |                            |  |  |
| Sol-gel  | OptiWhite Low Iron Glass | ISE                        |  |  |
| Sol-gel; 10% H <sub>2</sub> O, No Thermal Cure     | OptiWhite Low Iron Glass | UU                         |  |  |
| Sol-gel; 10% H <sub>2</sub> O, Thermal Cure        | OptiWhite Low Iron Glass | UU                         |  |  |
| Sol-gel; 50% H <sub>2</sub> O, Thermal Cure        | OptiWhite Low Iron Glass | UU                         |  |  |
| None   | Lucite Acrylic           |                            |  |  |
| Embossed AR Coating                                | Lucite Acrylic           | ISE                        |  |  |

Sol-gels have previously been proposed and discussed for AR coating applications for a number of solar technologies<sup>3</sup>. Germany prepared AR coatings using sol-gel on glass and an embossed/random surface structure on acrylic sheet substrates<sup>4</sup>. The latter are known as moth-eye AR coatings with periodic structures produced in photo-resist using a UV laser holographic process. Models of one- or two-dimensional periodic structures on these surfaces predict broadband (400–1600 nm) transmittances of 96.2% and 97.0%, respectively. The measured dependent increase in spectral transmittances of materials with AR coatings applied to glass or an acrylic substrate is clearly evident in Figures 1 and 2, respectively. An increase of more than 5% in solar-weighted transmittance is measured for an AR-coated glass, and an improvement greater than 4% is obtained for AR-coated acrylic.

Sol-gel coated glass substrates were prepared by a dip-coating process in Sweden<sup>5</sup>. Initially, both ethanol- and water-based sol-gels were tried. The advantage of water-based formulations is that high-temperature curing processes are avoided, and this provides an option for using heat-sensitive substrate materials such as polymers. Silica particles, which had diameters in the range 60–70 nm, were used to prevent smaller particles from filling in holes, and resulted in a better porosity, lower refractive index, and consequently better AR performance. Reflectance values as low as 0.5%–0.7% at selected wavelengths (680–720 nm) were obtained. Typically, an increase of 5% in solar-weighted transmittance (85%–86% to 90%–91%) was measured for both ethanol-based sol-gel coatings on glass and water based sol-gels on acrylic. A slight loss in transmittance was measured for glass substrate samples that were heat-treated, presumably because of an increase in film density and consequent increase in the refractive index.

Some adhesion problems were observed with the sol-gel coatings when they were applied to acrylic substrates. Surface cleaning (ultrasonic), or surface modification (e.g., glow discharge, chemical etch), or both were investigated in an attempt to improve the adhesion. These processes were unsuccessful in sufficiently improving the adhesion of sol-gel AR coatings deposited onto acrylic sheet substrates. Adhesion of the coatings to the polymer was poor because they cannot be cured at temperatures greater than the glass transition temperature of the acrylic.

AR coatings on glass substrates were prepared by a sol-gel process using carrier formulations both of 50% ethanol/50% water and 90% ethanol/10% water. The latter formulation was applied with and without thermal curing. For these sol-gel coated glass samples, heat-curing just over the softening temperature of glass ( $550^{\circ}-570^{\circ}C$ ) was found to harden the glass (essential in preventing cracking of glass by thermal gradients in collector cover plate applications) without adversely effecting the density (and therefore the antireflection properties) of the SiO<sub>x</sub> AR coating. The improved spectral transmittance of these various sol-gel formulations is shown in Figure 3. Both of the 10% water compositions exhibit nearly a 10% increase in transmittance centered around 500 nm. The enhanced transmittance resulting from thermal curing is most pronounced in the near-infrared (NIR) part of the spectrum. For the same 10% water composition, thermal curing results in an additional 1% transmittance at wavelengths greater than 1000 nm. The thermally cured 50% water formulation results in an increase of about 2.5% NIR transmittance, although the maximum in the visible is shifted to 600 nm.

## **3. ENVIRONMENTAL EXPOSURE TESTING**

Samples of AR-coated glazings were subjected to in-service outdoor and accelerated laboratory exposure conditions. Outdoor testing was carried out in Switzerland at the Institut für Solartechnik (SPF), Germany (at ISE in Freiburg), and at three sites in the United States (Golden, CO; Phoenix, AZ; and Miami, FL). A precise and detailed knowledge of the specific environmental stress conditions experienced by weathered samples is needed to allow understanding of site-specific performance losses and to permit service lifetime prediction of candidate AR coatings. Consequently, each operational exposure site is fully equipped with appropriate meteorological and radiometric instrumentation and data-logging capability.

Accelerated exposure testing was also carried out at the temperature (T), and relative humidity (RH), in each chamber as given in Table 2. An Atlas Ci5000 Weather-Ometer<sup>®</sup> was used in the U.S. and custom-designed HS-Simulatorens were used in Germany and Switzerland. The Ci5000 uses a xenon-arc lamp filtered to provide a close match with a terrestrial air mass 1.5 spectrum; the European chambers use an unfiltered metal halide (HMI) lamp source that has an enhanced UV-B ( $\lambda = 280-315$  nm) intensity. The measured irradiance for the light used in the three countries is shown in Figure 4 (compared with a 2X global terrestrial standard spectrum<sup>6</sup>). Note especially that the HS-Simulatoren chambers expose at considerably higher levels of UV-B compared with even a 2X terrestrial solar spectrum. Parallel testing with relevant stress factors at different levels was intended to allow the sensitivity of materials degradation to these factors to be quantified, and allow damage function models to be evaluated. This in turn can be used to compare the time-dependent performance of these materials with measured results from in-service outdoor exposure.

| Table 2. Accelerated Weathering Chamber Exposure Conditions |                  |                              |  |  |
|---|------------------|------------------------------|--|--|
| Country   | Temperature (°C) | <b>Relative Humidity (%)</b> |  |  |
| Germany   | 40               | 95                           |  |  |
| Switzerland   | 80               | 40                           |  |  |
| United States   | 60               | 80                           |  |  |

Samples were exposed outdoors using mini-collector boxes as specified by ASTM testing standards<sup>7</sup>, except that the absorber coatings applied to the interior of the stainless steel boxes were black chrome selective surfaces. Samples exposed outdoors were 15 cm x 15 cm; samples exposed in the accelerated weathering chambers were 7.5 cm x 7.5 cm. To prevent stray light from being incident on the samples (thereby resulting in an unmeasured level of light exposure), a black-chrome selective coated opaque material was placed behind the glazings during exposure to block unrealistic back-scattered light. The selective coating minimizes excessive thermal loading of the glazing samples; an air gap  $\geq 2$  cm between the glazing samples and the opaque back material was used to allow additional convective heat transfer away from the glazing.

# 4. OPTICAL CHARACTERIZATION

For flat-plate collector applications, AR coatings are used to increase the hemispherical transmittance of the glazing. Thus, the measure of performance that was chosen to quantify degradation was near normal direct-hemispherical transmittance ( $\tau_{2\pi}$ ) over a specified wavelength range ( $\Delta\lambda$ ) after some time of exposure (t), weighted by a terrestrial air mass 1.5 global solar spectrum<sup>6,8</sup>. The wavelengths between 600–700 nm were chosen because for AR-coated glazings, this spectral region is particularly sensitive to degradation effects, thereby potentially providing a very rapid quantification of performance loss. The hemispherical transmittance performance parameter is then given by Eq. (1),

$$\tau_{2\pi}(\Delta\lambda = 600 - 700 \text{ nm}, t) = \frac{\int_{\lambda=600 \text{ nm}}^{\lambda=700 \text{ nm}} (\lambda, t) I(\lambda) d\lambda}{\int_{\lambda=600 \text{ nm}}^{\lambda=700 \text{ nm}} I(\lambda) d\lambda}$$
(1)

in which  $I(\lambda)$  is the solar spectral irradiance<sup>6</sup>. Broadband performance loss, such as  $\tau_{2\pi}$  weighted across the entire solar spectrum ( $\Delta\lambda = 250-2500$  nm), would be much less sensitive to narrowband degradation and consequently less useful as a rapid indicator of durability.

All samples were optically characterized prior to exposure (t=0) and then periodically as a function of weathering. For samples exposed outdoors, half of the exposed sample surface was measured as received (uncleaned) and then after cleaning; the other half of the exposed sample surface was measured as received (that is, it is never intentionally cleaned, to give an indication of the effect of cumulative soiling). Optical measurements were carried out according to standard test procedures<sup>8</sup> by the country in which the samples were being exposed. A comparison of the spectral optical measurements of unweathered AR-coated acrylic performed in the three countries is shown in Figure 5; the overall agreement is very good. All data were then analyzed according to Eq. (1).

#### **5. TEST RESULTS**

In Figures 6-12, the actual measurements are indicated by the various symbols used; these symbols are connected by lines to allow easy association of common data and to help identify trends. The optical durability of sol-gel coated glass prepared by ISE after exposure outdoors at three sites in the U.S. and in Switzerland and Germany is shown in Figure 6. For the data on samples exposed outdoors, measurements were made as received from field exposure and then after cleaning. This results in two data points at the same exposure time. Generally, the lower value is obtained before cleaning and the higher value after cleaning, although occasionally this pattern is anomalously reversed. For the AR-coated glass, little loss in transmittance between 600–700 nm has been observed. After cleaning, the transmittance of samples exposed in Golden, CO, for more than a year is the same as the initial value. However, a 2% loss in transmittance is experienced by samples exposed in Phoenix, AZ, for the same time. Exposure at the Miami, FL, site is even a harsher environment as shown by the rapid loss of about 4% transmittance (in just one month) that persists after almost a year, even after cleaning.

The AR-coated acrylic material demonstrates very good optical durability at all three sites in the U.S. (Figure 7). After weathering for about a year the transmittance between 600–700 nm can be restored to within 1% of their initial values by cleaning. For this sample, it appears easier to remove dirt and dust deposited during exposure in the U.S. than it is to remove soil accumulated in Europe. Samples exposed in Switzerland and Germany have lost more than 2% in transmittance after weathering for only about six months.

Results are presented in Figures 8–10 for samples (exposed in the U.S. only) having AR coatings made using sol-gel formulations of 10% water/no thermal cure, 10% water/thermal cure, and 50% water/thermal cure. All three formulations exhibit a rapid (0–3 months) loss of 7% to 10% transmittance when exposed in Phoenix, AZ, and Golden, CO. However, upon further weathering, these samples regain most of these losses that result in only net transmittance losses of 1%–3% between 600–700 nm after 250–325 days. The transmittance changes are similar for all three formulations at these two sites. Miami, FL, is the most severe environment for these coatings. After 300 days exposure, both of the 10%-water formulations have lost roughly 4% transmittance, whereas the 50%-water composition has lost more than 6% transmittance, even after cleaning.

In general, weathering of these AR-coated glazings in accelerated exposure chambers produces less degradation than experienced during exposure to in-service real-time conditions. Figures 11 and 12 present results for the AR-coated glass and acrylic materials, respectively. The data (symbols) represent average values for whatever number of sample replicates were available (typically, 3); the error bars are for  $\pm$  one standard deviation. These data show that the coated materials tested are fairly insensitive to the simulated solar irradiance, temperature, and moisture to which they were subjected (see Table 2 and Figure 3).

Exposure to, and accumulation of, dust and dirt during outdoor exposures appear to be the most important factors in causing losses in the transmittance of these materials.

#### 6. CONCLUSIONS

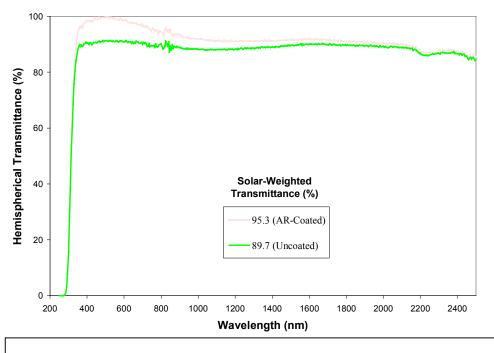
The time-dependent changes in hemispherical transmittance of several state-of-the-art AR-coated glazing materials have been assessed for exposure to outdoor and laboratory-controlled environmental conditions. Preliminary results show that the candidate constructions studied are promising and merit further consideration and evaluation. Exposure of samples to five different outdoor sites indicates that the relative severity of the sites in terms of loss in hemispherical transmittance for AR-coated glass is: Miami, FL is the most harsh, followed by Phoenix, AZ, and then Golden, CO; Switzerland and Germany are roughly equivalent and are the least harsh. This ranking is different for AR-coated acrylic where Switzerland and Germany are again similar but are now the most harsh, followed by Phoenix, AZ, Golden, CO, and Miami, FL (least harsh). The AR coatings that were tested do not appear to be particularly susceptible to degradation from exposure to simulated solar irradiance, temperature, or relative humidity to which they have been exposed during durability testing. Soiling seems to be the prime cause of degradation in hemispherical transmittance. For improving the durability in hemispherical transmittance, a fundamental understanding of soiling mechanisms and cleaning processes is needed. This will allow improvements to be made in the durability of these coated materials. In addition, an accelerated testing device needs to be developed that better simulates in-service exposure conditions.

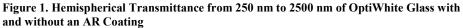
#### ACKNOWLEDGEMENTS

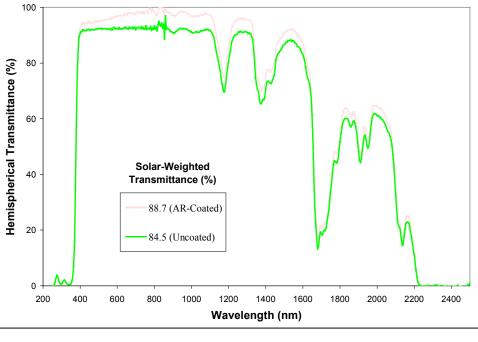
The authors would like to express their thanks to all the participating material experts in the Solar Thermal Materials Working Group of the IEA Solar Heating and Cooling Programme. The Swiss participation in the IEA work was financed by the Federal Office of Energy (BFE), the Swedish participation by the SCBR and SNEA, the U.S. participation by the Department of Energy Solar Heat Program, the Dutch participation by NOVEM, and the German participation by the BMBF.

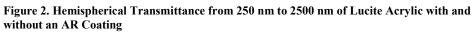
#### REFERENCES

- H. Oversloot, and A. Veenstra, "Cost benefit analysis of antireflection coatings in solar collectors, agricultural greenhouses and PV systems," IEA Solar Heating and Cooling Program Working Group on Materials in Solar Thermal Collectors Report, TNO Building and Construction Research, Delft, Netherlands, September 30, 1998.
- 2. G K. Chinyama, A. Roos, and B. Karlsson, "Stability of antireflection coatings for large area glazing," *Solar Energy* **50**, pp. 105-111, 1993.
- 3. R. B. Pettit and C. J. Brinker, "Use of sol-gel thin films in solar energy applications," *Solar Energy Materials* 14, pp. 269-287, 1986.
- 4. A. Gombert, et al., "Glazing with very high solar transmittance," Solar Energy 62, pp. 177-188, 1998.
- 5. P. Nostell, A. Roos, and B. Karlsson, "Optical and mechanical properties of solgel antireflective films for solar energy applications," Accepted *Thin Solid Films*, 1999.
- ASTM Standard E 892-87 (Reapproved 1992), "Standard Tables for Terrestrial Solar Spectral Irradiance at Air Mass 1.5 for a 37° Tilted Surface," *Annual Book of ASTM Standards*, Vol. 12.02, pp. 487-494, American Society of Testing and Materials, Philadelphia, 1993.
- ASTM Standard E 782-86 (Reapproved 1991), "Standard Practice for Exposure of Cover Materials for Solar Collectors to Natural Weathering Under Conditions Simulating Operational Mode," *Annual Book of ASTM Standards*, Vol. 12.02, pp. 367-371, American Society of Testing and Materials, Philadelphia, 1995.
- 8. ASTM Standard E 903-82 (Reapproved 1992), "Standard Test Method for Solar Absorptance, Reflectance, and Transmittance of Materials Using Integrating Spheres", *Annual Book of ASTM Standards*, Vol. 12.02, pp. 465-473, American Society of Testing and Materials, Philadelphia, 1995.









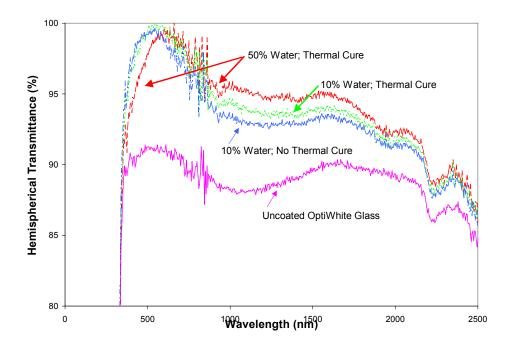
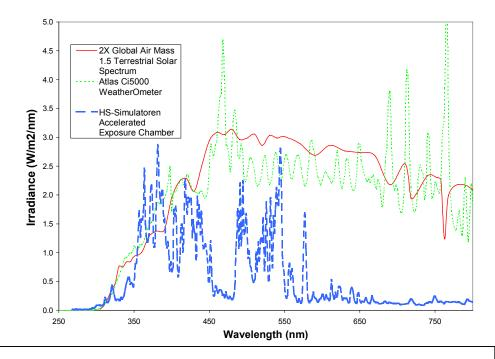
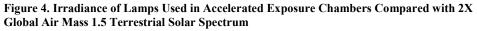
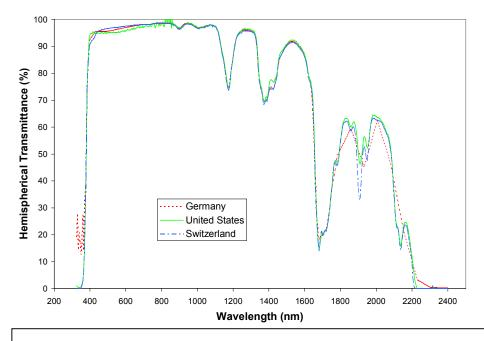
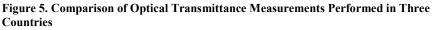


Figure 3. Hemispherical Transmittance from 250 nm to 2500 nm for Various Sol-Gel AR-Coating Formulations Prepared at Uppsala University









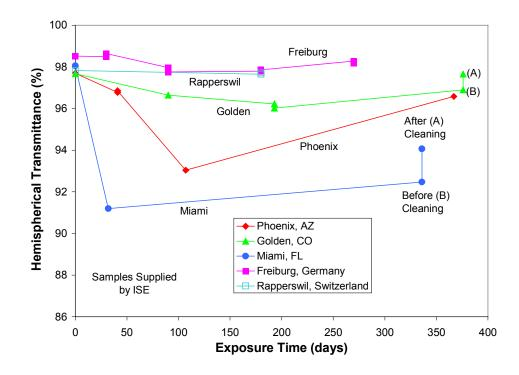


Figure 6. Hemispherical Transmittance between 600–700 nm for AR-Coated Glass as a Function of Time at Five Different Outdoor Exposure Sites

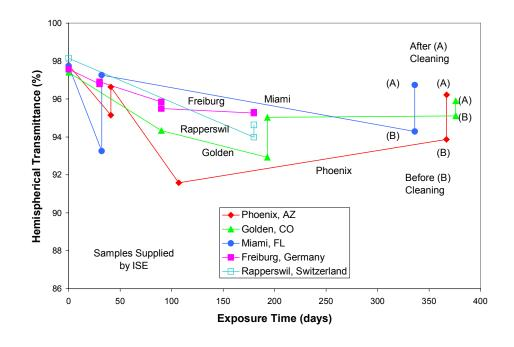


Figure 7. Hemispherical Transmittance between 600–700 nm for AR-Coated Acrylic as a Function of Time at Five Different Outdoor Exposure Sites

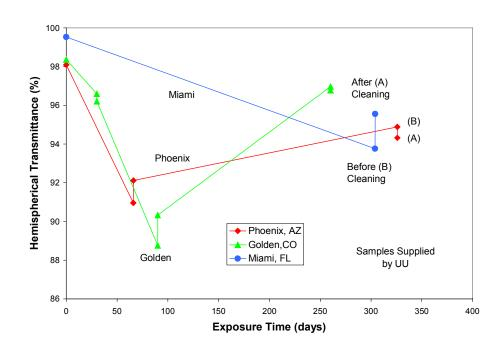
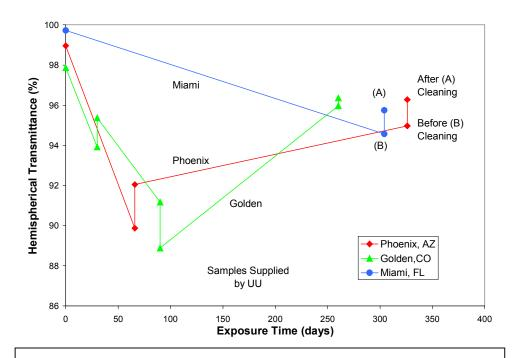
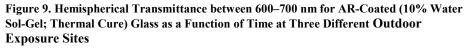


Figure 8. Hemispherical Transmittance between 600–700 nm for AR-Coated (10% Water Sol-Gel; No Thermal Cure) Glass as a Function of Time at Three Different Outdoor Exposure Sites





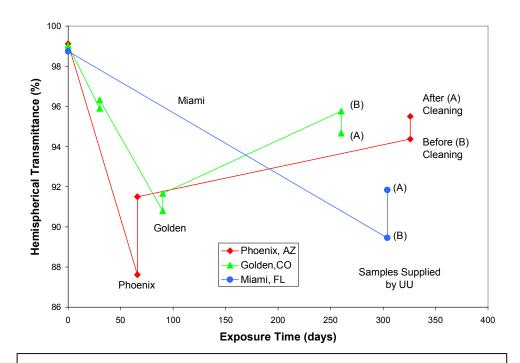
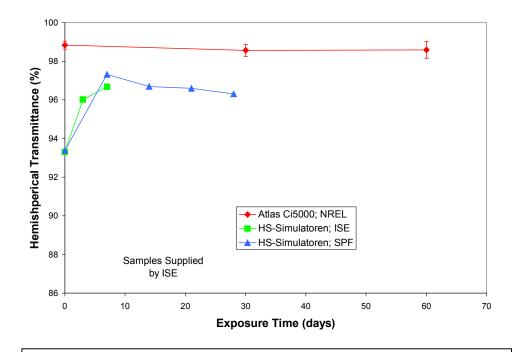
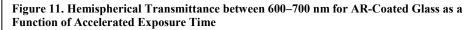


Figure 10. Hemispherical Transmittance between 600–700 nm for AR-Coated (50% Water Sol-Gel; Thermal Cure) Glass as a Function of Time at Three Different Outdoor Exposure Sites





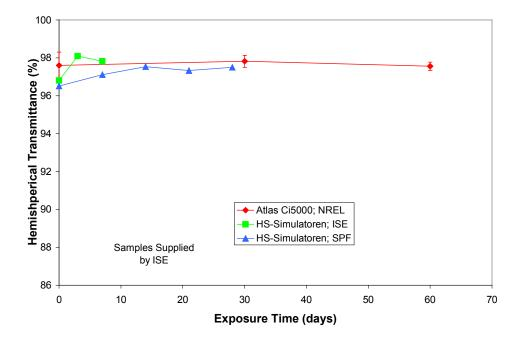


Figure 12. Hemispherical Transmittance between 600–700 nm for AR-Coated Acrylic as a Function of Accelerated Exposure Time

| REPORT DOCUMENTATION PAGE   |  |  | Form Approved<br>OMB NO. 0704-0188                |  |  |
|---|--|--|---|--|--|
| Public reporting burden for this collection of information is estimated to average 1 hour per response, including the time for reviewing instructions, searching existing data sources, gathering and maintaining the data needed, and completing and reviewing the collection of information. Send comments regarding this burden estimate or any other aspect of this collection of information, including suggestions for reducing this burden, to Washington Headquarters Services, Directorate for Information Operations and Reports, 1215 Jefferson Davis Highway, Suite 1204, Arlington, VA 22202-4302, and to the Office of Management and Budget, Paperwork Reduction Project (0704-0188), Washington, DC 20503.  |  |  |   |  |  |
| 1. AGENCY USE ONLY (Leave blank)  | 2. REPORT DATE<br>September 1999                               | 3. REPORT TYPE AND DATES COVERED<br>Conference paper       |   |  |  |
| 4. TITLE AND SUBTITLE<br>Durability Testing of Antireflection Coatings for Solar Applications   |  |  | 5. FUNDING NUMBERS                                |  |  |
| 6. AUTHOR(S)<br>G. Jorgensen, S. Brunold, M. Köhl, P. Nostell, H. Oversloot, and A. Roos  |  |  | C<br>TA: SH912002                                 |  |  |
| 7. PERFORMING ORGANIZATION NAME(S) AND ADDRESS(ES)  |  |  | 8. PERFORMING ORGANIZATION<br>REPORT NUMBER       |  |  |
| 9. SPONSORING/MONITORING AGENCY NAME(S) AND ADDRESS(ES)<br>National Renewable Energy Laboratory<br>1617 Cole Blvd.  |  |  | 10. SPONSORING/MONITORING<br>AGENCY REPORT NUMBER |  |  |
| Golden, CO 80401-3393   |  |  | CP-520-26843                                      |  |  |
| 11. SUPPLEMENTARY NOTES   |  |  |   |  |  |
| 12a. DISTRIBUTION/AVAILABILITY STATEMENT<br>National Technical Information Service<br>U.S. Department of Commerce<br>5285 Port Royal Road<br>Springfield, VA 22161  |  |  | 12b. DISTRIBUTION CODE                            |  |  |
| 13. ABSTRACT ( <i>Maximum 200 words</i> )<br>Antireflection (AR) coatings can be incorporated into highly transmitting glazings that, depending on their cost, performance, and durability of optical properties, can be economically viable in solar collectors, agricultural greenhouses, and PV systems. A number of AR-coated glazings have been prepared under the auspices of the International Energy Agency (IEA) Working Group on Durability of Materials for Solar Thermal Collectors. The AR coatings are of two types, including 1) various sol-gels applied to glass and 2) an embossed treatment of sheet acrylic. Typically, for unweathered glazings, a 4%–5% increase in solar-weighted transmittance has been achieved. For AR-coated glass, reflectance values as low as 0.5%–0.7% at selected wavelengths (680–720 nm) were obtained. To determine the durability of the hemispherical transmittance, several collaborating countries are testing these materials both outdoors and in accelerated weathering chambers. All materials exposed outdoors are affixed to mini-collector boxes to simulate flat-plate collector conditions. Results for candidate AR coatings weathered at geographically disperse outdoor test sites exhibit changes in spectral transmittance primarily in the high visible range (600–700 nm). Accelerated testing at measured levels of simulated solar irradiance and at different constant levels of temperature and relative humidity have been performed in different countries. Parallel testing with different levels of laboratory-controlled relevant stress factors permits the time-dependent performance of these materials to be compared with measured results from in-service outdoor exposure conditions. Coating adhesion and performance loss resulting from dirt and dust retention are also discussed. |  |  |   |  |  |
| 14. SUBJECT TERMS   |  |  | 15. NUMBER OF PAGES                               |  |  |
| photovoltaics ; antireflection coatings ; durability of optical properties ; weathering ; accelerated testing   |  |  | 16. PRICE CODE                                    |  |  |
| 17. SECURITY CLASSIFICATION<br>OF REPORT<br>Unclassified  | 18. SECURITY<br>CLASSIFICATION<br>OF THIS PAGE<br>Unclassified | 19. SECURITY CLASSIFICATION<br>OF ABSTRACT<br>Unclassified | 20. LIMITATION OF ABSTRACT                        |  |  |

NSN 7540-01-280-5500