
# Instruction on Registration Procedure of Chinese Tests

1. Select the language to use



2. Login official website (www.chinesetest.cn) .login to register



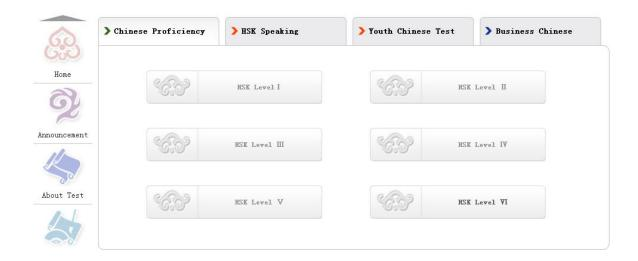
\* For registered users, please verify the email address first according to the prompts on the website when log in.

For new user registration, please input the VALID email address correctly to receive the verification email.

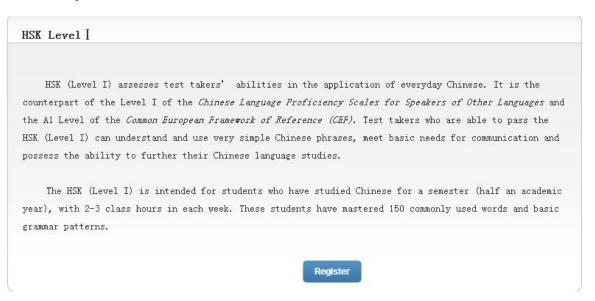
3, login successful, click "Register Now". Enter to the registration page.



4, select test level



## 5. click "Register"



6, select test center, test date and related informations

## HSK Levell--Registration--Test Center Choosing

Tips: Please use IE browser (above Version 6.0) or Firefox browser. Other browsers are not supported temporarily.

Continent:	Please Select ▼	* Please select the continenet with the most convenient test site for you.  Please select continent.
Country/Region :	Please Select ▼	* Please select the country/area with the most convenient test site for you  • No countries/regions matching your search were found; please change your requirement and try again.
Test format:	Paper-based Test     Internet-based Test	* Please select test format
Test Center:	Please Select ▼	* Please select your desired test location • Please select test center.
Test Date:	Please Select ▼	* Test time to participate in the test  Please select test date.
☑ I have read	d and agreed to the Instructions	*

7, Fill in personal information

#### HSK Levell -- Registration -- Test Taker Information

Tips: Please use IE browser (above Version 6.0) or Firefox browser. Other browsers are not supported temporarily. User Name: 798370936@qq.com \* Please input the surname and firstname on your valid certificate Name: Please enter name as on your certificate Please input your correct Chinese Chinese Name: Gender: female \* Click "Browse" to select \* Click "Input Box" to enter your birth Birthday: date Birthday format error! \* Enter your nationality Nationality: --Please Select--Please select nationality \* Enter your fisrt language, i.e.mother Mother Tongue: --Please Select-language Please select mother tongue \* Select your valid certificate with a ID Type: Passport number of 3-38 characters. \* Valid certificate number of your selected ID type ID Card Number: Select your valid certificate with a number of 3-38 characters. \* Enter your available telephone number Telephone Number: Please enter telephone number with 6-20 digits! 您是: O Student In-service professionals Others (Freelance) How long have you been learning Below 6 months • \* Please Select Chinese: Address: Enter your address Notes: Limted to 0-50 characters or Chinese characters, including symbols?

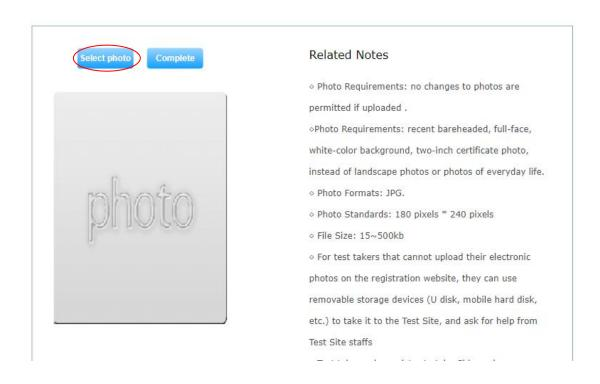
8. Upload personal picture. Click "Select photo"

Previous

**Next Step** 

#### HSK-级 -- Registration -- Photo Upload

It is suggested to visit the website through Chrome browser or Firefox browser.



9. Click complete, Photo uploaded successfully

#### HSK-级 -- Registration-- Photo Upload

Tips: Please use IE browser (above Version 6.0) or Firefox browser. Other browsers are not supported temporarily.



10. Confirmation of personal information and then submitted

User Name	798370936@qq.com	Photo	
Name	0000		
Chinese Name	00		
Gender	Male		
Birthday	0000-00-00		
Telephone Number	0000000		
Address			
Nationality	CHINA		
Mother Tongue	Chinese		
ID Type	Passport		
ID Card Number	00000000		
How long have you been learning Chinese:	Below 6 months		
您是:	Others (Freelance)		
Test Type	HSK—级		
Test Date	2015-11-14		
Name of test sites	日本青少年育成协会		
Test Location			

Previous Confirm an

### 11, Payment

Contact the local test center for confirmation and the account information.

Make the payment, and the local test center will mark your registration record as paid after they confirmed your payment.

### 12, Print admission ticket

Find and print your admission ticket 1 week before the testing date in your personal information center, and follow the notice to prepare for your test.