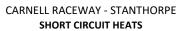


# **Short Circuit Motor Sport Association**

29th / 30th October 2022

### Round 4 - 2022 QLD-NSW SPRINT CHALLENGE



### HEAT 1



Car No	Driver Name	Total Time	Best Lap	Lap1	Lap2	Lap3	Lap4	Lap5	Lap6	Lap7	Lap8
AA54	Neil Burley	05:07.313	4	00:44.796	00:42.547	00:42.913	00:41.902	00:42.372	00:46.197	00:46.585	
AA82	Ashley McKenzie	05:36.980	6	00:43.140	00:42.475	00:43.066	00:41.887	00:42.074	00:40.479	00:40.918	00:42.940
AA86	Neil Esplin	05:11.681	3	00:41.869	00:38.470	00:37.352	00:38.293	00:39.146	00:38.887	00:38.680	00:38.985
<b>AA88</b>	Craig Manteufel	05:28.307	8	00:43.473	00:40.888	00:40.813	00:40.623	00:40.833	00:40.720	00:40.543	00:40.414
AB79	Guy Nawratzki	05:13.736	2	00:40.789	00:38.749	00:39.026	00:39.231	00:39.039	00:38.823	00:38.906	00:39.173
AC7	Leonard Griffiths	05:11.004	5	00:39.608	00:39.016	00:38.048	00:38.288	00:38.024	00:38.685	00:39.034	00:40.302
AD14	Shane Hill	05:01.622	7	00:40.267	00:38.104	00:37.036	00:37.067	00:37.063	00:37.230	00:36.827	00:38.029
AD18	Dallas Wolff	04:59.087	3	00:39.105	00:37.430	00:36.663	00:36.998	00:36.689	00:36.826	00:37.488	00:37.888
AD50	Paul Bond	04:55.537	3	00:38.764	00:36.882	00:36.212	00:36.719	00:36.683	00:36.966	00:36.433	00:36.878
AD69	Waine Gersekowski	04:58.700	3	00:39.524	00:36.801	00:36.605	00:36.860	00:36.737	00:36.832	00:37.563	00:37.778
AD77	Brett Kirkland	05:20.090	3	00:42.811	00:39.482	00:39.223	00:39.263	00:39.738	00:39.550	00:39.685	00:40.337

#### HEAT 2

Car No	Driver Name	Total Time	Best Lap	Lap1	Lap2	Lap3	Lap4	Lap5	Lap6	Lap7	Lap8
AA54	Neil Burley	05:29.214	7	00:42.008	00:41.030	00:40.458	00:40.532	00:42.128	00:41.074	00:40.318	00:41.665
AA82	Ashley McKenzie	05:27.273	4	00:41.682	00:40.532	00:40.562	00:40.304	00:41.237	00:40.949	00:40.512	00:41.495
AA86	Neil Esplin	05:04.155	7	00:41.441	00:38.416	00:37.816	00:37.153	00:37.314	00:37.569	00:37.007	00:37.440
<b>AA88</b>	Craig Manteufel	05:25.889	4	00:42.600	00:40.416	00:40.515	00:40.170	00:40.820	00:40.254	00:40.503	00:40.610
AB79	Guy Nawratzki	05:15.489	2	00:40.577	00:39.049	00:39.071	00:39.407	00:39.262	00:39.399	00:39.361	00:39.365
AC7	Leonard Griffiths	05:09.959	3	00:40.053	00:38.045	00:37.960	00:38.223	00:38.235	00:38.326	00:39.060	00:40.057
AD14	Shane Hill	05:00.628	3	00:39.211	00:37.261	00:37.125	00:37.427	00:37.586	00:37.437	00:37.180	00:37.400
AD18	Dallas Wolff	05:00.340	4	00:40.139	00:37.662	00:36.865	00:36.616	00:37.204	00:37.576	00:36.872	00:37.406
AD50	Paul Bond	04:55.834	4	00:39.293	00:37.063	00:36.980	00:35.685	00:36.129	00:36.049	00:36.433	00:38.202
AD69	Waine Gersekowski	04:51.973	2	00:37.734	00:36.046	00:36.283	00:36.227	00:36.336	00:36.245	00:36.558	00:36.544
AD77	Brett Kirkland	05:19.883	7	00:43.456	00:40.197	00:39.920	00:39.396	00:39.357	00:39.124	00:39.063	00:39.371

#### HEAT 3


Car No	Driver Name	Total Time	Best Lap	Lap1	Lap2	Lap3	Lap4	Lap5	Lap6	Lap7	Lap8	Lap9	Lap10
AA54	Neil Burley	06:44.273	2	00:44.469	00:42.422	00:43.374	00:43.225	00:44.919	00:42.721	00:45.491	00:47.646	00:46.758	00:48.168
AA82	Ashley McKenzie	06:11.425	7	00:42.671	00:40.592	00:40.567	00:41.061	00:41.269	00:41.895	00:41.764	00:40.012	00:41.304	00:41.557
AA86	Neil Esplin	06:31.911	3	00:40.420	00:38.679	00:38.534	00:39.294	00:38.937	00:39.364	00:39.151	00:38.821	00:39.675	00:39.036
<b>AA88</b>	Craig Manteufel	06:13.409	7	00:42.055	00:41.647	00:40.643	00:41.045	00:41.490	00:41.946	00:43.268	00:40.585	00:41.631	00:40.588
AB79	Guy Nawratzki	05:51.895	2	00:38.804	00:38.704	00:39.005	00:39.198	00:39.099	00:39.202	00:39.240	00:38.952	00:39.433	00:39.356
AC7	Leonard Griffiths	05:45.254	1	00:37.962	00:38.103	00:38.123	00:38.660	00:38.362	00:38.351	00:38.418	00:38.360	00:38.419	00:38.858
AD14	Shane Hill	DNF	3	00:38.282	00:38.120	00:37.673	00:38.324	00:16.933	DNF				
AD18	Dallas Wolff	05:32.556	4	00:36.739	00:36.744	00:36.674	00:36.558	00:36.951	00:36.569	00:37.083	00:37.316	00:36.860	00:38.013
AD50	Paul Bond	05:33.897	2	00:36.874	00:36.074	00:36.218	00:36.210	00:37.100	00:36.657	00:40.125	00:36.902	00:36.865	00:37.972
AD69	Waine Gersekowski	05:30.464	2	00:36.845	00:35.823	00:36.256	00:36.368	00:36.718	00:36.600	00:37.063	00:37.191	00:37.213	00:37.104
AD77	Brett Kirkland	06:06.682	8	00:44.002	00:39.607	00:40.500	00:40.624	00:40.743	00:40.146	00:42.671	00:39.728	00:39.470	00:39.936



# **Short Circuit Motor Sport Association**

29th / 30th October 2022

## Round 4 - 2022 QLD-NSW SPRINT CHALLENGE





#### HEAT 4

Car No	Driver Name	Total Time	Best Lap	Lap1	Lap2	Lap3	Lap4	Lap5	Lap6	Lap7	Lap8	Lap9	Lap10	Lap11	Lap12
AA54	Neil Burley	07:27.807	2	00:43.800	00:41.423	00:42.052	00:43.841	00:44.165	00:45.781	00:46.967	00:47.311	00:45.887	00:46.580		
AA82	Ashley McKenzie	07:28.498	8	00:43.130	00:40.810	00:40.752	00:40.151	00:40.010	00:40.405	00:40.113	00:39.536	00:40.208	00:40.908	00:42.476	
AA86	Neil Esplin	07:41.445	3	00:40.468	00:38.769	00:37.327	00:37.610	00:38.550	00:38.532	00:38.961	00:39.065	00:38.617	00:37.587	00:37.684	00:38.276
<b>AA88</b>	Craig Manteufel	08:02.479	3	00:42.450	00:40.824	00:40.280	00:40.611	00:40.484	00:41.183	00:42.841	00:46.298	00:47.255	00:51.303	00:48.951	
AB79	Guy Nawratzki	08:02.626	4	00:40.762	00:40.119	00:39.664	00:39.428	00:39.773	00:39.558	00:39.686	00:41.759	00:39.930	00:39.710	00:41.072	00:41.165
AC7	Leonard Griffiths	07:45.011	3	00:40.021	00:38.288	00:38.217	00:38.407	00:38.663	00:38.625	00:38.850	00:38.891	00:38.824	00:38.703	00:38.363	00:39.161
AD14	Shane Hill	07:34.207	2	00:38.897	00:37.174	00:37.625	00:37.242	00:37.432	00:37.797	00:38.241	00:38.137	00:37.905	00:38.086	00:37.678	00:37.993
AD18	Dallas Wolff	07:24.955	7	00:38.178	00:36.962	00:37.702	00:36.976	00:36.798	00:36.626	00:36.569	00:36.894	00:37.040	00:36.722	00:37.520	00:36.968
AD50	Paul Bond	DNF	3	00:37.665	00:36.398	00:36.139	00:36.142	00:36.222	00:36.557	00:38.517	00:43.073	DNF			
AD69	Waine Gersekowski	07:23.922	2	00:37.619	00:36.193	00:36.668	00:36.890	00:36.699	00:36.580	00:37.040	00:36.938	00:37.488	00:37.243	00:37.267	00:37.299
AD77	Brett Kirkland	08:01.165	3	00:42.172	00:39.508	00:38.844	00:38.878	00:39.619	00:40.041	00:39.294	00:40.102	00:39.657	00:40.604	00:40.653	00:41.794

#### HEAT 5

HLAI 3	ILNI J												
Car No	Driver Name	Total Time	Best Lap	Lap1	Lap2	Lap3	Lap4	Lap5	Lap6	Lap7	Lap8		
AA54	Neil Burley	05:21.306	2	00:44.036	00:42.875	00:43.947	00:44.311	00:43.950	00:49.783	00:52.404			
AA86	Neil Esplin	05:10.688	2	00:40.043	00:38.126	00:38.601	00:38.459	00:38.573	00:38.861	00:38.835	00:39.190		
<b>AA88</b>	Craig Manteufel	05:29.363	5	00:43.340	00:40.845	00:41.099	00:40.629	00:40.545	00:40.649	00:41.056	00:41.200		
AC7	Leonard Griffiths	05:11.305	4	00:39.913	00:39.172	00:38.717	00:38.358	00:38.655	00:38.766	00:39.010	00:38.715		
AD14	Shane Hill	05:02.181	4	00:39.823	00:37.968	00:37.180	00:37.070	00:38.037	00:37.463	00:37.266	00:37.373		
AD18	Dallas Wolff	04:57.316	6	00:39.630	00:36.799	00:36.900	00:37.101	00:36.634	00:36.556	00:36.910	00:36.787		
AD69	Waine Gersekowski	04:57.071	3	00:38.595	00:36.740	00:36.457	00:36.822	00:36.898	00:37.280	00:37.315	00:36.963		
AD77	Brett Kirkland	04:57.392	2	00:40.997	00:39.337	00:56.910	00:39.727	00:40.554	00:39.649	00:40.218			

#### HEAT 6


	LATO													
Car No	Driver Name	Total Time	Best Lap	Lap1	Lap2	Lap3	Lap4	Lap5	Lap6	Lap7	Lap8			
AA54	Neil Burley	05:02.029	3	00:43.937	00:42.202	00:42.116	00:43.225	00:43.171	00:43.568	00:43.809				
AA82	Ashley McKenzie	05:26.367	8	00:42.986	00:40.314	00:40.275	00:40.688	00:41.139	00:40.206	00:40.601	00:40.159			
AA86	Neil Esplin	05:08.889	5	00:40.440	00:39.318	00:39.258	00:39.025	00:37.340	00:37.510	00:37.479	00:38.520			
<b>AA88</b>	Craig Manteufel	05:28.942	8	00:43.048	00:40.488	00:40.550	00:41.010	00:41.404	00:41.311	00:40.731	00:40.399			
AB79	Guy Nawratzki	05:20.883	2	00:41.371	00:38.440	00:39.355	00:39.345	00:40.460	00:41.012	00:40.936	00:39.964			
AC7	Leonard Griffiths	05:13.639	5	00:39.545	00:39.479	00:39.895	00:39.077	00:38.331	00:38.904	00:39.203	00:39.204			
AD14	Shane Hill	05:06.445	4	00:40.385	00:38.431	00:38.051	00:37.370	00:38.362	00:37.859	00:37.830	00:38.158			
AD50	Paul Bond	04:55.811	3	00:36.866	00:35.362	00:35.281	00:35.975	00:36.719	00:36.984	00:38.377	00:40.247			
AD69	Waine Gersekowski	05:01.628	7	00:39.479	00:37.396	00:37.727	00:37.265	00:37.693	00:37.466	00:37.147	00:37.454			
AD77	Brett Kirkland	05:21.435	4	00:42.397	00:39.972	00:39.769	00:39.691	00:39.894	00:39.769	00:39.931	00:40.013			



# **Short Circuit Motor Sport Association**

29th / 30th October 2022

### Round 4 - 2022 QLD-NSW SPRINT CHALLENGE





#### HEAT 7

Car No	Driver Name	Total Time	Best Lap	Lap1	Lap2	Lap3	Lap4	Lap5	Lap6	Lap7	Lap8
AA54	Neil Burley	05:41.699	3	00:45.849	00:42.645	00:40.884	00:42.709	00:43.108	00:41.724	00:42.324	00:42.457
AA82	Ashley McKenzie	05:34.348	3	00:45.003	00:42.158	00:39.925	00:40.861	00:42.092	00:41.898	00:41.681	00:40.730
AA86	Neil Esplin	05:08.291	2	00:40.179	00:37.488	00:37.779	00:38.267	00:40.075	00:38.814	00:37.802	00:37.886
<b>AA88</b>	Craig Manteufel	05:33.282	3	00:44.928	00:40.476	00:40.410	00:41.251	00:41.904	00:41.925	00:41.597	00:40.790
AB79	Guy Nawratzki	05:10.704	2	00:40.971	00:37.825	00:38.166	00:38.573	00:38.988	00:39.203	00:38.941	00:38.037
AC7	Leonard Griffiths	05:08.590	3	00:39.164	00:38.486	00:38.328	00:38.463	00:38.381	00:38.567	00:38.672	00:38.529
AD14	Shane Hill	05:05.459	8	00:38.850	00:37.801	00:37.786	00:38.077	00:38.399	00:38.943	00:37.895	00:37.707
AD50	Paul Bond	04:56.504	2	00:38.142	00:35.396	00:36.277	00:37.459	00:37.480	00:35.800	00:36.428	00:39.522
AD69	Waine Gersekowski	05:00.400	2	00:37.530	00:36.221	00:36.973	00:37.910	00:41.528	00:36.575	00:36.770	00:36.895
AD77	Brett Kirkland	05:26.936	4	00:44.713	00:40.113	00:40.234	00:39.734	00:40.078	00:39.894	00:41.187	00:40.982

#### HEAT 8

Car No	Driver Name	Total Time	Best Lap	Lap1	Lap2	Lap3	Lap4	Lap5	Lap6	Lap7	Lap8	Lap9	Lap10	
AA54	Neil Burley	06:18.553	3	00:46.520	00:45.175	00:44.620	00:47.408	00:48.318	00:45.081	00:47.363	00:54.068			
AA86	Neil Esplin	06:24.799	8	00:41.578	00:38.797	00:38.847	00:37.747	00:37.659	00:38.067	00:37.651	00:37.636	00:38.510	00:38.306	
<b>AA88</b>	Craig Manteufel	06:50.922	8	00:43.056	00:40.755	00:41.239	00:40.410	00:41.437	00:41.101	00:40.460	00:40.208	00:40.683	00:41.572	
AC7	Leonard Griffiths	06:40.406	4	00:41.172	00:38.948	00:39.094	00:38.660	00:40.132	00:40.250	00:40.287	00:40.320	00:40.559	00:40.983	
AD14	Shane Hill	06:24.298	3	00:40.344	00:38.165	00:37.639	00:38.137	00:38.053	00:38.089	00:38.473	00:38.157	00:38.769	00:38.473	
AD50	Paul Bond	06:11.491	4	00:38.866	00:38.125	00:36.089	00:35.681	00:36.222	00:36.221	00:36.576	00:37.178	00:38.574	00:37.958	
AD69	Waine Gersekowski	06:12.381	2	00:39.015	00:36.362	00:36.450	00:36.632	00:36.874	00:37.424	00:36.944	00:37.166	00:37.708	00:37.807	
AD77	Brett Kirkland	06:46.512	10	00:43.152	00:40.627	00:41.395	00:40.364	00:40.977	00:40.200	00:40.130	00:40.010	00:39.998	00:39.659	

#### HEAT 9

Car No	Driver Name	Total Time	Best Lap	Lap1	Lap2	Lap3	Lap4	Lap5	Lap6	Lap7	Lap8	Lap9	Lap10
AA54	Neil Burley	06:40.111	7	00:44.237	00:43.418	00:43.842	00:44.484	00:45.160	00:46.031	00:42.937	00:46.042	00:43.960	
AA86	Neil Esplin	06:34.160	10	00:40.899	00:39.215	00:39.799	00:39.148	00:39.840	00:39.015	00:39.038	00:39.087	00:39.884	00:38.234
<b>AA88</b>	Craig Manteufel	06:29.163	2	00:43.266	00:40.452	00:40.729	00:41.130	00:45.031	00:44.287	00:46.011	00:44.584	00:43.673	
AC7	Leonard Griffiths	06:33.255	10	00:40.153	00:39.054	00:38.989	00:39.451	00:40.560	00:38.966	00:39.009	00:39.168	00:39.029	00:38.875
AD14	Shane Hill	06:31.055	6	00:41.242	00:38.938	00:38.589	00:39.256	00:39.250	00:37.905	00:38.441	00:38.510	00:38.601	00:40.321
AD50	Paul Bond	06:10.627	2	00:38.209	00:36.271	00:37.309	00:36.354	00:36.683	00:37.486	00:36.916	00:36.653	00:37.003	00:37.742
AD69	Waine Gersekowski	06:15.216	2	00:38.331	00:36.876	00:37.425	00:37.320	00:37.228	00:37.202	00:37.392	00:37.767	00:37.440	00:38.234
AD77	Brett Kirkland	06:41.741	5	00:41.455	00:40.146	00:39.973	00:39.991	00:39.556	00:39.826	00:39.839	00:39.781	00:40.716	00:40.456