

Civil Engineering IIT

Empowering Civil Engineers since 2015

AutoCAD











ISO 9001-2015 Certified Institute





Vision

We aspire to create competitive manpower in the field of Civil Engineering by bridging the gap between academic learning and practical requirement of the industry.



Objectives

- Promote Civil Engineering IIT Education & Technology in India
- Collaborate to unite on a Professional front
- Provide world class computer and engineering education
- Organise paper presentation, conference & seminars and tech fests
- Create an open platform for development of Civil Engineering Startup



Our Mission

Represent, Lead and Serve

Represent the Civil Engineering Sector/Industry

We improve understanding of the civil engineering industry among decision makers and increase Awareness of the benefits that civil engineering brings to national and global economies. We advocate for the interests of Civil Engineers in professional development.

Leading the Civil Engineering Sector/Industry

For over a years, we have developed Civil Engineering Professional Skills among multiple civil engineers upon which this industry is built. Our aim is to assist Civil Engineering industry by educating people and creating a Professionally developed competitive manpower.

Serving the Civil Engineering Sector/Industry

We help civil engineering industry to operate safely, smoothly and securely.

Coll Exploration Position Oil Information Federate Oil Information Fede

AutoCAD

INTRODUCTION

Interface (HOME/INSERT/ANNOTATE/

VIEW /ETC)

CommandLine

StatusToggles (SNAP/GRID/POLAR/

OSNAP/OTR ACK/ETC)

DrawingControls

Units

Workspace

HOME

Draw

Line

Polyline

Circle

Arc

Rectangle

Ellipse

Spline

Polygon

RevisionCloud

ConstructionLine

Ray

Hatching

Gradient

Inquiry

Measure

SelectAll

Modify

Move

Copy

Rotate

Mirror

Fillet

Trim

Extend

Extend

Erase

Offset

Explode

Array

BringtoFront/SendtoBack

Stretch

Break

PolylineEdit

SplineEdit

HatchEdit Scale(Twomethods)

Layers

Creating Layers

Managing Layers

Isolate/Unisolate

ChangingLayers

LineType LineWeights

ANNOTATION

Dimensions

Text

DimensionStyle

TextStyle

Leaders

PROPERTIES

Colour

Lineweights

LineTypes

Line

LineTypeScaling

BLOCK

Create

Insert

Edit

Explode

Export

INSERT

Insert

Attach

VIEW

Navigate

View

Windows

PLOT/PRINT

ModelSpace

Layouts/Workspaces

Viewport

LayoutScaling

PaperSetup

WhatToPlot

PlotScale

PlotOffset

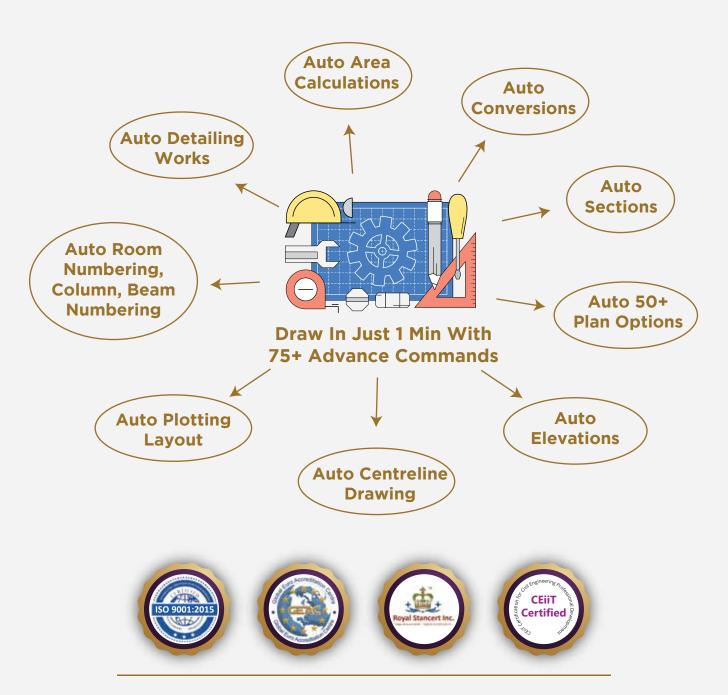
PlotOptions



Civil Engineering IIT

Empowering Civil Engineers since 2015

AdvanceCAD



ISO 9001-2015 Certified Institute



ADVANCE CAD SOFTWARE

	CONTENTS
	Column Placing
COLUMN	Auto Column Numbering
	Auto Column Numbering Single Click
	Column Grouping (As Per Sizes)
	Column Size Change As Per Design
FOOTING	Column Footing
	Footing Size Change As Per Design
	Pile Footing
	Pile Footing Size Change As Per Design
	Beam Framing With Beam Center
BEAM	Auto Beam Numbering
	Auto Beam Numbering Single Click
	Beam Shuttring With Dimensions
	Beam Shuttring With Beam Sizes
SLAB	Slab Marking
SLAD	Slab Numbering
	Single Footing Sections
DETAILING	Combine Footing Sections
	Ugwt Plans & Sections
	Find Double Numbers Plan & Schedule
SELF CHEAKING	Column, Beam, Slab Auto Sequence
	Shuttering Dimensions
STAD	Wall Center & Rectangles
שאווט	Stad Single Lines
AREA	Area For Bill
SCHEDULE	Schedule Editing Like XIs
	Rcc To Pcc Schedule Convert
	Sheets [A0 A1 A2 A3 A4]
	Color / Layer / Linetype Control
	Text / Dimensions Modifications
	Text Alaignment In Schedule
UTILITY	Filter & Modifications
	Special Copy Paste
	Calculator
	Clear Unused Files & History

Note: Educational Version Are Limited For Small Projects



ADVANCE CAD SOFTWARE

	CONTENTS
PLANING	Auto 100+ Bunglow With Detailing
	Auto 38+ Appartment With Working
SKETCH	Auto Room Dimensions
	Auto Flat Numbers
	Floor Name / Title
	Staircase Plan & Sections
	Building Elevation
	Building Section
DOOR & WINDOW	Door
	Window
	Quantity
CONVERT	Meter to Feet Single
	Meter to Feet Both
	Area in Sqm.
	Area in Sqft.
	Text Rotate & Reverse Internally
COLUMN	Column Placing & Numbering
UTILITY	Furniture Library
	Sheets [A0 A1 A2 A3 A4]
	Color / Layer / Linetype Control
	Text Alignment
	Filter & Modifications
	Special Copy Paste
ELECTRIC	Electric Layout
AREA & CALCULATIONS	Building Area Calculations
	Plot Area Calculations
	Balcony & Terrace Calculations
	Calculator
	Area
	RERA Calculation & Chart
	Water Sanitation's & Parking Calculations
	Clear Unused Files & History in PC
	Auto Drawing Back-up
CENTER LINE	Centerline Type 1
	Centerline Type 2
	Centerline Table

Note: Educational Version Are Limited For Small Projects



OUR MENTORS



Er. Subhash Pathak



Er. Shrirang Palande



Er. Prakash Medhekar



Er. Mahendra Avhad



Mr. Ujwal Tawde



Er. Rajesh Jujare



Er. Prakash Bhat



Er. Satish Kumar Nair



Er. Harshad Pandit



Mr. Sarang Acharya



Mr. Mayur Pangrekar



Mr. Shahaul Bagwan



Miss. Sharvari Barve



Er. Rupali Desai



Er. Kedar Shelar



Er. Mitesh Bhatt



Infrastructure

For Classes:

The Institute Introduces new-age learning with digital classrooms. Our well equipped computer labs offers you the much-needed experience for the training.

For Study:

You can utilise our library of over 1000+ reference books in various relevant topics to complete your study.Our Study room with over 35 facilities is available for you 24*7.

For Stay:

you can choose to say at our hostel and connect with your peers to improve your studies. Our in-hostel mess facility offers hygienic and nutritious meals so that you can focus on your studies.



OUR OFFICE AND CLASSROOM



















DISCOUNTS POLICY

iscounts Policy

- Diploma / BE Student : **20%** Discount
- No Discount for MTech Student or passed out students
- Students need to carry I-card & Recommendation letter from college HOD on college Letterhead.

A

On 100% Payment

- 8 days Prior to Batch: **10%**
- 15 Days Prior to Batch: 15%
- 30 Days Prior to Batch: 25%
- 60 Days Prior to Batch: **30%**

B

Group Discounts on Booking at a Time

- 3+ Participants Group: 10%
- 5+ Participants Group: **15%**
- 10+ Participants Group: **20%**
- 20+ Participants Group: **30%**
- 30+ Participants Group: 40%
- 50+ Participants Group: **50%**

A & B can be clubbed together if 100% Advance payment as per days decided.





- ★ Explore Courses & Store
- ★ Stay in Batch
- ★ Make Payment, Take Receipts
- ★ Free Study Material, Test Series, Video Lectures

Download the App Now











- ★ Explore Courses & Store
- ★ Stay in Batch
- ★ Make Payment, Take Receipts
- ★ Free Study Material, Test Series, Video Lectures

Download the App Now









- ★ Explore Courses & Store
- ★ Stay in Batch
- ★ Make Payment, Take Receipts
- ★ Free Study Material, Test Series, Video Lectures

Download the App Now





HOW TO ENROLL THE COURSE & MAKE PAYMENT AFTER DOWNLOADING THE APP

Step 1



App Home Screen

Step 2



Step 3



Select Your Course

Step 4





BANKS PROVIDING EMI FACILITY

















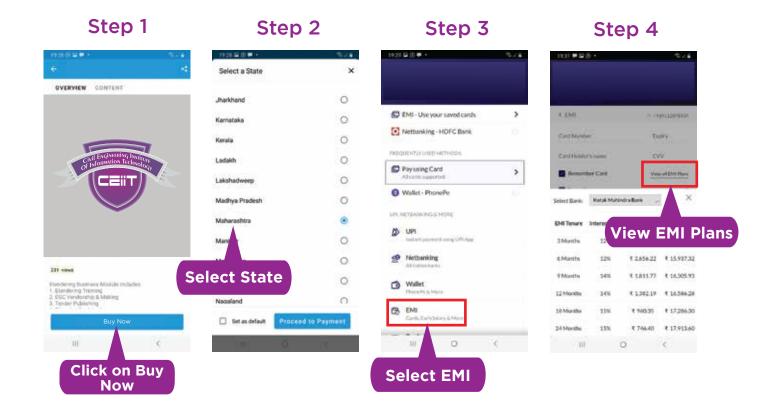








HOW TO OPT EMI FACILITY



TERMS & CONDITIONS

1. Finance options are given for your ease. It is totally depends upon lending banks. Its availability options limited to provided on app. Institute is not involved in that.

EMI OPTION AVAILABLE ON

- 1. Pre Approved Debit Cards from Selected Banks
- 2. All Credit Cards
- 3. Other financial institutions



Exclusive For Construction Sector's

DIGITAL LIBRARY









Exclusive For Construction Sector's

ONLINE RECRUITMENT PLATFORM









WHAT'S MY BENEFIT?

Trained 14000+ Civil Engineers



Highly Qualified & Industry Experienced Faculty



Certified By ISO 9001-2015 (QMS)





Certified By Global Euro Accreditation



Recorded Sessions Available On Our Respective App







Doubt Clearing Sessions



Whatsapp group support for lifetime



View Lectures Unlimited Time



No Travel Time For Classroom





FAQ (Frequently Asked Questions)

1. When are the batches Planned?

Batches are formed every month, for more details contact 9112078538 / 34 / 39

2. Is this course available in Online/Offline? -

Yes, courses are available on both Modules

3. What are the Methods for payment of fees?

Payment are accepted Only via CEIIT App.

There are lot of options of payment on the App like Net banking, Debit cards, credit cards, EMI on Credit Cards, Wallets.

4. Can I get Installments in fee?

Fees must be paid in one go to our institute However there are some EMI facilities provided from bank, you can check its procedure on app, or contact 9112078538.

5. Can I cancel my admission?

No, admission once taken cant be cancelled and fees once paid is non refundable for any reason. Admission is non transferable at any circumstances.

6. How to Download App & Register for Course?

You can do with Various Ways-

- Android App Link CEIIT App: bit.ly/ceiit_app
- Android App Link Internship App: https://bit.ly/internship_app
- Android App Link TenderGuru App: https://bit.ly/tenderguru
- Steps to login using iPhone, CEIIT Phone: https://bit.ly/ceiitios
- 1. Download Classplus App from App store.
- 2. Enter org code of your app. (Org code ceiit)
- 3. Enter mobile number and click on Continue.
- 4. Enter the OTP and Verify. It's Done.

Note: Register using as a Student, not parent.

7. Are Payment accepted on the spot/offline?

No, Due to ovelwhelming response our batches are full so no on the spot entries allowed. Due to limited seats, making seating arrangements for spot entries gets difficult.

8. Where can i find the Syllabus content of course You can find it on our respective apps.



9. Are you providing Placements?

Yes, We offer Placement support to our Interns who has taken more than 12 Months internship. There is no placement for this course, but we are adding you in our Jobs group specially for our students, you will find reference jobs over there.

10. Where do the classes gets conducted?Online on Zoom App & Offline At Pune Main Institute.

Teaching faculty name
 Can be found in the Broucher.

12. Whether notes are provided

Yes in Soft copy we will provide important reference material.

13. How much discount will you offer on courses
As per CEIIT discount policy, we offer discounts based on the courses.

14. Where we get Software?

After admission we will guide you completely in getting necessary softwares installed on your system.

15. Is there any Demo lecture?Yes, you can find it on our App.

16. What if we miss any lecture?

All our sessions are recorded and uploaded on our App only?
You can watch and download them in app only for offline viewing.

17. What is the Duration of the validity of these Recorded sessions?

You can watch the recorded session unlimited time for the period mentioned on app as "Validity".

- 18. Information about current batch such as batch timing , Start date, Syllabus covered in current batch, etc. For more details contact 9112078538 / 34 / 39
- 19. When do we get Certificate? & How?
 Certificate will be issued after completion of the course, you need to apply for it.
 Certificates issued in Digital Formats. Hard copy can also be provided on your request with a nominal cost.
- 20. Institute Establishment & more detail about the institute?
 Institute is establised in the year 2015.
- Visit us on www.civilengineeringiit.in & www.civilengineeringiit.com
 / on our social Media Platforms civilengineeringiit
 (Facebook, Instagram, Telegram, LinkedIn, Youtube)



Reaping The Power & Promise Of Education

Today, India is witnessing tremendous transformation in the field of education. As the youth aspire for better education and training, they discover a new world of ideas. CEIIT wishes to support the youth and aims to shape a more fulfilling future for them.

For CEIIT Social responsibility is one of the mainstays that support our academic and research work. We believe that our role as a premiere educational institution involves something more than just imparting knowledge and skills to our students. We aim to be the active agents of social change to address social concerns. With this responsibility, we take on the role of leader in the creation of a culture of social responsibility in society through our actions. We are committed to defending the ideals, responsibilities and objectives of a socially responsible academic institution.

With this aim, we have offered scholarships to needy students from more than 200 institutions. We aim to set new standards to promote ISR to achieve a greater impact on the youth and India as a nation.

SIR VISHWESHWARYA SCHOLARSHIP

500 Scholarships

Exclusively for students from Rural Background with Merit



SIR VISHWESHWARYA SCHOLARSHIP



















ECOBRICKS A Solution To Plastic Pollution



 CEIIT Plans To Collect 10,000
Bricks Bottles This Year

Insert Your Plastic Wrappers
In The Plastic Bottle Until It's Full

We Accept Eco Bricks,
Your Contribution Is Welcome.



Institute Social Responsibility (ISR Activity)





We Are Using Eco Bricks In Construction Of Ceiit Campus Compound Wall



FELICITATION PROGRAMME















Beyond Courses

Start Up Support

We can help you engineer success that only you can imagine. We are passionate about helping people to achieve their vision. We help you understand the key aspects of Successful businesses so that you can navigate your way to becoming one more effectively. You'll learn how the professional tackle each aspect of the business. Our team will introduce you to a range of processes, tricks & techniques to bring your idea to life. We can help you build your start-up into a profitable, well organised business that has certainty about its ongoing future revenue streams.

Jobs Civil | Maha Online Exam | E-Tender Lab | United We Group

Cull Explorating Resigns Of Homostope Control of the Control of th

JOB FAIR EVENT

















SPORTS ACTIVITY HELD













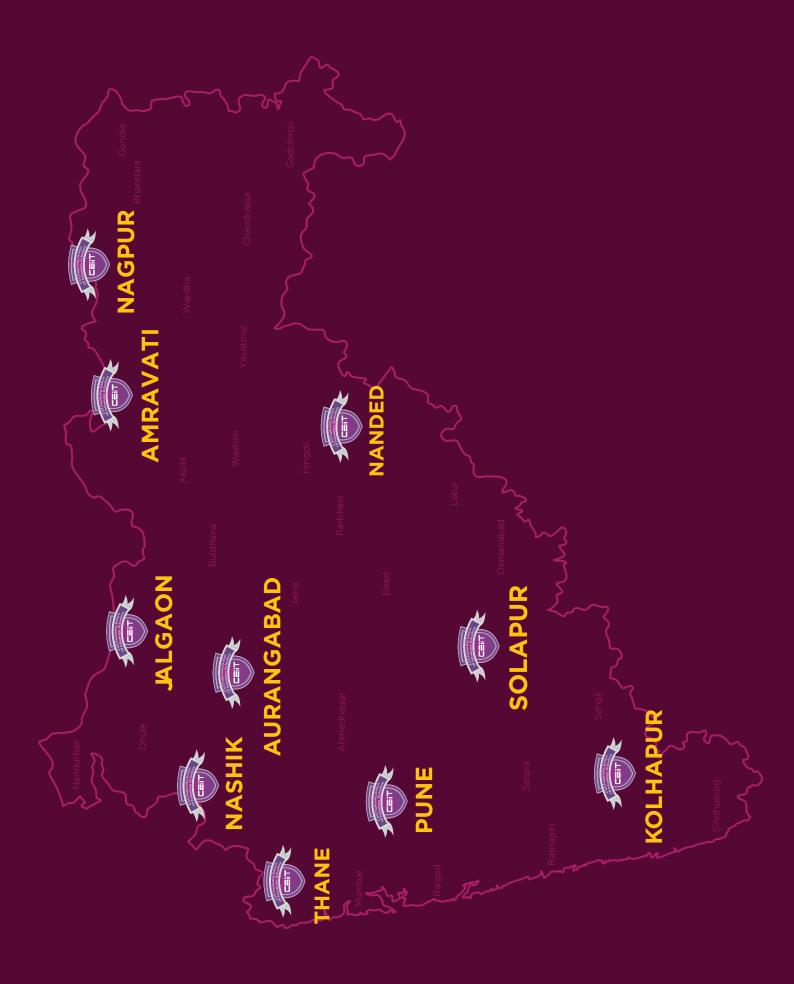


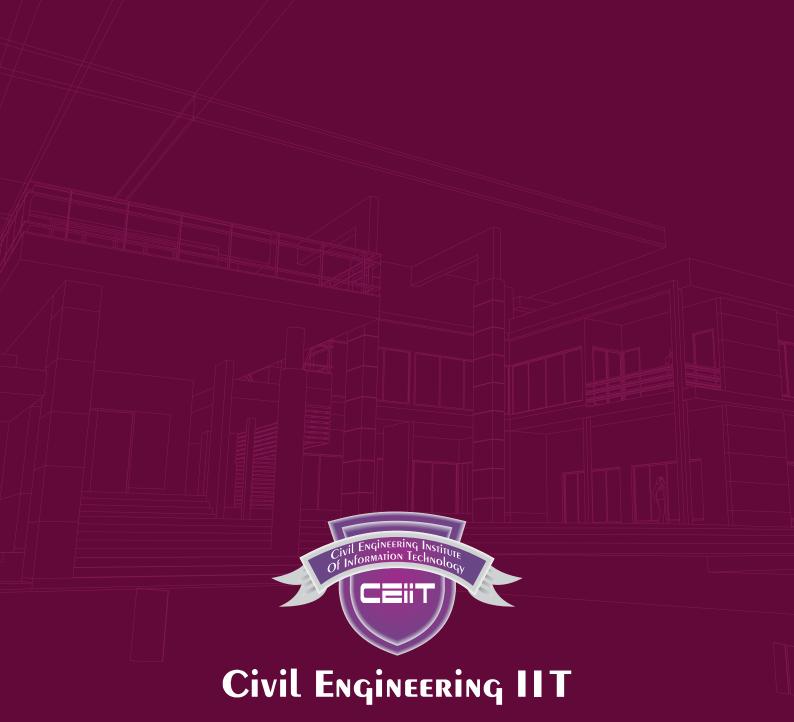




TRAININGS IN VARIOUS CITIES







CIVIL ENGINEERING INSTITUTE OF INFORMATION TECHNOLOGY

- 3rd Floor, Ketaki Premises, Beside Alka Talkies, Navi Peth, Near Deccan Gymkhana, Pune 411030
 - admissions@civilengineeringiit.in
 - **L** +91 91120 78534 | 38 | 39

VISIT OUR SOCIAL MEDIA SITES

www.civilengineeringiit.com www.civilengineeringiit.in















