

www.civilengineeringiit.com

Empowering Civil Engineers since 2015

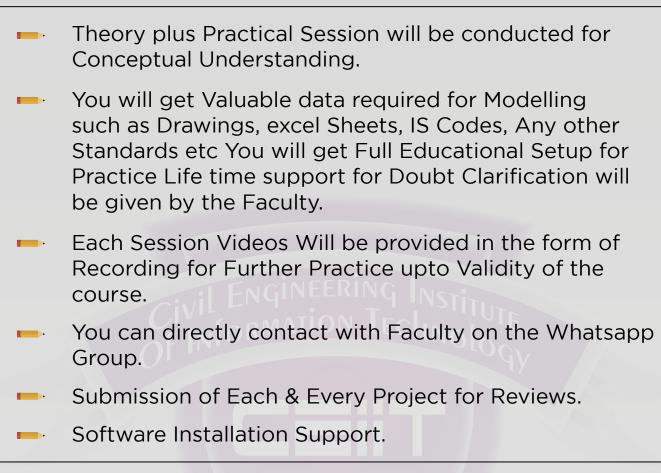
REVIT STRUCTURE



Certified by ISO 9001-2015

9175364357 | 9545507853

WHAT ARE THE HIGHLIGHTS OF THE COURSE ?



Training on Zoom Platform on Latest Projects using latest Techniques

TRAINER PROFILE



Name : SAURABH R PATIL (Structural Design Engineer)

Education : DCE, BE CIVIL, ME Structure, PGDBM, AMIE Trained more than 1000+ students till date.

Experience : 6+ Yrs as Structural Design Engineer and BIM Modeller.

Expert in Earthquake Engineering, Structural Dynamics, RCC, STEEL, PEB, TIMBER, Aluminium, Cold Form Design, BIM Industry

WHAT IS COVERED IN THIS COURSE ?

REVIT STRUCTURES

INTRODUCTION

Levels And Grids

Levels Drawing, Preview Level Editing, Grids

Columns And Walls Modeling

Vertical Column Modeling, Slanted Column, Additional Options, Walls

Revit Tools

Selection, Detail Level, Visual Style, Hide And Isolate, Zoom

Beams And Floors Modeling

Beams, Floor, Slope Arrow, Sub Elements

Modify Tools

Align, Offset, Mirror Split, Array, Pin, Trim And Extend, Rotate, Copy And Move

Measure

Measure

Opening

By Face, Shaft, Wall Opening, Vertical Opening

Revision

Revision, Attach And Detach

Foundation Isolated Footing, Strip Footing, Raft

Import Autocad Drawing

Visibility AndGraphics, Save, Import Autocad Drawing

Analytical Model

Analytical Model, Boundary Conditions And Loads, Load Cases And Load, Combinations, Export To Robot Structural, Analysis, Export To Etabs

Schedules

Model Preparation, Structural Columns Schedule, Structural Framing Schedule, Wall Schedule, Floor Schedule, Structural Foundation Schedules, Copy To Clipboard, Export To Excel, Graphical Column Schedules

Stair

Stair Modeling, Material Takeoff

Reinforcement

Cover, Bend And Hook, Column Reinforcement, Footing Reinforcement, Area Reinforcement, Path Reinforcement, Column Extension, Beam Reinforcement, Foundation Extension, Frame Generator

Dimensions

Dimensions Placement, Dimensions Editing, Dimension Graphics, Text Dimension

Windows

Windows, Keyboard Shortcuts

View

Sections, Callout, Elevation

Text

Text Placement, Text Properties

Detail

Detail

Tag

Tag By Category, Tag Editing, Tag All, Beam Annotation, Stair Riser Number, Column And Axes, View Templates

Sheet

1-sheet, 2-sheet, Sheet List

Families Creation

Materials, Families Creation, Rectangular column Family, L column

Model in place

Extrusion

Steel

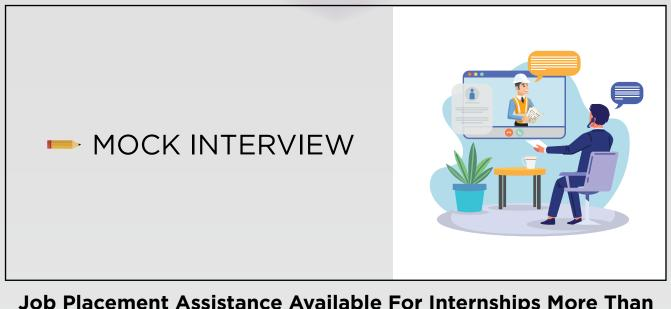
Truss, Brace, Beam system

*HOW DO YOU GET JOB PLACEMENT ASSISTANCE?

 WE CONDUCT EXAMINATION FOR YOUR PLACEMENT ASSISTANCE








Job Placement Assistance Available For Internships More Than 12 Months Only

OUR OTHER COURSES AVAILABLE ARE



BIM











STAAD Pro

ETABS

SAFE

STRUCTURAL INTERNSHIP LIVE PROJECT DESIGNING ON STAAD-PRO I ETABS I RCCC I SAFE I SAP2000 Certified by ISO 9001-2015 9175364357 I 9545507853

STRUCTURAL INTERNSHIP



Design at your Own RCC Structure with STAAD Pro & Manual Design



Trained **14000+** Civil Engineers



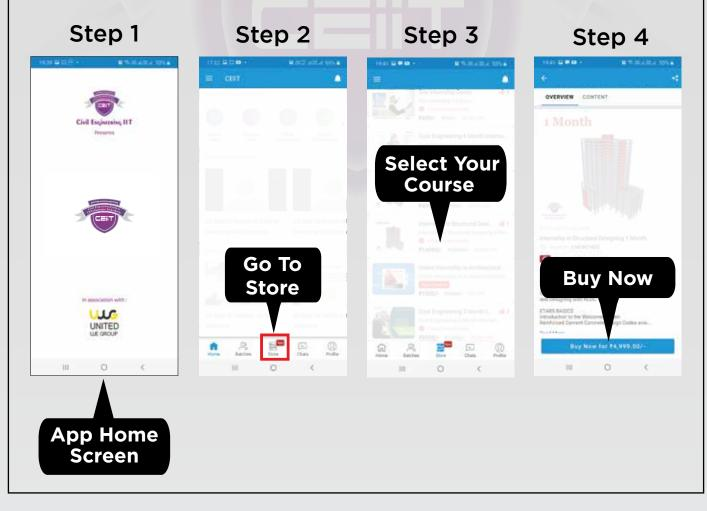


HOW TO ENROLL FOR THIS COURSE

DOWNLOAD CEIIT APP

CLICK HERE

HOW TO SELECT COURSE & MAKE PAYMENT



FAQ (Frequently Asked Questions)

- 1. When are the batches Planned? -Batches are formed every month, for more details contact 9112078538 / 34 / 39
- 2. Is this course available in Online/Offline ? Yes, courses are available on both Modules
- 3. What are the Methods for payment of fees?-Payment are accepted Only via CEIIT App . There are lot of options of payment on the App like Net banking, Debit cards, credit cards, EMI on Credit Cards, Wallets.
- 4. Can I get Installments in fee? Fees must be paid in one go to our institute However there are some EMI facilities provided from bank, you can check its procedure on app, or contact 9112078538.
- 5. Can I cancel my admission ? No, admission once taken cant be cancelled and fees once paid is non refundable for any reason. Admission is non transferable at any circumstances
- 6. How to Download App & Register for Course ? You can do with Various Ways-
- Android App Link CEIIT App: bit.ly/ceiit_app
- Android App Link Internship App: https://bit.ly/internship_app
- Android App Link TenderGuru App: https://bit.ly/tenderguru
- Steps to login using iPhone, CEIIT Phone: https://bit.ly/ceiitios
- 1. Download Classplus App from App store.
- 2. Enter org code of your app. (Org code ceiit)
- 3. Enter mobile number and click on Continue.
- 4. Enter the OTP and Verify. It's Done.

Note: Register using as a Student, not parent.

- 7. Are Payment accepted on the spot/offline? No, Due to ovelwhelming response our batches are full so no on the spot entries allowed. Due to limited seats, making seating arrangements for spot entries gets difficult.
- 8. Where can i find the Syllabus content of course You can find it on our respective apps.

- 9. Are you providing Placements ? Yes, We offer Placement support to our Interns who has taken more than 12 Months internship. There is no placement for this course, but we are adding you in our Jobs group specially for our students, you will find reference jobs over there.
- 10. Where do the classes gets conducted ? Online on Zoom App & Offline At Pune Main Institute.
- 11. Teaching faculty name Can be found in the Broucher.
- 12. Whether notes are provided ? Yes in Soft copy we will provide important reference material.
- 13. How much discount will you offer on courses ? CEiiT Dicount Policy is there, we offer discounts based on the courses.
- 14. Where we get Software ? After admission we will guide you completely in getting necessary softwares installed on your system.
- 15. Is there any Demo lecture? Yes, you can find it on our App.
- 16. What if we miss any lecture: All our sessions are recorded and uploaded on our App only?- You can watch and download them in app only for offline viewing.
- 17. What is the Duration of the validity of these Recorded sessions?You can watch the recorded session unlimited time for the period mentioned on app as "Validity"
- Information about current batch such as batch timing , Start date, Syllabus covered in current batch, etc.: For more details contact 9112078538 / 34 / 39
- 19. When do we get Certificate? & How? Certificate will be issued after completion of the course, you need to apply for it. Certificates issued in Digital Formats. Hard copy can also be provided on your request with a nominal cost.
- 20. Institute Establishment & more detail about the institute ? Institute is establised in the year 2015.
- Visit us on www.civilengineeringiit.in & www.civilengineeringiit.com / on our social Media Platforms civilengineeringiit (Facebook, Instagram, Telegram, LinkedIn, Youtube)

OUR OTHER ESSENTIAL TRAINING FOR CIVIL ENGINEERS

COST ENGINEERING ONLINE VIDEO COURSE E-TENDERING FROM CENT APP 法 WEBINARS **INFRASTRUCTURE** CONSTRUCTION PROJECT MANAGEMENT OUR HONOURABLE INDUSTRY SPEAKERS **OUANTITY SURVEYING** RALWAYS **DOATHERVC** CANALS **ARBENT** ETENDERING WORKSHOPS ARCHITECTURAL GOVERNMENT ESTIMATION COURSES **5 DAYS ONLINE TRAINING** NAGPUR PUNE JALGAON KOLHAPUR NASHIK SOLAPUR NANDED AMRAVATI AURANGABAD THANE

VISIT OUR CEIIT APPS





HOW TO CONTACT US ?

3rd Floor, Ketaki Premises, Beside Alka Talkies, Navi Peth, Near Deccan Gymkhana, Pune 411030

structures@civilengineeringiit.in

93565 57379 / 91753 64357

VISIT OUR SOCIAL MEDIA SITES

