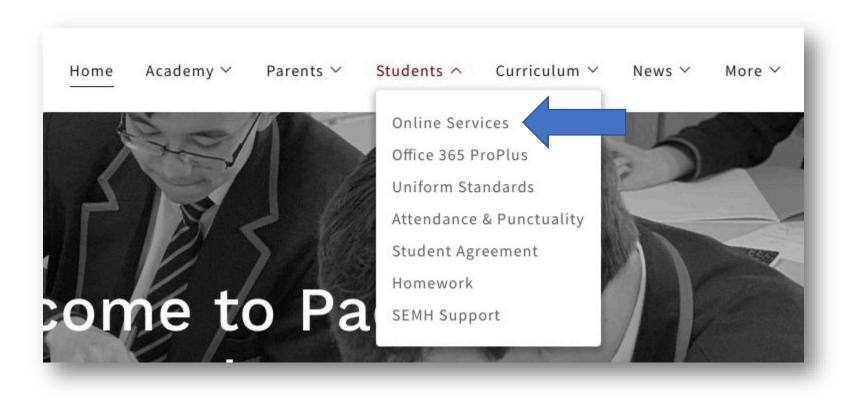
Padgate Academy Student Hub

Parent and Student Guide

1. Visit our website - <u>www.padgateacademy.co.uk</u> and browse to Students > Online Services





2. Click on the link to Student Hub (Online Resources for Learning)

Home Academy Y Parents Y Students Y Curriculum Y News Y More Y

Student Hub (Online Resources for Learning)

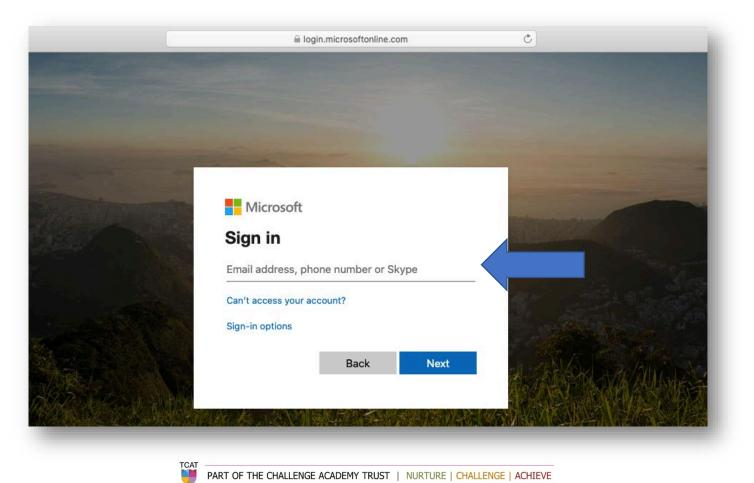
https://tcapadgate.sharepoint.com/sites/StudentShare

TCA



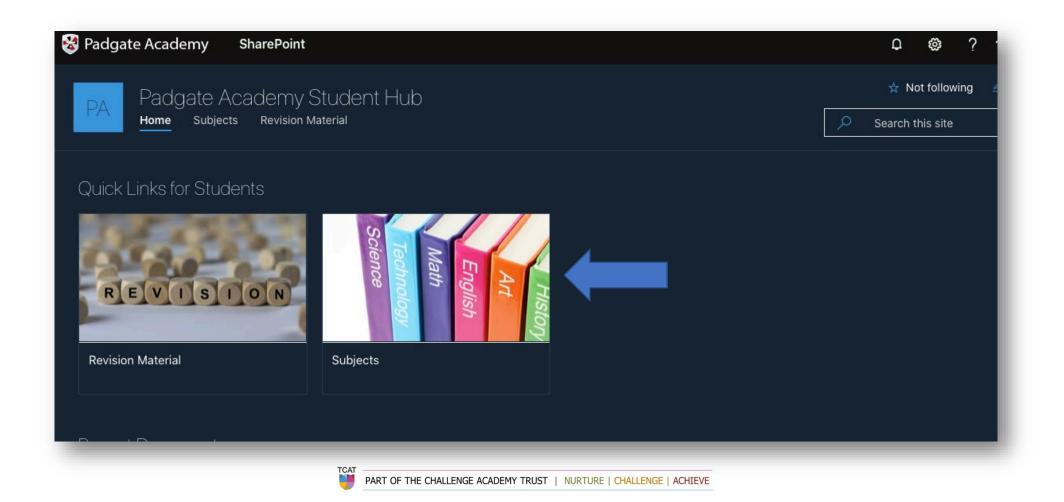


3. Enter your school email address and press next to enter your school password. Your email address is your username, followed by @padgateacademy.co.uk





4. Once you have signed in, you can browse work by clicking on 'Subjects'





5. You can then browse to your required subject and download the worksheet by clicking on the name. An example of an English worksheet is provided below.

😵 Padgate Academy SharePoint					D 🕸 ? 1
PA Padgate Academy Student Home <u>Subjects</u> Revision Material	Hub				☆ Not following 🕑
Search Documents 🛛 🖄 Share 🐵 Copy link 🗧	🖟 Sync 🚽 Downloa	d 🛛 🕮 Export to Excel	🔅 PowerApps \smallsetminus	··· = All	Documents \lor ∇ (
Documents > Subjects > English > Years 7,8	3,9				
\square Name \checkmark	Modified \checkmark	Modified By \smallsetminus	Tasks \lor		
Basic Skills Worksheets	5 hours ago	Jessica Hawley			
Comprehension Activities	5 hours ago	Jessica Hawley			
Creative Writing	4 hours ago	Jessica Hawley			
📄 l Year 7 Skills Builder Booklet.docx		Jessica Hawley			
📄 💛 Year 8 Skills Builder Booklet.docx	5 hours ago	Jessica Hawley			
📷 💛 Year 9 Skills Builder Booklet.docx	5 hours ago	Jessica Hawley			



6. Clicking on the document name will then open it. Clicking on the menu (...) in the top right corner will give you a number of options, including saving and printing. Once you have accessed the worksheet, you can then complete the task in your subject work book.

