

Once ECM tuner is installed and fairing speedometer cluster is back together

You will go to Apple or Google Play and download the recommended app or scan the barcode on the box provided.

Next step once the app is downloaded use CODE 0101 TO ACTIVATE APP. It will instruct you to turn the ignition on and hold the throttle wide open to recognizing the ECM PROVIDED

(DO NOT START THE BIKE, JUST HAVE THE IGNITION ON)

Then follow app instructions to program the ECM and off you go.

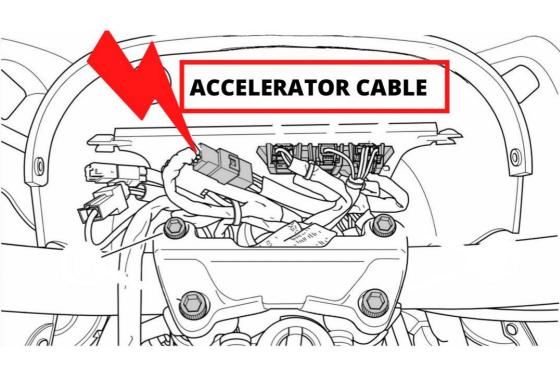
To use the lock function and park function hold the icon down till the screen opens and set a 3-digit password to your liking.

Remember you can also have the app automatically remember the last position you had set, or you can have it also turn off so you must turn the app on for your last setting.

#### **INSIDE ODOMETER BY REMOVING IT**



**ROAD GLIDE ALL MODELS** 

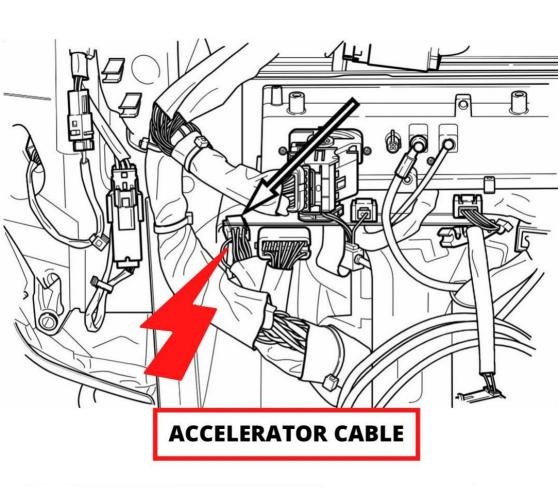


# INSIDE OF THE ODOMETER OF THE ROAD GLIDE FROM 2008 TO 2022

#### **INSIDE BATWING BY REMOVING IT**



STREET GLIDE ALL MODELS

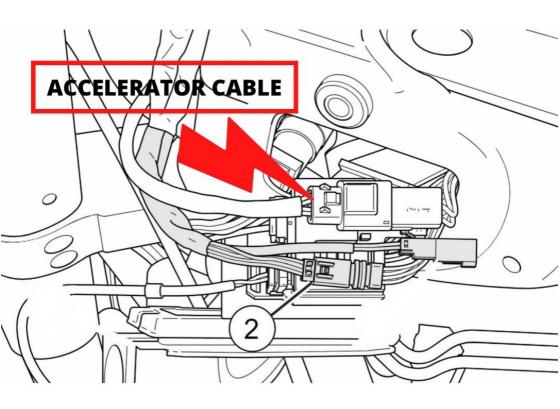


# UNDER THE BATWING OF THE STREET GLIDE FROM 2008 TO 2022

# INSIDE CHASSIS BY REMOVING THE RUBBER ON THE LEFT SIDE



**SOFTAIL M8 107-114-117** 



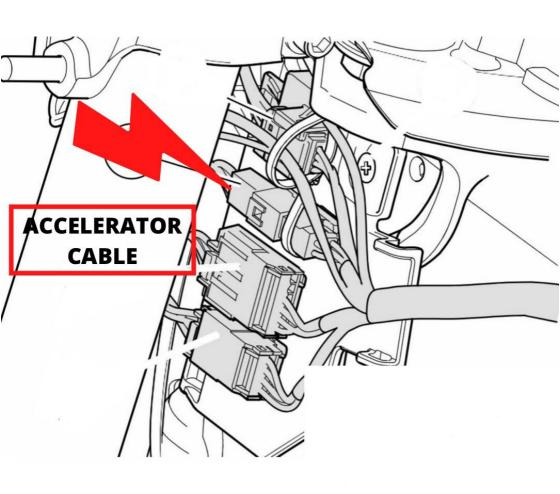
SOFTAIL MODELS FROM 2016 TO 2022 107-114-117

IN THE LEFT SIDE OF THE CHASSIS UNDER THE RUBBER NEAR THE FORK

# BEHIND FRONT LIGHT LEFT SIDE NOTHING TO REMOVE



**ROAD KING M8** 



## **ROAD KING FROM 2016**

BEHIND THE FRONT LIGHT
ON THE LEFT SIDE

#### INSIDE OF THE FRONT LIGHT BY REMOVING IT

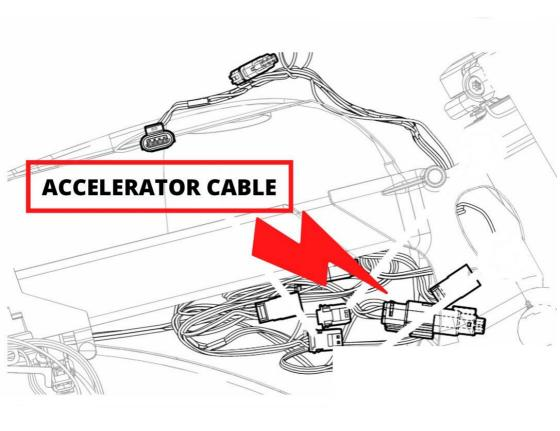


**ROAD KING 2008-2015** 

#### **UNDER TANK RIGHT SIDE**



**DYNA S110-103** 



DYNA S 110 SOFTAIL 103 2016-2017

UNDER THE PETROL TANK
ON THE RIGHT SIDE

