Team Northwest: Sustaining the Fleet, Enabling the Fighter, Supporting the Family



#### Presented for: Military Officers Association February 10, 2022



Commissioned September 21, 1942

Installation Excellence Award 2016 & 2018

**Brief Classification: UNCLASSIFIED** Released on 27 Jan 2022 by CAPT Eric Hanks



## **Our Mission**



558

As the only Naval Aviation installation and training complex in the Pacific Northwest, we provide the highest quality facilities and services to the Naval Aviation Enterprise and all organizations utilizing NAS Whidbey Island.

• Enable our tenant commands to Restore Readiness, Increase Lethality, and Build Capacity to be the Navy the Nation Needs.

Enable the Navy's Mission through alignment of installation support to the Fleet, Fighter and Family.

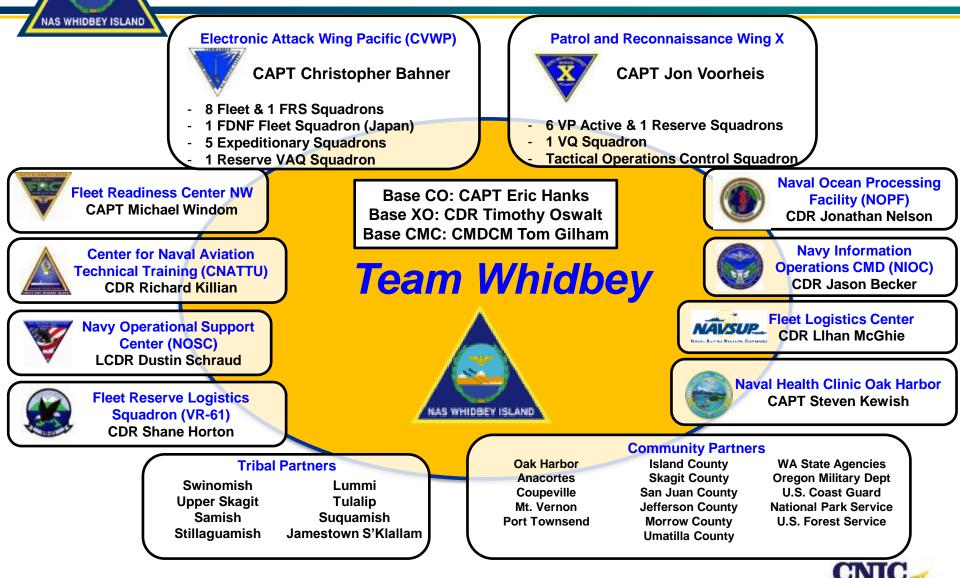
2>

558

NAS WHIDBEY ISLAND

### Team Whidbey - Who We Are







## Navy Water & Air Traffic



#### **Vessel Traffic**

217,951 Total Transits 2,000 Navy Transits





0.9% Of all vessel traffic in Washington State

#### **Aviation Traffic**

1,400,000 Total flights 32,674 Navy flights

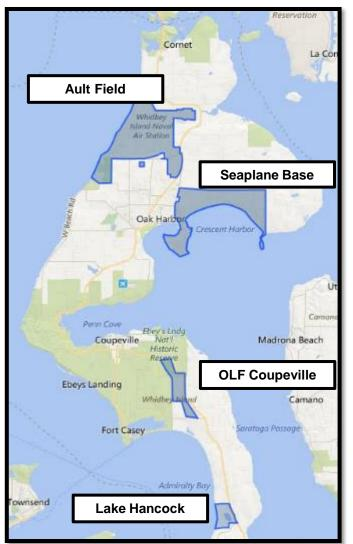
Of all flights in Washington State



2.3%

### Population and Impact Whidbey Island





#### Working Base Population: 10,800

- 8,700 Military
- 2,100 Gov't Civilians / Contractors

#### Family Members and Veterans: 19,194

- 8,925 Military Dependents
- 4,048 Local Veterans (\$77M Retirement)
- 6,221 Veteran Family Members

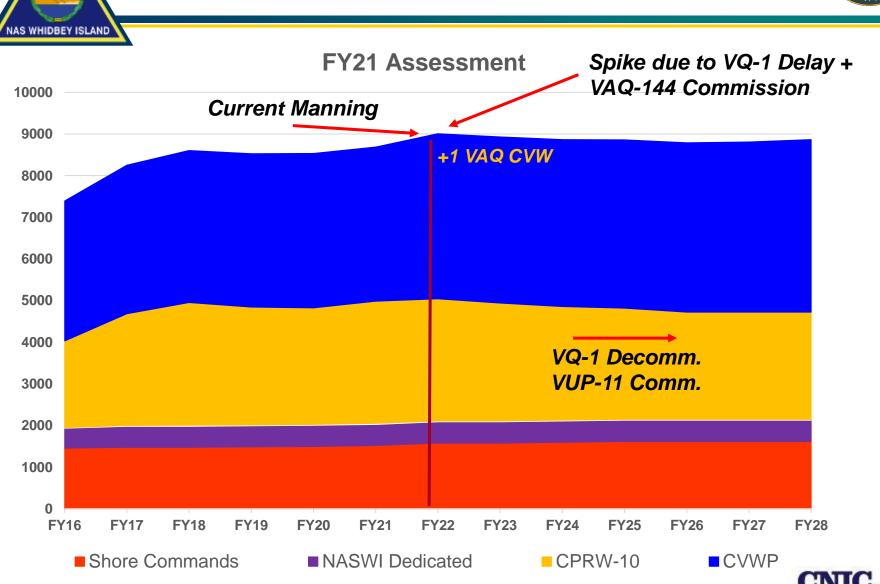
#### Plant Replacement Value: \$4.76 Billion

- Area: 71,466 Acres
- Facilities Structures
  - Infrastructure: 638
  - Housing: 1,495 base PPV homes
- Runways: 3 (2 at Ault Field, 1 at OLF)



NAS WHIDBEY ISLAND

### **Population Projections**



FLEET + FIGHTER + FAMILY



### NAS Whidbey Island **Economic Impact**







Total amount of economic activity that NASWI generated

Total industry output from payroll, operations and maintenance, and visitor spending



12,925 \$35

The number of jobs, including the 9,078 military and civilian personnel directly employed, and 3,847 additional jobs stimulated by operations and maintenance, payroll, and other spending



The annual amount in state/local taxes\*\*\* including \$21 million from payroll, \$13 million from operations and maintenance, and \$787,000 from visitor spending











Northwest Training

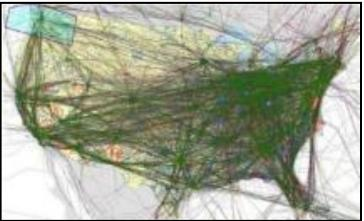
Range Complex (NWTRC)



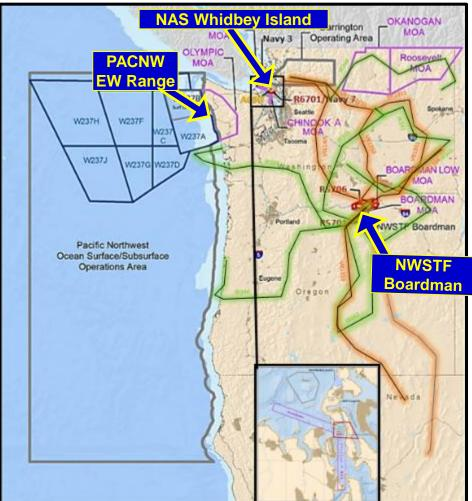
Designated military areas and ranges on land, in the air and at sea to safely train our nation's military forces

8

- <u>37,000 sqnm</u> of airspace including 12 military training routes
- <u>121,000 sqnm</u> of surface and undersea water training areas
- 47,000 acres of land training areas



Airspace in the PACNW is largely unencumbered



### **NASWI** Platforms





NAS WHIDBEY ISLAND

















### Commander, Electronic Attack Wing



#### **Carrier Based**



- 9 Carrier Air Wing Squadrons (1 assigned FDNF)
- FRS Squadron (VAQ-129)
  > Royal Australian Air Force training
- Reserve Squadron (VAQ-209)
- 5 EA-18G aircraft

NAS WHIDBEY ISLAND

- 9 Pilots & 9 Electronic Warfare Officers (EWOs)
- 195 personnel per squadron

### Expeditionary



- 5 Squadrons
  - > USAF 390th Electronic Combat Squadron
- Deploy to Joint or Coalition Airfields and fly from land bases
- 5 EA-18G Aircraft
  - > 10 Pilots & 10 Electronic Warfare Officers (EWOs)
- 205 personnel per squadron

All EA-18G aircrew receive carrier landing qualification training. Expeditionary squadron aircrew do not maintain ship-landing proficiency.



### Commander, Patrol and Reconnaissance Wing 10



Commander Patrol and Reconnaissance Wing 10

- P-8: Maritime Patrol Squadrons
- VP-1, VP-4, VP-9, VP-40, VP-46, VP-47
- VP-69 (Reserve) transition to P-8 in FY23

**EP-3:** Fleet Air Reconnaissance Squadron

VQ-1 - transition to MQ-4 Triton in ~FY25

Tactical Operations Control Squadron:TOCRON 10

Commander THIRD Fleet Task Force (CTF-32) • Long range, persistent ASW, ASUW, and ISR

- Flexible, rapid response
- NASWI Ready Alert Aircraft
- Homeland Defense Detachment Hawaii
  - Supports C3F and C7F priority tasking
  - Search and rescue ISO USCG tasking
  - MCB Kaneohe Ready Alert Aircraft





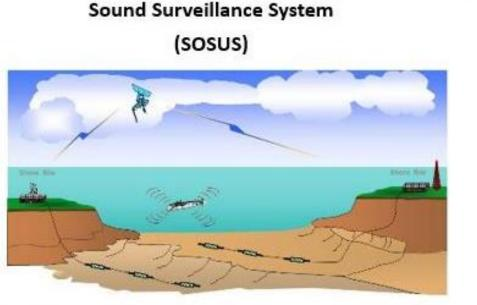




### Naval Ocean Processing Facility



#### Integrated Undersea Surveillance System



Surveillance Towed Array Sensor System (SURTASS)

#### ASTRAIS Ógendors Jacobianos Jacob

#### NOPF

- Provides acoustic cueing to Warfare Commanders and Homeland Defense
- Fixed SOSUS arrays and mobile SURTASS arrays
- 24/7 monitoring and reporting of contacts of interest
- Blue and Gold crews for all 5 SURTASS vessels are sourced from NOPFWI
- Close partnership with Royal Canadian Navy

+ FLEET + FIGHTER + FAMILY

# **OLF Coupeville Operations**





- Carrier deployments
  - Drive requirements
  - Dictate OLF scheduling
- Noise complaints
  - Briefed daily
  - Call backs



### Flight notifications

- Weekly releases
  - Local media, Web, FB
- Email sign up:
  - WHDB\_NASWI\_PAO@NAVY.MIL







#### Committed to balancing Navy's mission with our environmental stewardship responsibilities

**Ongoing Projects:** 

- Growler Environmental Impact Statement (EIS):
  - Re-opened consultation with USFWS on-water sound monitoring
  - 2020 NDAA noise study (land based) in development
- NWTT Supplemental EIS
- PFAS Investigation and Cleanup













#### The U.S. Navy is a world leader in marine species research

- Research, Monitoring & Costal Protection
  - \$2.5M+ to Southern Resident Killer Whale (SRKW) research
  - \$1.2M for a salmon prey research
  - 10 year, \$250 million funded nationally for marine species research, generating over 800 scientific publications
- WA State Southern Resident Killer Whale Task Force participation
- Numerous habitat improvement projects on Navy installations, providing important benefits to SRKW and the prey they rely on
- Recent studies include:
  - SRKW
  - Salmonids
  - Marbled murrelets
  - Humpback whales

### NAS Whidbey SAR



#### Most capable and versatile SAR unit in the PACNW

#### **Mission Priorities:**

NAS WHIDBEY ISLAND

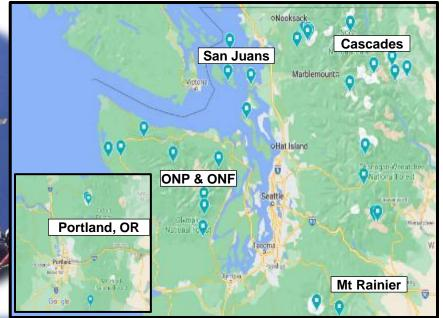
- 1. SAR alert for EA/18G mission
- 2. National SAR tasking by Air Force Rescue Coordination Center (AFRCC)

#### 2010-2021: 458 Missions

- 437 Delivered to Higher Care
- 249 Rescues
- 123 MEDEVACs
- 86 Searches

#### 2021: 54 Missions

- 61 Delivered to Higher Care
- 33 Rescues
- 14 MEDEVACS
- 8 Searches







# Discussion



UNCLASSIFIED





# **Backup Slides**



**UNCLASSIFIED** 

