

OVERVIEW

This handbook is designed to assist with frequently asked questions, from Match Day preparations, security, and Match Officials to playing strip clashes and ground conditions. FV recommends Club's issue a copy of this handbook to team managers to assist them throughout the season. This handbook is issued as a guide only and is based on the 2025 FV Rules of Competition and Regulations. Rules of Competition and Regulations always take precedence. FV will review and update this document yearly and welcomes feedback from anyone involved in the match day delivery of football.

KEY COMPETITIONS CONTACTS AND WORKING HOURS

FV Community Competitions

Competitions@footballvictoria.com.au

Business Hours (9am-5pm Mon to Fri) 9474 1800 and press '2' for Competitions & '2' for Community Competitions.

Community Competitions Weekend Line (5pm Fri to 9am Mon) 0400 028 335

FV Advanced & Cup Competitions

NPLvictoria@footballvictoria.com.au

Business Hours (9am-5pm Mon to Fri) 9474 1800 and press '2' for Competitions & '1' for Advanced & Cup Competitions

Advanced Competitions Weekend Line (5pm Fri to 9am Mon) 0422 527 354

FV Referees

Referees@footballvictoria.com.au

Business Hours (9am-5pm Mon to Fri) 9474 1800 and press '4' for Referees.

Referees Weekend Line (5pm Fri to 9am Mon): (03) 9474 1867

FV Discipline

Discipline@footballvictoria.com.au

Business Hours (9am-5pm Mon to Fri) 9474 1800 and press '3' for Discipline & Tribunal.

FV Registrations

Registrations@footballvictoria.com.au

Business Hours (9am-5pm Mon to Fri) 9474 1800 and press '1' for Registrations.



CONTENTS

| RET CONFETTIONS CONTACTS AND WORKING HOURS | 2 |
|--|----------|
| PRE GAME | 4 |
| FIXTURE AND VENUE INFORMATION | 4 |
| UNSAFE PLAYING CONDITIONS | 4 |
| MATCH BALL REQUIREMENTS | 4 |
| PLAYING ATTIRE | 5 6 |
| STRETCHERS & FIRST AID PLAYER IDENTIFICATION CARDS | 6 |
| NO APPOINTED MATCH OFFICIAL (UNDER 12+) | 6 |
| MATCH RECORDS | 7 |
| THE MATCH | 8 |
| DELAYED KICK-OFF/SHORTENED HALVES | 8 |
| FIELD OF PLAY & TECHNICAL AREA | 8 |
| ABANDONED/POSTPONED MATCH | 9 |
| INCIDENT REPORTS | 9 |
| GROUND MARSHALLS | 9 |
| POST GAME | 10 |
| COMPLETING A MATCH RECORD/DISPUTED RESULTS | 10 |
| ENTERING RESULTS ON GAMEDAY & LOGIN ISSUES INJURY MANAGEMENT | 11 |
| | |
| PLAYER ELIGIBILITY | 12 |
| INELIGIBLE PLAYER SUBMITTING A REQUEST FOR A MATCH INVESTIGATION | 12 12 |
| RED & YELLOW SUSPENSIONS | 12 |
| PLAYER DISPENSATION | 13 |
| CLUB MATCH OFFICIAL GUIDE | 14 |
| MATCH DAY CHECKLIST | 14 |
| PREGAME | 14 |
| THE MATCH | 14 |
| POST GAME | 14 |
| MISCONDUCT REPORT | 15 |
| INCIDENT REPORTS HOW TO MANAGE CONFLICT DURING THE GAME | 15 15 |
| | |
| MINIROOS GUIDELINES | 17 |
| U12 & U13 GUIDELINES | 21 |
| PLAYING FORMATS | 22 |
| REFEREES | 23 |
| FV CONTACTS, POLICIES & USER GUIDES | 24 |
| FV CONTACTS, POLICIES & USER GUIDES | 24 |

FIXTURE AND VENUE INFORMATION

One of my Teams need to make an amendment to the fixture kick off time/venue, what do I do?

- Fixture Changes are only accepted in exceptional circumstances. If this fixture is not able to be
 played how it is currently fixtured, please contact FV Competitions at
 Competitions@footballvictoria.com.au
- Some examples of non-exceptional circumstances are coach and player unavailability, functions etc.

Where do I find the fixture details for my game this weekend?

 Always refer to fixtures displayed on the FV website under the <u>Fixtures and Results</u> tab, these fixtures are the most accurate.

UNSAFE PLAYING CONDITIONS

We have turned up to our fixture and in our opinion, the ground is not safe (no 3m runoffs, poorly constructed goals, ground is flooded etc) what do we do next?

- Raise your concerns to the appointed Match Official who can address them with the home Club prior to kick off (e.g. removing excess water from surfaces).
- If the Match Official cannot solve the problem, or none is appointed, address the issue with the home Club prior to kick off.
- We encourage Clubs and Match Officials to play when possible, however if conditions are unsafe, please provide photo evidence of playing conditions and report to FV Competitions via <u>Competitions@footballvictoria.com.au</u>
- FV Competitions will investigate any issues submitted in line with the 2025 Rules of Competition.
 Any team deemed to have not participated in a fixture without a valid reason, may have as a
 minimum, a 3-0 result recorded against them.

MATCH BALL REQUIREMENTS

How many match balls are required and who provides them?

- The Home Club shall provide the appointed Match Official with three (3) match balls of the appropriate size for that age group as stipulated in the Playing Formats section of this document.
- Clubs must use a licensed match ball from a FV licensed ball manufacture.

For more information on ball purchases, please visit www.footballvictoria.com.au/about/partners

The home Club has not provided the required number of match balls, what do we do?

- As long as one ball is provided the match should go ahead.
- The Match Official MUST provide a report of any incident regarding match balls to FV.



PLAYING ATTIRE

The opposition team has arrived in a strip that clashes with ours or the Match Officials, what happens next?

- It is the away team's responsibility to provide an alternate playing strip that the Match Official deems does not clash with the opposition or Match Officials.
- Bibs may be permitted to be worn to avoid a kit clash for junior Competitions provided numbers
 on the back of the kit are in line with the match record, clearly assessable and visible to the Match
 Official to ensure the match is played.
- The Match Official and Teams are to make every attempt possible to allow the fixture to take place.
- Goalkeepers may wear any colour provided their strip does not clash with either Team or the Match Official.
- Clubs are encouraged to bring their home and away playing strips to all games.
- Where there is a dispute over playing strips, FV will investigate the matter in line with the 2025 Rules of Competition.

| | SLM | SLW | JUNIORS | METRO & MASTERS |
|-------|--------------------|--------------------|--------------------|--------------------|
| SHIRT | No clash permitted | No clash permitted | No clash permitted | No clash permitted |
| SHORT | Clash permitted | Clash permitted | Clash permitted | Clash permitted |
| SOCKS | No clash permitted | No clash permitted | Clash permitted | Clash permitted |

What visible attire can a player wear during a match?

| | COMMENTS |
|----------------|--|
| GOALKEEPERS | Permitted to wear peaked caps and tracksuit/jogging pants. |
| JEWELLERY | ${\sf NOTPERMITTEDandmustberemoved-Usingtapetocoverjewelleryisnotacceptable.}$ |
| HAIR TIES | Material only, non—metallic bobby pins. |
| EYEWEAR | Spectacles that are specifically designed protective sports glasses (no metal, firmly secured) as per Rules of Competition. |
| HIJABS/KIPPAHS | Must be black or same as main colour of shirt (players of same team must wear same colour). Must not create danger to wearer or other players. Match Officials CANNOT check the affixing or touch the garment. |
| UNDER SHORTS | Must be same colour as players' shorts/shorts trim. Bandage/Skin colour shorts are NOT permitted. |
| UNDERSHIRTS | Must be same as the main colour of the players' sleeve. |
| UNDER SOCKS | Must be same colour as the playing socks. |



STRETCHERS & FIRST AID

How many stretchers and/or first aid kits must we supply at our venue?

- The home Club must allocate one (1) stretcher per pitch and one (1) First Aid Kit per pitch.
- If a venue does not supply a stretcher and/or first-aid kits, please inform the Match Official and they will submit a report to FV. If there is no Match Official, the Clubs must submit a report to FV.
- The match must still be played.

PLAYER IDENTIFICATION CARDS

The opposition junior Teams do not have ID cards, what do we do?

- Player ID cards are not required in MiniRoos or Senior Competition fixtures.
- Player IDs can be presented in paper form or electronic form
 - a. ID Cards must include an eligible photo uploaded to Play Football.
 - b. ID Cards with photos attached after printing of the card will be deemed to be invalid.
 - c. ID Cards presented in an electronic form, including but not limited to smart phones, tablets, laptops and computers are valid.
 - d. Photocopied ID cards will be deemed invalid.
- A Match Official cannot stop a suspected ineligible player from playing. FV encourages that all
 fixtures are to be played, regardless of Teams failing to provide ID cards.
- After the conclusion of the fixture, please send an email with all necessary details to <u>Competitions@footballvictoria.com.au</u>

NO APPOINTED MATCH OFFICIAL (UNDER 12+)

No appointed FV Match Official has arrived at our game, what now?

- FV Referee Department will notify all FV home Clubs who do not have a confirmed FV Match
 Official for their weekends fixture on Friday afternoon via the nominated contacts on Play Football.
 If the Club has received this email notification, please ensure a Club official is organised to officiate
 the fixture.
- If no notification is received and no Match Official is present, contact the **FV Referee Weekend Line (5pm Fri to 9am Mon) (03) 9474 1867.**
- All Clubs must fulfill all fixtures, regardless of whether a Match Official is present to take charge. Failure to do so may result in disciplinary action.
- If the centre Match Official does not show, the next most senior Match Official will take charge of the fixture.
- If no registered Match Official is present 10 minutes prior to the fixture, both Clubs must agree on a replacement.
- If no agreement is reached, the home Club must appoint a Match Official by kick-off time.
- Should the match not be played due to the away team disputing this appointment, the away team may be deemed to have caused the abandonment of the fixture.
- A replacement Match Official can be a parent or Club official that knows the relevant Rules and Laws of the Game, for further information go to Club Match Official Guide section.
- FV requires that registered Club volunteer Match Officials have a Working with Children Check (WWCC) and to always have someone with a WWCC on hand at home games.



• If any match does not kick off within 15 minutes of the scheduled kick off time due to the absence of a Match Official, FV will investigate the matter in line with the 2025 Rules of Competition and the home team may be deemed to have forfeited the fixture.

MATCH RECORDS

Do I use a match book, or do I complete online match records through GameDay?

- All State League Men's and Women's, Metro and Masters are to complete the online match records process. More information on this process can be found here.
- All Junior Competitions will continue to follow a hybrid model allowing Clubs to use either Online Match Records or Match Record Books for the 2025 season.
- Please note: Online Match Records need to be printed out for each fixture and a photo of the completed team sheet must be taken by each Team Manager at the end of the fixture.

When do Match Records need to be submitted to the Match Official?

- State League Men's and Women's: Match records must be submitted 60 minutes prior to kick off
- For all other FV Competitions, 30 minutes prior to the commencement of the fixture.
- If a mistake is made after submission, immediately raise this to the Match Official to rectify

What details need to be completed on the match record?

- Match details:
 - Date
 - League Name
 - Round Number
 - Home vs. Away Team
 - Venue
 - Team Officials
- Player:
 - Shirt Number
 - Surname
 - Given Name
 - FA ID Registration Number
- At the completion of the fixture complete the Match Results (Half Time and Full Time Results) and ensure it is signed by both Teams and the Match Officials
- All details for Junior Players can be found on their Player ID Cards.



THE MATCH

DELAYED KICK-OFF/SHORTENED HALVES

Our match has been delayed for more than 15 minutes, what do we do?

- If the delay is caused by a match in progress wait and play the match immediately after the conclusion of the previous fixture.
- If the match does not go ahead because of a delay the home team must notify FV and it will be investigated in line with the 2025 Rules of Competition.

It's 5 minutes before kick-off and the opposition team has not arrived. What should we do?

- If you have the contact details for your opposition, attempt to contact them.
- Teams have up to 15 minutes after the scheduled kick-off time to be ready before the match is deemed to be forfeited.
- The team present must still sign the match record.
- The Match Official will report the incident and FV will investigate, and the Match Official fee must be covered by the offending team.

FIELD OF PLAY & TECHNICAL AREA

Who is permitted to be in the field of play?

- Under 12's and Under 13's, only nine (9) players from each competing team can be on the field at the one time.
- Under 14's and above, only eleven (11) players from each competing team can be on the field at the one time.
- No parents or Coaches can enter the field of play without the Match Official's consent.

How many people can sit on the team bench/technical area?

- Maximum of 5 Substitutes for U12 and U13 Competitions
- Maximum of 6 Substitutes for all other Competitions
- For Senior Fixtures, a maximum of ten (10) persons are permitted to be within the Technical Area at any given time during a Competition Fixture. Those persons may only include the coach and assistant coach, the Team manager, the substitutes and a registered health practitioner, sports trainer or accredited first aider.
- Only one (1) person is permitted to be standing in the technical area during a match.



THE MATCH

ABANDONED/POSTPONED MATCH

Our match was postponed, what now?

- The Club should contact the FV Competitions Weekend Line (0400 028 335) or email
 <u>Competitions@footballvictoria.com.au</u> as soon as possible to notify of the match postponement. FV will then reschedule the fixture if required.
- The Match Official is entitled to 50% of their match fee in these circumstances.

Our match was abandoned, what now?

- The Club should contact the FV Competitions Weekend Line (0400 028 335) and also must submit a Match Investigation Form which can be located on the FV website via Resources/Clubs/ Form Directory as soon as possible. FV will initiate an investigation in line with the 2025 Rules of Competition.
- Match Officials are entitled to receive 100% of their normal match fee.

INCIDENT REPORTS

There has been an incident (abuse, melee, etc.) at my fixture I would like to report.

What should I do?

- Abuse of any nature is not welcome in our sport. All incidences of misconduct must be reported to FV Discipline.
- Misconduct and Incident Reports can be found here and must be sent within 48 hours of the fixture to discipline@footballvictoria.com.au

GROUND MARSHALLS

How many ground marshalls does each team need to provide?

| LEAGUE | MINIMUM GROUND MARSHALLS |
|---|--------------------------|
| STATE LEAGUE MEN'S 1,2 & 3 | 2 per team (4 in total) |
| STATE LEAGUE MEN'S 4 & 5 | 1 per team (2 in total) |
| STATE LEAGUE WOMEN'S | 1 per team (2 in total) |
| ALL OTHER COMPETITIONS (INCL. RESERVES) | 1 per team (2 in total) |

- Each home & away Club is required to provide 50% of the required Ground Marshalls for each competition fixture, failure to do so may result in Misconduct under the GDT.
- Please ensure Ground Marshalls are clearly identifiable at the venue (hi-vis).
- For senior fixtures, Ground Marshalls must be listed in the Ground Marshall section of the Team Sheet.
- The expectations of a Ground Marshall are outlined in the handbook which is viewable HERE.



POST GAME

COMPLETING A MATCH RECORD/DISPUTED RESULTS

We had no appointed Match Official present. What do we do with the match records?

- Ensure each team's Match Record is signed by both team managers.
- **Seniors (SLM & SLW)** Complete the Online Match Record Process and send copies of the team sheets to Competitions@footballvictoria.com.au
- **Metro & Masters, Juniors** The home team Club official must go into GameDay and enter all the match details into the system correctly. These Match Records are not required to be sent to FV.
- The completed physical copy must be retained by all Clubs in relation to each competition fixture
 for a minimum of two years from the end of the regular season in which the competition fixture took
 place for match investigation purposes if required.

An appointed Match Official has refereed the match. What do we do with the match records post match?

- Online Match Records: Once the Match Official has completed the match details on the team sheet and both Club officials have checked the information and verified it is true and correct, they must sign the bottom of the team sheets and take visible photos for their records. The Match Official will then take the team sheets and enter the details into the system appropriately.
- Match Record Book: Once the Match Official has completed the details on the team sheet and both Club officials have checked the information and verified it is true and correct, they must sign the bottom of the team sheets. Each party (Match Official, home team & away team) will then receive a copy of the paper match record and the home team Club official must then go into GameDay and enter all the match details into the system correctly.

We disagree with a detail recorded on the match record. What can we do?

- Alert the Match Official of the disagreement immediately and ensure the fixture is played.
- Circle the detail (card, goal or a player eligibility) and initial next to it prior to signing the match record to ensure all parties are aware.
- Submit a <u>Match Investigation Form</u> (available on our website) with a copy of the match record for investigation within 7 days of the fixture.
- Clubs are always required to sign the match record after every match.

I have submitted the match record but realise there is a mistake or I need to make a change.

- Talk to the Match Official at a break and inform them of the amendment to the match record that is required.
- The Match Official will then determine if the amendment will be accepted and amend accordingly.
- Once amended, the Match Official should notify the opposition of the amendment, so that all parties are aware.
- Do not amend the match record without the Match Official's approval, otherwise penalties including but not limited to; fines and loss of points, may apply.



POST GAME

ENTERING RESULTS ON GAMEDAY & LOGIN ISSUES

By what time do match results need to be entered?

- SLM & SLW All results including goal scorers, substitutions and cautions shall be submitted by the
 match official at the conclusion of the Competition Fixture and no later than midnight on the day of
 the Competition Fixture.
- Masters & Metropolitan Leagues -To be submitted online by the Home Club no more than 90 minutes following the conclusion of the match.
- **Junior Leagues** Sunday fixtures before 3.30pm must be submitted online by the Home Club by 6.00pm that day. Non-weekend matches and matches that kick off after 3.30pm on a Sunday, the Home Club must enter the results by 9.00am on the day following the match.

What details do I need to enter in GameDay (minimum requirement)?

- State League Men's and Women's (Seniors & Reserves) Result entry is the responsibility of the appointed Match Official.
- Metropolitan, Masters & Juniors full time score and red cards only (entered by the home Club).

INJURY MANAGEMENT

What should we do if there is a significant injury or emergency?

- In an emergency, call 000.
- In first instance, only trained first aid personal should attend to an injured player/supporter.
- FV encourages Clubs to have an Emergency Management Plan including the location of the nearest hospital, doctor, ambulance access point, defibrillator and first aid equipment. This should also include a list of trained first aid Club officials.
- For insurance claims, go to www.gowgatessport.com.au/football/



PLAYER ELIGIBILITY

INELIGIBLE PLAYER

We believe the opposition has fielded, or is fielding, an ineligible player (over-age, suspended, too many matches in a higher league, etc). What should we do?

- Raise the query with the Match Official who can check player ID cards, if it is a junior competition fixture.
- The Match Official CANNOT stop a suspected ineligible player from participating.
- The Match Official MUST report the query being brought to their attention by the opposition Club as an Incident Report.
- If the suspected player participates in the fixture, the opposition team must still play the fixture, or they may be considered to have failed to complete a FV competition fixture.

SUBMITTING A REQUEST FOR A MATCH INVESTIGATION

- During the fixture, the opposition team should take photographic or video evidence of the suspected ineligible player participating in the fixture to submit with the match record to FV Competitions. This evidence can only be used for this purpose.
- At the conclusion of the fixture, circle the player who you have concerns about and sign the Match Record.
- Player ineligibility will only be investigated by FV if a match investigation form is submitted within 7 days of the fixture. The match investigation form can be found under resources > Clubs > form directory at footballvictoria.com.au.
- The opposition Club must include a copy of the signed Match Record with the player circled, along with any photographic or video evidence and any other relevant information to FV to Investigate in line with the 2025 Rules of Competition.

RED & YELLOW SUSPENSIONS

Our player received a Red Card last week but has not been notified of their suspension officially. Can they play?

- No. If a player has been shown a Red Card, they automatically miss their next fixture no matter what the charge is.
- If you are unsure, please contact the Discipline Department during business hours (Monday to Friday 9am-5pm) - Or visit the FV website to check the <u>Suspension Register</u>.

Our player has received their 5th/10th/15th yellow card of the season but has not been notified of their suspension officially, can they play?

- The Suspension Register is always the first point of notification.
- With accumulated yellow card suspensions (across multiple Teams if applicable), the suspension starts when the Club has been notified and/or it has been published on the FV website.
- If you believe your player has received their 5th/10th/15th yellow card but has not been notified, please contact the Discipline Department.

For more information on Discipline Procedures & Handbook, the Grievance, Discipline and Tribunal By-Laws and Suspensions, please visit the <u>FV Website</u>.



PLAYER ELIGIBILITY

PLAYER DISPENSATION

The opposition say they have dispensation for an older player to play down, do they need permission for this?

- Yes.
- The team must carry written approval from FV with them on match day and must be able to show the letter to the Match Official upon request.
- These player/s still need to present an ID card as per normal.

The opposition say they have dispensation for an older player to play down, what happens if they are unable to show the letter to the Match Official upon request?

- The Match Official CANNOT stop a player with dispensation from participating in the fixture if they are unable to produce a dispensation letter.
- The Match Official and opposition team must submit a request for a match investigation to confirm if the player has been granted dispensation to play by FV or not. This must follow the process as outlined on Page 12 for an ineligible player.

Under what circumstances are Player Dispensations granted?

 Please refer to <u>FV's Dispensation Policy</u> for all information regarding the dispensation categories available & process. The policy can be found on our website under Club Resources/Rules and Regulations.

MiniRoos Competitions

- MiniRoos players can move freely between age groups (Under 7 to Under 11), playing above or below their age group as determined by their current stage of development. If the player is unable to participate in their right age group, it is preferable that participants play down one (1), or no more than two (2), age groups. This does not require a Dispensation.
- Clubs with Under 12 players wanting to play in Miniroos Competitions need to request a letter of dispensation from FV to have present on match day.



CLUB MATCH OFFICIAL GUIDE

MATCH DAY CHECKLIST

| PR | REGAME |
|-----|---|
| Ma | tch Records |
| | Ensure that both Teams have submitted their Match Record correctly. For match record books, the Match Official the white copy, yellow copies to be swapped by the Teams and greens to stay in the book. |
| | For online match records the Match Official keeps the hard copies of the team sheets & the Teams take photos of the team sheets. |
| Eq | uipment Checklist |
| | Stopwatch / wristwatch, whistle, cards, flags, notebook, pen and coin. |
| Un | iform |
| | Vest, no Club logos, shorts, socks, and boots to be comfortable. |
| Wa | rm Up |
| | To avoid injury, ensure that you allow enough time complete a warm up and stretch. You can inspect the pitch at the same time as you warm up. |
| ТН | IE MATCH |
| Ass | sistant Match Officials |
| | Request an assistant Match Official from each team—thank them for volunteering and confirm your expectations of them. |
| Co | in Toss |
| | Complete the coin toss and commence the match. |
| | Write down any goal scorers, yellow cards and red cards in your notebook. |

POST GAME

Match Records

| Complete the half time and full-time scores, yellow/red cards, goal scorers and sign the match record. A team official from each team must also sign the match record. |
|--|
| $Senior\ Match\ Records\ must\ be\ emailed\ to\ \underline{Competitions@footballvictoria.com.au}$ |
| If an incident occurred during the fixture, please submit an incident report on the FV website. This process is outlined on Page 12. |

☐ In SLM Fixtures also record the substitutions in your notebook.



CLUB MATCH OFFICIAL GUIDE

MISCONDUCT REPORT

I am a Club Match Official and have issued a red card to a player, what should I do?

- Submit the offence on the FV website: Resources > Referee Resources > Documents & Resources > Post-Match Submission Form.
- Ensure the home team submits the Red Card and who received the caution in Gameday (along with the result).
- A brief and accurate outline of the incident is required to be sent to discipline@footballvictoria.com.au

INCIDENT REPORTS

An incident has occurred at a fixture I refereed, how do I submit a report?

- Misconduct and Incident Reports can be found on the FV website (Resources > General > Match Incident Report Form) or found here. This must be submitted and emailed to discipline@footballvictoria.com.au within 48 hours of the fixture.
- Call FV Discipline for further advice 9474 1800 (press 3 for Discipline) if required.

HOW TO MANAGE CONFLICT DURING THE GAME

Be proactive to avoid any potential problems later in the game. For example:

- Quiet Word—given on the run e.g., "take it easy/good tackle, but be careful"
- Public Warning—use your whistle when the ball is out of play, call the player over to you and let them know this is their final warning
- Yellow Card—show the player a yellow card
- Red Card—show the player a red card

Mass Confrontation/Melee

- 1. Use your whistle and voice to separate players—do not touch the players
- 2. Deal with any injury, and remember where to restart the game
- 3. Deal with the original offence
- 4. Deal with the player who became involved
- 5. Call both captains in and remind them of the conduct that is expected
- 6. Restart Play





Concerned your kids think betting on sport is normal?

The first generation to grow up with sports betting advertising - young men (18 to 24 years) - make up a third of sports bettors in Victoria, and participation by young women is rising.*

The Love the Game program aims to interrupt the normalisation of betting on sport. Take a stand on an important community issue. Join 500+ Victorian sporting clubs to say no to sports betting sponsorship.

Sign up your club today, it's free to join

For more information, visit lovethegame.vic.gov.au/join

*Victorian population gambling and health study 2018-2019





@vicrgf



@lovethegame



@responsiblegambling







MINIROOS PLAYING FORMATS

MiniRoos provides an enjoyable participation experience for young people of all abilities with a major focus on skill development through freedom of expression, minimal Coaching, and limited emphasis on the scoreboard.

The nationally consistent playing formats for the Under 7 to Under 11 age groups are as follows:

| | UNDER 7 | UNDER 8 & 9 | UNDER 10 & 11 |
|---------------------------------------|---|--|---|
| NUMBER | 4 v 4 (+3 subs) | 7 v 7 (+4 subs) | 9 v 9 (+5 subs) |
| PITCH SIZE 30m x 20m | | 1/4 Full Size Pitch Min: 40m x 30m Max: 50m x 40m | 1/2 Full Size Pitch Min: 60m x 40m Max: 70m x 50m |
| PENALTY AREA | Nil | 5m depth x 12m width | 10m depth x 20m width |
| GOAL SIZE Width: 2m Height: 1m | | Width: 3m Height: 2m | Width: 5m Height: 2m |
| GOAL Goals, poles, or TYPE markers | | Goals, poles, or markers | Goals, poles, or markers |
| BALL SIZE | Size 3 | Size 3 | Size 4 |
| GOAL KEEPER | No | Yes | Yes |
| PLAYING 2 x 20 minutes | | 2 x 20 minutes | 2 x 25 minutes |
| HALF TIME | 5 minutes | 5 minutes | 5 minutes |
| SLIDE TACKLES | Coaches and Game Leaders should encourage all players to remain on their feet when defending. | | |

PLAYER ELIGIBILITY

MiniRoos Players can move freely between age groups (Under 7 to Under 11) and league categories (Joeys, Wallabies and Kangaroos). If the Player is unable to participate in their rightful age group, it is preferable that participants play down one (1), or no more than two (2), age groups based on their current stage of development.

Keeping a Player in a Team where they are no longer challenged or are finding their experience too challenging is detrimental to the Player's development where the child may lose interest in the sport. FV encourages Coaches to initially place Players in Teams according to their age; however, the Player's progress should be monitored week to week and moved to a Team that is more suited to the Player if required.

Under the Victorian Equal Opportunity Act, it is unlawful to discriminate on the ground of sex or gender identity up until the age of 12 years. Players over 12 years old may be treated differently in certain circumstances, including in relation to aspects of strength, stamina or physique, to maintain pathways and to foster participation.

To be eligible to play all Participants must be registered to their Club via Play Football and made active by their Club.

MATCH POINTS AND RESULTS

No results are recorded in MiniRoos, and we ask that Clubs do not place any emphasis on winning, losing or keeping scores. If a Club posts results online FV will request for the result to be removed and a penalty will apply for repeat offences. MiniRoos has the focus is the enjoyment of the game and learning, not winning. No match records are required.



COMPOSITION OF LEAGUES

There are three categories of grades offered in MiniRoos: <u>Kangaroos</u>, <u>Wallabies & Joeys</u>

Clubs will self-categorise their MiniRoos Teams during the Team entry process. All Teams will be placed in a league that corresponds to the requests of the Club where possible. FV advises Clubs to categorise their MiniRoos Teams according to the guidelines listed below.

| | KANGAROOS (STRONG SKILLS) | WALLABIES (DEVELOP SKILLS) | JOEYS (LEARN SKILLS) |
|-----|---|--|--|
| U8 | Born in 2017, have played U7 MiniRoos & have a strong grasp of football skills or are born 2015 and beginning in football. | Born in 2017, played U7 MiniRoos & and are beginning to develop their football skills, or born in 2015 and have no previous football experience. | Born in 2017, are first year Players with no or little previous experience in MiniRoos. |
| U9 | Players born in 2016, who have played two years of MiniRoos and have a strong grasp of football skills, or are born in 2014 and are beginning to develop their football skills. | Born in 2016, have played 1-2 years of MiniRoos and are beginning to develop their football skills, or born in 2014 & have no previous experience in MiniRoos. | Born in 2016, are first year Players with no or little previous experience in MiniRoos. |
| U10 | Born in 2015, have played 3 years of MiniRoos and have a strong grasp of football skills, or are born in 2013 and are beginning to develop their football skills. | Born in 2015, have played 1-3 years of MiniRoos and are beginning to develop their football skills, or are born in 2013 and have no previous experience in MiniRoos. | Born in 2015, are first year Players with no or little previous experience in MiniRoos. |
| UII | Born in 2014, have played 4 years of MiniRoos and have a strong grasp of football skills. | Born in 2014, played 1 – 4 years of MiniRoos and are beginning to develop their football skills. | Born in 2014, are first year Players with no or little previous experience in MiniRoos. |

FIXTURE CHANGES

MiniRoos games follow the fixture change process, to ensure that everyone is made are aware of any alterations and the fixture details are updated to reflect the change online:

FV will consider fixture changes if written consent is provided to FV by registered officials of both Clubs no later than 14 days prior to the fixture.

Scheduled FV Competition Catch Up Rounds will only be used in the case of postponed or abandoned FV Competition Fixtures.

FV's decision regarding the rescheduling of FV Competition Fixtures will be final and binding on all parties and shall not be appealable.

NON-PARTICIPATION & FORFEITS

MiniRoos will follow a strict 'no-show' policy. Failure to do so may result in a fine and other action under the GDT.

Clubs are to inform FV of any Teams that do not participate in a fixture without notice by contacting FV via competitions@footballvictoria.com.au

ABANDONED & POSTPONED MATCHES

If a match is not able to be played Clubs are welcome to liaise with each other to reschedule the match to a time that best suits both Teams. Please note FV requires written consent from both Teams to sanction the fixture and update it online. It is advised that Catch Up Rounds are used in such instances. FV will not reschedule missed MiniRoos matches.



INTERCHANGE

Players may be rotated on and off the field at any time during the game. A Coach may make changes while the ball is in play, ensuring the player is off the field before the substitute goes on.

Regular rotation of players is key. All Players should be rotated so they get as much playing and rest time as each other. If there is space, substitutes are encouraged to set up small-sided games or practice their skills in a designated area, not interfering with play.

FAIR GAME TIME

FV <u>strongly encourages</u> Clubs to give players an opportunity to participate on match days. The way a Club/Coach chooses to manage the Team and/or game time minutes for the Team is at the Club/Coaches discretion.

FV advises Clubs that it is the collective responsibility of their Club Administrators, Coordinators, Coaches, and Parents, to prioritise that all Players are given equal opportunity to enjoy their football regardless of age, gender and/or ability get to take the field.

Ideally, this would involve all Players receiving equal game time either on a weekly basis, or over the course of the season.

GAME LEADER

The main role of the Game Leader is to keep the game moving fluently, limit stoppages and assist Players with all match re-starts. Most importantly, they must make every effort to create an environment that ensures that all Players have fun and have maximum involvement. As the Players are learning at this level, it is important to be flexible and patient.

The Game Leader can be a Club Official, Parent, Older Child/layer or a beginner Referee and should always be enthusiastic and approachable.

The Game Leader should instruct Players on how to behave and enforce the rules, with minimal blowing of the whistle. They should assist Players with learning aspects of the game such as what a foul is and what a free kick is.

The Game Leader should:

- Promote Player development, participation and fun;
- Ensure the correct numbers of Players are on the field;
- Give advantage to the attacking Team and let the game flow, limit stoppages;
- Instruct Players in the first instance and explain the Rules before blowing the whistle;
- Ensure the opposing team is at least 5 metres outside the penalty area for all goal line restarts;
- Ensure Team Officials and Parents create an enjoyable and positive playing environment for the children;
- Ensure Team officials and Parents uphold a Player development and participation focus rather than an emphasis on winning and losing:
- Ensure a safe playing environment for the children;
- Praise and encourage both Teams;
- Be enthusiastic, consistent and approachable.



Children look up to the people around them, so it is important that all Coaches, Parents, Club Officials, Spectators act professionally at all times. There should be no swearing, smoking, consumption of alcohol or drugs use in front of the Participants. Be sure to encourage the Participants, be positive, and most of importantly enjoy themselves.

PLAYER REGISTRATION

All MiniRoos participants MUST be registered via PlayFootball prior to participating in MiniRoos Competitions. The online player registration system can be found here: Football Australia

If a participant takes part in MiniRoos with a Club and is not registered in accordance with these Guidelines, the participant WILL NOT be covered by the FV's Insurance provider.

COACHING

For the Under 7 to Under 9 age groups of MiniRoos FA and FV strongly encourage that all Coaches and Game Leaders complete a MiniRoos Certificate (Discovery Phase). The course is 3 hours, practical and encourages Coaches to develop practices that are FUN. For the Under 9 to Under 11 age groups the Skill Training Certificate (Skill Acquisition Phase) is recommended.

Coaches and Game Leaders are encouraged to register for a Certificate on <u>Play Football's Find a Course</u>. To register for a Certificate course to be held at their Club simply contact our Coaching Department at <u>coaching@footballvictoria.com.au</u>

RESOURCES

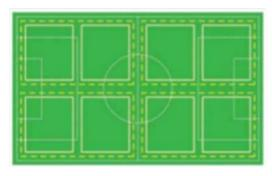
A dedicated MiniRoos website has been established at www.miniroos.com.au. The Playing-Formats-and-Rules.pdf provides a great overview of the Formats and Rules for each MiniRoos age group.

PITCH SET-UP

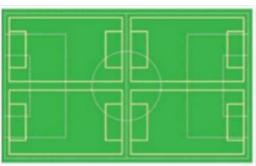
For each age group of MiniRoos there are differing field set-ups.

Field Markings – Cones, markers or painted line marking are suitable. This includes the penalty areas in the U8 – U11 age categories. The below diagrams outline how MiniRoos pitches should look when set-up on a full-size football field:

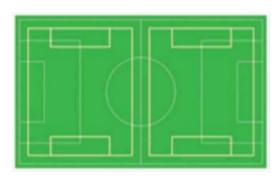
U7:



U8 & 9:



U10 & 11:





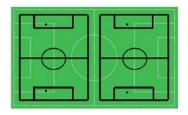
U12 & U13 GUIDELINES

| CATEGORY | UNDER-12 & UNDER-13 FORMAT |
|----------------|--|
| Age | 1st January 2013 (U12) 1st January 2012 (U13) |
| Team Size | 9v9 (including goalkeeper) Max of 6 Substitutes |
| Field Size | 60-70 meters length, 40-50 meters width |
| Match Duration | 2×30 -minute halves, 5–10-minute halftime |
| Ball Size | Size 4 ball |
| Offside | Yes |
| Interchange | Interchange allows for constant player rotation |

COMPETITION RULES

Under 12 & 13 competition is played under FIFA Laws of the Game with modified rules to assist players in their development and also refine the transition to 11v11 football.

Field Markings: All field markings as required for a full-size pitch, including the penalty area. Field markings can be marked with paint, or flat markers. Painted lines must be a different colour to any existing line markings used for the full-size pitch.





Offside rule: The offside rule will be included in the Under 12 & 13 competition as it is an integral rule to the game of football. 9v9 on the recommended size pitch will help players learn the rule as there is no longer as much space between the halfway line and the opposition goals. Penalties: In accordance with FIFA, a penalty kick will be awarded if a player commits a direct free kick offence inside their penalty area.

Goalkeeper: The goalkeeper is allowed to handle the ball anywhere in the penalty area. To restart play after a save or gathering the ball with their hands, the ball must be thrown or rolled from

the hands or played from the ground with their feet, within 6 seconds. The goalkeeper is not allowed to kick or dropkick the ball from their hands.

Goal kick: Goal kicks can be taken from anywhere within the penalty area. Opponents must be outside the penalty area until the ball is in play. The ball is in play once it is kicked and clearly moves. Players from the defending team may receive the ball inside the penalty area from a goal kick.

Throw ins: Player faces the field of play, has part of each foot on the ground either on or behind the touch line, uses both hands and delivers the ball from behind and over their head. The thrower must not touch the ball again until it has touched another player. The ball is in play once it enters the field of play. A goal cannot be scored directly from a throw in.

Corner kicks: Opponents must be at least 6 metres away from the ball until it is in play. The ball is in play when it is kicked and moves.

Discipline: Red or Yellow cards will be issued to players in Under 12 & 13 Competitions. For any fouls that would ordinarily result in a red card, the match official will instruct the player to leave the field of play for the remainder of the match, any player sent from the field of play may be replaced by another player at the time of the offence. In this instance, neither team will be required to play with fewer than 9 players.

For any offense that would ordinarily result in a red card for violent or offensive behaviour (i.e. R2 - Violent conduct, R3 – Spitting, R6 – uses offensive or insulting or abusive language / gestures) the match official will be required to submit a misconduct report to FV which may result in further disciplinary action for that player.

Playing time: Both formats should ensure that all players receive equal playing time and the opportunity to develop their skills. This will help to build confidence in young players, promote inclusivity and fair competition & prevent burnout or frustration that could occur if some players are sidelined.



PLAYING FORMATS

| | UNDER 12 & 13 (9V9) | UNDER 14 | UNDER 15 |
|-------------------------------------|--|-----------------------------------|-----------------------------------|
| BORN ON/AFTER | 1st January 2013 (U12) 1st January 2012 (U13) | 1st January 2011 | 1st January 2010 |
| PLAYER ID CARDS | Yes | Yes | Yes |
| BALL SIZE | Size 4 | Size 5 | Size 5 |
| PLAYING TIME | 2 x 30 Minutes | 2 x 30 Minutes | 2 x 35 Minutes |
| HALF TIME BREAK | Min: 5 minutes Max: 10 minutes | Min: 5 minutes Max: 10 minutes | Min: 5 minutes Max: 10 minutes |
| OFFSIDE | OFFSIDE Yes | | Yes |
| PITCH SIZE Half Pitch or Box to Box | | Full Pitch | Full Pitch |
| SUBSTITUTES | 5 Subs, Interchange | 6 Subs, Interchange | 6 Subs, Interchange |

| | UNDER 16 | UNDER 17 | GIRLS UNDER 17/18 | UNDER 18-21 |
|-----------------|-----------------------------------|-----------------------------------|-----------------------------------|--|
| BORN ON/AFTER | 1st January 2009 | 1st January 2008 | 1st January 2007 | 18 - 1st January 2007 21 - 1st January 2004 |
| PLAYER ID CARDS | Yes | Yes | Yes | Yes |
| BALL SIZE | Size 5 | Size 5 | Size 5 | Size 5 |
| PLAYING TIME | 2 x 40 Minutes | 2 x 40 Minutes | 2 x 45 Minutes | 2 x 45 Minutes |
| HALF TIME BREAK | Min: 5 minutes Max: 15 minutes |
| OFFSIDE | Yes | Yes | Yes | Yes |
| PITCH SIZE | Full Pitch | Full Pitch | Full Pitch | Full Pitch |
| SUBSTITUTES | 6 Subs, Interchange | 6 Subs, Interchange | 6 Subs, Interchange | 6 Subs, Interchange |

NOTE: The playing formats specified in this handbook are only relevant to the FV Metropolitan competition age groups. Advanced & Cup Competitions formats are located on the FV website.



REFEREES

How much do I pay the referee?

Please use the links below to determine the amount:

- Referee Fee Schedule
- Geelong Referee Fee Schedule
- Please note Match Officials claim travel fees via FV, not the Club on match day

REFEREE FEEDBACK

I'd like to provide FV with some feedback on the referee from our game?

• Club Feedback Report

Referees have a vital role, supporting games at every level. They are there to make sure the Laws of the Game are being followed, to ensure a fair result and a great experience for all.

There are a lot of reasons to become a referee. Perhaps you are no longer playing football but want to stay connected with the game. Or you are interested in a part time job that provides an income. Or you want to give back to the game you love.

You can take part at any age, at any time, in any format of the game. Registered referees gain access to referee in all FV managed Competitions and reginal based leagues across metropolitan and regional Victoria – and it is easy to get started.

Our level 4 course is the introductory level course for anyone wanting to become a referee. The new online course provides participants with 24/7 access to complete the course at a time that suits their schedule.

BECOME A REFEREE | Football Victoria



FV CONTACTS, POLICIES & USER GUIDES

FV HEAD OFFICE

Sports Drive Bundoora VIC 3083

POSTAL ADDRESS

PO Box 124 La Trobe University, VIC 3083

CONTACT US

Phone: (03) 9474 1800

Office Hours: 9:00am to 5:00pm Monday to Friday General Enquiries: info@footballvictoria.com.au

RULES, REGULATIONS & POLICIES

All rules, policies and user guides can be found on the Football Victoria website.

Resources > Clubs > Rules and Regulations

- 2025 Rules of Competition
- Registration Regulations
- Match Day Risk and Security Policy
- Extreme Weather Policy
- Dispensation Policy
- Grievance, Disciplinary and Tribunal (GDT)

RESULTS ENTRY AND CLUB USER GUIDES

Results Entry and Club User Guides are availble on the Football Victoria website

Resources > Clubs > Results Entry and Club User Guides

- GameDay Log In & Access
- GameDay User Guides
- AutoStat Team Entry System User Guides







