

21" 18" 13" 10" **TUBULAR SKYLIGHTS** commercial & residential options

Call for more information and quotes 602-262-5483

Distributed by Daylight America

Dark warehouses and commercial office buildings are no match for Natural Light's 21" tubular skylights. Installed on virtually any type of roof surface in under two hours, our 21" commercial units are capable of delivering up to 1,450 watts of light without heat gain or the heat loss of a standard framed-in skylight.









LIGHT OUTPUT:

Illuminates up to 700 sf
Equivalent of up to 1,450 watts

Flat Roof Flashing

FLASHING TYPES: Flat ROOT Flashing Curb Mount Flashing

Transition Box for Drop Ceilings
Warehouse Trim Ring
Standard Ceiling Trim Ring

Standard Ceiling Trim Ring

AVAILABLE Electric Light Kit

Dimmer Kit

ACCESSORIES: Additional Light Pipe

Angle Adapter



PRISMATIC



FLAT ROOF FLASHING







PRISMATIC

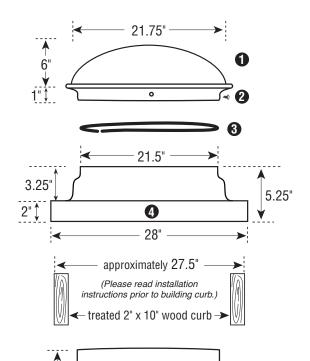
SOFT WHITE

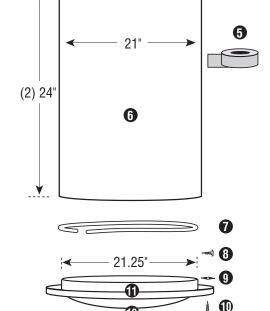


25 YEAR WARRANTY



21" Commercial Tubular Skylight Technical Specifications





TUBULAR SKYLIGHT COMPONENTS:

- 1. Clear UV Protected, 100% High Impact Modified Acrylic Dome
- 2. (4) Phillips Head Stainless Steel ¼" Sheet Metal Screws
- 3. Black Nylon Horse Hair Gasket (self-adhesive)
- 4. Commercial Pure Grade, 1100 Series Aluminum Flashing
- 5. Heavy Duty Foil Tape
- **6.** Light Pipe, (2) 24" Sections per Kit
- 7. White Nylon Horse Hair Gasket (self-adhesive)
- 8. (6) Tek Screws
- 9. (3) Black Speed Nuts
- **10.** (3) 1 ½" Phillips Head Screws
- 11. White Powder Coated Aluminum Trim Ring/Ceiling Ring
- 12. High Impact Acrylic Diffuser

COVERAGE AREA - up to 700 sq. ft.

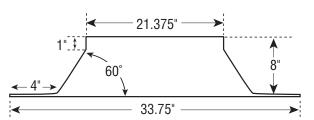
WATTAGE OUTPUT EQUIVALENT - up to 1,450 watts

MAXIMUM TUBE LIGHT LENGTH - 20 feet



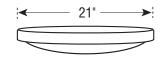


21" FLAT ROOF FLASHING



WAREHOUSE TRIM RING

for suspended installations in open ceilings



TRANSITION BOX

for drop ceiling installations

