
WILD GOOSE CHASE

Designed by Robert Kaufman Fabrics Featuring www.robertkaufman.com

emmie k LOU LOU



Finished quilt measures: 50" x 60" Quilt shown in "INDIGO" colorstory. For alternate "TAUPE" colorstory see pages 5-8.

Difficulty Rating: Beginner



Fabric and Supplies Needed

Fabric amounts based on yardage that is 42" wide.

Color	Fabric	Name/SKU	Yardage	Color	Fabric	Name/SKU	Yardage
	А	K001-1243 NAVY	2-5/8 yards		Н	AHKD-17709-62 INDIGO	1/4 yard
+ + + + + + + + + + + +	В	AHKD-17711-62 INDIGO	1/4 yard	+ + +	I	AHKD-17711-205 MULTI	1/4 yard
+ + + + + + + + + + + + + + + + + + + +	C	AHKD-17711-4 BLUE	1/4 yard		J	AHKD-17710-184 CHARCOAL	1/4 yard
	D	AHKD-17713-4 BLUE	1/4 yard		K	AHKD-17710-62 INDIGO	1/4 yard
	E	AHKD-17713-160 TAUPE	1/4 yard		L	AHKD-17712-4 BLUE	1/4 yard
	F	AHKD-17712-160 TAUPE	1/4 yard		M	AHKD-17710-160 TAUPE	1/4 yard
	G	AHKD-17710-4 BLUE	1/4 yard			AHKD-17710-160 TAUPE *Also used for Fabric M	1/2 yard
F	2018, Robert Kaufmar I use only - Not for reso		You will also need: 3-1/4 yards for backing				

Notes Before You Begin

- Read through all of the instructions before beginning.
- All of the seam allowances are 1/4" unless otherwise noted.
- Press seam allowances open unless otherwise noted.
- Width of fabric (WOF) is equal to at least 42" wide.
- Right sides together has been abbreviated to RST.
- Remember to measure twice and cut once!

Cutting Instructions

From Fabric A, cut:

one 60-1/2" x length of fabric piece. From this, cut:
one 10-1/2" x 60-1/2" piece for the left panel
one 20-1/2" x 60-1/2" piece for the right panel
From the remainder of the length of fabric piece, cut:
two 5-1/2" x LOF strips. Subcut these to yield a total of:
twenty 5-1/2" squares for the flying geese
From the remaining yardage, cut:
four 5-1/2" x WOF strips. Subcut:
twenty-eight 5-1/2" squares for the flying geese, for a total of forty-eight

From Fabrics B-M, cut a total of:


twenty-four 5-1/2" x 10-1/2" rectangles for the flying geese TIP: Cut 5-1/2" x WOF strips, then subcut 5-1/2" x 10-1/2" rectangles.

From the Binding Fabric, cut:

six 2-1/2" x WOF strips

Assemble the Blocks

Step 1: Place a 5-1/2" Fabric A square RST at one end of a Fabric B rectangle. Mark a diagonal line on the wrong side of the square, as shown. Sew on the marked line and trim away the excess fabric, leaving a 1/4" seam allowance. Press toward the triangle.







Note: To avoid having a directional fabric be upside down in the final quilt, decide where the directional prints will be placed and sew the flying geese unit in the appropriate direction.



Step 2: Repeat Step 1 at the remaining end of the rectangle. The resulting flying geese block should measure 5-1/2" x 10-1/2".







Step 3: Repeat with all remaining 5-1/2" x 10-1/2" rectangles to create twenty-four flying geese blocks.

Assemble the Quilt



Step 4: Arrange twelve flying geese blocks to form a column, making sure that all flying geese blocks point up. Arrange the twelve remaining flying geese to form a second column, this time pointing down. Move and swap the blocks until you have a pleasing arrangement of fabrics, color and value.


Step 5: Sew each column together, pressing seams up in the left column and down in the right column.

Step 6: Sew the two columns together, nesting the seams and pressing the seam open.

Step 7: Sew the 10-1/2" x 60-1/2" Fabric A panel to the left edge of the flying geese unit. Sew the 20-1/2" x 60-1/2" Fabric A panel to the right edge of the flying geese unit. Press the seams toward the Fabric A panels.

Your quilt top is complete! Baste, quilt, bind and enjoy!

WILD GOOSE CHASE - Taupe Colorstory



WILD GOOSE CHASE - Taupe Colorstory

Fabric and Supplies Needed

Fabric amounts based on yardage that is 42" wide.

Color	Fabric	Name/SKU	Yardage	Color	Fabric	Name/SKU	Yardage
	A	K001-858 SHITAKE	2-5/8 yards		Н	AHKD-17713-4 BLUE	1/4 yard
	В	AHKD-17712-160 TAUPE	1/4 yard	+ + + + + + + + + + +	I	AHKD-17711-62 INDIGO	1/4 yard
	C	AHKD-17710-4 BLUE	1/4 yard	+ + + + + + + + + + + +	J	AHKD-17711-4 BLUE	1/4 yard
	D	AHKD-17709-62 INDIGO	1/4 yard	+ + +	K	AHKD-17711-205 MULTI	1/4 yard
	E	AHKD-17710-62 INDIGO	1/4 yard		L	AHKD-17712-4 BLUE	1/4 yard
	F	AHKD-17713-160 TAUPE	1/4 yard		М	AHKD-17710-184 CHARCOAL	1/4 yard
	G	AAK-17046-304 SHADOW	1/4 yard		_	AHKD-17710-184 CHARCOAL *Also used for Fabric M	1/2 yard
F	2018, Robert Kaufmar I use only - Not for reso		You will also need: 3-1/4 yards for backing				

This pattern may be used for personal purposes only and may not be reproduced in any form without the express permission from Robert Kaufman Fabrics. This pattern is not for resale. All patterns, unless otherwise attributed, are © Robert Kaufman Co., Inc. 2005-2018. All rights reserved.