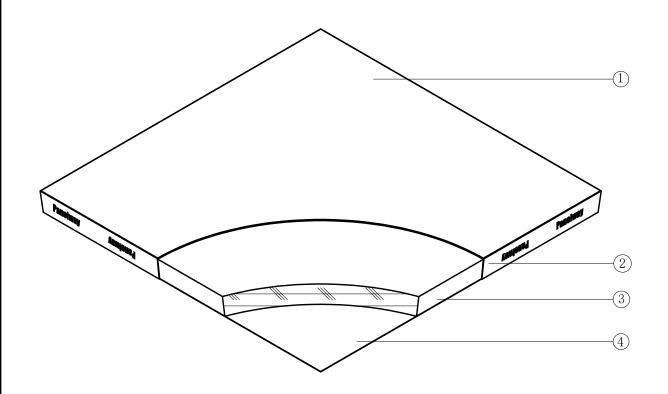
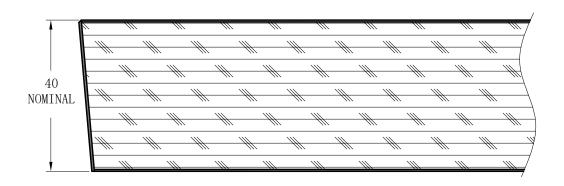


STEEL FINISHED WD PANEL

VERSION V4. 0
PAGE

www.panelwayaccessfloors.com





SUPPLEMENTARY NOTES

- 1. STEEL SHEET ADHERED TO CHIPBOARD PANEL
- 2. PVC STRIP EDGE, FOUR PIECES PER PANEL
- 3. HIGH DENSITY E1 CHIPBOARD
- 4. HOT GALVANIZED STEEL SHEET

PERFORMANCE SELECTION CHART

PANEL	CONCENTRATED LOAD		UNIFORM LOAD	
MODEL	(LBS)	(N)	(LBS/FT^2)	(N/M^2)
WD1000-B	1000	4450	480	23000

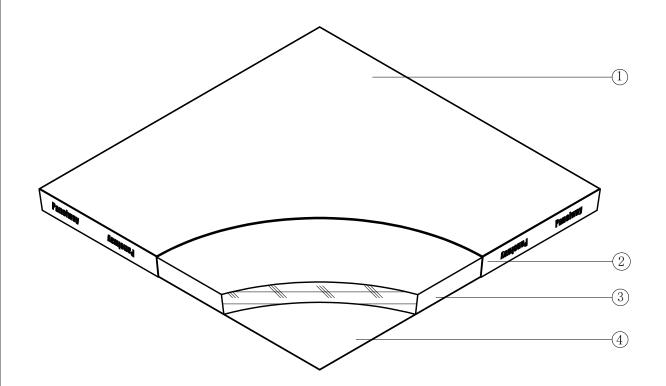


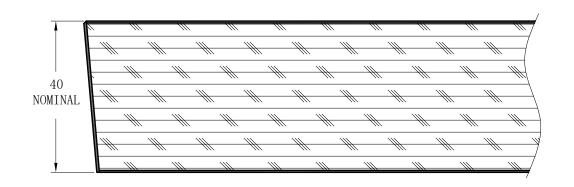
SUBJECT:

HPL FINISHED WD PANEL

VERSION V4.0

PAGE





SUPPLEMENTARY NOTES

- 1. HPL TILE ADHERED TO CHIPBOARD PANEL
- 2. PVC STRIP EDGE, FOUR PIECES PER PANEL
- 3. HIGH DENSITY E1 CHIPBOARD
- 4. HOT GALVANIZED STEEL SHEET

PERFORMANCE SELECTION CHART

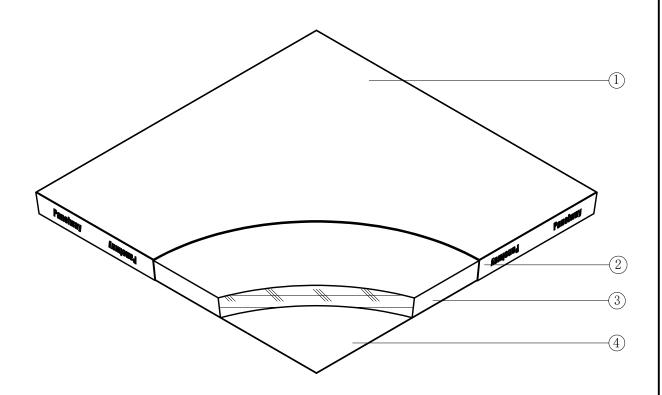
PANEL	CONCENTRATED LOAD		UNIFORM LOAD	
MODEL	(LBS)	(N)	(LBS/FT ²)	(N/M^2)
WD1000-H	1000	4450	480	23000

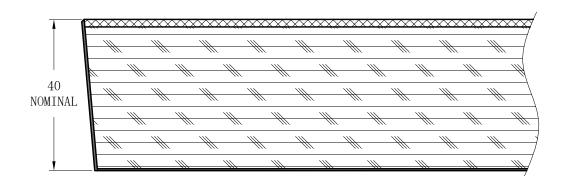


VINYL FINISHED WD PANEL

VERSION V4. 0
PAGE

www.panelwayaccessfloors.com





SUPPLEMENTARY NOTES

- 1. VINYL TILE ADHERED TO CHIPBOARD PANEL
- 2. PVC STRIP EDGE, FOUR PIECES PER PANEL
- 3. HIGH DENSITY E1 CHIPBOARD
- 4. HOT GALVANIZED STEEL SHEET

PERFORMANCE SELECTION CHART

PANEL	CONCENTRATED LOAD		UNIFORM LOAD	
MODEL	(LBS)	(N)	(LBS/FT ²)	(N/M^2)
WD1000-V	1000	4450	480	23000

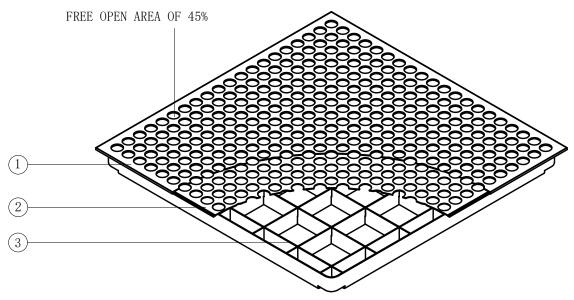


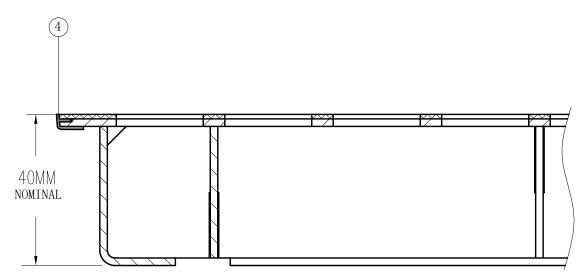
SUBJECT:

HPL FINISHED PERFORATED PANEL WITH 45% FREE OPEN AREA

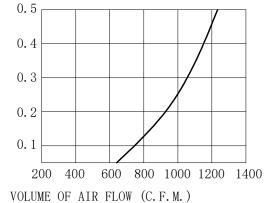
VERSION V4.0 **PAGE**

DIA. 23MM HOLE-400 PER PANEL FREE OPEN AREA OF 45%









- 1. HPL TILE ADHERED TO STEEL PANEL
- 2. INNER AND OUTER STEEL SURFACES PHOSPAHTE TREATED PRIOR TO POWDER COATING
- 3. REINFORCED BAR
- 4. "F" TYPE PVC TRIM EDGE
- 5. PRODUCT MODEL: WD-H-2AF

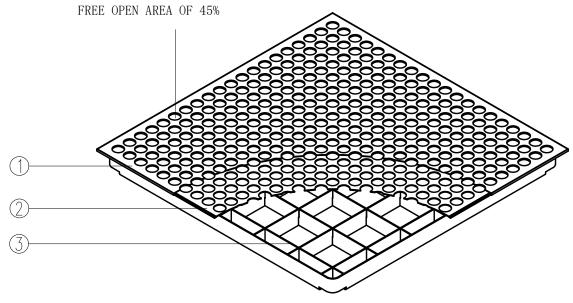


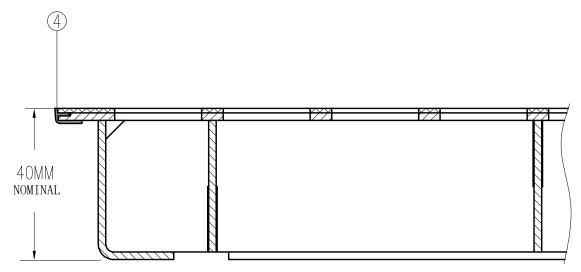
SUBJECT:

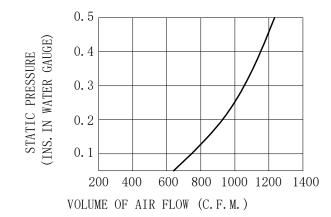
VINYL FINISHED PERFORATED PANEL WITH 45% FREE OPEN AREA

PAGE PAGE

DIA. 23MM HOLE-400 PER PANEL







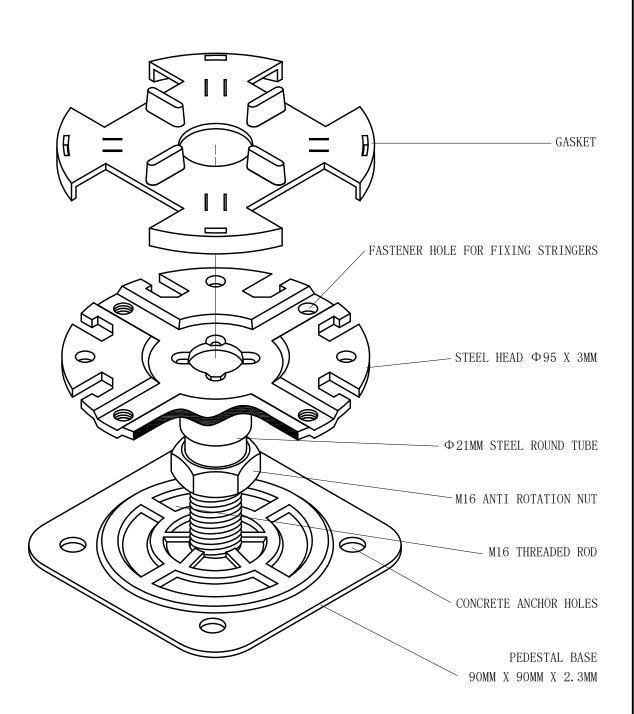
- 1. VINYL TILE ADHERED TO STEEL PANEL
- 2. INNER AND OUTER STEEL SURFACES PHOSPAHTE TREATED PRIOR TO POWDER COATING
- 3. REINFORCED BAR
- 4. "F" TYPE PVC TRIM EDGE
- 5. PRODUCT MODEL: WD-V-2AF



SUBJECT:

LOW-PROFILE STEEL PEDESTAL FOR WD PANEL

PAGE V4. 0



- 1. PRODUCT MODEL: WD-1FXXX
- 2. APPLICABLE: FFH 90MM-110MM,
- 3. AXIAL LOAD: FOUR TIMES CONC. LOAD
- 4. ADJUSTABLE RANGE: ± 10 MM $-\pm 17$ MM
- 5. HOT-DIPPED GALVANIZED STEEL



SUBJECT:

STANDARD STEEL PEDESTAL FOR WD PANEL

PAGE V4. 0

GASKET FASTENER HOLE FOR FIXING STRINGERS - STEEL HEAD Φ95MM X 3.0MM —— M20 THREADED ROD M20 ANTI ROTATION NUT Ф23MM STEEL ROUND TUBE CONCRETE ANCHOR HOLES PEDESTAL BASE - 90MM X 90MM X 2.3MM

- 1. PRODUCT MODEL: WD-3FXXX
- 2. APPLICABLE: FFH 120MM-600MM,
- 3. AXIAL LOAD: FOUR TIMES CONC. LOAD
- 4. ADJUSTABLE RANGE: $\pm 10 \pm 20$ MM
- 5. HOT-DIPPED GALVANIZED STEEL



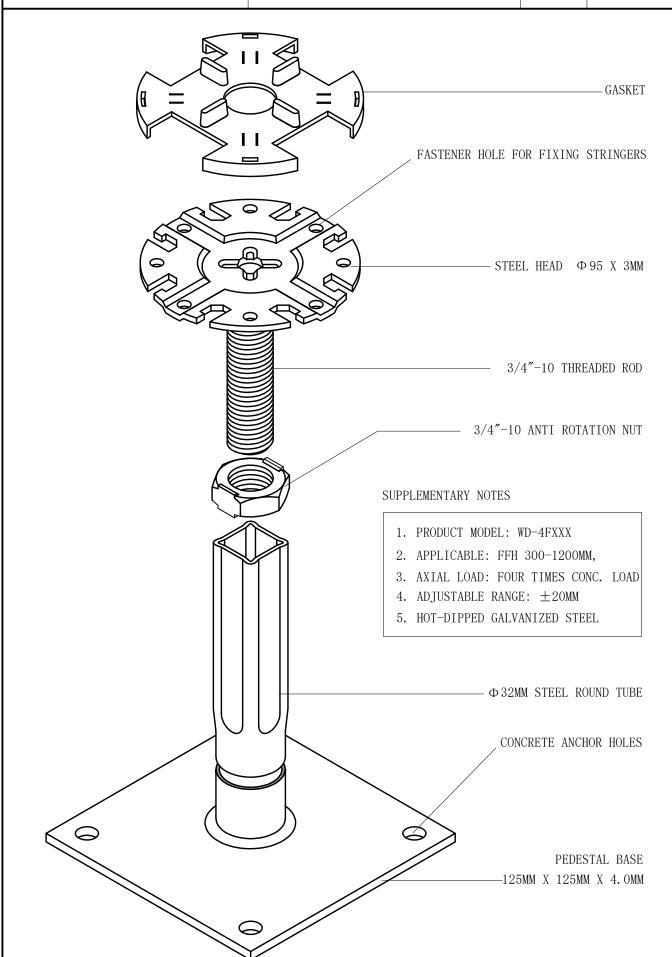
HEAVY-DUTY STEEL PEDESTAL FOR WD PANEL

PAGE

VERSION

V4.0

www.panelwayaccessfloors.com





SUBJECT:

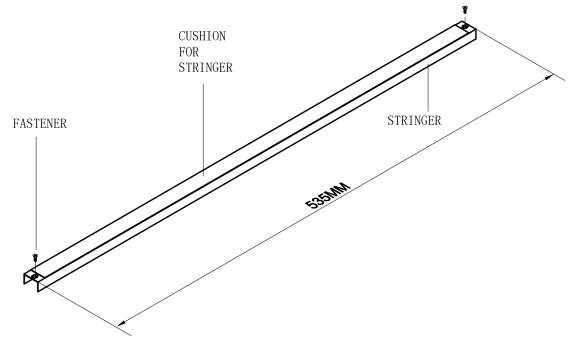
STEEL STRINGER FOR WD SYSTEM

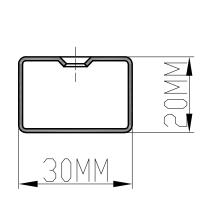
PAG

VERSION

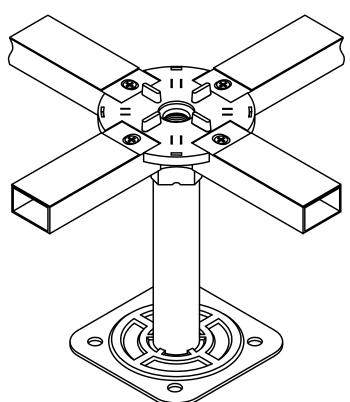
GE	
	_/

V4.0





SECTION VIEW



SUPPLEMENTARY NOTES

1. PRODUCT MODEL: WD-G600

2. TWO FASTENERS PER STRINGER

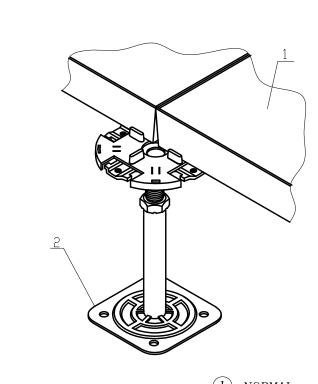


INSTALLATION ILLUSTRATION I

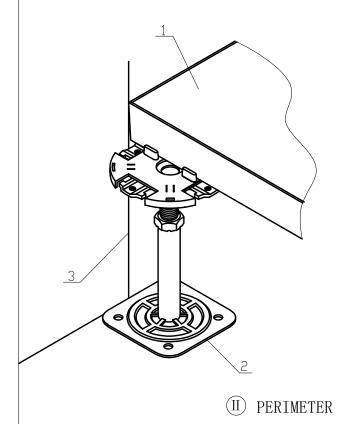
VERSION V4. 0
PAGE

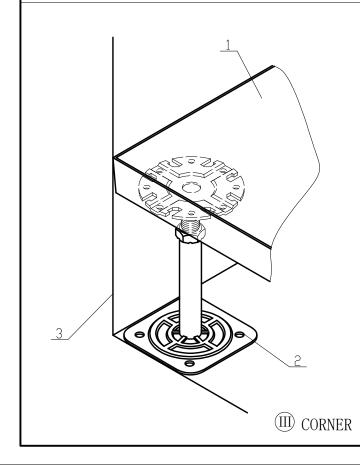
www.panelwayaccessfloors.com

 $\begin{tabular}{ll} \hline (I) & (II) & (III) &$



I NORMAL





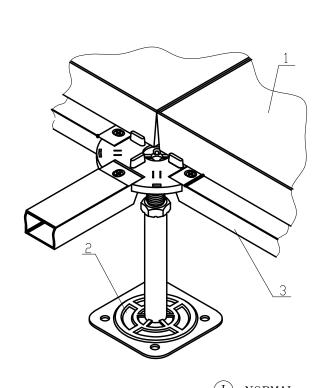
- 1. WD PANEL
- 2. PEDESTAL
- 3. WALL



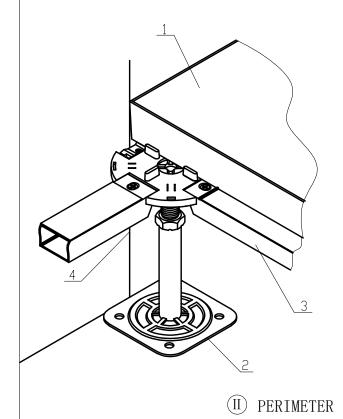
INSTALLATION ILLUSTRATION II

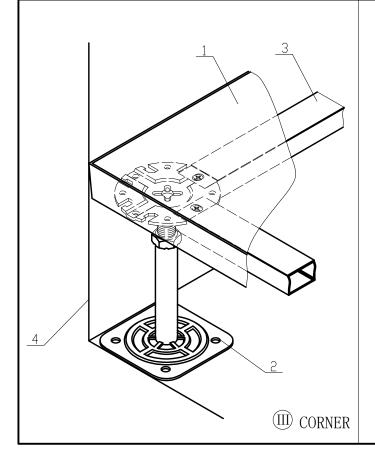
PAGE 4.0

 $www.\ panel way access floors.\ com$



I NORMAL





- 1. WD PANEL
- 2. PEDESTAL
- 3. STRINGER
- 4. WALL